

Contents lists available at ScienceDirect

Journal of Rock Mechanics and Geotechnical Engineering

journal homepage: www.rockgeotech.org

Full length article

Latest progress of soft rock mechanics and engineering in China



Manchao He*

State Key Laboratory of Geomechanics and Deep Underground Engineering, China University of Mining & Technology, Beijing 100083, China

ARTICLE INFO

Article history: Received 8 April 2014 Received in revised form 21 April 2014 Accepted 26 April 2014 Available online 20 May 2014

Keywords: Rock mechanics Soft rock engineering Large deformation failure Deformation mechanism Control countermeasures

ABSTRACT

The progress of soft rock mechanics and associated technology in China is basically accompanied by the development of mining engineering and the increasing disasters of large rock deformation during construction of underground engineering. In this regard, Chinese scholars proposed various concepts and classification methods for soft rocks in terms of engineering practices. The large deformation mechanism of engineering soft rocks is to be understood through numerous experiments; and thus a coupled support theory for soft rock roadways is established, followed by the development of a new support material, i.e. the constant resistance and large deformation bolt/anchor with negative Poisson's ratio effect, and associated control technology. Field results show that large deformation problems related to numbers of engineering cases can be well addressed with this new technology, an effective way for similar soft rock deformation control.

© 2014 Institute of Rock and Soil Mechanics, Chinese Academy of Sciences. Production and hosting by Elsevier B.V. All rights reserved.

1. Introduction

With the increasing shortage of resources worldwide in shallow depth, the deep resources exploitation has been becoming a good alternative. At the same time, the underground space has already been considered as a new growth of land resources in the development of deep geotechnical exploitation, including the fields of the nuclear industry, defense industry, transportation, water conservancy and other industries in the world. In recent years, large-scale and deep underground projects are planned to be built, where the difficulties caused by the requirements associated with the quantity and quality have been rising with increasing depth. For example, the metal mining reached a depth of 4 km, and the coal mine depth has reached 1.5 km, while hydroelectric engineering, traffic engineering, and other civil works have exceeded the depth of 2.5 km. Core scientific issues arising in deep underground projects are encountered with the conditions of "three-high and onedisturbance", i.e. high stress, high temperature, high seepage pressure and a strong mining disturbance, which form a complex

* Tel.: +86 188 0002 0056.

Peer review under responsibility of Institute of Rock and Soil Mechanics, Chinese Academy of Sciences.



1674-7755 © 2014 Institute of Rock and Soil Mechanics, Chinese Academy of Sciences. Production and hosting by Elsevier B.V. All rights reserved. http://dx.doi.org/10.1016/j.jrmge.2014.04.005 geomechanical environment for deep engineering. In addition, the changes in deep rock structure, basic physico-mechanical behaviors and responses due to engineering disturbance present the weakness of the mechanical properties of soft rocks in the form of a significantly large deformation. As a result, the disasters caused by large deformation of deep soft rocks have been increasingly developed, a serious threat to the safety of deep resources mining and the efficient development of underground space (He et al., 2005; He and Qian, 2010).

In the 1950s, Chinese scholars began to focus on the issues of the large deformation and failure of soft rocks, and launched a series of research projects. In the 1980s, with the increasing depth of coal mining, the engineering problems caused by high in situ stress promoted the study of soft rocks in deep coal mining, followed by the initial concepts of "changing axis theory", "combined support technology", "anchor-arc board support measures", "excavation damaged zone", "primary and secondary loading zones", as well as other supporting theories and techniques (Yu and Qiao, 1981; Lu, 1986; Zheng et al., 1993; Dong et al., 1994; Fang, 1996). After the 1990s, regarding the problems of soft rock large deformation, Chinese scholars in the fields of rock mechanics and mining engineering started to conduct researches on systems theory, experimental and technological innovations, soft rocks landslide, tunnel excavation, and other issues, with fruitful achievements observed. For example, the State Key Laboratory of Geomechanics and Deep Underground Engineering (SKLGDUE) in Beijing has conducted integrated studies on modern mechanics and engineering geology with great progress in the concept and classification of soft rocks, in establishing a mechanism for transforming complex deformation, and in soft rock mechanics theory and technology systems, for which the core idea of energy security release was proposed (He et al., 1993, 2002). These results

E-mail address: hemanchao@263.net.

are attributed to the promotion and developments of China's soft rock engineering science.

This paper summarizes the proposed concepts and classification of soft rocks, and introduces the concept of engineering soft rock. With various experimental results, the large deformation mechanism is revealed, and subsequently the coupled supporting technology is developed for large rock deformation control. In this regard, we also developed a new support material with negative Poisson's ratio effect, i.e. the constant resistance and large deformation (CRLD) bolts and anchors.

2. Classification of soft rocks

2.1. Concepts of soft rock

International Society for Rock Mechanics (ISRM) raised the definition of soft rock in 1981: "the International Society for Rock Mechanics (ISRM) describes rock with an UCS (uniaxial/compressive strength) in the range of 0.25 MPa to 25 MPa as 'extremely weak' to 'weak'" (ISRM, 1981). However, Chinese scholars present a different definition of soft rock in view of rock mass characteristics, deformation and failure behaviors, where the engineering responses of rocks, such as the strength index, should be considered when defining soft rocks.

Since the definition of soft rock is not commonly acknowledged, a potential impediment will be encountered in further academic exchanges and researches of soft rocks. Thus in theoretical research and engineering application of soft rocks, the concept should indeed cover a variety of definitions of common laws and the essential characteristics of soft rocks, and reflect the basic performances of soft rocks. On the basis of previous studies on soft rock concept, it was proposed a new concept in association with geological soft rock and engineering soft rock (He, 1992a; He et al., 1993, 2002).

Geological soft rock refers to the rocks characterized by low stress, large porosity, poor cementation, broken surface and strong weathering-dependence, which basically contain swelling and loose clayey minerals and/or loose, soft, weak layers. The concept proposed by ISRM is within the scope of geological soft rock.

Engineering soft rock refers to the rocks that can produce significant plastic deformation under engineering forces. The concept of engineering soft rock emphasizes the importance of strength characteristics and the engineering forces, using the following conditions:

where σ is the engineering stress (MPa), $[\sigma]$ is the strength of engineering rock mass (MPa), *U* is the rock deformation (mm), and [U] is the deformation allowance (mm).

Engineering rock mass is the main object of soft rock engineering, covering all the rock mass disturbed by an eventual excavation. The key of this concept is the engineering force, significant plastic deformation for rock engineering.

Engineering force is the sum of all kinds of forces acting on rock mass, including gravity force, swelling force (when exposed to water), and other forces induced by engineering disturbances.

Significant plastic deformation is mainly of plastic deformation that is beyond deformation allowance in engineering design. It can reflect the normal operation of the project. It is noted that plastic deformation contains significant elastoplastic deformation, viscoelastoplastic deformation, and continuous and discontinuous deformations. The definition of soft rock reveals its dependence on the relationship between engineering force and rock strength. Thus if the rock strength is higher than engineering force, the rock is regarded as hard rock; if less than engineering force, it may show the mechanical characteristics of soft rock. Even for the same kind of rock, if under low engineering force, it behaves as hard rock with small deformation, but on the contrary, it may be regarded as soft rock under high engineering force, showing large deformation properties (He et al., 2008a; Zhang et al., 2012).

The relationship between the geological soft rock and engineering soft rock is: when the load is smaller than the strength of geological soft rock (e.g. mud, shale), there is no significant plastic deformation of geological soft rock, so it is geological but not engineering soft rock. When the geological soft rock, e.g. shale and cemented sandstone, is under a condition of critical depth associated with high in situ stress, it would also undergo a significantly large deformation and displays soft rock characteristics. In such a case, it can be regarded as hard rock in terms of geology and/or soft rock in terms of engineering.

2.2. Basic mechanical properties of soft rock

There are two basic indices associated with the mechanical properties of soft rock: the critical load and the critical depth for softening (He et al., 1993).

(1) Critical load for softening

When the external load applied on rocks is greater than a threshold value, the plastic deformation of the rocks will show an evident acceleration phase, and thus form an unstable deformation. The threshold value of applied load is called the critical load for softening, under which a significant rock deformation can be produced. When the stress imposed on rocks is higher than the critical load for softening, the rock would display the typical properties of soft rock in terms of large deformation, and subsequently is called soft rock.

(2) Critical depth for softening

Critical depth for softening has a close relation with the critical load for softening. When an excavation reaches a position greater than a critical depth, rock shows significant plastic deformation, suggesting high ground pressure and supporting difficulties. This depth is called the critical depth for rock softening, at which the engineering force is roughly equal to the critical load for softening applied.

Table 1	
Soft rock	classification.

Class of soft rock	Conditions	Plastic deformation characteristics
Expansive soft rock (low-intensity)		Under external loads applied, it slips along the clay mineral pieces of silicate, significant expansion under action of water. etc.
High-stress soft rock	$\sigma_{\rm c} < 25~{\rm MPa}$	A little inflation under action of water, it slips along the flaky clay minerals under high stress condition.
Jointed soft rock	$\sigma_{\rm c} \ge 25~{\rm MPa}$	Plastic deformations such as slip and expansion are produced along the jointed structure surface.
Combined soft rock	Shale content \leq 25%	Complex mechanism with combination of the above-mentioned characteristics.

Note: σ_c is the uniaxial compressive strength (UCS).

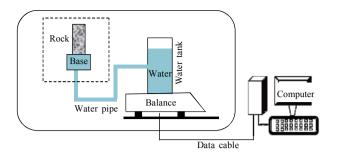


Fig. 1. Schematic diagram of the computer-automated water absorption tester for soft rock.

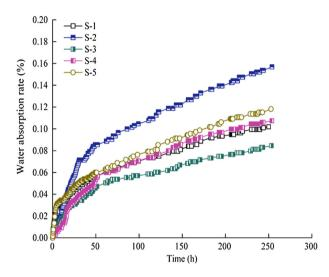


Fig. 2. Changes of the water absorption with time for the shale samples.

2.3. Classification of soft rock

According to the strength characteristics, such as rock type, shale content, rock structure, surface characteristics and other mechanical characteristics associated with plastic deformation, soft rock can be divided into four categories, namely expansive soft rock (also called low-intensity soft rock), high-stress soft rock, jointed soft rock and combined soft rock, as shown in Table 1.

The four types of soft rock mentioned above can be called as HS, HJ, HJS and CSR (combined soft rocks), respectively, i.e. the high stress–strong expansion combined soft rock, the high stress-jointed and the high stress-jointed–strong expansion combined soft rock.

3. Experimental study of water and soft rock interaction

3.1. Experimental study of water absorption on shale at great depth

In this study, water absorption experiments without hydraulic pressure were carried out on shale samples collected from a deep coal mine in China in order to investigate the processes of water absorption and hydrophilic characteristics of deep clay-bearing surrounding rocks after excavation. The major factors that determine the hydrophilic characteristics of soft rock including mineralogical composition and pore texture were also investigated using X-ray diffraction analysis (XRD), mercury porosimetry analysis and scanning electron microscope technique.

Shale samples were collected from Dagiang coal mine at Shenyang, Liaoning Province, China, at the depths of 1283 m-1305 m. All shale samples were obtained into a uniform size of ϕ 55 mm \times 110 mm. Basic physical parameters were determined according to Standard for Tests Method of Engineering Rock Masses (GB/T50266-1999). In deep mining engineering, the confining pressure is changed in association with hydrogeological environment of surrounding rocks after excavation. The possibilities of water absorption from moist environment by soft surrounding rocks increase and consequently a marked decrease in strength and deformability can occur. A computer-automated water absorption tester (Fig. 1) was specially designed to investigate water absorption performance of rock samples by simulating one kind of water absorption process of surrounding rocks in real environments, i.e. water absorption only by the exposed surface under no hydraulic pressure.

Changes of water absorption with time for the shale specimens are presented in Fig. 2. It can be seen that the amount of water absorbed by each sample increases with time. Moreover, despite keeping a same trend, the water absorption curves varied significantly among samples. The variance of water absorptivity of shale samples can be attributed to their difference in physico-chemical parameters which are analyzed in the following chapters.

Clay mineral percentage presented in rock is one of the most important parameters affecting water absorption performances (e.g. water absorption capacity and rate) of clay-bearing soft rocks. Clay minerals have a strong adsorption capacity because of the extra electric charges formed on their surface by isomorphous substitution. Mineral compositions of the rock samples were quantitatively determined by XRD using a Rigaku Electric Co. (Rigaku) D/MAX250 analyzer. The Quantitative Analysis of Total Contents of Clay Minerals and Common Non-clay Minerals in Sedimentary Rocks by X-Ray Diffraction (SY/T 6210-1996) was employed for the determination of relative mineral contents in X-ray analyses. The results of XRD for all minerals and clay minerals in all samples are listed in Table 2. It shows that the contents of clay minerals in all shale samples are relatively low and range from 7.2% (S-1) to 17.0% (S-4). In addition, illite is the dominant clay mineral component in all samples.

Pore texture is another important parameter influencing water absorption of rocks, such as the amount and the structure of micropores in rocks. The cumulative distribution curves of pore size for the shale samples are shown in Fig. 3. It can be seen that the curves of pore size distribution for the shale samples have similar pattern while the total number and size distribution of micro-pores differ slightly among them. It is evident that rock heterogeneity is resultant from different micro-pore structures in the shale samples that are from the same rock stratum with the same lithology.

 Table 2

 Analytical results of X-ray diffraction for shale specimens.

•	2	•							
Sample No.	Quartz (%)	Potash feldspar (%)	Plagioclase (%)	Calcite (%)	Dolomite (%)	Pyrite (%)	Analcite (%)	Illite (%)	Kaolinite (%)
S-1	13.7	2.9	9	_	67.2	_	_	7.1	0.1
S-2	10.6	7.2	15	25.4	24	3.2	_	14.6	_
S-3	19.1	14	16.8	1.6	27.5	7.1	_	13.6	0.3
S-4	15.2	8.1	5.9	_	53.8	_	_	16.3	0.7
S-5	14.1	4.3	10	-	53.8	2.8	-	15	_

3.2. Water vapor sorption and its mechanical effect on conglomerate rocks

Clay-bearing conglomerate rocks sampled from Dagiang coal mine in Northeast China were used to investigate water vapor sorption and its effects on rock mechanical properties. Dynamic changes of water vapor sorption with elapsed time for conglomerate rocks were observed through laboratory experiment conducted on a novel computer-automated testing apparatus. Meanwhile, uniaxial compression tests, XRDs, mercury porosimetry analyses were performed on rock samples to determine their mechanical, physico-chemical and micro-structural properties. The effects of parameters such as mineral components and pore texture on water vapor sorption were discussed. Water vapor-induced strength softening effect was analyzed based on correlation between water content and rock mechanical properties including UCS and modulus of elasticity (van Olphen, 1965; Zielinski et al., 1982; Shang et al., 1994; Vásárhelyi and Ván, 2006; Taibi et al., 2009; Yilmaz, 2010; Zhang et al., 2012). Furthermore, microstructure changes after vapor sorption were observed by scanning electron microscope images.

Rock samples were also processed to a dimension of ϕ 55 mm × 110 mm in laboratory, using rock drilling, cutting and grinding machines. An experimental system was specially developed to measure water vapor sorption of rock samples. The schematic diagram of the apparatus is shown in Fig. 4. Conglomerate rock samples were placed in the testing chamber of the experimental system under relative humidity of 97% at room temperature (about 24 °C) and atmospheric pressure for 905 h to observe weight changes of rocks due to vapor sorption.

Dynamic changes of water vapor sorption with time for conglomerate specimens are presented in Fig. 5. While remaining a same trend, the vapor sorption curves varied significantly among samples, with C-1 and C-2, and C-5 and C-6 being the largest and the least vapor sorption respectively. As shown in Fig. 5, the amount of water vapor absorbed by each conglomerate rock sample kept increasing with time until it finally reached a plateau. It is thus inferred that vapor sorption for each sample achieved equilibrium state at the end of sorption experiment.

The results of XRDs (X-ray diffraction) for conglomerate rock samples are listed in Table 3. Clay minerals were most abundant in C-2 (47.1%) and least in C-6 (20%). In addition, the dominant clay component was smectite in all samples, accounting for the highest among all clay mineral components. Correlation analyses have

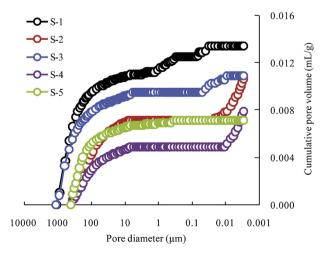


Fig. 3. Cumulative distribution curves of pore size for the shale samples (Zhang et al., 2012).

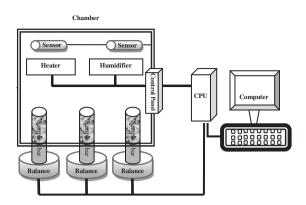


Fig. 4. Schematic diagram of the experimental system for water vapor sorption of deep soft rocks (Zhang et al., 2012).

shown positive correlations between absorbed water content and clay mineral content as well as smectite content (Fig. 6).

The results of uniaxial compression tests for dry and vapor wetted conglomerate rock samples are shown in Table 4. The results suggested that with increasing water content induced by vapor sorption, conglomerate rock strength tended to decrease, meanwhile it was more prone to deformation. Consequently, it is evident that vapor sorption leads to reduced rock strength and increased vulnerability to deformation.

4. Large deformation mechanisms of soft rocks

Specific large deformation at rock failure is frequently reported in soft rock engineering, which is related to the characteristics of complex geomechanical environment, the unique physicochemical composition of rocks, and the structure of rock mass. Thus, a comprehensive understanding of large deformation mechanism of soft rock is of great importance for further soft rock engineering design.

4.1. Swelling mechanism of clayey minerals in soft rocks

Clayey minerals in soft rock would swell when exposed to water, causing large-deformation disasters, such as landslide. Research team of the author developed a series of experiment systems for rock–water coupling analysis (Fig. 7). The analyses of interaction between soft rock and absorbed water are conducted using the intelligent test system, with which the mechanism of landslides with the increasing water quantity and strength degradation in

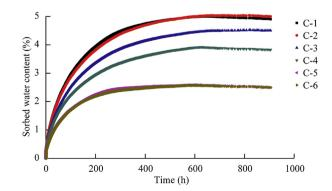


Fig. 5. Dynamic changes of the vapor sorption with time for conglomerate rock samples (Zhang et al., 2012).

 Table 3

 Analytical results of X-ray diffraction for conglomerate rock specimens.

Sample No.	Mineral contents (%)						Clay mineral contents (%)			
	Quartz	Potash feldspar	Plagioclase	Calcite	Dolomite	Pyrite	Clay mineral	Smectite	Illite	Kaolinite
C-1	15.1	1.8	17.4	3.2	7.3	10.3	44.9	95	_	5
C-2	13.3	1.2	17.2	2.1	6.6	12.5	47.1	96	_	4
C-3	14.3	2.3	22.2	3	5.7	8.1	44.4	93	_	7
C-4	18.9	2.4	23.5	1.4	6.8	8.4	38.6	92	_	8
C-5	14.8	2.6	28.1	15.4	3.9	14	21.2	58	_	25
C-6	10.7	3.1	28.6	21.1	5.5	11	20	49	3	23

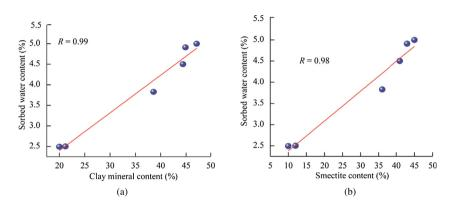


Fig. 6. Correlations between absorbed water and (a) clay mineral content, and (b) smectite content (Zhang et al., 2012).

rock mass with elapsed time can be well captured. It also provides a basis for support design of soft rock tunnel excavation.

On the basis of experimental results, soft rock adsorption mechanism was studied by soft rock adsorption supercomputing system (He et al., 2009a,b, 2011; He and Zhao, 2012). It shows that the adsorption characteristics of soft rocks depend on ion-exchanges, which make the clay mineral inside the soft rock be negatively charged, and thus large adsorption energy for water molecules was induced (Figs. 8 and 9). During tunnel excavation, huge internal energy induced by soft rock expansion was generated under the varying physico-mechanical conditions, which is the fundamental factor to cause rock failure.

In addition, Zhou et al. (2005, 2010) analyzed layered red soft rock softening when subjected to widely distributed water in South China. Accordingly, "self-organized criticality" concept was adopted on the basis of water softening tests, in combination with soft rock physico-mechanical properties, microstructure, and the test results of aqueous solution concentration. The phenomena are highlighted with two significant characteristics: selforganization and criticality. In the perspective of system evolution, the properties variation under the action of water in soft rock engineering is given to determine the stable critical instant (Zhou et al., 2005, 2010; Liu et al., 2011). Based on this, the combination

Table 4

Values of uniaxial compressive strength and modulus of elasticity of conglomerate rock specimens with different water contents.

Specimen No.	Water content (%)	Uniaxial compressive strength (MPa)	Modulus of elasticity (GPa)
C-1	7.21	51.45	5.7
C-2	6.88	54.55	5
C-3	6.65	31.57	5.3
C-4	5.7	50.1	6.8
C-5	3.96	79.5	7.9
C-6	4.26	51.5	3.9
C-7	0	70.1	8.7

of soft rock microstructure elements is proposed, as shown in Fig. 10, with the construction of two typical microstructure units. The natural structure considering granular microstructure and dense block structure of soft rock (Figs. 11 and 12) presented a critical criterion for the microstructure evolution of softening process, and the quantitative relationship describing the microstructure of soft rock and its mechanical properties can be built subsequently.

Other scholars have also carried out studies on the characteristics of soft rocks, such as the expansion, collapse, and crack propagation (Liu et al., 2006; Guo et al., 2007; Kang et al., 2009; Wang et al., 2011).

4.2. Asymmetric large deformation mechanism of layered deep rock mass

Landslides and other disasters basically have a close relation with large deformation of layered rocks in a roadway. To solve these problems, a physical model has been developed using this experimental system, with which the structural effect of soft rock roadway can be considered (Fig. 13). The roadway excavation at failure process under different engineering geological conditions can also be realized with this experimental system (Fig. 14). Experimental results show that rock structural plane can lead to decreasing strength and the asymmetric large deformation of surrounding rocks in the failure. Asymmetric supporting design for rock structure becomes a key issue to control deformation of structural planes. It can be noted that this system can provide a basis for large deformation control design in soft rock roadways (He et al., 2008b, 2010a,b; He, 2011; Sun et al., 2009a).

4.3. Large deformation mechanism of deep soft rock softening under high temperature

Large deformation and failure of rocks caused by high temperature and high humidity environments in deep soft rock

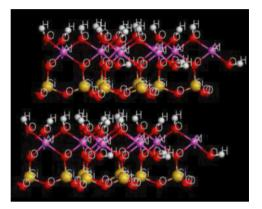


(a)

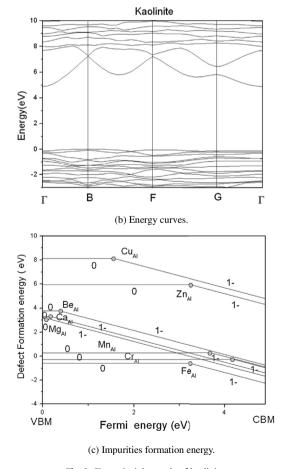


Fig. 7. Test system for water adsorption of deep soft rock (He et al., 2009a,b,c, 2011).

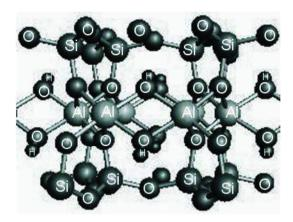
engineering are the hot issues in recent years in deep mining. Researches on mechanical properties of carbonate formation for disposal of high radioactive waste and associated geological conditions at different temperatures were conducted by Gao et al. (2005). Their results show that the influence of temperature on the formation mechanical behaviors is significant with increasing temperature and the degradation of formation mechanical strengths. The peak stress and the elastic modulus also decreased significantly but peak strain increased drastically with the increase of temperature, indicating that deformation characteristics of carbonate rocks are more pronounced (Figs. 15–18). Aiming at the variations of mechanical properties of sedimentary rocks during deep coal mining, we developed an experimental system in order to analyze the mechanical properties of deep rocks under high temperature (Figs. 19 and 20). The mechanical properties of rocks under room and high temperatures in association with humidity environments have been tested by this system, indicating that high temperature and high humidity environments can also lead to surrounding rock softening with major strength degradation, which is the main reason for rock large deformation and failure. It is thus believed that adequate control of high temperature and high humidity environments is the key to controlling large deformation of soft rocks.



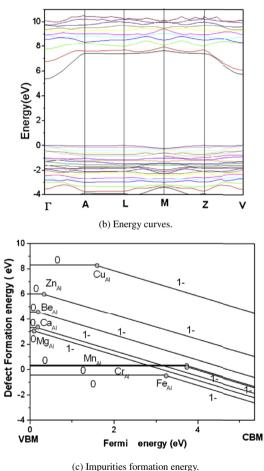
(a) Crystal 1: 1 layer structure.







(a) Crystal 2: 1 layer structure.



(c) imputities formation energy.

Fig. 9. First principles study of smectite.

4.4. Large deformation mechanism of soft rock rheology

Rheological property of soft rocks is a key factor to induce large deformation of soft rocks, leading to failure of rock engineering. In recent years, the concepts of damage and hardening variable functions are introduced and the axial and transverse nonlinear creep model of soft rock is established (Fan and Gao, 2007). According to the analysis of soft rock characteristics under uniaxial compression conditions, this model can be used to compare the test results of mudstone and red sandstone with field results, and a good agreement can be obtained. Zhao et al. (2008) used multi-step

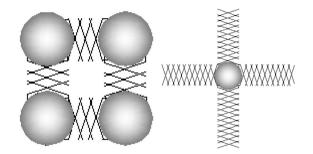


Fig. 10. Typical microstructure unit of soft rock in natural state (Liu et al., 2011).

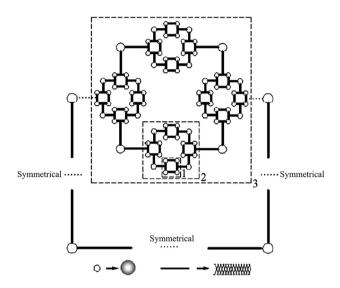


Fig. 11. Two-dimensional (2D) isotropic model of soft rock with granular structure (Liu et al., 2011).

loading and unloading methods to conduct a series of creep tests on rocks with weak joints sampled from Jinchuan mine in Gansu Province, China. According to the instantaneous elastic strain, lagging viscoelastic strain, instantaneous plastic strain and sticky plastic strain theories, the sticky elastoplastic deformation characteristics of rock with weak joints are also discussed. Chen et al. (2009) also performed a series of uniaxial compression creep tests on layered red soft rock using Burgers model, and the creep parameters under different stresses were also determined.

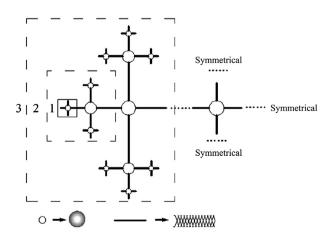


Fig. 12. 2D isotropic model of soft rocks with dense stripy structure (Liu et al., 2011).



Fig. 13. Physical model of experimental system that can consider structural effect of soft rock roadway (He et al., 2010a).




Fig. 14. Results of one physical model experiment (He et al., 2010a).

Liang et al. (2010) studied the rate effect of layered salt rock and thenardite salt rocks on UCS and deformation. Within the scope of the strain rate, they concluded that the UCS and elastic modulus of salt and thenardite rocks do not change with loading strain rate. Li et al. (2011) described nonlinear creep constitutive model of rocks according to the results of triaxial shear creep tests on deep soft rocks. Tian et al. (2012, 2013) established creep damage evolution equations with introduction of creep damage factor imbedded in ABAQUS software, in combination with the self-correction nonlinear creep damage model and rheological test analysis. The development of the relaxation damage in the process of the relaxation is believed to be nonlinear.

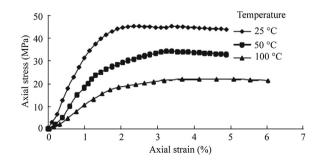


Fig. 15. Triaxial stress-strain curves of post-high-temperature rock salt (Gao et al., 2005).

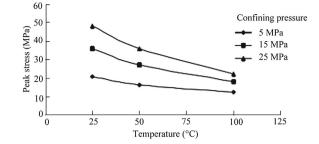


Fig. 16. Relationship between peak stress and temperature of rock salt (Gao et al., 2005).

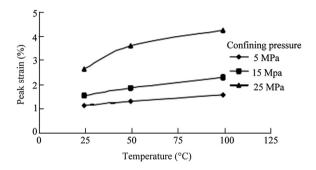


Fig. 17. Relationship between peak strain and temperature of rock salt (Gao et al., 2005).

Sun (2007) summarized the research results of rheological mechanical properties of rock mass in China and pointed out that "The nonlinear rheology of rock mass is a complicated problem, and many important features of nonlinear rheology have not been fully understood yet. The study of nonlinear rheology of rock mass is even more difficult, because the research methods are limited." In order to solve the problem of soft rock rheological experiments, the author's group developed the Deep Soft Rock Immovable High-temperature Rheological Mechanics Experiment System (Fig. 21), in an attempt to provide an effective method for nonlinear rheological mechanics experiments.

4.5. Large deformation mechanism of soft rock rockburst

In view of rockburst phenomenon in argillaceous sandstone and coal under high stress, we developed the rockburst mechanics experiment systems (see Figs. 22 and 23). Different types of rockburst experiments are designed, in order to represent the whole rockburst process and understand the complex mechanical phenomenon in laboratory for the first time.

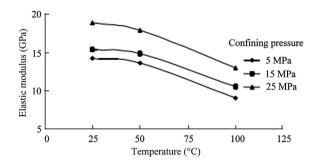


Fig. 18. Relationship between Young's modulus and temperature of rock salt (Gao et al., 2005).



Fig. 19. Experimental system for mechanical properties of deep rocks under high temperature.

The development of crack propagation and energy variation during rockburst can be understood through experiments. It shows that the intensity of rockburst in coal mine is controlled by clay mineral content (Table 5), while the type of rockburst is governed by the bedding plane occurrence (He et al., 2010c, 2012a,b, 2013; He and Zhao, 2013) (Fig. 24). To date, more than 300 rockburst tests were commissioned and conducted on behalf of 7 foreign countries, such as Canada and Italy.

5. Coupling control theory of soft rock roadway

5.1. Deformation mechanism of soft rock excavations

The reasons for rock deformation and instability vary in soft rock engineering, but the dominant factor is basically considered as the complex deformation mechanism of soft rocks. According to the theoretical analysis and various engineering practices, the deformation mechanism of soft rocks can be classified into 3 categories, i.e. physical expansion type, stress dilatancy type and structure deformation type (He, 1992b,c,d,e, 1997, 2011; He et al., 2002). On the basis of rockburst intensity caused by rock deformation, it can be divided into five levels of A, B, C, D and E, a total of thirteen subcategories, as shown in Fig. 25.

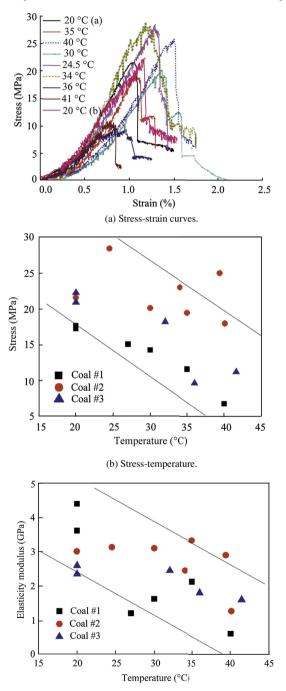
Type I is related to the chemical properties of soft rock and the molecular structure, type II to the forces applied and type III to the combination characteristic of roadway structure and rock mass. Each deformation mechanism has its own characteristics in terms of mineral content, mechanical behavior and structure of rocks. In this regard, the failure characteristics of soft rock roadway are also varied, as shown in Table 6. By field investigation of geological setting in association with laboratory test analysis and theoretical analysis, the type of deformation mechanism can be accurately determined. Deformation mechanism type I is determined by the mineral characteristics and the development of microcracks. Type II is mainly controlled by stress characteristics and site-specific roadway characteristics. Type III is the asymmetric mechanism that is mainly governed by structure plane. Then, it is necessary to identify the mechanical properties of structural plane and/or structural system, and the relationship between occurrence and strike of roadway should also be determined.

5.2. The key technology to soft rock supports in excavations

Studies show that deformation mechanism of soft rock tunnels and roadway in mines is usually complex, basically the combination type of more or less of the three types. Therefore, if we can successfully support the soft rock roadway, three key technologies are needed: (1) adequate determination of composite deformation mechanism of soft rocks. (2) Effective transfer of complex deformation mechanism to a single type. (3) Effective use of the conversion technology of complex deformation mechanism.

5.3. The coupling support theory for soft rock roadway

Practice of soft rock roadway engineering shows that, due to the complexity of deformation mechanism of soft rock roadway, the



(c) Elasticity modulus-temperature.

Fig. 20. Rock mass strength and deformation characteristics under different temperatures.



Fig. 21. High-temperature rheological mechanics experiment system.

first supporting theory formed by the passive support can be represented by steel frame support. It should be noted that steel frame support can only be applied to small deformation ($\varepsilon < 3\%$) of rocks. While the second supporting theory is realized by the active supporting ideas represented by the bolt (cable) supporting, which can be applied at moderate deformation ($\varepsilon = 3\%-5\%$). As for the high in situ stress and the mining-induced stress in depth, the stiffness, strength and structure are not well coupled between supporting system and surrounding rocks, so the supporting is always considered to be ineffective. Therefore, the author proposed the theory of coupling support in soft rock roadway in 1997 (He and Gao, 1997), and presented a systematic coupling support theory for soft rock roadway through years of engineering practices and theoretical researches (He and Sun, 2004).

(1) The concept of soft rock roadway coupling support

For the uncoordinated parts with large plastic deformation in deep surrounding rocks, we adopt the coupling between support system and surrounding rocks to limit the deformation of surrounding rocks at failure. At the same time, we can maximize surrounding rocks' bearing capacity to achieve the support integration and load uniformity, and to realize the purpose of the stability of roadway (He and Sun, 2004).

(2) The mechanical effect of coupling support

In order to solve the coupling problem between the various supporting materials and supporting types in the deep roadway,



Fig. 22. Strain rockburst experiment system (He et al., 2012a,b).



Fig. 23. Impact rockburst experiment system (He et al., 2013).

systematic analysis has been performed with the spatio-temporal evolution of interaction between the supporting system and surrounding rocks (He and Sun, 2004; Sun et al., 2007). It should be noted that on the basis of strength improvement of surrounding rocks by bolt supporting, the coupling effect between anchor-mesh and surrounding rock can maximize the bearing capacity of surrounding rocks. When higher stiffness metal-mesh and composite trays are adopted, the effect of coupled anchor-mesh-tray support can be realized, which can fully transform the swelling plasticity and maximize the bearing capacity of surrounding rocks. Applying anchor support to key parts at optimal supporting time can achieve coupling effect of prestressed anchor, and can fully mobilize the strength of surrounding rocks so as to achieve the supporting effect on shallow roadway. According to the different types of soft rocks, passive support of steel frame can be realized by reserving the corresponding deformation space, with the full development of active support using anchor. The targeted coupling effect is to achieve the transformation of high stress in surrounding rocks, namely transfer of the high stress area to low stress area, and to achieve the homogenization of the supporting stress and deformation of surrounding rocks.

5.4. Support design for nonlinear large deformation control in soft rock roadway

Large deformation in soft rock engineering is the occurrence of significant plastic deformation. The deformation control cannot only rely on parameters selection, but also on the nonlinear large deformation theory (He et al., 2002; Sun et al., 2007). The roadway design for soft rock large deformation must use the method based on soft rock nonlinear mechanics. The mechanical process of large deformation doesn't obey the commonly used superposition principle any longer, and the mechanical equilibrium relationship is closely related to the various load characteristics and the loading

Table 5
Rockburst possibility predicted by clay mineral content.

Clay content (%)	Rockburst tendency	Type of failure
<5	Very high	Rockburst
5-10	High	Rockburst
10-15	Low	Rockburst or extrusion
>15	Very low	Extrusion

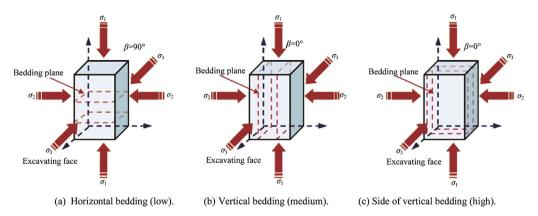


Fig. 24. Relationship between rockburst and bedding (He et al., 2012a,b).

processes. Therefore, the design cannot merely depend on parameters design, suggesting that the nonlinear mechanical design is much more complex and various factors should be considered. The design process is basically described as follows:

- (1) Strategy design: carefully analyze and confirm various load characteristics on rock and soil.
- (2) Process optimization design: focus on mechanical countermeasures and process of application. Practices in soft rock engineering prove that the same mechanical measures associated with different loading processes would gain different effects, so optimization design is necessary.
- (3) Parameter design: based on the steps mentioned above, an optimal parameter design is needed for the optimum process.

6. Control technology considering coupling effect of constant resistance and large deformation

Aiming at the problem of large deformation control in deep soft rock engineering, the theories of high prestressed, high toughness and strong supporting technologies for different rock projects are proposed (Sun et al., 2006, 2009a). The representative systems are the classical bolt support system (Kang et al., 2010a.b), floor grouting anchor support system (Kan et al., 2011), the coupled dynamic support system (Niu et al., 2011) and the net shell bolting system (Su et al., 2011), and others (Liu et al., 2010; Zhang et al., 2010). In addition, the author's research team self-developed support systems, including the asymmetric coupling support technology (He et al., 2008b, 2009c; Sun et al., 2009b), the floor heave control technology, intersection controlling technology with anchor for large cross-sectional roadway (Li et al., 2010), and series technologies of deep pump station group design (Sun et al., 2010). These technologies are all proposed based on years of practices on stability control in different deep soft rock projects. Engineering practices show that the disasters would occur when rock deformation exceeds the limits of designed support system in the project, therefore the engineering forces, including the forces at failure and the driving forces for development of surrounding rock deformation, must be considered in order to control induced deformation and rock failure, and to avoid disasters that may occur. In this regard, the author's research team has developed a new material, the

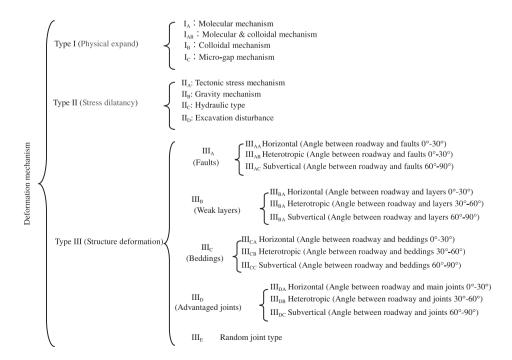


Fig. 25. Deformation mechanism and its classification (He et al., 2002).

Table 6

T	ype Subt	type Controlling factors	Characteristics	Failure characteristics
Ι	I _A	Molecular mechanism of water absorption, strong absorption ability	Smectite	Weathering, softening, fissure after exposure; causing floor heave, both sides of roadway
	I _{AB} I _B	I _A and I _B Colloidal mechanism of water absorption, forming clay surface adsorption layer not in the molecule	l/S type Kaolinite	broken, bring problems in supporting, I_A is the most serious, I_C depends on the distribution.
	Ic	Micro gap — capillary suction mechanism	Micro gap	
II	II _A	Residual tectonic stress	Tectonic stress	Related with trend of roadway
	IIB	Gravity stress	Gravity	Related with depth
	II _C	Underground water	Hydraulic	Related with underground water
	II _D	Engineering excavation disturbance	Disturbance	Designed intensive roadways
II	I III _A	Fault, fault zones	Fault type	Collapse, roof caving
	III _B	Weak intercalated layer	Weak layer	Overbreak, flat roof
	III _C	Bedding	Bedding type	Inerratic serrated
	III_D	Advanced joints	Joint type	Irregular serrated
	III _E	Random joints	Random joint	Chipping

constant resistance and large deformation (CRLD) bolt/anchor, for rock supporting, followed by corresponding coupling support technologies.

6.1. New material with negative Poisson's ratio effect for support engineering

In order to avoid the misfits in traditional support materials for rock large deformation and failure, the CRLD bolt/anchor with special structural function is developed (Fig. 26). This new material shows a negative Poisson's ratio effect during supporting when using the CRLD device. The CRLD bolt/anchor can resist large deformation under constant resistance conditions, and it has the capacity to endure impact resistance and to absorb large deformation energy.

Laboratory results of tensile tests show that the CRLD material can elongate with large tensile deformation under constant support resistance, which is adapted to the slowly increasing large deformation and can effectively control the stability of roadways. The CRLD device becomes thicker after tensile tests, suggesting the negative Poisson's ratio effect of this material (Figs. 27 and 28).




Fig. 26. The developed CRLD bolts/anchors (He et al., 2009c).

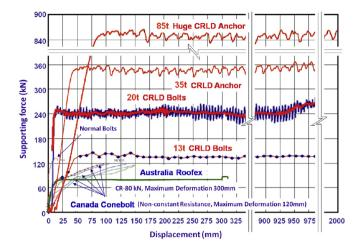


Fig. 27. Mechanics performance comparison (He et al., 2012a,b).

The results of dynamic impact loading experiment show that the CRLD anchor can keep constant under the action of repeated impact loading (Fig. 29), and can absorb impact energy during rock mass deformation. Accordingly, the energy balance equations between CRLD bolts and surrounding rocks have been established.

6.2. CRLD supporting technology for soft rock engineering

Combined with the development of CRLD bolt/anchor, a new concept regarding safe energy release by CRLD material is put forward, with which the mechanical properties of protecting structure should be rigid and flexible, i.e. the structure with enough deformability for energy release and enough constant resistance to control the deformation of surrounding rocks.

On this basis, the concept of "large deformation resistance + high prestressed anchor supporting" is also proposed, which can be used for large deformation control of soft rocks and the landslide control.

The CRLD supporting mechanism has been revealed through the underground in situ test. The advanced slitting of roof energy release, mining without coal pillars, stress concentration and tectonic stress release can be adequately controlled, with which the comprehensive countermeasures of rockburst are developed (Fig. 30). The technology has been successfully applied to many projects in China, where the mining areas suffer from disasters of rock large deformation.

6.3. Engineering application

CRLD coupled supporting technology for soft rock engineering has been applied to various coal mines, such as Shajihai coal mine (Xinjiang Uygur Autonomous Region), Longkou mine (Shandong Province), Shenyang Coal Group (Liaoning Province), Furong mine (Sichuan Province), Pingliang deep coal mine (Gansu Province). A total length of 49,735 m construction roadways that suffer soft rock large deformation disaster during the last 10 years was reinforced with CRLD bolt/anchor, and direct economic benefits reach RMB 641.81 million compared to typical applications, as shown in Table 7.

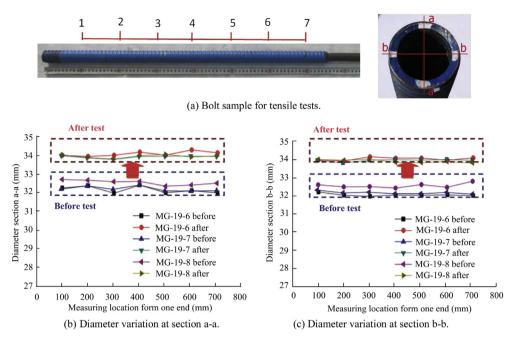


Fig. 28. Negative Poisson's ratio effect of CRLD bolt/anchor (He et al., 2012a,b).

7. Conclusions

Researches on soft rock mechanics and technology are associated with development of resources exploration and disasters controlling, especially the control of soft rocks' large deformation. For more than half a century, Chinese scholars and engineers of rock mechanics and mining have made great efforts to the development of theories and technologies of soft rock controlling in

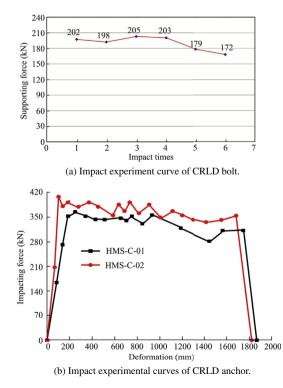


Fig. 29. The impact dynamics features of CRLD bolt/anchor (He et al., 2012a,b).

terms of engineering practices. Accordingly, fruitful researches in concept and classification of soft rocks, deformation mechanisms, supporting technologies and other technical countermeasures are achieved, which are an important contribution to safe and efficient development of mineral resources and rational and efficient use of underground space in China.

With the further explorations of geotechnical engineering, there will be more new scientific and technical issues about the disaster control of soft rock large deformation. With the efforts of experts and scholars in the field of soft rock mechanics across the world, more new theories, technologies, materials, and design methods would be observed in the near future.

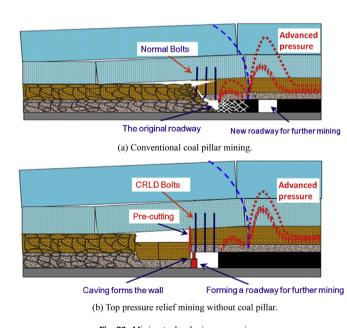


Fig. 30. Mining technologies comparison.

Table 7

The engineering application of soft rock supporting technology in China.

No.	Location	Projects	Year	Length (m)	Benefits (×10 ⁶ RMB)
1	Shajihai coal mine	Large section roadways, crossheading	2009-2014	13,000	140.23
2	Xuzhou Coal Mine Group	Large section roadways, crossheading	2004-2008	8756	275.62
3	Datun Coal and Electricity Company	Large section roadways, crossheading	2004-2010	2183	31.47
4	Hegang coal mine	Large section roadways, crossheading	2005-2007	1580	5.87
5	Hebi coal mine	Large section roadways, crossheading	2005-2009	960	3.20
6	Shenyang Coal Group	Crossheading	2009-2014	420	1.50
7	Tiefa Energy Group	Large section roadways, crossheading	2009-2013	12,120	130.85
8	Yanzhou, Shandong	Roadways, crossheading	2002-2010	820	7.51
9	Longkou coal mine, Shandong	Crossheading	2011-2014	410	1.20
10	Liuhai coal mine, Shandong	Ingate, roadways	2004-2007	3470	14.56
11	Furong coal mine, Sichuan	Crossheading	2008-2014	3420	10.44
12	Jiayang coal mine, Sichuan	Crossheading	2013-2014	1296	8.90
13	Dazhu coal mine, Sichuan	Crossheading	2011-2013	980	7.68
14	Xin'an coal mine	Large section roadways	2010-2012	320	2.78
Total				49,735	641.81

References

- Chen Wenwu, Yuan Pengbo, Liu Xiaowei. Study on creep properties of red-bed soft rock under step load. Chinese Journal of Rock Mechanics and Engineering 2009;28(Suppl. 1):3076–81 (in Chinese).
- Dong Fangting, Song Hongwei, Guo Zhihong, Lu Shoumin, Liang Shijie. Roadway support theory based on broken rock zone. Journal of China Coal Society 1994;19(1):21–32 (in Chinese).
- Fan Qingzhong, Gao Yanfa. Study on creep properties and nonlinear creep model of soft rock. Chinese Journal of Rock Mechanics and Engineering 2007;26(2):391– 6 (in Chinese).
- Fang Zulie. Support principles for roadway in soft rock and its countermeasures. Beijing: China Coal Industry Publishing House; 1996 (in Chinese).
- Gao Xiaoping, Yang Chunhe, Wu Wen, Liu Jiang. Experimental studies on temperature effect of mechanical properties of rock salt. Rock and Soil Mechanics 2005;26(11):1775–8 (in Chinese).
- Guo Fuli, Zhang Dingli, Su Jie, Xiao Congmiao. Experimental study on influences of groundwater and confining pressure on mechanical behaviors of soft rocks. Chinese Journal of Rock Mechanics and Engineering 2007;26(11):2324–32 (in Chinese).
- He Manchao. The concept, classification and support measures for soft rock. Peak Coal Technology 1992a;(2):7–10 (in Chinese).
- He Manchao. Investigation on deformation mechanism of soft rock roadway. Soft Rock Engineering 1992b;(1):46–51 (in Chinese).
- He Manchao. The expansion mechanism of soft rock. Guangxi Coal 1992c;(1):20-4 (in Chinese).
- He Manchao. The deformation mechanism classification and support measures of soft rock. Guangxi Coal 1992d;(2):70-4 (in Chinese).
- He Manchao. Swelling soft rock mechanics and support countermeasure of soft rock. In: Proceedings of the Symposium on the Youth Workers of China Coal Society; 1992e. pp. 118–25 (in Chinese).
- He Manchao, Zou Zhengsheng, Zou Youfeng. Introduction to soft rock tunnel engineering. Beijing: China University of Mining and Technology Press; 1993 (in Chinese).
- He Manchao. Deformation mechanism and support countermeasure of soft rock mine. Hydrogeology and Engineering Geology 1997;2(2):12–6 (in Chinese).
- He Manchao, Gao Erxin. Mechanics of coupled support and its application to soft rock tunnels. Journal of China Coal Society 1997;22(Suppl.):1-4 (in Chinese).
- He Manchao, Jing Haihe, Sun Xiaoming. Soft rock engineering mechanics. Beijing: Science Press; 2002 (in Chinese).
- He Manchao, Sun Xiaoming. Support design and construction guide for roadway within soft rock in China. Beijing: Science Press; 2004 (in Chinese).
- He Manchao, Xie Heping, Peng Suping, Jiang Yaodong. Study on rock mechanics in deep mining engineering. Chinese Journal of Rock Mechanics and Engineering 2005;24(16):2803–13 (in Chinese).
- He Manchao, Zhou Li, Li Dejian, Wang Chunguang, Nie Wen. Experimental research on hydrophilic characteristics of mudstone in deep well. Chinese Journal of Rock Mechanics and Engineering 2008a;27(6):1113–20 (in Chinese).
- He Maochao, Wang Xiaoyi, Liu Wentao, Yang Shengbin. Numerical simulation on asymmetric deformation of deep soft rock roadway in Kongzhuang coal mine. Chinese Journal of Rock Mechanics and Engineering 2008b;27(4):673–8 (in Chinese).
- He Manchao, Fang Zhijie, Zhang Ping, Theoretical studies on the extrinsic defects of montmorillonite in soft rock. Modern Physics Letters B 2009a;23(25): 2933–41.
- He Manchao, Fang Zhijie, Zhang Ping. Theoretical studies on defects of kaolinite in clays. Chinese Physics Letters 2009b;26(5). Art No. 059101, http://dx.doi.org/10. 1088/0256-307X/26/5/059101.
- He Manchao, Zhang Guofeng, Wang Guilian, Xu Yunliang, Wu Chuangzhou, Tang Qiangda. Research on mechanism and application to floor heave control of

deep gateway. Chinese Journal of Rock Mechanics and Engineering 2009c;28(Suppl. 1):2593–8 (in Chinese).

- He Manchao, Qian Qihu. The basis of deep rock mechanics. Beijing: Science Press; 2010 (in Chinese).
- He MC, Jia XN, Gong WL. Physical modeling of an underground roadway excavation in vertically stratified rock using infrared thermography. International Journal of Rock Mechanics & Mining Sciences 2010a;47(7):1212–21.
- He MC, Gong WL, Zhai HM, Zhang HP. Physical modeling of deep ground excavation in geologically horizontal strata based on infrared thermography. Tunnelling and Underground Space Technology 2010b;25(4):366–76.
- He MC, Miao JL, Feng JL. Rock burst process of limestone and its acoustic emission characteristics under true-triaxial unloading conditions. International Journal of Rock Mechanics & Mining Sciences 2010c;47(2):286–98.
- He Manchao. Physical modeling of an underground roadway excavation in geologically 45° inclined rock using infrared thermography. Engineering Geology 2011;121(3-4):165-76.
- He Manchao, Zhao Jian, Fang ZhiJie, Zhang Ping. First-principles study of isomorphic ('dual-defect') substitution in kaolinite. Clays and Clay Minerals 2011;59(5): 501–6.
- He Manchao, Zhao Jian. Adsorption, diffusion, and dissociation of H₂O on kaolinite (001): a density functional study. Chinese Physics Letters 2012;29(3):036801.
- He MC, Nie W, Zhao ZY, Guo W. Experimental investigation of bedding plane orientation on the rockburst behavior of sandstone. Rock Mechanics and Rock Engineering 2012a;45(3):311–26.
- He Manchao, Jia Xuena, Coli M, Livi E, Sousa L. Experimental study of rockbursts in underground quarrying of Carrara marble. International Journal of Rock Mechanics & Mining Sciences 2012b;52:1–8.
- He Manchao, Zhao Fei. Laboratory study of unloading rate effects on rockburst. Disaster Advances 2013;6(9):11-8.
- He Manchao, Zhao Fei, Gong Weili, Du Shuai, Peng Yanyan, Zhang Tiantian. Investigation of unloading rockburst test based on acoustic emission. Disaster Advances 2013;6(6):322–30.
- International Society for Rock Mechanics (ISRM). Rock characterization testing and monitoring. New York: Pergamon Press; 1981. p. 211.
- Kan Jiaguang, Zhang Nong, Li Guichen, Liang Guodong, Chen Liang, Si Guangyao. Floor controlling technology of argillization roadway. Journal of Mining & Safety Engineering 2011;28(3):356–60 (in Chinese).
- Kang Hongpu, Wang Jinhua, Lin Jian. Case studies of rock bolting in coal mine roadways. Chinese Journal of Rock Mechanics and Engineering 2010a;29(4): 649-64 (in Chinese).
- Kang Hongpu, Wang Jinhua, Lin Jian. Study and applications of roadway support techniques for coalmines. Journal of China Coal Society 2010b;35(11):1809–14 (in Chinese).
- Kang Tianhe, Chai Zhaoyun, Wang Dong, Yang Yongkang, Li Yibao. Experimental study on block disintegration difference of physicochemical soft rock. Journal of China Coal Society 2009;34(7):907–11 (in Chinese).
- Li Dongwei, Wang Ren, Fan Juhong. The nonlinear specimen creep characteristics and parameters inversion of soft rock. Journal of China Coal Society 2011;36(3): 388–92 (in Chinese).
- Li Guofeng, He Manchao, Zhang Guofeng, Tao Zhigang. Deformation mechanism and excavation process of large span intersection within deep soft rock roadway. Mining Science and Technology 2010;(1):28–34.
- Liang Weiguo, Xu Suguo, Mo Jiang, Wu Di, Zhang Chuanda. Test study of strain rate effects on mechanical performances of salt rock. Chinese Journal of Rock Mechanics and Engineering 2010;29(1):43–50 (in Chinese).
- Liu Guangting, Hu Yu, Li Penghui. Behavior of soaking rock and its effects on design of arch dam. Chinese Journal of Rock Mechanics and Engineering 2006;25(9): 1729–34 (in Chinese).
- Liu Liming, Zhang Nong, Zhang Nianchao. The application of strengthen control in Xieqiao mine. Coal Mine Engineering 2010;(12):27–9 (in Chinese).

- Liu Zhen, Zhou Cuiying, Zhu Fengxian, Zhang Lei. Critical criterion for microstructure evolution of soft rocks in softening process. Rock and Soil Mechanics 2011;32(3):661–6 (in Chinese).
- Lu Jialiang. The combining support method of permanent opening in soft rock. Chinese Journal of Geotechnical Engineering 1986;8(5):50–7 (in Chinese).
- Niu Shuangjian, Jing Hongwen, Zhang Zhongyu, Yang Shengqi. Study on control technology of surrounding rocks in deep soft roadway and its application. Journal of China Coal Society 2011;36(6):914–9 (in Chinese).
- Shang S, Horne RN, Ramey HJ. Water vapor adsorption on geothermal reservoir rocks. Geothermics 1994;24(4):523–40.
- Su Haijian, Jing Hongwen, Mao Xianbiao, Dai Dapeng. Analysis of a new type shell supporting structure performance of soft rock roadway. Coal Mine Safety 2011;42(7):143-6 (in Chinese).
- Sun Jun. Rock rheological mechanics and its advance in engineering applications. Chinese Journal of Rock Mechanics and Engineering 2007;26(6):1081–106 (in Chinese).
- Sun Xiaoming, He Manchao, Yang Xiaojie. Research on nonlinear mechanics design method of bolt-net-anchor coupling support for deep soft rock tunnel. Rock and Soil Mechanics 2006;27(7):1061–5 (in Chinese).
- Sun Xiaoming, Yang Jun, Cao Wufu. Research on space-time action rule of bolt-netanchor coupling support for deep gateway. Chinese Journal of Rock Mechanics and Engineering 2007;26(5):895–900 (in Chinese).
- Sun Xiaoming, Cai Feng, Yang Jun, Cao Wufu. Numerical simulation of the effect of coupling support of bolt-mesh-anchor in deep tunnel. Mining Science and Technology 2009a;19(3):352–7 (in Chinese).
- Sun Xiaoming, Zhang Guofeng, Cai Feng, Yu Shibo. Asymmetric deformation mechanism within inclined rock strata induced by excavation in deep roadway and its controlling countermeasures. Chinese Journal of Rock Mechanics and Engineering 2009b;28(6):1137–43 (in Chinese).
- Sun Xiaoming, Wu Chuangzhou, Cai Feng. Failure mechanism of pump chambers and their optimization design in deep mining at Qishan Coal Mine. Mining Science and Technology 2010;20(6):825–30.
- Taibi S, Duperret A, Fleureau JM. The effect of suction on the hydro-mechanical behaviour of chalk rocks. Engineering Geology 2009;106(1–2):40–50.
- Tian Hongming, Chen Weizhong, Tian Tian, Wang Hui, Zhao Wusheng. Experimental and theoretical study on the creep properties of soft rock. Chinese Journal of Rock Mechanics and Engineering 2012;31(3):610–7 (in Chinese).
- Tian Hongming, Chen Weizhong, Zhao Wusheng, Tian Tian, Yuan Kekuo. Analysis of triaxial stress relaxation properties of red silty mudstone of Yichang-Badong highway. Rock and Soil Mechanics 2013;34(4):981–6 (in Chinese).
- van Olphen H. Thermodynamics of interlayer adsorption of water in clays. I.-Sodium vermiculite. Journal of Colloid Science 1965;20(8):822–37.
- Vásárhelyi B, Ván P. Influence of water content on the strength of rock. Engineering Geology 2006;84(1–2):70–4.
- Wang Yixian, Cao Ping, Chen Yu, Wan Linhui, Huang Yongheng, Zhao Yanlin. Testing study on damage and fracture mechanical effects for swelling soft rock

during water corrosion. Journal of Central South University (Natural Science) 2011;42(6):1685–91 (in Chinese).

- Yilmaz I. Influence of water content on the strength and deformability of gypsum. International Journal of Rock Mechanics & Mining Sciences 2010;47(2):342-7.
 Yu Xuefu, Oiao Duan. Theory of axial variation and three rules of axial ratio for
- stabilizing country rock. Nonferrous Metals 1981;33(3):8–15 (in Chinese). Zhang Na, He Manchao, Liu Peiyu, Water vapor sorption and its mechanical effect
- on clay-bearing conglomerate selected from China. Engineering Geology 2012;141–142:1–8.
- Zhang Nong, Wang Baogui, Zheng Xigui, Zhu Xianlong. Analysis of grouting reinforcement results in secondary support of soft rock roadway in kilometer deep mine. Coal Science and Technology 2010;38(5):34–8 (in Chinese).
- Zhao Yanlin, Cao Ping, Chen Yuanjiang, Li Jiangteng, Yuan Haiping. Creep properties experiment and model of jointed soft rocks under step load and unload. Journal of China Coal Society 2008;33(7):748–53 (in Chinese).
- Zheng Yutian, Zhu Shunyi, Li Shulin, Song Rencao, Guo Tao. Testing research on a composite support system using bolts, shotcrete, mesh and arc plates for a tunnel in soft rock mass. Chinese Journal of Rock Mechanics and Engineering 1993;12(1):3–12 (in Chinese).
- Zhou Cuiying, Deng Yimei, Tan Xiangshao. Experimental research on the softening of mechanical properties of saturated soft rocks and application. Chinese Journal of Rock Mechanics and Engineering 2005;24(1):33–8 (in Chinese).
- Zhou Cuiying, Zhu Fengxian, Zhang Lei. Research on saturation test and softening critical phenomena of soft rocks. Rock and Soil Mechanics 2010;31(6):1709–15 (in Chinese).
- Zielinski RA, Peterman ZE, Stuckless JS, Rosholt JN, Nkomo IT. The chemical and isotopic record of rock-water interaction in the Sherman Granite, Wyoming and Colorado. Contributions to Mineralogy and Petrology 1982;78(3):209–19.



Prof. Manchao He, born in Lingbao, Henan Province, is an expert in Mine Engineering and Rock Mechanics. He is the member of Chinese Academy of Sciences, and professor at China University of Mining & Technology at Beijing (CUMTB). He graduated from Changchun College of Geology with Bachelor Degree and earned his Master Degree from the same college in 1985. In 1989, he graduated from the Mechanics Department at CUMTB with a PhD degree and was awarded the Honorary PhD degree by University of Mons, Belgium in 2011. He is now Director of the State Key Laboratory for Geomechanics and Deep Underground Engineering, Chairman of China Team of International Society for Rock Mechanics and Engineering, Chairman of the Soft-rock Engi-

neering and Deep Disaster Control Sub-society of CSRME. He is also Chief Scientist of the Major Program of the National Natural Science Foundation of China, Chief Scientist of 973 Program and winner of National Outstanding Youth Scholar Fund.