



Physics Letters B 605 (2005) 376–383

PHYSICS LETTERS B

www.elsevier.com/locate/physletb

## On the determination of CP-even and CP-odd components of a mixed CP Higgs boson at $e^+e^-$ linear colliders

María Teresa Dova, Sergio Ferrari

Departamento de Física, Universidad Nacional de La Plata, C.C. 67, 1900 La Plata, Argentina Received 30 June 2004; received in revised form 5 November 2004; accepted 11 November 2004 Available online 19 November 2004 Editor: G.F. Giudice

#### Abstract

We present a method to investigate the CP quantum numbers of the Higgs boson in the process  $e^+e^- \rightarrow Z\phi$  at a future  $e^+e^-$  linear collider (LC), where  $\phi$ , a generic Higgs boson, is a mixture of CP-even and CP-odd states. The procedure consists of a comparison of the data with predictions obtained from Monte Carlo simulations corresponding to the productions of scalar and pseudoscalar Higgs and the interference term which constitutes a distinctive signal of CP violation. We present estimates of the sensitivity of the method from Monte Carlo studies using hypothetical data samples with a full LC detector simulation taking into account the background signals.

© 2004 Elsevier B.V. Open access under CC BY license.

PACS: 14.80.Bn; 14.80.Cp

### 1. Introduction

The future linear  $e^+ e^-$  collider TESLA is planned to work with a maximum center-of-mass energy of 500 GeV, extendable to 800 GeV without modifying the original design [1]. It will have a luminosity of  $3.4 \times 10^{34}$  cm<sup>-2</sup> s<sup>-1</sup>, a thousand times greater than the LEP at CERN, and so it will be well suited for a discovery of a light Higgs boson. Even if the Higgs is discovered before at Tevatron (Fermilab)<sup>1</sup>

E-mail address: ferrari@fisica.unlp.edu.ar (S. Ferrari).

or at the future LHC (CERN, Geneva),  $e^+e^-$  colliders are the ideal machines to investigate the Higgs sector in the intermediate mass range since all major decay modes can be explored, with the Higgs particle produced through several mechanisms [3]. For a light or intermediate mass Higgs boson, the Higgsstrahlung process  $e^+e^- \rightarrow Z\Phi$ , where  $\Phi$  denotes a generic Higgs boson, is expected to be the most promising process to study its properties and interactions and to search for deviations from the Standard Model (SM) predictions (see [4] and references therein). A comprehensive review of the Higgs boson properties has been given in Ref. [5]. The theory of the Higgs bosons, with emphasis on the Higgs scalars of

<sup>&</sup>lt;sup>1</sup> The new world average of the expected Higgs mass of 117 GeV [2] is yet accessible in the current run of the Tevatron.

<sup>0370-2693 © 2004</sup> Elsevier B.V. Open access under CC BY license. doi:10.1016/j.physletb.2004.11.034

the SM and its non-supersymmetric and supersymmetric extensions has been recently presented in Ref. [6]. The spin, parity and charge conjugation quantum numbers,  $J^{PC}$ , of the Higgs boson can potentially be determined independently of the model. It has been shown that measurements of the threshold dependence of the Higgsstrahlung cross-section constrains the possibles values  $J^{PC}$  of the state [7]. In the minimal Standard Model the Higgs mechanism requires only one Higgs doublet to generate masses for fermions and gauge bosons [8]. It leads to the appearance of a neutral  $\mathcal{CP}$ -even Higgs (H). In the two-doublet Higgs model (2DHM) or the supersymmetric extension of the SM [9], neglecting CP violation, there are two CP-even states (h, H) and one  $\mathcal{CP}$ -odd state (A), plus a pair of charged Higgs bosons  $(H^{\pm})$ . In a general 2DHM the three neutral Higgs bosons could correspond to arbitrary mixtures of CP states and their production and decay exhibits CP violation. The angular distributions of the Higgsstrahlung cross section depends upon whether the  $\Phi$  is CP-even, CP-odd, or a mixture [4,10–13]. Also the angular distribution of the fermions in the  $Z \to f \bar{f}$  from  $Z \Phi$  production reflects the CP nature of the state  $\Phi$  [4,10,12,14]. An analysis of the angular distributions of the final state fermions in the Higgsstrahlung process with the formalism of optimal variables has been performed in Ref. [15]. A fit to double-differential angular distribution in the production and decay angles results in a clean separation between a scalar and pseudoscalar states assuming that the  $Z\Phi$  cross section is independent of the CP nature of the  $\phi$  [16]. Recently, the prospects for the measurement of the pseudoscalar admixture in the  $h\tau\tau$ coupling to a SM Higgs boson was presented [17].

In this Letter, we present an alternative method that simultaneously uses the distributions of the production and decay angles to distinguish the SM-like Higgs boson from a CP-odd  $0^{-+}$  state A, or a CP-violating mixture  $\Phi$ . We perform an analysis of Monte Carlo events that takes into account the signals and background, as well as a simulation of a TESLA detector response. In the next section we shall present the theoretical ansatz considered and the details of the Monte Carlo simulation used to generate the  $e^+e^- \rightarrow Z\Phi$  samples. We then describe the proposed method, detector simulations and the imposed cuts for the event selection. Finally, we present the fit techniques and the results obtained from Monte Carlo studies.

### 2. $e^+e^- \rightarrow Z\Phi$ samples

Events of the signal  $e^+e^- \rightarrow ZH$  were generated using the PYTHIA program [18]. The cross section for the Higgsstrahlung process is given by

$$\sigma(e^+e^- \to ZH) = \frac{G_F^2 M_Z^4}{96\pi s} \left(a_e^2 + v_e^2\right) \beta \frac{\beta^2 + 12M_Z^2/s}{(1 - M_Z^2/s)^2}$$
(1)

with

$$\beta = \frac{1}{s} \sqrt{\left[s - (M_H + M_Z)^2\right] \left[s - (M_H - M_Z)^2\right]}$$

The effects of initial state bremsstrahlung were included in the PYTHIA generation.

For the production of a Higgs boson  $\Phi$  with arbitrary CP properties,  $e^+e^- \rightarrow Z\Phi$ , the amplitude for the process (which is not included in PYTHIA) can be described by adding a ZZA coupling with strength  $\eta$  to the SM matrix element as in Ref. [1]. The matrix element of the process containing both the CP-even amplitude,  $\mathcal{M}_{ZH}$ , and a CP-odd amplitude,  $\mathcal{M}_{ZA}$ , is given by

$$\mathcal{M}_{Z\Phi} = \mathcal{M}_{ZH} + \iota \eta \mathcal{M}_{ZA},\tag{2}$$

where  $\eta$  is a dimensionless factor. The total cross section depends of the value of  $\eta$  as follows [15]:

$$\sigma(\eta, s) = \frac{G_F^2 M_Z^6 \beta}{16\pi} \frac{1}{D_Z(s)} \left( v_e^2 + a_e^2 \right) \\ \times \left( 2 + \frac{s\beta^2}{6M_Z^2} + \eta^2 \frac{s^2 \beta^2}{M_Z^4} \right), \tag{3}$$

where

$$D_Z(s) = \left(s - M_Z^2\right)^2 + M_Z^2 \Gamma_Z^2,$$
(4)

and  $M_Z$ ,  $\Gamma_Z$  denote the Z boson mass and width,  $G_F$  is the Fermi constant, and  $v_e$ ,  $a_e$  are the usual vector and axial-vector coupling constants of the *e* to the Z boson. In the SM  $\eta$  is zero. In the MSSM a ZZA is forbidden at Born level, but is induced via higher-order loop effects [9]. In general, in extensions of the Higgs sector  $\eta$  need not to be loop suppressed, and may be arbitrarily large. Hence, it is useful to allow for  $\eta$  to be a free parameter in the data analysis.

As it was mentioned in the introduction, the quantum numbers  $J^{PC}$  of the Higgs bosons can be determined at future  $e^+e^-$  linear colliders in a model-independent way by analyzing the angular dependence

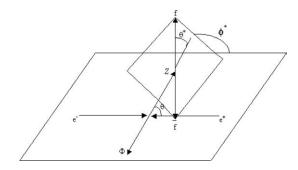


Fig. 1. Definition of the production and decay angles of the process  $e^+e^- \rightarrow Z\Phi[Z \rightarrow f\overline{f}]$ .

of the Higgsstrahlung process. The most sensitive kinematic variable to distinguish the different contributions to Higgs boson production is  $\theta$ , the polar angle of the Z boson w.r.t. the beam axis in the laboratory frame. The sensitivity can be increased by including the angular distributions of the decay to fermions,  $Z \rightarrow f \bar{f}$  in the boson rest frame (see Fig. 1). Here the *z*-axis is chosen along the direction of the *Z*-boson momentum. The decay amplitude is then a function of the angle between the *Z* momentum and f,  $\theta^*$ , and the angle between the *Z* production plane and the *Z* decay plane,  $\phi^*$ .

To obtain the angular distributions corresponding to the non-SM Higgs  $\Phi$  with arbitrary CP properties in the process  $e^+e^- \rightarrow Z\Phi$ , we have used a "reweighting" method. This procedure allows one to obtain the distributions for arbitrary values of  $\eta$  by weighting the distributions for  $\eta = 0$  according to the differential cross section in  $\theta$ ,  $\theta^*$ ,  $\phi^*$ . The weight factor is given by the following ratio:

$$W(\cos\theta,\cos\theta^*,\cos\phi^*) = \frac{|\mathcal{M}_{Z\Phi}(\eta)|^2}{|\mathcal{M}_{ZH}|^2}.$$
 (5)

The squared amplitude  $|\mathcal{M}_{Z\Phi}(\eta)|^2$  has three contributions:

$$\left|\mathcal{M}_{Z\Phi}(\eta)\right|^{2} = \left|\mathcal{M}_{ZH}\right|^{2} + \eta \cdot 2\Im m \left(\mathcal{M}_{ZH}^{*}\mathcal{M}_{ZA}\right) + \eta^{2} |\mathcal{M}_{ZA}|^{2}.$$
(6)

The first term reproduces the SM-like cross section. The interference term between the CP-even and CP-odd amplitudes, linear in  $\eta$ , generates a forward–backward asymmetry, that is a hallmark of CP violation. The third term corresponds to the pseudoscalar Higgs cross section. Of course,  $\eta = 0$  brings us back to

the scalar SM Higgs production. The explicit expression for the squared amplitude of the Higgsstrahlung process in terms of  $\theta$ ,  $\theta^*$ ,  $\phi^*$  is taken from Ref. [10] and reads:

$$\begin{aligned} |\mathcal{M}|^{2} &= N_{f} N_{F} G_{F}^{4} M_{Z}^{8} m_{f'}^{2} \frac{s s_{Z} (s_{\Phi} - 4m_{f'}^{2})}{D_{Z}(s) D_{Z}(s_{Z}) D_{\Phi}(s_{\Phi})} \\ &\times \left\{ \left( v_{e}^{2} a_{e}^{2} \right) \left( v_{f}^{2} a_{f}^{2} \right) \left( S_{1} + \eta^{2} P_{1} \right) \right. \\ &+ 16 v_{e} a_{e} v_{f} a_{f} \left( S_{2} + \eta^{2} P_{2} \right) \\ &+ 4 \eta \left( v_{e}^{2} a_{e}^{2} \right) v_{f} a_{f} I_{1} \\ &+ 4 \eta \left( v_{e}^{2} a_{e}^{2} \right) v_{e} a_{e} I_{2} \right\}, \end{aligned}$$

where

$$S_{1} = (1 + \cos^{2}\theta)(1 + \cos^{2}\theta^{*}) + (2\gamma^{2} + \cos 2\phi_{*})\sin^{2}\theta\sin^{2}\theta_{*} - \gamma\sin 2\theta\sin 2\theta_{*}\cos\phi_{*}, S_{2} = \cos\theta\cos\theta_{*} - \gamma\sin\theta\sin\theta_{*}\cos\phi_{*},$$

$$P_{1} = 2 \frac{ss_{Z}}{M_{Z}^{4}} \beta^{2} \gamma^{2}$$

$$\times (1 + \cos^{2}\theta \cos^{2}\theta_{-} \sin^{2}\theta \sin^{2}\theta_{*} \cos^{2}\phi_{*}),$$

$$P_{2} = \frac{ss_{Z}}{M_{Z}^{4}} \beta^{2} \gamma^{2} \cos\theta \cos\theta_{*},$$

$$I_{1} = \frac{\sqrt{ss_{Z}}}{M_{Z}^{2}} \beta\gamma$$

$$\times [2\cos\theta_{*}(1 + \cos^{2}\theta) - \gamma\sin2\theta\sin\theta_{*}\cos\phi_{*}],$$

$$I_{2} = \frac{\sqrt{ss_{Z}}}{M_{Z}^{2}} \beta\gamma$$

$$\times [2\cos\theta(1 + \cos^{2}\theta_{*}) - \gamma\sin\theta\sin2\theta_{*}\cos\phi_{*}].$$
(8)

In our procedure, the weight is rescaled to be lower than 1, for a better treatment of errors. To check the reliability of the method we compared the obtained distributions using Monte Carlo with the analytical expressions. Fig. 2 shows the obtained production angular distribution for the process  $e^+e^- \rightarrow ZA$  using the procedure described above along with the analytical form. The distribution is in very good agreement with the theoretical expectation proving the validity of the "reweighting" procedure.

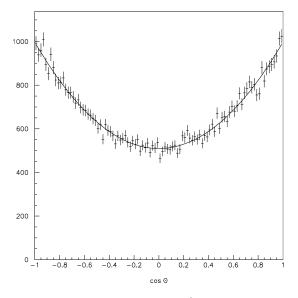


Fig. 2. Angular distribution of the process  $e^+e^- \rightarrow ZA$  obtained by the "reweighting" method (see text) for an integrated luminosity of 500 fb<sup>-1</sup> and a center of mass energy of  $\sqrt{s} = 350$  GeV, assuming a Higgs mass of 120 GeV. The line indicates the exact theoretical dependence.

# **3.** Description of the method and Monte Carlo studies

We consider the production of Higgs events at the TESLA operating at a center-of-mass energy of 350 GeV, assuming an integrated luminosity of 500 fb<sup>-1</sup>. At this energy the main production process for the Higgs boson in the SM is the Higgsstrahlung process,  $e^+e^- \rightarrow ZH$  [19]. The corresponding expected number of events for this process is  $6.6 \times 10^4$ .

We have choosen for the present study the process  $e^+e^- \rightarrow ZH \rightarrow \mu^+\mu^-H$  with a Higgs boson mass of 120 GeV. This decay channel exhibits a clean signature in the detector and the selection efficiencies are expected to be independent of the decay mode of the Higgs boson. We allow the produced Higgs to be either scalar or a mixture state  $\Phi$  including an interference term.

All the Monte Carlo samples have been generated with the PYTHIA program as described in the previous section. These events are then passed through the simulation package SIMDET [20], a parametric Monte Carlo program for a TESLA detector [21] which follows the proposal presented in the TESLA Conceptual Design Report [1]. For the Higgs boson all decay modes are simulated as expected in the SM. The following background processes are considered in the analysis:  $e^+e^- \rightarrow e^+e^-f^+f^-$ ,  $e^+e^- \rightarrow f^+f^-(\gamma)$ ,  $e^+e^- \rightarrow W^+W^-$  and  $e^+e^- \rightarrow ZZ$ . Both signal and background events are processed by the detector simulation package.

For the event selection we follow Ref. [15]. At least one muon and anti-muon are identified, with energy larger than 15 GeV. The mass of the di-muon system is required to be consistent with the Z boson hypothesis within 5 GeV. The recoil mass of the di-muon system

$$M_{\rm rec}^2 = \left(\sqrt{s} - (E_{\mu^+} + E_{\mu^-})\right)^2 - \left(\vec{P}_{\mu^+} + \vec{P}_{\mu^-}\right)^2$$

has to be consistent with the H boson hypothesis within 5 GeV. This variable will yield a peak for the signal of the Higgs boson mass, independently of the Higgs boson decay mode. To remove a significant part of the remaining background, the absolute z-component of the di-muon system is required to be smaller than 120 GeV.

The momentum of the selected muons are used to calculate the cosines of the production and decay angles for further use in the method to determine the  $J^{PC}$  properties of the Higgs boson. It has been noted in [1] that having excellent momentum and energy resolution will allow the Z to be well reconstructed. The recoil mass against the Z, can then be used to detect the Higgs boson and to study its properties. Fig. 3 shows the recoil mass distribution for the  $m_H =$ 120 GeV signal, obtained from the selected events in the sample of  $e^+e^- \rightarrow ZH \rightarrow \mu^+\mu^- X$ . The Higgs boson signal appears on top of a small background. In Fig. 4 the corresponding  $\cos\theta$  distribution is shown. The expected background is also presented. The combination of the cut on the z-component of the di-muon system, and the decreasing muon identification performance results in an efficiency for  $\cos \theta > 0.9$  close to zero. In Fig. 5, the  $\cos\theta$  distribution for a value of  $\eta = 0.25$  is shown where the contribution of the pseudoscalar Higgs component is evident.

The kinematics of the  $e^+e^- \rightarrow Z\Phi$   $[Z \rightarrow f\overline{f}]$  process is described by the production and decay angles  $\theta$ ,  $\theta^*$ ,  $\phi^*$ . The method we propose consists in generating 3-dimensional distributions in  $\cos\theta$ ,  $\cos\theta^*$  and  $\cos\phi^*$  using the Monte Carlo events generated as described above for each contribution in Eq. (3).

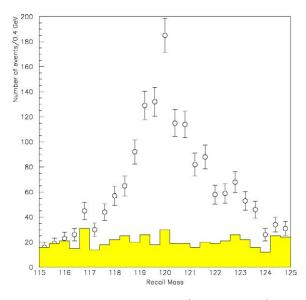


Fig. 3. Recoil mass spectra off the Z in  $e^+e^- \rightarrow ZH \rightarrow \mu^+\mu^-X$ . Shadowed area represents the expected background events.

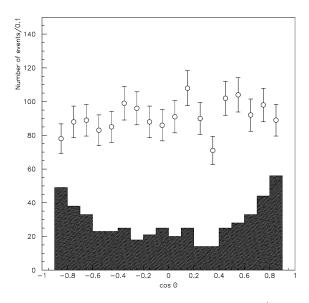


Fig. 4. Angular distribution,  $\cos \theta$ , of the selected events in  $e^+e^- \rightarrow ZH \rightarrow \mu^+\mu^- X$ . The shaded histogram corresponds to the expected background.

We write then the likelihood:

$$\mathcal{L} = \prod_{(\cos\theta)_i, (\cos\theta^*)_j, (\cos\phi^*)_k} \frac{\mu_{ijk}^{N_{\text{data}}(i,j,k)} e^{-\mu_{ijk}}}{N_{\text{data}(i,j,k)}!}, \qquad (9)$$

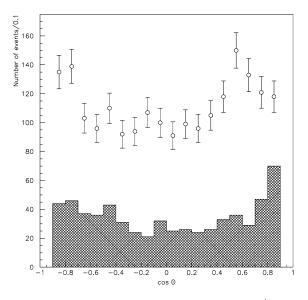


Fig. 5. Angular distribution,  $\cos \theta$ , of the selected events in  $e^+e^- \rightarrow Z\phi \rightarrow \mu^+\mu^- X$ , with  $\eta = 0.25$ . The shaded histogram corresponds to the expected background.

where  $N_{\text{data}}(i, j, k)$  is the number of events of the hypothetical data sample and  $\mu_{ijk}$  is the expected number in the *ijk*th bin.  $\mu_{ijk}$  is calculated assuming a linear combination of the number of events of three Monte Carlo samples, corresponding to the production of scalar Higgs (MC\_ZH), pseudoscalar (MC\_ZA) Higgs and events for the interference term (MC\_IN):

$$\mu_{ijk} = \mathcal{N} \left( \alpha \operatorname{MC}_{ZH_{ijk}} + \beta \operatorname{MC}_{IN_{ijk}} \right. \\ \left. + \gamma \operatorname{MC}_{ZA_{ijk}} \right), \tag{10}$$

where  $\mathcal{N}$  is the overall normalization factor between numbers of data and Monte Carlo events which can be fixed ( $\mathcal{N} = 0.1$  in our case) or left free as a further check of the fit. The likelihood is then maximized with respect to  $\alpha$ ,  $\beta$  and  $\gamma$ . The absolute value of  $\beta$ indicates the contribution of interference term in the sample and  $\alpha$  and  $\gamma$  indicate the fraction of scalar and pseudoscalar components, respectively. A significant deviation of  $\beta$  from zero would imply the existence of  $C\mathcal{P}$  violation, independent of the specific model. For a scalar Higgs sample ( $\eta = 0$ ), the result of the fit is expected to be  $\alpha = 1$  and  $\beta = \gamma = 0$ .

We have performed Monte Carlo studies with several hypothetical data samples with non-standard values of  $\eta$ . A maximum likelihood fit for the best linear combination of MC\_ZH, MC\_ZA and MC\_IN to

 Table 1

 Obtained values of the parameters for different "data" samples

η	α	β	γ
-0.4	$0.002\pm0.03$	$-0.05\pm0.02$	$0.98\pm0.04$
-0.25	$0.08\pm0.04$	$-0.06\pm0.02$	$0.92\pm0.04$
-0.1	$0.43\pm0.04$	$-0.09\pm0.02$	$0.57\pm0.04$
-0.05	$0.69\pm0.04$	$-0.06\pm0.02$	$0.31\pm0.04$
0	$0.97\pm0.05$	$0.003\pm0.02$	$0.03\pm0.04$
0.05	$0.70\pm0.05$	$0.05\pm0.02$	$0.29\pm0.04$
0.1	$0.40\pm0.04$	$0.04\pm0.02$	$0.59\pm0.04$
0.25	$0.08\pm0.04$	$0.04\pm0.02$	$0.92\pm0.04$
0.4	$0.002\pm0.03$	$0.01\pm0.02$	$0.98\pm0.04$

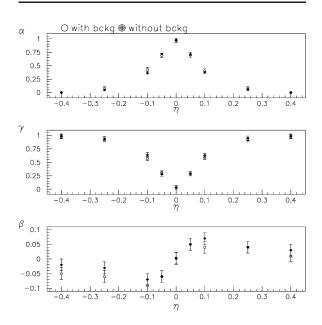


Fig. 6. Fractions  $\alpha$ ,  $\beta$  and  $\gamma$  as a function of  $\eta$  from selected events (open circle) and using pure samples without background events (filled circles).

match the hypothetical data sample gave statistical errors of 0.04, 0.02 and 0.04 for  $\alpha$ ,  $\beta$  and  $\gamma$ , respectively. The results of these studies using different values of  $\eta$  are given in Table 1. The systematic uncertainty on the results due to the selection procedure was estimated by varying some of the selection criteria and found to be much smaller than the statistical errors. The fractions  $\alpha$ ,  $\beta$  and  $\gamma$  as a function of  $\eta$  from Table 1 are shown in Fig. 6, where the results using pure samples without background events are also presented. These plots indicate that the background events, in particular the accumulation in the forward and backward direction as shown in Figs. 4 and 5, do not affect the determi-

nation of the interference term for values of  $|\eta| < 0.1$ . For larger values of  $\eta$ , the sensitivity to the direct determination of the interference term start diminishing due to the dominance of the pseudoscalar term.

The value of  $\alpha$  gives the fraction of the scalar  $J^{PC} = 0^{++}$  component of the Higgs boson, while  $\gamma$ gives the contribution of the pseudoscalar Higgs component and increases quickly with  $\eta$  as expected. It can be seen from our results that the Monte Carlo study using a sample of pure scalar SM-like Higgs gives a consistent answer. This indicates the high sensitivity of the method to distinguish a purely CP-even state from a pseudoscalar CP-odd state. Secondly, the method also allows one to determine whether the observed Higgs boson is a CP mixture and, if so, measure the odd and even component. It is evident that the statistical uncertainties prevent us to a large extent from measuring the interference term. It should be noted that for  $Z \to \mu^+ \mu^-$ , as well as for  $Z \to e^+ e^-$ , the interference term is suppressed by the smallness of  $v_f$ independently of the size of  $\eta$ . However, the simultaneous existence of fractions  $\alpha$  and  $\gamma$  would indicate  $\mathcal{CP}$  violation for the  $ZZ\phi$  coupling. The method proposed here gives sensible results in the case that there is any significant CP-even component in the  $\phi$  Higgs boson or if  $\phi$  is almost purely  $\mathcal{CP}$ -odd.

A comparison of our results with the Monte Carlo study presented in [15] can be done analyzing the behaviour of the fraction of interference term given by the parameter  $\beta$ . Recall that a deviation from zero of this parameter implies a direct evidence of CP violation. This term is comparable to the optimal variable of [15], which, however, is optimal only for small values of the  $\eta$  parameter as it was obtained neglecting the contribution quadratic in  $\eta$ . It can be seen from both Fig. 6 and Table 1, that our method to determine  $\beta$  has maximum sensitivity in the range  $-0.2 < \eta < 0.2$ , in agreement with the results in [15]. For larger values the sensitivity to the direct determination of the interference term diminishes as expected, due to the dominance of the pseudoscalar component which rapidly increases the total cross section for the Higgsstrahlung process.

In addition, an estimation of the magnitude of the parameter  $\eta$  which characterizes the relative strength of 0<sup>++</sup> and 0<sup>-+</sup> components could be done from the measured fractions  $\alpha$ ,  $\beta$  and  $\gamma$ . In Fig. 7, we show  $\eta_{\text{estimated}} - \eta_{\text{input}}$  as a function of  $\eta_{\text{input}}$ . The shaded

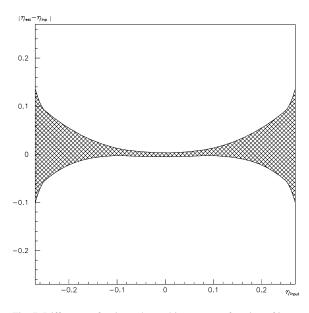


Fig. 7. Difference of estimated  $\eta$  and input  $\eta$  as a function of input  $\eta$ . The shaded area indicates the  $1\sigma$  predictions.

area indicates the  $1\sigma$  band. We calculated the error on the estimated coupling,  $\eta$ , by parametrizing the fraction of the pseudoscalar component as a function of  $\eta$ obtained from our Monte Carlo studies. Better sensitivity is obtained for smaller  $|\eta|$ , where the variation of  $\gamma$  with  $\eta$  is the largest, as can be seen in Fig. 6. It is worth mentioning that, even for large values of  $\eta$ , our method allows a precise determination of  $\alpha$  and  $\gamma$ and hence the CP-even and CP-odd components of the mixed  $\phi$ . The statistical significance can certainly be increased including the  $e^+e^- \rightarrow e^+e^-X$  channel.

### 4. Summary

We have proposed a novel method for the measurement of the parity of the Higgs boson using the angular distributions of the differential cross section of  $e^+e^- \rightarrow Z\phi$ . The statistical power of our method using Monte Carlo generated hypothetical data samples is shown in Table 1. The results indicate that, for an integrated luminosity of 500 fb<sup>-1</sup>, at 350 GeV centre-of-mass energy, TESLA will be able to unambiguosly determine whether a Higgs boson is a state  $0^{++}$  (CP-even, scalar) or has a contribution of the  $0^{-+}$  (CP-odd, pseudoscalar) state, like in general extensions of Higgs model. We estimate the statistical uncertainties for the measurement of the CP violating interference term and also for the derived parameter  $\eta$  which characterizes the relative strength of the scalar and pseudoscalar components. We hope that this technique will allow confirmation of the expected  $J^{PC}$  assignment of a Higgs boson candidate.

### Acknowledgements

We are grateful to W. Lohmann with whom early aspects of this idea were discussed. We would also like to thank L. Epele and P. Garcia-Abia for helpful discussions and T. Paul for carefully reading the manuscript. This work has been supported in part by CONICET, Argentina. M.T.D. thanks the John Simon Guggenheim Foundation for a fellowship.

### References

- F. Richard, J.R. Schnieder, D. Trines, A. Wagner, TESLA Technical Design Report, 2001.
- [2] D0 Collaboration, V.M. Abazov, et al., hep-ex/0406031.
- [3] E. Accomando, et al., ECFA/DESY LC, Phys. Rep. 299 (1998) 1.
- [4] V. Barger, K. Cheung, A. Djoundi, B.A. Kniehl, P.M. Zerwas, Phys. Rev. D 49 (1994) 1.
- [5] B.A. Kniehl, Phys. Rep. 240 (1994) 211.
- [6] J.F. Gunion, H.E. Haber, R.V. Kooten, in: K. Fujii, D. Miller, A. Soni (Eds.), Higgs Physics at the LC, World Scientific, Singapore, 2004, hep-ph/0301023.
- [7] M.T. Dova, P. Garcia-Abia, W. Lohmann, LC-PHSM-2001-054, http://www.desy.de/~lcnotes/, hep-ph/0302113.
- [8] P.W. Higgs, Phys. Rev. Lett. 12 (1964) 132.
- [9] J. Gunion, H. Haber, G. Kane, S. Dawson, The Higgs Hunter's Guide, Addison–Wesley, Reading, MA, 1990.
- [10] A. Djouadi, B. Kniehl, DESY 93-123, p. 51.
- [11] D.J. Miller, S.Y. Choi, B. Eberle, M.M. Muhlleitner, P.M. Zerwas, Phys. Lett. 505 (2001) 149.
- [12] K. Hagiwara, M.L. Stong, Z. Phys. C 62 (1994) 99;
   K. Hagiwara, S. Ishihara, J. Kamoshita, B.A. Kniehl, Eur. Phys. J. C 14 (2000) 457.
- [13] T. Han, J. Jiang, Phys. Rev. D 63 (2001) 096007.
- [14] B.A. Kniehl, Int. J. Mod. Phys. A 17 (2002) 1457, hepph/0112023.
- [15] M. Schumacher, LC-PHSM-2001-003.
- [16] V.D. Derwent, et al., Linear Collider Physics, FERMILAB-FN-701, hep-ex/0107044.
- [17] K. Desch, A. Imhof, Z. Was, M. Worek, Phys. Lett. B 579 (2004) 157.

- [18] T. Sjöstrand, Comput. Phys. Commun. 135 (2001) 238.
- [19] J. Ellis, M.K. Gaillard, D.V. Nanopoulos, Nucl. Phys. B 106 (1976) 292;
  - B.L. Ioffe, V.A. Khoze, Sov. J. Nucl. Phys. 9 (1978) 50;
  - B.W. Lee, C. Quigg, H.B. Thacker, Phys. Rev. 16 (1977) 1519.
- [20] M. Pohl, H.J. Schreiber, Report DESY 02-061, hepex/0206009, and LC-DET-2002-005.
- [21] T. Behnke, S. Bertolucci, R.D. Heuer, R. Sttels, TESLA Technical Design Report Part IV: A detector for TESLA, DESY-01-011.