

Consistency of patient-reported outcomes after cholecystectomy and their implications on current surgical practice: a prospective multicenter cohort study

Sarah Wennmacker¹ · Mark Lamberts² · Jos Gerritsen³ · Jan Anne Roukema⁴ · Gert Westert⁵ · Joost Drenth² · Cornelis van Laarhoven¹

Received: 19 January 2016/Accepted: 25 April 2016/Published online: 18 May 2016 © The Author(s) 2016. This article is published with open access at Springerlink.com

Abstract

Background Persistent postoperative pain (up to 41 %) and significant practice variation necessitate better patient selection for cholecystectomy. Patient-reported outcome measures (PROMs) are nowadays known to serve as a tool for better patient selection, although variability within these subjective outcomes may be a point for debate. This study determines associations of both the preoperative pain and patient characteristics with PROMs at 24 weeks after cholecystectomy. In order to evaluate variability of PROMs, we also determined consistency of these outcomes in time.

Methods This prospective multicenter cohort study included adult patients diagnosed with uncomplicated symptomatic cholecystolithiasis. Twenty-four weeks after surgery, a questionnaire study was carried out, containing Gastrointestinal Quality of Life Index (GIQLI) and Patients' Experience of Surgery Questionnaire. Results were compared to preoperative data and results 12 weeks post-cholecystectomy. Logistic regression analyses were

performed to determine associations. Additional post hoc analysis on associations between preoperative selection criteria and PROMs was done.

Results A total of 360 patients (85 %) responded. Postoperative absence of pain was reported by 59.2 %. Associated characteristics were symptoms ≤1 year prior to surgery [OR 1.85 (95 % CI 1.11–3.09)] and high baseline GIQLI score [OR 1.04 (95 % CI 1.02–1.05)]. General improvement in abdominal symptoms and positive result of surgery were found in 90 %; no preoperative variables were significantly associated. PROMs showed consistency at 12 and 24 weeks postoperatively. Post hoc analysis showed no significant associations.

Conclusion PROM-based preoperative selection criteria need to be considered to select those patients who achieve freedom of pain after surgical treatment of uncomplicated symptomatic cholecystolithiasis. Other patients might consider cholecystectomy as successful, but are less likely to be free of pain. Usefulness of PROMs is underscored as they proved to be consistent in time in evaluating surgical outcome.

Sarah Wennmacker sarah.wennmacker@radboudumc.nl

- Department of Surgery, Radboud University Medical Center, PO Box 9101, 6500 HB Nijmegen, The Netherlands
- Department of Gastroenterology and Hepatology, Radboud University Medical Center, Nijmegen, The Netherlands
- Department of Surgery, Medisch Spectrum Twente, Enschede, The Netherlands
- Department of Surgery, St. Elisabeth Hospital, Tilburg, The Netherlands
- Scientific Institute for Quality of Healthcare (IQ Healthcare), Radboud University Medical Center, Nijmegen, The Netherlands

 $\textbf{Keywords} \ \ \textbf{Cholecystolithias} \ \cdot \ \textbf{Gallstones} \ \cdot \\$

 $Chole cystectomy \cdot Patient\text{-reported outcomes} \cdot Selection \\ criteria$

Cholecystectomy is the current gold standard for symptom relief in uncomplicated symptomatic cholecystolithiasis [1–3]. However, cholecystectomy is not always required because in up to 31 % of patients, watchful waiting results in adequate symptom control [4]. The decision to perform cholecystectomy is based on the presence of a biliary colic defined by the Rome III criteria [5, 6]. Most patients do not give a history of a biliary colic but report nonspecific



abdominal symptoms [7]. Vice versa, up to 41 % of patients still report pain post-cholecystectomy, suggesting inefficient use of cholecystectomy [8, 9]. So far it has been difficult to address the importance of this issue in the surgical world, as well as the realization that a 60 % benefit rate from a surgical treatment is insufficient in a cash-strapped healthcare environment. The ineffective matching of symptoms and procedure leads to practice variation. This arises when there is uncertainty about the best option for effective treatment or when different criteria are applied in the decision to perform surgery [10–12]. Practice variation is ubiquitous for cholecystectomy [13, 14].

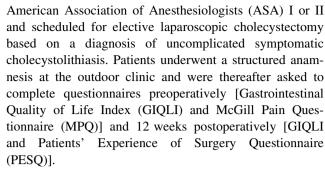
The combination of large practice variation and significant persistence of postoperative pain emphasizes the need for more evidence on proper patient selection for cholecystectomy. Persistence of pain after surgery is possibly due to wrong symptom attribution to gallstones or newly arisen symptoms after cholecystectomy [9]. Only when we acknowledge the shortcomings of the clinical thinking process that leads up to the indication of a cholecystectomy, we can move to a better use of cholecystectomy. Associations between preoperative characteristics and patient-reported outcomes (PROMs) might help to identify the proportion of patients who truly will benefit from surgery. Preoperative pain and patient characteristics correlate with patient-reported pain relief after cholecystectomy [15–19]. However, variation of PROMs has been reported in the literature, and timing and frequency after surgery remain controversial [20, 21]. Therefore, associations based on PROMs need to be replicated in independent studies with a time-dependent granularity to judge development over time.

We aimed to determine the association of preoperative pain and patient characteristics with patient-reported postoperative absence of abdominal pain, improvement in abdominal symptoms in general and success of surgery at 24 weeks after elective cholecystectomy in uncomplicated symptomatic cholecystolithiasis patients. We also aimed to assess the consistency of PROMs after cholecystectomy at 12 and 24 weeks after surgery.

Methods

Study site and subject selection

This prospective cohort study was conducted at the Radboudumc Nijmegen, St. Elisabeth Hospital Tilburg and Medisch Spectrum Twente Enschede, The Netherlands. Details of the study design were reported previously [19]. Briefly, included patients visited the outpatient clinic of the surgery departments between June 2012 and June 2014. Patients had to be 18 years of age or older, classified as



We report the second part of the prospective cohort study, in which all patients that had previously returned the preoperative questionnaire were sent a second postoperative questionnaire 24 weeks after surgery. Patients who did not return this questionnaire were contacted. Those who subsequently completed the questionnaire were classified as "late responder." All non-responders were excluded from analysis.

The questionnaire consisted of the GIQLI [22, 23] and PESQ [24], both translated and validated in Dutch. The GIQLI contains questions on gastrointestinal symptoms for the upper and lower digestive tract and general, physical, emotional and social functioning in the last 2 weeks. Each question can be scored from 0 to 4 (0 being the worst and 4 the best appraisal). An overall score of 0–144 can be calculated; the lower the score, the lower the health status. The PESQ contains questions on complications, postoperative abdominal symptoms and patient-reported results of surgery. The latter two questions consisted of five response categories.

The study was approved by the medical ethics committee of all hospitals and was performed in accordance with the Declaration of Helsinki and with the recommendations in the Strengthening the Reporting of Observational Studies in Epidemiology (STROBE) guidelines for reporting observational studies [25].

Outcome and variables of interest

The primary outcome was defined as the absence of abdominal pain 24 weeks after cholecystectomy as reported on the postoperative GIQLI. We dichotomized results in the absence or presence of abdominal pain. Secondary outcomes were patient-reported general improvement in abdominal symptoms and result of surgery 24 weeks after cholecystectomy. We dichotomized results in improvement (much better, slightly better) or absence of improvement (the same, slightly worse or much worse) in abdominal symptoms after cholecystectomy and good (excellent, very good and good) and bad (bad and very bad) results of surgery. We estimated the association of preoperative pain characteristics, patient characteristics and health status with both primary and secondary outcomes. Finally, all



outcomes 24 weeks after cholecystectomy and associated variables were compared to the previous 12-week follow-up results. Similarities and differences in the results were described.

Based on previous publications [16–18], we included independent variables gender, age at time of surgery, study center, preoperative absence of abdominal pain (last 2 weeks, as reported on GIQLI), ASA classification, duration of symptoms ≤ 1 year, baseline GIQLI score, pain-induced awakening at night, severity of pain and pain occurring in episodes.

Power analysis

The appropriate sample size for the study was calculated based on findings of a systematic review [9]. Persistence of postoperative pain was estimated at 33 % with an error rate of 5 and 95 % confidence interval (CI). This resulted in total sample size of 340 patients, with an estimated 112 patients in the smallest response group (persistence of postoperative pain). This number is sufficient to analyze 11 variables in multivariate analysis. Anticipating on a response rate of 60 %, at least 476 needed to be invited for participation [19]. In total, 552 patients were included, of whom 423 returned their preoperative questionnaire. The latter 423 patients were contacted for part of the study for follow-up at 24 weeks after surgery. As these patients had previously returned a questionnaire, response rate was estimated at 80 %, again resulting in sufficient observations to analyze 11 variables in multivariate analysis.

Statistical analysis

To examine significant differences in patient characteristics between responders (including late responders) and nonresponders, Chi-square test or Fisher's exact test for categorical data and Student's t test for continuous data were used.

To identify which variables were associated with primary and secondary outcomes, logistic regression analysis was applied. Variables with a p value <0.1 in univariable analyses were included in multivariable logistic regression analysis. Backward elimination was used as variable selection method retaining age at time of surgery, gender, study center and preoperative absence of abdominal pain as covariables. The results were reported as adjusted odd ratios (OR) and 95 % CIs. To determine whether the PROMs significantly differed between 12 and 24 weeks after cholecystectomy, McNemar's test was used. A p value <0.05 was considered statistically significant. All missing values were considered to be at random and were excluded from analyses. All statistics were done with SPSS statistics 20.0 (IBM).

Post hoc analysis

Based on the results of the regression analyses, we performed a post hoc analysis on the association between the preoperative presence of biliary colic and postoperative PROMs. Since biliary colic is in daily practice defined in different ways, we explored these associations with four commonly used definitions of biliary colic; episodic pain in epigastrium or right upper abdominal quadrant with a duration of at least 30 min without additional features (1), with pain radiating to the back (2), with urge to move (3) and with both pain radiating to the back and urge to move (4). Information on the presence of biliary colic was abstracted from the structured anamnesis. Associations between the presence of biliary colic preoperative and postoperative PROMs were analyzed using univariate and multivariate logistic regression analysis.

Results

Baseline characteristics

We send follow-up questionnaire 24 weeks after surgery to 423 patients. Questionnaires were returned by 360 (85 %) patients: 314 (87.2 %) were returned immediately after 6 months and another 46 (12.8 %) late responders between 8 and 25 months postoperatively. Baseline characteristics of the responders and non-responders are shown in Table 1. The proportion of female responders was 77.5 % (n = 279). Mean age at surgery was 49.8 years (SD 14.2 years). None of the baseline characteristics of the responders were different from characteristics of non-responders, except for gender and age. Non-responders were more often female (88.9 % p = 0.04) and were younger (43.6 SD 15.6, p = 0.002).

Associations with the absence of pain, general improvement in abdominal symptoms and result of surgery

A total of 213 (59.2 %) patients reported postoperative absence of abdominal pain using the GIQLI. Duration of symptoms ≤ 1 year prior to surgery, awaking at night and baseline GIQLI score were univariably associated (Table 2). After adjustment for age at time of surgery, gender, study center and preoperative absence of abdominal pain in multivariable analysis, duration of symptoms ≤ 1 year (OR 1.85 95 % CI 1.11–3.09, p=0.02) and baseline GIQLI score (OR 1.04 95 % CI 1.02–1.05, p<0.001) remained significantly associated with the absence of abdominal pain after cholecystectomy (Fig. 1).



Table 1 Baseline characteristics responders and non-responders

Characteristics	Responders	Non-responders	p value
Gender, M/F (%F)	81/279 (77.5)	7/56 (88.9)	0.04
Age (years), mean (SD)	49.8 (14.2)	43.6 (15.6)	0.002
ASA I/II (%II)	169/191 (53.1)	34/29 (54.0)	0.30
Center general/academic (% academic)	289/71 (17.2)	54/9 (16.7)	0.31

SD standard deviation, ASA American Society of Anesthesiologists classification

Table 2 Univariable and multivariable associations of pain and patient characteristics with patient-reported postoperative absence of abdominal pain

Feature	Absence of pain	Presence of pain	Univariable		Multivariable	
			Odds ratio (95 % CI)	p value	Odds ratio (95 % CI)	p value
Gender [n (%)]						
Female	157 (73.7)	121 (82.9)	0.58 (0.34-0.98)	0.04	0.66 (0.36-1.20)	0.17
Male	56 (26.3)	25 (17.1)	1.00 (reference)			
Age (years), mean (SD)	49.7 (13.8)	49.7 (14.7)	1.00 (0.99-1.02)	1.00	1.00 (0.98-1.02)	0.91
Center $[n \ (\%)]$						
Academic	42 (19.7)	29 (11.5)	0.99 (0.58-1.68)	0.99	0.79 (0.43-1.43)	0.43
General	171 (80.3)	117 (78.5)	1.00 (reference)			
Preoperative pain in last 2 wee	ks [n (%)]					
Absence	38 (17.5)	11 (8.2)	2.68 (1.32-5.44)	0.006	1.00 (0.43-2.32)	0.99
Presence	174 (82.5)	135 (91.8)	1.00 (reference)			
ASA [n (%)]						
Ī	107 (50.2)	62 (42.5)	1.00 (reference)			
II	106 (49.8)	84 (57.5)	0.74 (0.48-1.13)	0.16		
Duration of symptoms $[n \ (\%)]$						
≤1 year	150 (72.5)	90 (62.5)	1.57 (1.00-2.48)		1.85 (1.11–3.09)	0.02
>1 year	57 (27.5)	54 (37.5)	1.00 (reference)	0.05		
Awaking at night [n (%)]						
Yes	102 (49.5)	98 (67.2)	1.00 (reference)	0.001		
No	104 (50.5)	48 (32.8)	2.08 (1.34-3.23)			
Severity [n (%)]						
≤50/100	14 (7.0)	11 (7.9)	1.00 (reference)			
>50/100	186 (93.0)	129 (92.1)	1.13 (0.50-2.58)	0.77		
Baseline GIQLI, mean (SD)	108.2 (19.6)	93.6 (21.3)	1.04 (1.02–1.05)	< 0.001	1.04 (1.02–1.05)	< 0.001
Type of pain $[n (\%)]$						
Episodic	124 (59.9)	77 (47.3)	1.34 (0.87–2.05)	0.18		
Non-episodic	83 (40.1)	69 (52.7)	1.00 (reference)			

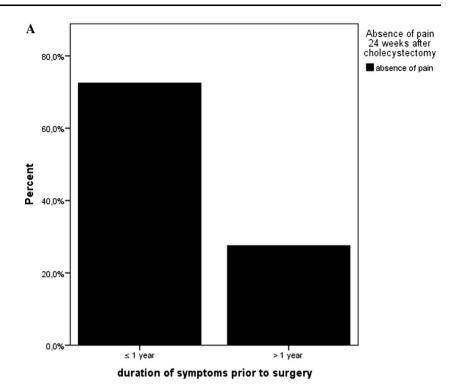
SD standard deviation, ASA American Society of Anesthesiologists classification, GIQLI Gastrointestinal Quality of Life Index

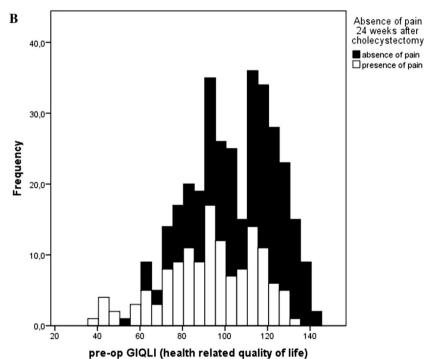
Abdominal symptoms in general were reported as "much better" or "slightly better" by 324 (90.0 %) patients after cholecystectomy. No variables were associated with improvement in abdominal symptoms in general. Postoperative absence of abdominal pain itself was both univariably (Table 3) and multivariably (OR 4.90, 95 % CI 2.07-11.60, p < 0.001) associated with general improvement in abdominal symptoms.

The result of cholecystectomy was rated "excellent," "very good" and "good" by 324 (90.0 %) patients. Baseline GIQLI score and episodic pain were associated in univariable analyses, but not in multivariable analysis (Table 4). Only postoperative absence of abdominal pain was univariably and multivariably associated with a positive result of cholecystectomy (OR 15.06, 95 % CI 4.36-52.01, p < 0.001).



Fig. 1 Associations of variables with the absence of abdominal pain 24 weeks after cholecystectomy. A Associations between duration of symptoms prior to cholecystectomy and the absence of abdominal pain. OR 1.85, 95 % CI 1.11–3.09, p = 0.02. B Associations between preoperative GIQLI score and the absence of abdominal pain. OR 1.04, 95 % CI 1.02–1.05, p < 0.001





Patient-reported outcomes at 24 weeks after cholecystectomy compared to 12-week follow-up

Three hundred and sixteen of the 360 patients who returned the follow-up questionnaire after 24 weeks had also completed the previous questionnaire at 12 weeks postoperative. There was no significant difference in the absence of abdominal pain reported at 24 and 12 weeks postoperatively (p=0.51). The extent to which patients with the absence or presence of pain at 12- and 24-week follow-up were consistent is shown in Fig. 2. The patient-reported outcome on general improvement in abdominal symptoms and result of surgery was also not significantly different at 24 and



Table 3 Univariable and multivariable associations of pain and patient characteristics with patient-reported general improvement in abdominal symptoms

Feature	Improvement	No improvement/	Univariable		Multivariable	
	symptoms	impairment symptoms	Odds ratio (95 % CI)	p value	Odds ratio (95 % CI)	p value
Gender [n (%)]						
Female	251 (77.4)	26 (81.3)	0.79 (0.32-2.00)	0.62	0.61 (0.22-1.70)	0.35
Male	73 (26.6)	6 (18.7)	1.00 (reference)			
Age (years), mean (SD)	49.4(14.1)	53.3 (15.0)	0.98 (0.96-1.00)	0.14	0.98 (0.95-1.00)	0.13
Center $[n \ (\%)]$						
Academic	64 (19.8)	6 (18.7)	1.07 (0.42-2.70)	0.89	1.06 (0.40-2.81)	0.91
General	260 (80.2)	26 (81.3)	1.00 (reference)			
Preoperative pain in last 2 weel	ks [n (%)]					
Absence	38 (11.8)	10 (31.2)	0.29 (0.13-0.67)	0.003	0.17 (0.07-0.44)	< 0.001
Presence	284 (88.2)	22 (68.8)	1.00 (reference)			
ASA [n (%)]						
I	155 (47.8)	12 (37.5)	1.00 (reference)			
II	169 (52.2)	20 (62.5)	0.65 (0.31–1.38)	0.27		
Duration of symptoms $[n \ (\%)]$						
≤1 year	212 (67.3)	25 (78.1)	0.58 (0.24–1.38)	0.22		
>1 year	103 (32.7)	7 (21.9)	1.00 (reference)			
Awaking at night $[n \ (\%)]$						
Yes	181 (57.3)	17 (53.1)	1.00 (reference)			
No	135 (42.7)	15 (46.9)	0.85 (0.41–1.75)	0.65		
Severity $[n \ (\%)]$						
≤50/100	22 (7.2)	1 (3.3)	0.43 (0.06–3.31)	0.71		
>50/100	284 (92.8)	30 (96.7)	1.00 (reference)			
Baseline GIQLI, mean (SD)	102.5 (21.2)	100.8 (25.0)	1.00 (0.99-1.02)	0.68		
Type of pain $[n (\%)]$						
Episodic	180 (56.6)	19 (59.4)	0.89 (0.43–1.87)	0.76		
Non-episodic	138 (43.4)	13 (40.6)	1.00 (reference)			
Postoperative pain						
Absence	199 (61.9)	10 (31.2)	3.53 (1.62–7.71)	0.002	4.90 (2.07–11.60)	< 0.001
Presence	124 (38.1)	22 (68.8)	1.00 (reference)			

SD standard deviation, ASA American Society of Anesthesiologists classification, GIQLI Gastrointestinal Quality of Life Index

12 weeks postoperatively (p = 0.86 and p = 0.70 respectively).

Pain and patient characteristics associated with the PROMs were similar at 12 and 24 weeks, though we could not establish a significant association between preoperative episodic type of pain and the absence of pain 24 weeks after cholecystectomy.

Associations between preoperative biliary colic and patient-reported outcomes

Of 352/360 patients, medical history of biliary colic was obtained (97.8 %). From these 352 patients, 91.7 % had a biliary colic according to the criterium: episodic pain in epigastrium or right upper abdominal quadrant for at least

30 min. 66.9 % had biliary colic with pain radiating to the back, 79.2 % had biliary colic with urge to move, and 58.3 % had biliary colic with both pain radiating to the back and urge to move. None of the criteria for biliary colic were univariably significantly associated with patient-reported absence of abdominal pain after cholecystectomy, general improvement in abdominal symptoms or result of cholecystectomy (Table 5).

Discussion

This prospective cohort study documents that only 59.2 % of patients are free of abdominal pain 24 weeks after cholecystectomy. Short duration of symptoms (≤ 1 year



Surg Endosc (2017) 31:215-224

Table 4 Univariable and multivariable associations of pain and patient characteristics with patient-reported result of surgery

Feature	Good result	Bad result	Univariable		Multivariable	
	surgery	surgery	Odds ratio (95 % CI)	p value	Odds ratio (95 % CI)	p value
Gender [n (%)]						
Female	249 (76.9)	29 (87.9)	0.46 (0.16–1.34)	0.16	0.76 (0.23–2.48)	0.65
Male	75 (23.1)	4 (12.1)	1.00 (reference)			
Age (years), mean (SD)	49.8 (14.1)	50.0 (14.7)	1.00 (0.98-1.03)	0.99	1.00 (0.97–1.03)	0.93
Centre $[n \ (\%)]$						
Academic	61 (18.8)	9 (27.3)	0.62 (0.27-1.40)	0.25	0.47 (0.19–1.16)	0.10
General	263 (81.2)	24 (72.7)	1.00 (reference)			
Preoperative pain in last 2 week	s [n (%)]					
Absence	45 (13.9)	3 (12.1)	1.57 (0.46–5.35)	0.60	0.76 (0.20–2.95)	0.69
Presence	278 (86.1)	29 (87.9)	1.00 (reference)			
ASA [n (%)]						
I	154 (47.5)	13 (39.4)	1.00 (reference)			
II	170 (52.5)	20 (60.6)	0.72 (0.35-1.49)	0.37		
Duration of symptoms $[n \ (\%)]$						
≤1 year	214 (67.7)	24 (75.0)	0.70 (0.30-1.61)	0.40		
>1 year	102 (32.3)	8 (25.0)	1.00 (reference)			
Awaking at night [n (%)]						
Yes	140 (44.2)	21 (65.6)	1.00 (reference)			
No	177 (55.8)	11 (34.4)	1.51 (0.70-3.24)	0.29		
Severity $[n \ (\%)]$						
≤50/100	22 (7.1)	2 (6.7)	1.00 (reference)			
>50/100	286 (92.9)	28 (93.3)	0.93 (0.21-4.16)	1.00		
Baseline GIQLI, mean (SD)	103.0 (21.4)	95.9 (22.2)	1.02 (1.00-1.03)	0.09		
Type of pain $[n \ (\%)]$						
Episodic	186 (41.7)	13 (40.6)	2.04 (0.98-4.23)	0.06		
Non-episodic	133 (58.3)	19 (59.4)	1.00 (reference)			
Postoperative pain						
Absence	206 (63.6)	4 (12.5)	12.2 (4.18–35.69)	< 0.001	15.06 (4.36–52.01)	< 0.001
Presence	118 (36.4)	28 (87.5)	1.00 (reference)			

SD standard deviation, ASA American Society of Anesthesiologists classification, GIQLI Gastrointestinal Quality of Life Index

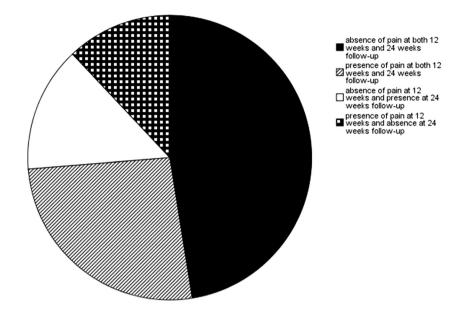
prior to surgery) and a higher preoperative health status predicted being pain-free after cholecystectomy. Additionally, 90 % of patients reported general improvement in abdominal symptoms and success of surgery. These PROMs were more likely to be reported by patients without abdominal pain after cholecystectomy. All PROMs were consistent in time and did not significantly differ between 12 and 24 weeks after cholecystectomy.

A recent systematic review showed patient-reported complete relief of pain after cholecystectomy in 59–100 % of patients measured between 3 and 61 weeks postoperatively [9]. The literature accords with our data and indicates that cholecystectomy is successful in 82–93 % and results in general improvement in abdominal symptoms (90 %) [15, 26–30]. Previous cohort studies showed that

biliary pain (especially ≤1 per month), duration of symptoms ≤1 year prior to surgery and pain-induced awakening are associated with the absence of abdominal pain [16, 17, 19]. Presence of bloating, dyspepsia, belching, constipation or pain in the lower abdomen was associated with persistence of pain after cholecystectomy. These patients may have suffered from a concomitant functional gastrointestinal disorder [16, 18, 31–33]. A high preoperative health status indicates no or minimal symptoms besides pain. As patients describe more symptoms, GIQLI score and therefore health status decreases, which now indicates that they become less likely to be free of pain after cholecystectomy. We could not establish associations with episodic type of pain and pain-induced awakening at night. Explanations might be found in methodological differences as some



Fig. 2 Comparison of patientreported absence and presence of abdominal pain at 12 and 24 weeks after cholecystectomy



studies did not include all patients before surgery, possibly introducing recall bias, and used non-validated questionnaires [16, 32]. However, PROMs are also subjective and easily influenced by patient (environmental and psychological factors) and provider characteristics (hospital- and physician-related factors), leading to variation in time [34]. To address this issue, we assessed consistency of PROMS after cholecystectomy. In line with previous studies [15, 16], we confirmed consistency of PROMs up and including 3 months after cholecystectomy. We additionally verified consistency in time of duration of symptoms ≤1 year and a higher health status with the absence of abdominal pain.

The low proportions of patient-reported postoperative pain relief suggest ineffective use of cholecystectomy. Although the Rome III criteria have been formulated to indicate symptomatic cholecystolithiasis patients and subsequent surgery, these criteria are either not sufficient to distinguish the true gallstone-related symptoms or not applied strictly by surgeons, leading to unnecessary surgeries with postoperative pain persistence. A randomized controlled trial is currently being performed to examine the latter hypothesis. Our analysis shows that the criteria for biliary colic used in common practice fail to select the gallstone patient likely to benefit from cholecystectomy. We should consider expanding current criteria to properly differentiate true gallbladder patients that benefit from surgery from non-specific patients less likely to benefit from surgery. The two factors related to positive PROMs, symptoms ≤ 1 year and a high preoperative health status, combined with the current biliary colic criteria, may be introduced as new selection criteria. These are the patients that should undergo cholecystectomy and are likely to be free of pain after surgery. For patients not meeting these criteria, alternative diagnoses for the abdominal symptoms should be considered and additional watchful waiting may be the suitable alternative treatment. The discrepancy between patients being free of pain (59.2 %) and reporting a successful result of surgery (90 %) however suggest that patients without the absence of pain can be satisfied with the result of surgery if other symptoms have improved. If no other diagnoses are found and patients keep experiencing symptoms, surgery may be considered to improve symptoms, although patients are less likely to be completely free of pain. This would be a shared decision of patient and physician in which the alternative goal of cholecystectomy should be clearly discussed to prevent false patients' expectations regarding the outcome of surgery.

This study comes with strengths and limitations. The length of follow-up and repetition of measuring PROMs at longer follow-up after cholecystectomy to capture variations in responses and create a complete and reliable picture on characteristics associated with these outcomes are unique features. We also used reliable and valid questionnaires to analyze PROMs, minimizing variability in responses [34] and enhancing generalizability and comparability of the results.

The inclusion of the late responders (questionnaires completed 8–25 months postoperatively) in our analysis to maximize response rate might be viewed as a limitation. However, late responders are only a minority (12.8 %) and after exclusion of late responders data, similar results were obtained (data not shown). Another limitation is that gender and age at time of surgery and ASA classification were significantly higher among the responders than non-responders. We cannot exclude that this has affected the



 Table 5
 Univariable associations of preoperative biliary colic and postoperative patient-reported outcomes

Feature	Proportion of absence of pain (%)	Odds ratio (95 % CI)	p value	Improvement of symptoms (%)	Odds ratio (95 % CI)	p value	Positive result of surgery (%)	Odds ratio (95 % CI)	p value
Biliary colic	၁								
Yes	197/329 (59.9)	1.24 (0.52–1.96)	0.62	297/326 (91.1)	1. 03 (0.23-4.06)	0.97	299/327 (91.4)	2.37 (0.75–7.50)	0.14
No	12/22 (54.4)	1.00 (reference)		20/22 (90.8)	1.00 (reference)		18/22 (81.8)	1.00 (reference)	
With pain r	With pain radiating to the back								
Yes	139/240 (57.9)	0.81 (0.51–1.28)	0.36	216/239 (90.4)	0.74 (0.32–1.72)	0.49	221/240 (92.1)	1.58 (0.75–3.32)	0.23
No	70/111 (63.1)	1.00 (reference)		101/109 (92.7)	1.00 (reference)		96/109 (88.1)	1.00 (reference)	
With urge to move	o move								
Yes	171/284 (60.2)	1.15 (0.67–1.98)	09.0	257/282 (91.1)	1.03 (0.40–2.62)	0.95	257/282 (91.1)	1.20 (0.50–2.90)	69.0
No	38/67 (56.7)	1.00 (reference)		(6.06) 99/09	1.00 (reference)		(9.68) 29/09	1.00 (reference)	
With pain r	With pain radiating to the back and urge to move	rge to move							
Yes	121/209 (57.9)	0.84 (0.55-1.31)	0.44	189/209 (90.4)	0.81 (0.38–1.75)	09.0	192/209 (91.9)	1.36 (0.65–2.81)	0.41
No	88/142 (62.0)	1.00 (reference)		128/139 (92.1)	1.00 (reference)		125/140 (89.3)	1.00 (reference)	

results, although no significant associations were seen between gender and age and the study outcomes.

In conclusion, this study establishes that the current practice based on the biliary colic as selection criteria fails to predict freedom of abdominal pain following chole-cystectomy. To optimize surgical treatment for uncomplicated symptomatic cholecystolithiasis patients, criteria for cholecystectomy should be redesigned to allow use of duration of symptoms and health status as parameters. These criteria select patients likely to truly benefit from surgery and be free of pain after cholecystectomy. For other patients, cholecystectomy may be successful by improving symptoms, but they are less likely to be free of pain. PROMs are a promising tool in the evaluation of these surgical outcomes, as they show to be consistent up and including 3 months after surgery.

Compliance with ethical standards

Disclosures Sarah Wennmacker, Mark Lamberts, Jos Gerritsen, Jan Anne Roukema, Gert Westert, Joost Drenth and Cornelis van Laarhoven have no conflicts of interest or financial ties to disclose.

Open Access This article is distributed under the terms of the Creative Commons Attribution 4.0 International License (http://creativecommons.org/licenses/by/4.0/), which permits unrestricted use, distribution, and reproduction in any medium, provided you give appropriate credit to the original author(s) and the source, provide a link to the Creative Commons license, and indicate if changes were made.

References

- Wittenburg H (2010) Hereditary liver disease: gallstones. Best Pract Res Clin Gastroenterol 24:747–756
- NVVH (2016) Evidence-based richtlijn. Onderzoek en behandeling van galstenen. Nederlandse Vereniging voor Heelkunde
- Keus F, Gooszen HG, Van Laarhoven CJ (2009) Systematic review: open, small-incision or laparoscopic cholecystectomy for symptomatic cholecystolithiasis. Aliment Pharmacol Ther 29:359

 –378
- 4. Schmidt M, Sondenaa K, Vetrhus M, Berhane T, Eide GE (2011) A randomized controlled study of uncomplicated gallstone disease with a 14-year follow-up showed that operation was the preferred treatment. Dig Surg 28:270–276
- The Rome Group for Epidemiology and Prevention of Cholelithiasis (GREPCO) (1988) The epidemiology of gallstone disease in Rome, Italy. Part II. Factors associated with the disease. Hepatology 8:907–913
- The Rome Group for Epidemiology and Prevention of Cholelithiasis (GREPCO) (1988) The epidemiology of gallstone disease in Rome, Italy. Part I. Prevalence data in men. Hepatology 8:904–906
- Berger MY, van der Velden JJ, Lijmer JG, de Kort H, Prins A, Bohnen AM (2000) Abdominal symptoms: do they predict gallstones? A systematic review. Scand J Gastroenterol 35:70–76
- Berger MY, Olde Hartman TC, Bohnen AM (2003) Abdominal symptoms: do they disappear after cholecystectomy? Surg Endosc 17:1723–1728
- Lamberts MP, Lugtenberg M, Rovers MM, Roukema AJ, Drenth JP, Westert GP, van Laarhoven CJ (2013) Persistent and de novo



- symptoms after cholecystectomy: a systematic review of cholecystectomy effectiveness. Surg Endosc 27:709–718
- Westert GP, Faber M (2011) Commentary: the Dutch approach to unwarranted medical practice variation. BMJ 342:d1429
- 11. Wennberg JE (2010) Tracking medicine: a researcher's quest to understand health care. Oxford University Press, New York
- Mulley AG (2009) Inconvenient truths about supplier induced demand and unwarranted variation in medical practice. BMJ 339:b4073
- Harrison EM, O'Neill S, Meurs TS, Wong PL, Duxbury M, Paterson-Brown S, Wigmore SJ, Garden OJ (2012) Hospital volume and patient outcomes after cholecystectomy in Scotland: retrospective, national population based study. BMJ 344:e3330
- Netherlands HCI (2011) Reporting on indicators for assessment (practice variation). Annual report 2009. http://www.vektisnl/downloads/onderzoeksrapport%20praktijkvariatie.pdf
- 15. Lamberts MP, Oudsten BL, Keus F, De Vries J, van Laarhoven CJ, Westert GP, Drenth JP, Roukema JA (2014) Patient-reported outcomes of symptomatic cholelithiasis patients following cholecystectomy after at least 5 years of follow-up: a long-term prospective cohort study. Surg Endosc 28:3443–3450
- Thistle JL, Longstreth GF, Romero Y, Arora AS, Simonson JA, Diehl NN, Harmsen WS, Zinsmeister AR (2011) Factors that predict relief from upper abdominal pain after cholecystectomy. Clin Gastroenterol Hepatol Off Clin Pract J Am Gastroenterol Assoc 9:891–896
- Diehl AK, Sugarek NJ, Todd KH (1990) Clinical evaluation for gallstone disease: usefulness of symptoms and signs in diagnosis. Am J Med 89:29–33
- Borly L, Anderson IB, Bardram L, Christensen E, Sehested A, Kehlet H, Matzen P, Rehfeld JF, Stage P, Toftdahl DB, Gernow A, Hojgaard L (1999) Preoperative prediction model of outcome after cholecystectomy for symptomatic gallstones. Scand J Gastroenterol 34:1144–1152
- Lamberts MP, Den Oudsten BL, Gerritsen JJ, Roukema JA, Westert GP, Drenth JP, van Laarhoven CJ (2015) Prospective multicentre cohort study of patient-reported outcomes after cholecystectomy for uncomplicated symptomatic cholecystolithiasis. Br J Surg 102:1402–1409
- Black N, Varaganum M, Hutchings A (2014) Relationship between patient reported experience (PREMs) and patient reported outcomes (PROMs) in elective surgery. BMJ Qual Saf 23:534–542
- Baker PN, Deehan DJ, Lees D, Jameson S, Avery PJ, Gregg PJ, Reed MR (2012) The effect of surgical factors on early patientreported outcome measures (PROMS) following total knee replacement. J Bone Joint Surg Br 94:1058–1066
- Eypasch E, Williams JI, Wood-Dauphinee S, Ure BM, Schmulling C, Neugebauer E, Troidl H (1995) Gastrointestinal

- Quality of Life Index: development, validation and application of a new instrument. Br J Surg 82:216–222
- Nieveen Van Dijkum EJ, Terwee CB, Oosterveld P, Van Der Meulen JH, Gouma DJ, De Haes JC (2000) Validation of the gastrointestinal quality of life index for patients with potentially operable periampullary carcinoma. Br J Surg 87:110–115
- Black N, Sanderson C (1993) Day surgery; development of a questionnaire for eliciting patients' experiences. Qual Health Care 2:157–161
- 25. von Elm E, Altman DG, Egger M, Pocock SJ, Gotzsche PC, Vandenbroucke JP, Initiative S (2008) The Strengthening the Reporting of Observational Studies in Epidemiology (STROBE) statement: guidelines for reporting observational studies. J Clin Epidemiol 61:344–349
- 26. Vetrhus M, Berhane T, Soreide O, Sondenaa K (2005) Pain persists in many patients five years after removal of the gall-bladder: observations from two randomized controlled trials of symptomatic, noncomplicated gallstone disease and acute cholecystitis. J Gastrointest Surg Off J Soc Surg Aliment Tract 9:826–831
- Weinert CR, Arnett D, Jacobs D Jr, Kane RL (2000) Relationship between persistence of abdominal symptoms and successful outcome after cholecystectomy. Arch Intern Med 160:989–995
- Bitzer EM, Lorenz C, Nickel S, Dorning H, Trojan A (2008) Assessing patient-reported outcomes of cholecystectomy in shortstay surgery. Surg Endosc 22:2712–2719
- Zapf M, Denham W, Barrera E, Butt Z, Carbray J, Wang C, Linn J, Ujiki M (2013) Patient-centered outcomes after laparoscopic cholecystectomy. Surg Endosc 27:4491

 –4498
- McMahon AJ, Ross S, Baxter JN, Russell IT, Anderson JR, Morran CG, Sunderland GT, Galloway DJ, O'Dwyer PJ (1995) Symptomatic outcome 1 year after laparoscopic and minilaparotomy cholecystectomy: a randomized trial. Br J Surg 82:1378–1382
- Luman W, Adams WH, Nixon SN, McIntyre IM, Hamer-Hodges D, Wilson G, Palmer KR (1996) Incidence of persistent symptoms after laparoscopic cholecystectomy: a prospective study. Gut 39:863–866
- Mertens MC, Roukema JA, Scholtes VP, De Vries J (2010) Risk assessment in cholelithiasis: is cholecystectomy always to be preferred? J Gastrointest Surg Off J Soc Surg Aliment Tract 14:1271–1279
- Schmidt M, Sondenaa K, Dumot JA, Rosenblatt S, Hausken T, Ramnefjell M, Njolstad G, Eide GE (2012) Post-cholecystectomy symptoms were caused by persistence of a functional gastrointestinal disorder. World J Gastroenterol 18:1365–1372
- Devlin NJ, Appleby J, Buxton M (2010) Getting the most out of PROMs: putting health outcomes at the heart of NHS decisionmaking. King's Fund, London

