

# Published for SISSA by 2 Springer

RECEIVED: August 6, 2012 ACCEPTED: August 25, 2012 Published: September 27, 2012

# Single-top t-channel hadroproduction in the four-flavour scheme with POWHEG and aMC@NLO

# Rikkert Frederix.<sup>a</sup> Emanuele Re<sup>b</sup> and Paolo Torrielli<sup>c,d</sup>

<sup>a</sup>Institute for Theoretical Physics, University of Zürich, Winterthurerstrasse 190, CH-8057 Zürich, Switzerland

<sup>b</sup>Institute for Particle Physics Phenomenology, Department of Physics, University of Durham, Durham, DH1 3LE, U.K.

<sup>c</sup>ITPP, EPFL,

CH-1015 Lausanne, Switzerland

<sup>d</sup>PH Department, TH Unit, CERN,

CH-1211 Geneva 23, Switzerland

E-mail: frederix@physik.uzh.ch, emanuele.re@durham.ac.uk, paolo.torrielli@epfl.ch

ABSTRACT: We present results for the QCD next-to-leading order (NLO) calculation of single-top t-channel production in the 4-flavour scheme, interfaced to Parton Shower (PS) Monte Carlo programs according to the POWHEG and MC@NLO methods. Comparisons between the two methods, as well as with the corresponding process in the 5-flavour scheme are presented. For the first time results for typical kinematic distributions of the spectator-b jet are presented in an NLO + PS approach.

Keywords: Monte Carlo Simulations, NLO Computations

ARXIV EPRINT: 1207.5391

$\mathbf{C}$	contents	
1	Introduction	1
2	Description of the implementation	4
3	Results	5
	3.1 Tevatron results	6
	3.2 LHC results	8
	3.3 Comparison between the 4- and the 5-flavour MC simulations	10
4	Conclusions	12

## 1 Introduction

Although experimentally challenging, the electroweak production of top (or antitop) quarks without their antiparticles, known as single-top production, is particularly important, not only because it provides a relatively clean place to study the electroweak properties of the top quark [1], but also because it allows for a direct measurement of  $V_{tb}$  [2, 3]. Moreover, single-top production is sensitive to many BSM models [4, 5], that in some cases are difficult to discover in other search channels. Single-top production is in general also a background for all searches where top-pair production and the production of a W boson in association with jets are an important background.

At leading order it is possible to classify the single-top hadroproduction mechanisms according to the virtuality of the W boson appearing in the tree-level diagrams: these mechanisms are known as s-, t-, and Wt-channel processes. The distinction becomes ill-defined at higher orders because of interference effects. However, it makes sense to keep this nomenclature, since in general the kinematic properties of the final-state objects are very different when one includes higher-order corrections to s-, t- or Wt-channel Born-level processes. Moreover, preserving this distinction is also important because different BSM scenarios affect the three production mechanisms differently, making single-top studies a promising approach to distinguish among New-Physics models. Not surprisingly, experimental results and prospects for new analysis strategies at the Tevatron and LHC, as well as the aforementioned theoretical computations, are very often presented keeping this distinction. In this paper we will only concentrate on the main production mechanism, i.e. the t channel.

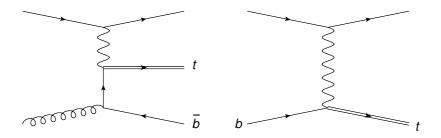
 $<sup>^{1}</sup>$ A notable exception is represented by the possibility of treating s and t channels separately when including QCD NLO corrections in the 5-flavour scheme (that will be shortly described later). The exact definition of the Wt channel is instead more complicated.

The theoretical effort to produce accurate predictions for this process is significant, and several improvements with respect to the first result of ref. [6] were achieved in the past: after the QCD NLO predictions obtained in refs. [7–9], studies on the impact of resummation [10, 11], off-shell effects [12, 13], and electroweak corrections [14] were also performed in recent years. All these results were based on the 5-flavour-scheme description of the process. In 2009 the first results for the NLO predictions in the 4-flavour scheme became available [15, 16]. More recently, factorizable NLO corrections to the top-quark decay process were computed and included in the MCFM framework [17], allowing for a consistent treatment of spin-correlation effects between the production and the decay stage, in the zero-width approximation for the top quark.

Single-top production is difficult to be observed as a signal itself, essentially because of the huge W+ jets and the large  $t\bar{t}$  backgrounds, which are hard to reduce by means of standard techniques, such as imposing cuts. As a consequence, to discriminate between signal and backgrounds and claim the evidence and the observation of single-top production, as well as to measure the s- and t-channel production rates, techniques based on neural networks, boosted decision trees and multi-variate analysis techniques were used at the Tevatron [18–21], and are currently employed at the LHC as well, on top of the cut-based ones [22–25]. Since all these strategies rely on the Monte-Carlo modelling of the signal and backgrounds, it is clear that the Monte-Carlo tools play a crucial role in understanding single-top production at hadron colliders. Therefore it is highly desirable to have event generators that consistently incorporate as much as possible of the improvements achieved in the theoretical predictions. An obvious but nontrivial direction to pursue is that of including QCD NLO corrections into Parton Shower (PS) Monte Carlo event generators. This has been achieved with the MC@NLO and the POWHEG methods [26, 27], so that nowadays it is possible to simulate with NLO + PS accuracy several processes relevant for lepton and hadron colliders, as well as deep-inelastic scattering. The recent automation of these techniques [28–32] allowed the simulation of processes with many external massless and massive partons and with non-trivial colour structures.

The simulation of s-, t-, and Wt-channel single-top production using the MCQNLO and the POWHEG methods is already possible, as described in refs. [33–36]. However, for the t-channel case, which was implemented following the 5-flavour scheme, there is some room for improvements. In particular, it is known that the modelling of the so called "spectator b", i.e. the hardest b jet not originating from the top-quark decay, is not very solid. The kinematic properties of this b-flavoured jet are, however, important to study single-top production in the t channel, since one usually requires one b jet with high and one with low transverse momentum (or, similarly, an anti-b tag) to tag a candidate single-top event as opposite to a  $t\bar{t}$  pair, where typically two b jets with large momentum are present. For similar reasons, the kinematics of b-flavoured objects plays an important role in the discrimination between s- and t-channel processes. It is therefore desirable, especially for the precision that the LHC will achieve, to have tools as accurate as possible in describing these features.

To obtain NLO accuracy for the spectator-b observables in a NLO + PS program, a description of the single-top t-channel production process in the 4-flavour scheme [15, 16]



**Figure 1**. Representative leading-order Feynman diagrams for the single-top t-channel production in the 4- (left) and 5-flavour (right) scheme.

is required. The aim of this paper is to present results for the first implementation of this process in the MCQNLO and POWHEG frameworks.

Let us elaborate on the differences and similarities between the 4- and 5-flavour schemes, whose corresponding representative leading-order Feynman diagrams are depicted in figure 1.

The difference is, in short, that in the former the PDF does not contain b quarks: all b quarks are generated in the matrix elements and cannot directly come from the (anti)proton. In the latter scheme, the description of the PDF contains the  $g \to b\bar{b}$  splitting. This leads to the following considerations.

- In the 5-flavour scheme, the mass of the (initial-state) b quark has to be neglected in the matrix elements for factorisation to be valid. The cross section depends on the b mass  $(m_b)$  only through the starting scale for the evolution of the b quark in the PDF. On the other hand, in the 4-flavour scheme, the mass appears explicitly in the matrix elements, while the PDFs are independent of the b quark. In ref. [16] it has been shown that the b-mass dependence of the total cross section is similar in size in both schemes.
- In the 5-flavour scheme the PDF evolution resums logarithms of the form  $\log(\mu_F^2/m_b^2)$ , where  $\mu_F$  is the factorisation scale, and the radiation thus resummed is described at leading-logarithmic accuracy. The clear advantage is that due to the resummation the total rate can be predicted precisely. In the 4-flavour scheme, these logarithms are not resummed. However, the non-logarithmic contributions to the  $g \to b\bar{b}$  splitting are already taken into account in the LO description of the process, which leads to a more precise prediction of the b-quark distributions than in the 5-flavour scheme. When including NLO corrections in the 4-flavour scheme, the first logarithms are included as well. Similarly, at the NLO level in the 5-flavour scheme, also the first non-logarithmic contributions due to radiation are correctly accounted for.
- The running of the strong coupling  $\alpha_s$  depends on the number of flavours.

The  $m_b = 0$  approximation in the 5-flavour scheme can be improved systematically by replacing (higher-order) contributions that have no b quarks in the initial state, by corresponding contributions in which  $m_b \neq 0$ . With this improvement the 4- and 5-flavour-scheme descriptions become exactly equivalent when all orders in perturbation theory are included.

In refs. [15, 16] it was shown that with a proper physically-motivated choice of factorisation and renormalisation scales, the agreement of the two approaches is good already at the NLO approximation. Therefore, the 4-flavour-scheme calculation, which has the obvious advantage of a more precise treatment of the spectator-b quark, is the preferred one for an exclusive description of the process. This statement is confirmed by the conclusions of ref. [37], where the issue of choosing a 4- or a 5-flavour scheme for key processes at hadron colliders, including single-top, is addressed. There it is indeed shown that the size of the initial-state logarithms,  $\log(Q^2/m_b^2)$ , that are resummed in the b PDF within the 5-flavour scheme is modest, except at large Bjorken x's. Moreover, the effective scale  $Q^2$  that enters these logarithms is typically smaller than the hard scale of the process, being accompanied by universal phase-space suppression factors, which further reduces the size of these logarithms.

This paper is organised as follows. In section 2 we briefly describe some technicalities of the computer programs used to obtain the results presented in the following. In section 3 we show typical distributions relevant for single-top studies, comparing the pure-NLO results with those obtained with our NLO + PS codes. We compare different prescriptions for the matching (POWHEG vs MC@NLO) as well as different showering models (PYTHIA vs HERWIG). Scale dependence and PDF errors are displayed for the results obtained with aMC@NLO, while a full study encompassing all other sources of uncertainty, e.g. the values used for the b- and the top-quark masses, is beyond the scope of this work and has not been attempted. Instead, we perform a comparison with the results obtained in the 5-flavour scheme, in particular for the spectator-b jet. Finally, in section 4 we give our conclusions.

## 2 Description of the implementation

To simulate the 4-flavour single-top t-channel production with NLO+PS accuracy, the POWHEG BOX package [28] and the aMC@NLO framework [29] have been used. In this section we shortly discuss the technical aspects of the codes employed to obtain the results presented in this work.

The aMC@NLO code is a tool to compute processes at NLO accuracy matched to parton showers using the MC@NLO method [26]. It is completely automatic and general, its only limitation being represented by CPU availability. It is built upon the MadFKS [38] framework which uses the FKS subtraction scheme [39] to factor out the poles in the phase-space integration of the real-emission squared amplitudes. In this work, we do not use MadLoop [40] to evaluate the virtual corrections, and exploit the analytic results of ref. [15] instead.

The POWHEG BOX is a program that automates all the steps described in ref. [41], turning a NLO calculation into a POWHEG simulation. The details of how the program works have been largely described in ref. [28], and therefore will not be repeated here. To implement the NLO computation in the POWHEG BOX program, we obtained the needed inputs as follows.

• The Born kinematics was obtained mapping the  $2 \to 3$  phase space to a multidimensional hypercube where the random numbers are generated. We have built the phase space using the Bycling-Kajantie [42] parameterisation.

- The tree-level  $2 \to 3$  and  $2 \to 4$  matrix elements were obtained using MadGraph4 [43].
- The same virtual corrections as computed in ref. [15] (and implemented in the MCFM package) have been used here as well. We have also checked the numerical value for the Born and the 1-loop finite part against the value in appendix 2.8 of ref. [40].
- Although at the Born level there are 5 coloured partons, the colour-linked squared amplitudes for this process factorise the full Born squared amplitudes: no colour correlation is possible between the light and the heavy current, since a W boson is exchanged. For the same reason, the assignment of planar colour connections to the  $2 \rightarrow 3$  processes is trivial.
- The spin-correlated squared amplitudes were computed using FeynCalc [44], and checked by comparison with the collinear limits of the corresponding 2 → 4 radiative corrections.

The complete NLO implementation has also been extensively checked with the implementation available in MCFM, which makes use of the Catani-Seymour subtraction scheme [45]. Agreement was found for total rates and for several distributions.

### 3 Results

In this section we present our results at different levels of sophistication, comparing the fixed-order partonic predictions with those after the showering and the hadronisation stage. We will show only results for top production at the Tevatron and at the LHC (with hadronic center-of-mass energy  $\sqrt{S}=8\,\mathrm{TeV}$ ), although the generation of anti-top events was also implemented and tested, leading to similar results as those presented here. At the matrix-element level the top quarks have been assumed to be stable: the decays have been generated by the Shower Monte Carlo programs and forced to be semi-leptonic  $(t \to b \, \ell^+ \nu)$ . Branching ratios have been set to 1, so that plots are normalised to the total cross section.

We have chosen renormalisation and factorisation scales following the arguments presented in ref. [15]: the scale for this process is not determined by the heavy top quark, but rather by the (maximal) transverse momentum of the b quark. We have therefore opted for

$$\mu_R = \mu_F = 4\sqrt{(m_b^2 + p_{T,b}^2)} \tag{3.1}$$

as our central scale choice.<sup>2</sup> We have also checked that the choice in (3.1) is numerically close to the scale Q(z) proposed in ref. [37] in the kinematic range relevant for the results presented in the following. For the POWHEG results, the *b*-quark momentum is understood to

<sup>&</sup>lt;sup>2</sup>In refs. [15, 16] the scale choices for the heavy- and light-quark lines were different ( $\mu_h = m_t/4$  and  $\mu_l = m_t/2$ , respectively) and it was found that the total scale dependence is dominated by that coming from the heavy-quark line. We have therefore opted for a scale based on the kinematics of the heavy-quark line, which reflects the properties of the spectator-b quark better than a fixed scale. We expect that the results presented here give a better description with respect to refs. [15, 16] when the spectator-b quark has a large transverse momentum, and that no other observables are hampered, because  $4\sqrt{(m_b^2 + p_{T,b}^2)} \sim m_t/4$  for the bulk of the events.

be taken at the underlying-Born level. We have used the MSTW2008(n)lo68cl\_nf4 sets [46] of parton-distribution functions for the (N)LO predictions (and the corresponding sets for the 5-flavour results presented in section 3.3), with default values and running of  $\alpha_s$  as given by the LHAPDF [47] interface.

The values of physical parameters entering the computation are as follows:

$$m_t = 172.5 \,\text{GeV},$$
  $m_b = 4.75 \,\text{GeV},$   $m_W = 80.398 \,\text{GeV},$   $\alpha^{-1} = 132.338$ ,  $\sin^2 \theta_W = 0.22265$ .

and a diagonal CKM matrix has been employed.

Jets have been defined according to the inclusive  $k_{\rm T}$  algorithm [48], as implemented in the FastJet package [49, 50], setting R=0.7 and imposing a 20 (30) GeV lower cut on jet transverse momenta for the Tevatron (LHC). Moreover, jets are required to have pseudorapidity  $|\eta_j| < 2.5$ . The jets containing at least one b-flavoured particle (a b quark at the parton level, one or more B hadrons for showered results) are called "b-flavoured jets", as opposite to the others, denoted "light jets".

We have run HERWIG 6.520 [51] and PYTHIA 6.4.22 [52] with default parameters (i.e. without using a particular tune), and with multiple-parton interactions and underlying event switched off. PYTHIA has been run with the  $p_{\rm T}$ -ordered shower. To simplify the analysis, we have set the lighter B hadrons, the muons, and the pions stable.

In order to estimate PDF and scale dependence for the aMC@NLO results, we have used the reweighting method described in ref. [53], which allows the extraction of these theoretical uncertainties without any extra CPU costs. For the PDF dependence the events are reweighted by the  $2 \times 20$  MSTW2008 error sets, whereas for scale variations the events obtained with the scales in (3.1) are reweighted by the following six combinations,  $(\mu_F, \mu_R) \times \{(1/2, 1/2), (1/2, 1), (1, 1/2), (2, 1), (1, 2), (2, 2)\}$ , and the envelope of the distributions constitutes the uncertainty band.

The results in figures 2–7 are characterised by the following pattern. In the main plot there are three curves corresponding to aMC@NLO+HERWIG (black solid), POWHEG+HERWIG (blue dashed) and POWHEG+PYTHIA (red dotted). In the upper inset the relative scale (red dotted) and PDF (black dashed) uncertainties for the aMC@NLO+HERWIG results are shown. In the lower inset the ratio of the aMC@NLO (black solid), POWHEG+PYTHIA (red dashed), standalone HERWIG (blue dotted) and the fixed NLO (green dot-dahsed), over the POWHEG+HERWIG results are presented. The standalone-HERWIG result has been obtained showering events generated according to their LO cross section.

#### 3.1 Tevatron results

In figures 2 and 3 we show the transverse momentum and the rapidity of the top quark and of the hardest light jet, respectively. As expected, a very good agreement is observed between the NLO and the NLO + PS results. In particular, all the simulations that include NLO corrections show an excellent agreement for observables related to the top-quark kinematics. This is slightly less the case for the hardest light jet (see, for instance, the right plot of figure 3), even though the effect is still well within the uncertainty band

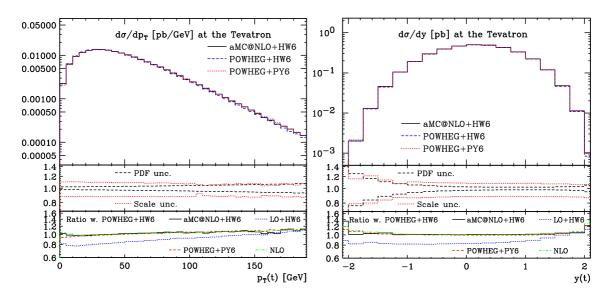


Figure 2. Transverse-momentum and rapidity distributions of the top quark at the Tevatron.

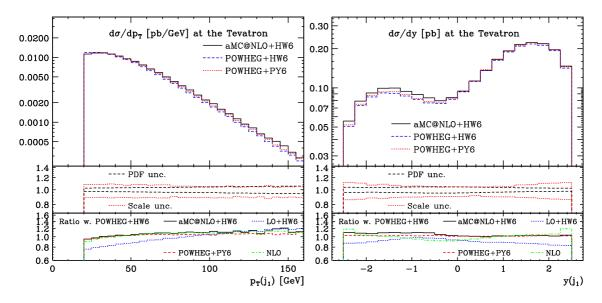
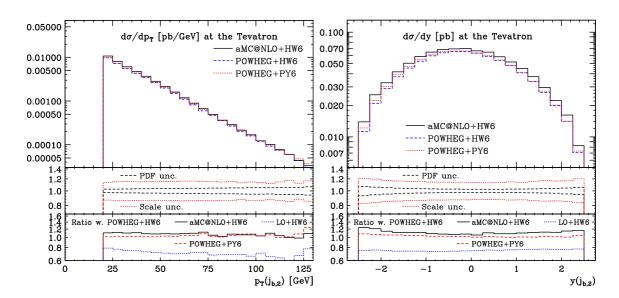


Figure 3. Transverse-momentum and rapidity distributions of the hardest light jet at the Tevatron.

(here shown only for the aMC@NLO results): differences of the size of those appearing in figure 3 are however to be expected for observables affected by extra radiation. Conversely, the discrepancy with the LO+PS curve is larger, since in the 4-flavour scheme the NLO corrections are non-negligible, as noticed in ref. [15]. Theoretical uncertainties, dominated by scale dependence, are in general of the order of  $\pm 10\%$  and constant for the observables here considered, with the exception of an increase to  $\pm 20\%$  for the top rapidity at large and negative values, due to the gluon-PDF uncertainty at large Bjorken x's.

In figure 4 the transverse momentum and the rapidity of the second-hardest b jet are shown. As mentioned in the previous sections, a good understanding of the b-jet kinematics



**Figure 4.** Transverse-momentum and rapidity distributions of the second-hardest b jet at the Tevatron.

is very important to discriminate between single-top and  $t\bar{t}$  events. In particular, the typical single-top signature is the presence of a hard and central b jet from the top decay and of a second b jet (the spectator-b jet) with larger rapidity and moderate  $p_{\rm T}$ , arising from the initial-state  $g \to b\bar{b}$  splitting, as opposite to  $t\bar{t}$  events where typically two hard and central b jets are present.

In our simulations, top-quark decays are not included at the matrix-element level, therefore we have omitted the fixed-order results from these plots, as a comparison with showered predictions would not be fair: in fact, for the latter the second-hardest b jet is mostly the spectator-b jet, contaminated by jets coming from the top decay, while at the parton level there is no second-hardest b jet, and the spectator-b jet is always the hardest.

For NLO+PS predictions, transverse momenta are in good agreement with each other, whereas the aMC@NLO rapidity distribution is slightly broader than the ones obtained with POWHEG. However, as the theoretical-uncertainty bands, here of the order of  $\pm 15\%$ , are included, the aMC@NLO and the POWHEG results become compatible. Residual discrepancies at this level should be considered as an estimate of the systematic uncertainty arising from the use of different NLO+PS-matching methods.

#### 3.2 LHC results

In figures 5–7, the same observables as in figures 2–4 are shown for single-top production at the LHC, with a center-of-mass energy of 8 TeV. Considerations similar to the above ones can be drawn by inspecting these plots. One can notice some more pronounced differences between the aMC@NLO and the POWHEG results for the light jet. These are the only observables where the disagreement between the two predictions exceeds the theoretical-uncertainty bands. In particular, the aMC@NLO result is larger, and although the ennhancement is essentially uniform over the rapidity range examined (right plot of figure 6), a shape

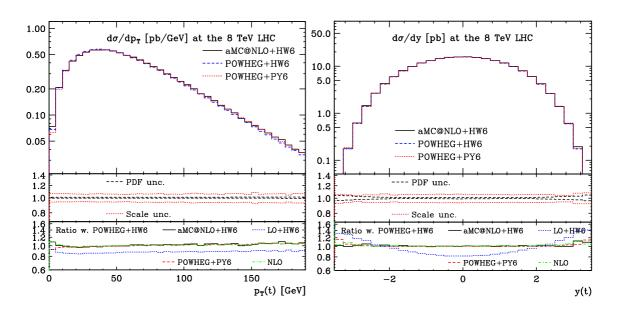


Figure 5. Transverse-momentum and rapidity distributions of the top quark at the LHC.

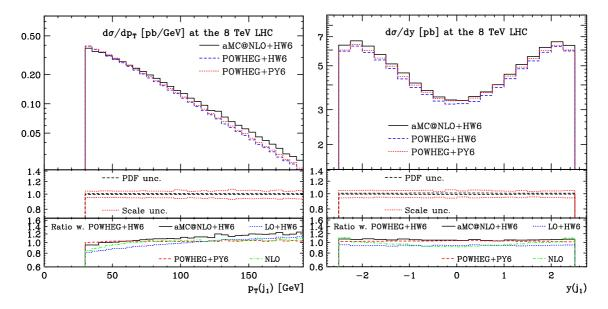


Figure 6. Transverse-momentum and rapidity distributions of the hardest light jet at the LHC.

difference with respect to the two POWHEG predictions can be seen in the  $p_{\rm T}$  spectrum (left plot of figure 6). However this observable, in the phase-space region considered, is sensitive to the behaviour of the parton shower in its first emission: therefore the aMC@NLO result closely follows the shape of the HERWIG one, while POWHEG is closer to the fixed-order NLO. As commented before, in experimental analyses, these differences should be considered as a theoretical systematics of the NLO + PS-matching scheme. Scale and PDF variations are smaller than for the Tevatron, and in general constant and of the order of  $\pm 5\%$  for topand hardest-jet-related observables, and  $\pm 10\%$  for the spectator-b jet.

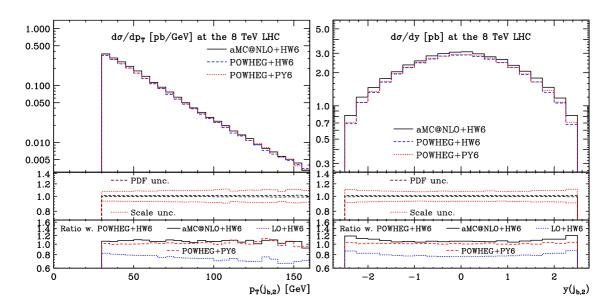


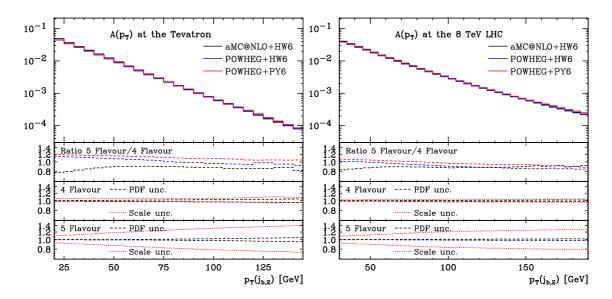
Figure 7. Transverse-momentum and rapidity distributions of the second-hardest b jet at the LHC.

As a final comment, we notice a remarkably good agreement between the POWHEG predictions obtained with the PYTHIA and the HERWIG shower, for all the observables considered, both at the Tevatron and at the LHC. It is therefore unlikely that truncated showers be relevant in order to simulate with NLO + PS accuracy the single-top t-channel process in the 4-flavour scheme. The residual, very small dependence on the shower model employed can be considered as a systematic effect intrinsic in the POWHEG simulations.

## 3.3 Comparison between the 4- and the 5-flavour MC simulations

In this section we want to briefly comment on the robustness of the NLO + PS simulation of t-channel single-top in the 5-flavour scheme, and compare it with the new implementation presented in this paper. As mentioned in the introduction, from a perturbative point of view the 4- and the (improved) 5-flavour schemes are exactly equivalent only if all orders in perturbation theory are included, even though, as shown in refs. [15, 16], the agreement is good already at the NLO level. In the following, we would like to confirm this for the NLO + PS results.

It is known [35, 54] that in the simulation of single-top in the 5-flavour scheme, distributions involving b-flavoured objects coming from a  $g \to b\bar{b}$  initial-state splitting show unphysical pathologies at low  $p_{\rm T}$  and high rapidity, when the HERWIG shower is used. The reason for this is a simplified treatment of the non-perturbative corrections, in particular due to a mismatch between the scale at which the backwards shower evolution is switched off and the one at which the b quarks in the PDF are switched on. In this respect, it is also worth recalling that when the NLO+PS matching is performed with MC@NLO using the Herwig++ event generator, the unphysical spikes at large  $y_{\bar{b}}$  disappear, as it was shown in [54]. It is clear that in the 4-flavour approach the potential mismodelling of the B-hadron kinematics is fixed, because there is no initial-state b quark at the matrix-element level. Therefore we expect the NLO+PS predictions obtained in the 4-flavour scheme to



**Figure 8.** Acceptance as a function of the second-hardest b-jet transverse momentum, as defined in eq. (3.2).

be very solid when observables related to the spectator-b jet (arising from the B hadron, originated in turn by the  $\bar{b}$  quark) are considered. In figure 8 we show the acceptance for the spectator-b jet (indentified as above with the second-hardest b jet). The acceptance is defined as

$$A(p_{\rm T}) = \frac{1}{\sigma_{\rm tot}} \int_{p_{\rm T}}^{\infty} dp_{\rm T}^{(j_{b,2})} \frac{d\sigma}{dp_{\rm T}^{(j_{b,2})}},$$
(3.2)

where  $\sigma_{\rm tot}$  is the total NLO inclusive cross section, and jets are required to have  $|\eta_j| < 2.5$ . In the main panels of both plots, the NLO+PS results obtained in the 4-flavour scheme are shown. In the upper insets we show the ratio between the NLO+PS acceptances computed with the 5- and the 4-flavour scheme, whereas in the middle and lower insets the theoretical uncertainty for this observable is reported, as computed with aMC@NLO, using the 4- and the 5-flavour scheme, respectively.<sup>3</sup>

First of all, we notice in the main panels that the aMCQNLO and the two POWHEG results are practically indistinguishable. This is encouraging, since those for observables related to the spectator-b jet are genuinely NLO-accurate predictions in the 4-flavour scheme, and therefore we expect the generators to produce results very close to each other. In the upper insets we observe 10-15% deviations from 1 in the ratio between the 5- and the 4-flavour predictions. More precisely, ratios are close to 1 at the LHC in the whole  $p_{\rm T}$  range, whereas differences are more pronounced at the Tevatron, and slighlty more evident for the aMCQNLO results. The smaller discrepancy at the LHC is compatible with the observations of ref. [37], since the Bjorken x's relevant to collisions at the LHC are on average smaller than those at the Tevatron, which suppresses the logarithmic contributions that are resummed by the b PDF in the 5-flavour but not in the 4-flavour total rates. However, the impact of these

 $<sup>^3</sup>$ For the 5-flavour predictions we have used the top mass as the central value for renormalisation and factorisation scales, and the MSTW2008nlo PDF set.

logarithms is quite moderate and, when theoretical uncertainties are taken into account, the 4- and 5-flavour results are compatible with each other in most of the  $p_{\rm T}$  range: the uncertainty of the 5-flavour prediction is indeed sizable (especially at the Tevatron), as can be seen in the lower insets, since acceptances have LO accuracy when computed in this scheme. In particular, the increase in the uncertainty at high transverse momentum is what is expected in the 5-flavour scheme for this observable, strictly related to the  $p_{\rm T}$  of the Born system, as discussed in [53, 55]. The 4-flavour prediction itself is instead much more accurate, as can be evinced from the middle insets.

At low transverse momentum, however, the aMCQNLO ratios deviate significantly from 1 and from the POWHEG results, as is evident looking at the upper insets. This behaviour is caused by the 5-flavour prediction, and it is understood as arising from the different way in which the two programs handle the  $g \to b\bar{b}$  initial-state splitting. In particular, in the region of low  $p_{\rm T}^{(\hat{\jmath}_b,2)}$ , aMCQNLO entirely relies on the underlying-shower description of the kinematics, thus inheriting the above-mentioned unphysical HERWIG feature in the treatment of the spectator b. Conversely, POWHEG performs the hardest emission in a way independent of the parton shower it is interfaced to, which partially prevents its predictions from this mismodelling. This interpretation is sustained by the closeness of the two POWHEG curves in the upper insets.

From this comparison, one can conclude that the 4-flavour and the 5-flavour approaches are both reliable (barred a well-known HERWIG unphysical beahviour) and in mutual agreement when theoretical uncertainties are taken into account, although, as expected, the predictions obtained in the 4-flavour scheme are more precise, containing NLO corrections, and more solid than the 5-flavour ones.

# 4 Conclusions

In this article we have presented for the first time two independent computations of single-top production in the t channel using the 4-flavour scheme, matching the QCD next-to-leading-order corrections to parton showers. We have used the POWHEG and the MC@NLO prescriptions, as implemented in the automated frameworks POWHEG BOX and aMC@NLO.

We have studied observables typically considered in experimental analyses, and compared the two NLO + PS predictions with each other as well as with fixed-order results. We have generally found very good agreement for inclusive observables, and also for observables more sensitive to QCD emissions, such as the light-jet and the spectator b-jet transverse momenta and rapidities. In general the predictions are compatible when theoretical uncertainties are taken into account, and the small differences encountered can be ascribed to systematic effects of the choice of different matching frameworks. We conclude therefore that the POWHEG and MCQNLO results are consistent, and so are the two predictions obtained by matching POWHEG with the PYTHIA and the HERWIG shower.

We have also compared NLO + PS predictions obtained in the 4- and in the 5-flavour schemes. It is known that NLO + PS results obtained in the latter scheme can exhibit unphysical features in the description of the b-flavoured particle produced in the fragmentation of the b quark coming from the hard process. The kinematics of this particle needs to be predicted reliably, being relevant for the description of the spectator-b jet typically arising from it, which in turn is important in experimental analyses. We have computed the acceptance as a function of the spectator b-jet transverse momentum in both schemes. The 4-flavour results are the first NLO + PS-accurate predictions for this observable, and show an excellent agreement between the POWHEG and aMC@NLO implementations. The differences between 4- and 5-flavour scheme, in the region unaffected by the initial-b HERWIG mismodelling, are small for the acceptance, and within the theoretical uncertainty. The latter is dominated by the large error affecting the 5-flavour result, which is only LO-accurate for this observable; the 4-flavour prediction contains instead NLO corrections, and is therefore more accurate, as we have shown explicitly.

The implementations described in this publication and/or the event files used to produce the distributions shown here are publicly available in the POWHEG BOX repository and on the aMC@NLO webpage. The spin correlations between the production and the decay of the top quark can be included as well, which is left for future work.

## Acknowledgments

E.R. is grateful to P. Nason for clarifications in the earlier stages of this work. R.F. and P.T. thank Stefano Frixione and Fabio Maltoni for useful discussions. We also acknowledge the LHCPhenoNet network under the Grant Agreement PITN-GA-2010-264564 and the Swiss National Science Foundation under contract 200020-138206 for financial support. The work of P.T. is in part supported by the Swiss National Science Foundation, and in part by the ERC grant 291377, "LHCtheory: Theoretical predictions and analyses of LHC physics: advancing the precision frontier".

**Open Access.** This article is distributed under the terms of the Creative Commons Attribution License which permits any use, distribution and reproduction in any medium, provided the original author(s) and source are credited.

# References

- [1] W. Bernreuther, Top quark physics at the LHC, J. Phys. **G** 35 (2008) 083001 [arXiv:0805.1333] [INSPIRE].
- [2] J. Alwall et al., Is  $V_{tb} = 1$ ?, Eur. Phys. J. C 49 (2007) 791 [hep-ph/0607115] [INSPIRE].
- [3] H. Lacker et al., Model-independent extraction of  $|V_{tq}|$  matrix elements from top-quark measurements at hadron colliders, Eur. Phys. J. C 72 (2012) 2048 [arXiv:1202.4694] [INSPIRE].
- [4] T.M.P. Tait and C.-P. Yuan, Single top quark production as a window to physics beyond the standard model, Phys. Rev. **D** 63 (2000) 014018 [hep-ph/0007298] [INSPIRE].
- [5] Q.-H. Cao, J. Wudka and C.-P. Yuan, Search for new physics via single top production at the LHC, Phys. Lett. B 658 (2007) 50 [arXiv:0704.2809] [INSPIRE].
- [6] S.S.D. Willenbrock and D.A. Dicus, Production of heavy quarks from W gluon fusion, Phys. Rev. D 34 (1986) 155 [INSPIRE].

- [7] B.W. Harris, E. Laenen, L. Phaf, Z. Sullivan and S. Weinzierl, The fully differential single top quark cross-section in next to leading order QCD, Phys. Rev. D 66 (2002) 054024 [hep-ph/0207055] [INSPIRE].
- [8] J.M. Campbell, R.K. Ellis and F. Tramontano, Single top production and decay at next-to-leading order, Phys. Rev. D 70 (2004) 094012 [hep-ph/0408158] [INSPIRE].
- [9] Q.-H. Cao, R. Schwienhorst, J.A. Benitez, R. Brock and C.-P. Yuan, Next-to-leading order corrections to single top quark production and decay at the Tevatron: 2. t-channel process, Phys. Rev. D 72 (2005) 094027 [hep-ph/0504230] [INSPIRE].
- [10] J. Wang, C.S. Li, H.X. Zhu and J.J. Zhang, Factorization and resummation of t-channel single top quark production, arXiv:1010.4509 [INSPIRE].
- [11] N. Kidonakis, Next-to-next-to-leading-order collinear and soft gluon corrections for t-channel single top quark production, Phys. Rev. D 83 (2011) 091503 [arXiv:1103.2792] [INSPIRE].
- [12] P. Falgari, P. Mellor and A. Signer, Production-decay interferences at NLO in QCD for t-channel single-top production, Phys. Rev. D 82 (2010) 054028 [arXiv:1007.0893] [INSPIRE].
- [13] P. Falgari, F. Giannuzzi, P. Mellor and A. Signer, Off-shell effects for t-channel and s-channel single-top production at NLO in QCD, Phys. Rev. **D** 83 (2011) 094013 [arXiv:1102.5267] [INSPIRE].
- [14] M. Beccaria et al., A complete one-loop calculation of electroweak supersymmetric effects in t-channel single top production at CERN LHC, Phys. Rev. **D** 77 (2008) 113018 [arXiv:0802.1994] [INSPIRE].
- [15] J.M. Campbell, R. Frederix, F. Maltoni and F. Tramontano, Next-to-leading-order predictions for t-channel single-top production at hadron colliders, Phys. Rev. Lett. 102 (2009) 182003 [arXiv:0903.0005] [INSPIRE].
- [16] J.M. Campbell, R. Frederix, F. Maltoni and F. Tramontano, *NLO predictions for t-channel production of single top and fourth generation quarks at hadron colliders*, *JHEP* 10 (2009) 042 [arXiv:0907.3933] [INSPIRE].
- [17] J.M. Campbell and R.K. Ellis, Top-quark processes at NLO in production and decay, arXiv:1204.1513 [INSPIRE].
- [18] CDF collaboration, T. Aaltonen et al., Observation of single top quark production and measurement of  $|V_{tb}|$  with CDF, Phys. Rev. D 82 (2010) 112005 [arXiv:1004.1181] [INSPIRE].
- [19] D0 collaboration, V.M. Abazov et al., Observation of single top quark production, Phys. Rev. Lett. 103 (2009) 092001 [arXiv:0903.0850] [INSPIRE].
- [20] D0 collaboration, V.M. Abazov et al., Measurement of the t-channel single top quark production cross section, Phys. Lett. B 682 (2010) 363 [arXiv:0907.4259] [INSPIRE].
- [21] TEVATRON ELECTROWEAK WORKING GROUP, CDF and D0 collaborations, Combination of CDF and D0 measurements of the single top production cross section, arXiv:0908.2171 [INSPIRE].
- [22] CMS collaboration, S. Chatrchyan et al., Measurement of the t-channel single top quark production cross section in pp collisions at  $\sqrt{s} = 7$  TeV, Phys. Rev. Lett. 107 (2011) 091802 [arXiv:1106.3052] [INSPIRE].

- [23] ATLAS collaboration, G. Aad et al., Search for FCNC single top-quark production at  $\sqrt{s} = 7 \text{ TeV}$  with the ATLAS detector, Phys. Lett. B 712 (2012) 351 [arXiv:1203.0529] [INSPIRE].
- [24] ATLAS collaboration, G. Aad et al., Measurement of the t-channel single top-quark production cross section in pp collisions at  $\sqrt{s} = 7$  TeV with the ATLAS detector, arXiv:1205.3130 [INSPIRE].
- [25] ATLAS collaboration, G. Aad et al., Evidence for the associated production of a W boson and a top quark in ATLAS at  $\sqrt{s} = 7$  TeV, Phys. Lett. B 716 (2012) 142 [arXiv:1205.5764] [INSPIRE].
- [26] S. Frixione and B.R. Webber, Matching NLO QCD computations and parton shower simulations, JHEP 06 (2002) 029 [hep-ph/0204244] [INSPIRE].
- [27] P. Nason, A new method for combining NLO QCD with shower Monte Carlo algorithms, JHEP 11 (2004) 040 [hep-ph/0409146] [INSPIRE].
- [28] S. Alioli, P. Nason, C. Oleari and E. Re, A general framework for implementing NLO calculations in shower Monte Carlo programs: the POWHEG BOX, JHEP 06 (2010) 043 [arXiv:1002.2581] [INSPIRE].
- [29] R. Frederix et al., Scalar and pseudoscalar Higgs production in association with a top-antitop pair, Phys. Lett. B 701 (2011) 427 [arXiv:1104.5613] [INSPIRE].
- [30] S. Hoche, F. Krauss, M. Schonherr and F. Siegert, Automating the POWHEG method in Sherpa, JHEP 04 (2011) 024 [arXiv:1008.5399] [INSPIRE].
- [31] S. Hoeche, F. Krauss, M. Schonherr and F. Siegert, A critical appraisal of NLO+PS matching methods, arXiv:1111.1220 [INSPIRE].
- [32] S. Platzer and S. Gieseke, Dipole showers and automated NLO matching in HERWIG++, arXiv:1109.6256 [INSPIRE].
- [33] S. Frixione, E. Laenen, P. Motylinski and B.R. Webber, Single-top production in MC@NLO, JHEP 03 (2006) 092 [hep-ph/0512250] [INSPIRE].
- [34] S. Frixione, E. Laenen, P. Motylinski, B.R. Webber and C.D. White, *Single-top hadroproduction in association with a W boson*, *JHEP* **07** (2008) 029 [arXiv:0805.3067] [INSPIRE].
- [35] S. Alioli, P. Nason, C. Oleari and E. Re, NLO single-top production matched with shower in POWHEG: s- and t-channel contributions, JHEP 09 (2009) 111 [Erratum ibid. 02 (2010) 011] [arXiv:0907.4076] [INSPIRE].
- [36] E. Re, Single-top Wt-channel production matched with parton showers using the POWHEG method, Eur. Phys. J. C 71 (2011) 1547 [arXiv:1009.2450] [INSPIRE].
- [37] F. Maltoni, G. Ridolfi and M. Ubiali, b-initiated processes at the LHC: a reappraisal, JHEP 07 (2012) 022 [arXiv:1203.6393] [INSPIRE].
- [38] R. Frederix, S. Frixione, F. Maltoni and T. Stelzer, Automation of next-to-leading order computations in QCD: the FKS subtraction, JHEP 10 (2009) 003 [arXiv:0908.4272] [INSPIRE].
- [39] S. Frixione, Z. Kunszt and A. Signer, *Three jet cross-sections to next-to-leading order*, Nucl. Phys. B 467 (1996) 399 [hep-ph/9512328] [INSPIRE].

- [40] V. Hirschi et al., Automation of one-loop QCD corrections, JHEP **05** (2011) 044 [arXiv:1103.0621] [INSPIRE].
- [41] S. Frixione, P. Nason and C. Oleari, Matching NLO QCD computations with Parton Shower simulations: the POWHEG method, JHEP 11 (2007) 070 [arXiv:0709.2092] [INSPIRE].
- [42] E. Byckling and K. Kajantie, N-particle phase space in terms of invariant momentum transfers, Nucl. Phys. B 9 (1969) 568 [INSPIRE].
- [43] J. Alwall et al.,  $MadGraph/MadEvent\ v4$ : the new web generation, JHEP **09** (2007) 028 [arXiv:0706.2334] [INSPIRE].
- [44] R. Mertig, M. Böhm and A. Denner, FEYN CALC: computer algebraic calculation of Feynman amplitudes, Comput. Phys. Commun. 64 (1991) 345 [INSPIRE].
- [45] S. Catani and M. Seymour, A general algorithm for calculating jet cross-sections in NLO QCD, Nucl. Phys. B 485 (1997) 291 [Erratum ibid. B 510 (1998) 503] [hep-ph/9605323] [INSPIRE].
- [46] A. Martin, W. Stirling, R. Thorne and G. Watt, Parton distributions for the LHC, Eur. Phys. J. C 63 (2009) 189 [arXiv:0901.0002] [INSPIRE].
- [47] M. Whalley, D. Bourilkov and R. Group, *The Les Houches accord PDFs (LHAPDF) and LHAGLUE*, hep-ph/0508110 [INSPIRE].
- [48] S. Catani, Y.L. Dokshitzer, M.H. Seymour and B.R. Webber, Longitudinally invariant  $K_t$  clustering algorithms for hadron hadron collisions, Nucl. Phys. B 406 (1993) 187 [INSPIRE].
- [49] M. Cacciari and G.P. Salam, Dispelling the  $N^3$  myth for the  $k_t$  jet-finder, Phys. Lett. **B 641** (2006) 57 [hep-ph/0512210] [INSPIRE].
- [50] M. Cacciari, G.P. Salam and G. Soyez, FastJet user manual, Eur. Phys. J. C 72 (2012) 1896 [arXiv:1111.6097] [INSPIRE].
- [51] G. Corcella et al., HERWIG 6: an event generator for hadron emission reactions with interfering gluons (including supersymmetric processes), JHEP **01** (2001) 010 [hep-ph/0011363] [INSPIRE].
- [52] T. Sjöstrand, S. Mrenna and P.Z. Skands, PYTHIA 6.4 physics and manual, JHEP 05 (2006) 026 [hep-ph/0603175] [INSPIRE].
- [53] R. Frederix et al., Four-lepton production at hadron colliders: aMC@NLO predictions with theoretical uncertainties, JHEP 02 (2012) 099 [arXiv:1110.4738] [INSPIRE].
- [54] S. Frixione, F. Stoeckli, P. Torrielli and B.R. Webber, *NLO QCD corrections in HERWIG++ with MC@NLO, JHEP* **01** (2011) 053 [arXiv:1010.0568] [INSPIRE].
- [55] P. Torrielli and S. Frixione, *Matching NLO QCD computations with PYTHIA using MC@NLO*, *JHEP* **04** (2010) 110 [arXiv:1002.4293] [INSPIRE].