

## NBER WORKING PAPER SERIES

## MATERNAL SMOKING AND THE TIMING OF WIC ENROLLMENT

Cristina Yunzal-Butler Theodore J. Joyce Andrew D. Racine

Working Paper 14728 http://www.nber.org/papers/w14728

NATIONAL BUREAU OF ECONOMIC RESEARCH 1050 Massachusetts Avenue Cambridge, MA 02138 February 2009

The research was supported by a grant from the USDA Food and Nutrition Research Program to the National Bureau of Economic Research (# 59-5000-6-0102). We thank Karen Dalenius from the Centers for Disease Control and Prevention (CDC) for help with the PNSS file and special thanks to WIC Program administrators in various state offices. These include Najmul Chowdhury (North Carolina), Patrice Wolfla (Indiana), Nancy Hoffman (Missouri), Penny Roth (Illinois) and Lisa Armstrong (Virginia). We would also like to acknowledge input from John Karl Scholz at the University of Wisconsin, Elizabeth Frazao from the Economic Research Service and Jay Hirschman at the USDA Food and Nutrition Bureau. All opinions are those of the authors and do not represent those of the various state WIC programs, the CDC or the USDA. The views expressed herein are those of the author(s) and do not necessarily reflect the views of the National Bureau of Economic Research.

NBER working papers are circulated for discussion and comment purposes. They have not been peerreviewed or been subject to the review by the NBER Board of Directors that accompanies official NBER publications.

© 2009 by Cristina Yunzal-Butler, Theodore J. Joyce, and Andrew D. Racine. All rights reserved. Short sections of text, not to exceed two paragraphs, may be quoted without explicit permission provided that full credit, including © notice, is given to the source.

Maternal Smoking and the Timing of WIC Enrollment Cristina Yunzal-Butler, Theodore J. Joyce, and Andrew D. Racine NBER Working Paper No. 14728 February 2009 JEL No. I38

## ABSTRACT

We investigate the association between the timing of enrollment in the Special Supplemental Nutrition Program for Women, Infants, and Children (WIC) and smoking among prenatal WIC participants. We use WIC data from eight states participating in the Pregnancy Nutrition Surveillance System (PNSS). Women who enroll in WIC in the first trimester of pregnancy are 2.7 percentage points more likely to be smoking at intake than women who enroll in the third trimester. Among participants who smoked before pregnancy and at prenatal WIC enrollment, those who enrolled in the first trimester are 4.5 percentage points more likely to quit smoking 3 months before delivery and 3.4 percentage points more likely to quit by postpartum registration, compared with women who do not enroll in WIC until the third trimester. Overall, early WIC enrollment is associated with higher quit rates, although changes are modest when compared to the results from smoking cessation interventions for pregnant women.

Cristina Yunzal-Butler Department of Economics (Alumnus) Graduate Center, CUNY 365 Fifth Ave, 5th Fl NY, NY 10016 cyunzal@gc.cuny.edu

Theodore J. Joyce Baruch College 365 Fifth Avenue, 5th Floor New York, NY 10016-4309 and NBER Ted\_Joyce@baruch.cuny.edu Andrew D. Racine Albert Einstein College of Medicine Children's Hos Division of General Pediatrics 1621 Eastchester Road Bronx, NY 10461 and NBER aracine@montefiore.org

#### Introduction

Tobacco exposure during pregnancy has been recognized as one of the leading preventable causes of adverse birth outcomes since the Surgeon General's report of 1964 called attention to the association between smoking during pregnancy and low birth weight. Subsequent reports expanded the list of adverse associations to include placental complications, fetal and perinatal mortality, SIDS, and other effects [1].

As public awareness of the dangers of tobacco has grown, the number of women who smoke during pregnancy has declined. In 2004, only 10.2 percent of women smoked during pregnancy, a 48 percent drop from 1989 [2]. While the decline is substantial, it conceals significant variations in smoking by race/ethnicity and socioeconomic status. For instance, 13.8 percent of white women smoked during pregnancy in 2004 compared with 8.4 percent of blacks and 2.6 percent of Hispanics. Differences by maternal education are also stark. Twenty-four percent of high school dropouts (9-11 years of schooling) smoked during pregnancy, whereas women with 12, 13-15, and 16 or more years of schooling smoked at rates of 14.9, 8.4, and 1.5 percent, respectively [2]. Moreover, these figures underestimate the true prevalence of prenatal smoking [3]. The simple yes/no screen for prenatal smoking on birth certificates is less likely to elicit accurate responses than more detailed inquiries on frequency and timing, and all selfreports of maternal smoking, regardless of how specific the questions, are less sensitive than screens based on biological markers [4-6].

Estimates of the magnitude of the effect of prenatal tobacco exposure vary with the outcome examined, the study design, the population studied, and the period when the investigation was conducted. For example, case control studies using Washington State birth certificate data estimated that smokers during pregnancy have twice the risk of placenta praevia,

a relationship confirmed in a cohort study from the Swedish Medical Birth Registry that examined records of 1.8 million deliveries in that country from 1973- 1990 [7, 8]. An increase in the odds of premature rupture of membranes associated with smoking has been estimated between 1.6 and 2.1 [9, 10]. Most importantly, estimates of the average reduction in birth weight associated with smoking during pregnancy range on the order of 250 grams, and these reductions are dose dependent [11]. Given the documented prevalence of prenatal smoking among poor women and the magnitude of its effects on birth outcomes, interventions that reduce maternal smoking have the potential to significantly improve birth outcomes among poor and near-poor women.

One of the largest federally sponsored programs that specifically targets this population of pregnant women is the Special Supplemental Nutrition Program for Women, Infants and Children (WIC), which combines nutritional support with counseling and enhanced referral services to improve the health of pregnant women and their offspring. A crucial feature of WIC counseling is its emphasis on smoking prevention and cessation. In this study, we examine smoking among pregnant women who participate in WIC. We test whether greater exposure to WIC during pregnancy is associated with decreases in the prevalence of smoking, smoking cessation and postpartum relapse. Data are from selected states that participate in the Pregnancy Nutrition Surveillance System (PNSS). The PNSS provides large samples of women with information on the exact date of enrollment in WIC along with screens for smoking before, during and after pregnancy.<sup>1</sup>

WIC participants are a particularly apt group on which to focus. First, over 40 percent of all births in the U.S. are to women on WIC, the vast majority of whom have incomes below 185

<sup>&</sup>lt;sup>1</sup> The Pregnancy Nutrition Surveillance System (PNSS) monitors the health and nutritional status of low-income pregnant women and infants in federally funded programs. The overwhelming majority of women in the PNSS are enrolled in WIC: <u>http://www.cdc.gov/pednss</u>.

percent of the federal poverty level. Second, the prevalence of smoking is much greater among WIC participants than the national average. In 2006, 44.7 percent of white non-Hispanic women in the PNSS smoked 3 months prior to pregnancy, 27.3 percent reported smoking three months before delivery, and 35 percent smoked postpartum. Comparative figures for black non-Hispanic women pre-pregnancy, pre-delivery and postpartum are 17.8, 9.3 and 17.3 percent, respectively.<sup>2</sup>

A third reason to focus on WIC and smoking is the growing debate on whether the reported association between WIC and improved birth outcomes is causal [12-17]. There is little evidence in the clinical literature to suggest that nutritional supplementation in a developed country like the US is protective against preterm birth and fetal growth retardation [18, 19]. Those who defend a causal association between WIC and improved birth outcomes argue that WIC provides more than nutritional support [14, 17]. Health education and timely referrals, they argue, may be the more effective aspects of the program. Counseling on the dangers of smoking is cited as important example. To date, however, little evidence has emerged that links prenatal participation in WIC with decreases in maternal smoking.

In this paper, we provide the first population-based assessment of the association between prenatal WIC participation and maternal smoking using information about smoking that is substantially more detailed than what has been available from previous studies of WIC [20-23]. We describe the prevalence of smoking among WIC recipients before, during and after pregnancy, and we create indicators of smoking cessation and relapse. Generating populationlevel estimates of the correlation between early exposure to WIC and smoking behavior during pregnancy and after delivery provides an important test of one important aspect of WIC's role in advancing maternal and infant health.

<sup>&</sup>lt;sup>2</sup> <u>http://www.cdc.gov/pednss/pnss\_tables/pdf/national\_table11.pdf</u>

## Background

## Efficacy of Smoking Interventions

Public maternity health clinics, many of which offer on-site WIC programs, ought to be promising venues to encourage smoking cessation among poor women, yet projects described in the literature yield mixed results. In the 1986 Smoking Cessation in Pregnancy project, pregnant smokers on WIC and in public health clinics received short counseling sessions and self-help literature [24]. In the eighth month of pregnancy, the treated group had significantly higher self-reported quit rates compared with the control group (13% versus 9.5%). However, "verified" quit rates, obtained by analyzing urine specimens for cotinine, were not significantly different (5.9% versus 6.1%).

A randomized trial looked at the impact of including smoking cessation advice in prenatal care. Urine specimens were analyzed to verify quitting. There were no significant effects of counseling in preventing relapses during pregnancy or at the six-week postpartum follow-up [25]. Another trial randomly assigned pregnant women who had smoked earlier in pregnancy but had quit by the first prenatal visit to receive either usual physician advice or more structured advice along with individual relapse counseling [26]. Researchers found no difference either in relapse rates during pregnancy, or at one year postpartum. Other researchers reported higher verified quit rates for pregnant smokers receiving interventions, with one of two treatment groups having significantly higher quit rates than the control group (14% versus 2%). [27].

A more recent program randomized six community health centers serving WIC participants to either special intervention or usual care [28]. Intervention clinics provided tailored cessation services and systematic follow-ups. The mean abstinence rate in intervention clinics

(26%) significantly exceeded that in usual care clinics (12%). This effect was not sustained at 3and 6-month postpartum follow-ups.

A summary of the literature on prenatal smoking interventions found that effective programs used "designated providers" who were enlisted specifically to provide anti-smoking advice [29]. The authors noted that "minimal contact programs that relied on existing staff" had inconsistent results. Successful programs provided plenty of reinforcement, including one-on-one contact, home visits, and printed materials. A more recent review reinforced these points: a brief cessation session of as little at 5 to 15 minutes when delivered by a trained provider can achieve significant increases in prenatal smoking cessation when compared to routine advice on the dangers of smoking [30].

It is unclear, however, whether WIC, as currently structured, can deliver even the brief but focused services that effective intervention programs entail. A 2001 GAO report to Congress, while not specifically focused on smoking cessation, found that among six WIC agencies studied, individual counseling averaged 4 to 17 minutes [31]. Agencies are mandated to offer only two sessions every six months. However, recipients are not required to attend any sessions, whether they are nutrition- or smoking-oriented [12, 32].

## Methods

Data are from the Pregnancy Nutrition Surveillance System (PNSS), a public health monitoring system overseen by the Centers for Disease Control and Prevention (CDC). State participation in the PNSS is voluntary; currently, only 22 states and three tribal governments submit records to the CDC. The PNSS was created to assess maternal nutrition needs and the prevalence of adverse birth outcomes among low-income women. Ninety-nine percent of the PNSS records are sourced from prenatal and postpartum WIC interviews of participating states, with the remainder coming from other public health programs. Clinics collect the data, which are then aggregated at the state level before being submitted to the CDC on a quarterly basis.<sup>3</sup> PNSS combines the advantage of administrative data and its detailed information on the timing of WIC enrollment with that of survey data and its information on health outcomes and behaviors. PNSS data on maternal health and behaviors are richer than those available from birth certificates, which have been the primary source of outcomes in previous prenatal WIC evaluations using secondary data [21-23, 33-37].

Access to PNSS records was granted on a state-by-state basis. We requested data from ten states with the largest caseloads: Florida, Georgia, Illinois, Indiana, Michigan, Missouri, North Carolina, New Jersey, Ohio, and Virginia. The North Carolina Division of Public Health granted access to NC data, while the CDC provided records for the nine other states.

We eventually dropped Georgia due to missing pregravid smoking records, and Illinois due to incomplete information on the timing of WIC enrollment. Information on late-pregnancy and/or postpartum smoking is missing for Florida, Indiana, and New Jersey. Our results therefore include estimates with and without these three states, depending on the smoking outcome.

We limit the sample to singleton-birth women who enrolled in prenatal WIC, excluding those who do not sign up until the postpartum period, as these women would have no information on pregravid smoking. This sample of 1,925,387 women is further restricted to those who have a complete set of indicators on smoking before pregnancy and smoking at WIC registration. We also drop women who enroll in WIC less than five weeks into their pregnancies. In doing so, we assume that there may be measurement error; because the first missed period is typically not detected until four weeks after the last one, it seems implausible

<sup>&</sup>lt;sup>3</sup> <u>http://www.cdc.gov/pednss/what\_is/pnss/index.htm</u>

for a woman to be able to detect pregnancy as well as seek prenatal care and WIC appointments within five weeks of conception. These exclusions, along with an additional 60 women dropped due to missing ages, result in another 156,417 (8.8 percent of the final count) women removed from the regression samples. Table 1 shows the set of states and years used in our various analyses and the number of WIC participants by trimester of WIC enrollment. In the full sample (including FL, IN, and NJ), we have almost 1.8 million observations.

### Smoking outcomes

WIC participants are asked about smoking at various points when they register during pregnancy and at their postpartum visit. At prenatal enrollment, women are asked about: (1) smoking and number of cigarettes smoked per day three months before pregnancy; (2) current smoking and number of cigarettes per day; (3) a multiple-choice question about the change in smoking from the point just prior to pregnancy. The latter question allows the women to choose among responses such as "I quit as soon as I was pregnant", "I reduced/increased my smoking" or "I tried to quit but failed". Buescher (1997) writes that inclusion of partially favorable answers increases smoking disclosure by pregnant women [3]. In assigning smoking status at any point, we therefore assume that there are no false positives – that is, we only need one affirmative response to classify a woman as a smoker, even if other variables show otherwise. Over 16,000 women (less than 1 percent of the regression sample or 1.5 percent of the final tally of pregravid smokers) who were initially counted as pregravid nonsmokers but were smokers during pregnancy are also reclassified as pregravid smokers. (Not reclassifying does not significantly change results.) At postpartum enrollment, women are asked about: (1) smoking during the last three months of pregnancy and (2) smoking as of the postpartum period. In North

Carolina, there is no explicit question about smoking during the last 3 months of pregnancy. PNSS files in North Carolina are linked to birth certificates, however; we use the smoking indicator on birth certificates as a proxy for late-pregnancy smoking. (Regressions using this indicator do not significantly differ when North Carolina is excluded from the sample.)

The screen for smoking is substantially more detailed than what has been available from linkages of administrative data and birth certificates.<sup>4</sup> We describe not only the prevalence of smoking among WIC recipients before, during and after pregnancy, but also create indicators of smoking cessation and relapse. The prevalence of smoking is simply the proportion of all women who report smoking at a specific point around pregnancy. To measure quitting, we analyze the subset of women who report smoking both three months before pregnancy and at the interview for prenatal WIC enrollment. These same women are asked at the postpartum interview whether they currently smoke and whether they smoked three months before delivery. Thus, a woman is characterized as having quit if she smokes at the prenatal interview, but reports not smoking three months before delivery. We create a second indicator of quitting if she smokes at the prenatal interview, but not at postpartum. We then associate quitting to the timing of WIC enrollment.

Participation in WIC may also prevent relapse. Our indicator of relapse is derived from the subset of women who smoked three months before pregnancy but who report not smoking at the prenatal interview. A woman is characterized as having relapsed if she reports smoking at

<sup>&</sup>lt;sup>4</sup> Arguably the most influential study of WIC based on linkages between birth certificates and administrative data is the 1992 article by Devaney, Bilheimer, and Schore [21]. Remarkably there was no indicator for smoking. More recent linkages have relied on the dichotomous question, "Did you smoke during pregnancy?" which is available on birth certificates. There is no indication on the timing of smoking or whether the woman has changed the amount she smokes. Thus, a woman who smoked in the first trimester but then quit should technically answer yes but it is unclear how many do [20, 22, 23].

the postpartum interview.<sup>5</sup> If WIC facilitates quitting and protects against relapse, then we would expect that women who enroll early in pregnancy will be more likely to quit or not relapse than women who enroll later and who have less exposure to the nutritional and health education messages provided by WIC.

## Quality of the smoking measures

In the absence of biological markers, we have sought to validate the smoking prevalence data obtained in the PNSS sample through comparisons to previously published data from other sources and through associations with observable biological consequences of tobacco exposure among PNSS newborns.

## a. Comparisons with BRFSS and birth certificates

Research suggests that the accuracy of smoking classification can be improved by inquiring about pre-pregnancy smoking, which women are more likely to report, as well as letting smokers convey behavioral changes, such as quitting during pregnancy or decreasing the amount smoked, via multiple-choice questions [5]. Results from a randomized trial show that such questions significantly improve disclosure rates compared with a dichotomous (yes/no) format, such as those found on birth certificates [6]. The PNSS not only incorporates multiple-choice questions, but also elicits information on quantity smoked before and during pregnancy. Further, women who return to enroll postpartum are again asked about late-pregnancy and

<sup>&</sup>lt;sup>5</sup> There is more than one possible category of relapsers. One consists of smokers who quit by prenatal WIC enrollment and are marked as having resumed by postpartum registration. Another is the group of women who were still smoking at prenatal WIC, reported quitting sometime within the last 3 months of pregnancy, and resumed postpartum. We chose the first category because of the clearer sequence between exposure to WIC and changing the smoking decision. That is, a woman quits before prenatal WIC, has a chance to hear reinforcing antismoking advice by enrollment, then has the period until the postpartum interview to stay quit or relapse. For the second category, capturing smokers who quit during WIC exposure is more difficult as these women may have very little time to quit between enrollment and the last 3 months of pregnancy. This would be particularly problematic for 3<sup>rd</sup>-trimester participants, e.g. those enrolling in the 8<sup>th</sup> month of pregnancy who only had until month 9 to quit.

current smoking, potentially enhancing disclosure among women who relapse after prenatal WIC registration. Comparisons of the smoking prevalence among our PNSS population with those from other sources such as the Behavioral Risk Factor Surveillance System<sup>6</sup> indicate that for women of comparable socio-economic status, our measures are very similar to those reported elsewhere (data available upon request).

#### b. Smoking and birth weight

An indirect way to assess the quality of the smoking measure in the PNSS is to estimate its association with birth weight and other birth outcomes. The impact of prenatal smoking on birth weight is one the most consistent and widely accepted epidemiological findings in the literature [1]. We should find, therefore, that the adjusted mean differences in birth weight among women who report no smoking should exceed those of women who smoked three months before pregnancy since not all pregravid smokers quit. Similarly, women who report smoking before but not during pregnancy should have higher mean birth weights than those who continue smoking during pregnancy. Similar patterns should hold when we stratify by the intensity of smoking. The presentation of this evidence begins with Figure 1, which shows the unadjusted mean birth weight by four levels of smoking: 1) non-smokers; 2) women who smoked only before pregnancy; 3) women who smoked before pregnancy and at WIC enrollment but who reported not smoking in the last three months before delivery; and 4) women who smoked before pregnancy, at WIC enrollment and in the last 3 months of pregnancy. There is essentially no difference in mean birth weight between non-smokers and those who smoked three months before pregnancy but who reported not smoking thereafter. This provides some confidence for the accuracy for our smoking screen since we would expect no difference in birth weight

<sup>&</sup>lt;sup>6</sup> <u>http://www.cdc.gov/brfss/</u>

between non-smokers and pregravid smokers, if the latter truly stopped when pregnant. By contrast, the difference in mean birth weight between non-smokers and women who smoked three months before delivery is substantial, about 200 grams, which accords well with the epidemiological literature. Women who report smoking at the WIC enrollment but who claim to have stopped by the third trimester show a deficit in birth weight that is approximately one-third as large as that among women who reported smoking in the 3 months before delivery. This difference also accords with the epidemiological literature. In a study that used a randomized design with a biological marker to screen for smoking, women who stopped before the eighth month of pregnancy had infants whose birth weights were less but did not differ significantly from those who quit smoking before randomization [38]. This relationship between smoking and birth weight persists across race and ethnicity.

In Figure 2, we repeat these comparisons for the incidence of low birth weight (< 2500 grams), preterm birth (< 37 weeks gestation) and small for gestational age (SGA).<sup>7</sup> The pattern observed for mean birth weight is evident for low birth weight and SGA but not preterm birth, which again largely conforms to the literature. The association between prenatal smoking and preterm birth is much less pronounced than its association with fetal growth retardation [18].

As a further indication that our smoking screen has credible accuracy, we show the adjusted mean differences in birth weight, birth weight controlling for gestation, and SGA by the timing of smoking and smoking intensity (Table 2). There is impressive consistency along several dimensions: (1) women who report smoking 10 or fewer cigarettes per day experience the smallest birth weight deficits; (2) this dose-response holds regardless of whether smoking is

<sup>&</sup>lt;sup>7</sup> We used the cutoffs as reported by Alexander, et al. (1998) [39].

ascertained before, during or after pregnancy; and (3) the pattern persists in the full sample of states and when we limit the sample to Missouri, North Carolina and Ohio (columns 2-4).<sup>8</sup>

In sum, biologically verified screens for smoking based are indisputably the preferred standard. Nevertheless, detailed questions at various points around pregnancy are more practical for large populations and administrative data bases. The smoking screen in the PNSS appears superior to birth certificates and provide associations with birth outcomes that are consistent with more refined screens.

#### Empirical Model

We are interested in the association between exposure to WIC and smoking. If WIC's nutritional and health education messages are effective, then the longer a women is enrolled in WIC during pregnancy, the less likely she should smoke, the more likely she should quit, or the less likely she should relapse if she had quit before enrolling in WIC.<sup>9</sup> A linear version of our empirical model is as follows (we have suppressed subscripts for simplicity):

(1) 
$$\mathbf{S} = \alpha_0 + \alpha_1 \text{WIC}_1 + \alpha_2 \text{WIC}_2 + \mathbf{X}\boldsymbol{\beta} + \mathbf{e}$$

Let S be an indicator of smoking; let the WIC<sub>k</sub> variables indicate the trimester of pregnancy a woman enrolled in the program. We expect  $\alpha_1 < \alpha_2 < 0$  for smoking participation and relapse and the reverse for desirable outcomes such as quitting. The omitted group consists of women who do not sign up for WIC until their third trimester. We also adjust for characteristics of the mother such as race/ethnicity, age, marital status, pre-pregnancy BMI, parity, poverty level,

<sup>&</sup>lt;sup>8</sup> These states have data for both gestation and smoking outcomes.

participation in Medicaid/TANF/Food Stamps, household size, and include state and year fixed effects ( $\mathbf{X}$ ). Finally, let e be the error term.<sup>10</sup>

Although the statistical estimation of Equation (1) is straightforward, obtaining unbiased estimates of treatment effects associated with WIC is quite challenging. In econometric terms, the coefficients on WIC,  $\alpha_1$  and  $\alpha_2$ , estimate the average effect of treatment on the treated under two assumptions: first, that the decision to participate in WIC, conditional on **X**, is uncorrelated with smoking or the change in smoking prior to pregnancy; and second, that the expected gains to participation in WIC are constant across individuals or if they are not, then women have no way of anticipating the gains [41, 42]. These are strong assumptions and would be violated if, for example, women who enroll early in WIC are more health-conscious and more likely to quit than women who enroll later. Alternatively, women with more serious smoking problems may seek out WIC earlier in an effort to obtain help with their addiction. Ideally, we would like to use instrumental variables to purge these forms of selection bias, but we lack a credible instrument. Indeed, we know of no study that has been able to instrument convincingly for WIC participation.

Our identification strategy, therefore, takes several practical approaches. First, we are limited to only women on WIC, and thus, we compare the effect of early as opposed to late exposure to WIC on maternal smoking. One advantage of this comparison is that everyone is eligible for WIC and everyone participates. Stigma or other barriers to participation in publicly funded nutrition programs are thus unlikely to be factors in our analysis. Second, we have very large samples that enable us to analyze smoking separately for non-Hispanic whites, non-

<sup>&</sup>lt;sup>10</sup> Because there has been little change in smoking in the states and years of our sample, we do not include cigarette prices in this model. Following Levy and Meara (2006), we tested changes in smoking around the time of the 1998 Master Settlement Agreement [40] Consistent with the authors' findings, we did not find any significant difference in smoking after the settlement.

Hispanic blacks, and Hispanics.<sup>11</sup> Third, we use falsification checks as a means of flagging potential contamination from omitted variable bias. The clinical literature indicates that most pregnant smokers quit when they realize that they are pregnant; these women are often referred to as "spontaneous quitters" [25, 43-45]. Spontaneous quitting should be unrelated to the timing of WIC enrollment. Any association between early WIC enrollment and spontaneous quitting is likely due to selection bias, since quitting precedes enrollment. We have two indicators of spontaneous quitting. This first is a dichotomous indicator that is one if the woman smoked three months before pregnancy but reports not smoking at time of WIC enrollment. One limitation of this indicator is that we don't know when the woman quit. Thus, we also use a second indicator. At WIC enrollment, women are asked if they smoke, and if so, whether they have reduced their smoking or quit altogether. One of the possible responses is, "Stopped smoking before my first prenatal care visit." <sup>12</sup> We use this second indicator as a measure of spontaneous quitting and associate it with timing of WIC enrollment.

#### Results

The four smoking series in Figure 3 show the prevalence of smoking at different points around pregnancy by week of enrollment in WIC. Consider women who enroll in WIC in the 13<sup>th</sup> week of pregnancy. Approximately 45 percent smoke three months before pregnancy; 35 percent continue to smoke when questioned at prenatal enrollment into WIC; approximately 26 percent report smoking three months prior to delivery and 28 percent smoke at the postpartum interview. Much of the data in Figure 3 previews the results. First, the prevalence of smoking at any point is always greater among women who enroll in WIC in the first trimester but

<sup>&</sup>lt;sup>11</sup> The standard regression in the literature pools all races and ethnicities and includes dichotomous indicators for each. Our specification is equivalent to a fully interacted model by race and ethnicity. The difference is potentially important because smoking varies dramatically by race and ethnicity.

<sup>&</sup>lt;sup>12</sup> For most women, registration for prenatal care precedes enrollment in WIC.

differences with respect to timing of WIC enrollment remain relatively flat thereafter. Second, the difference in the prevalence of smoking between the different series at each week of enrollment reflects quitting. Again consider women who enrolled in WIC in the 13<sup>th</sup> week of pregnancy. The difference in smoking from the period three months before pregnancy to the point of WIC enrollment implies a quit rate of about 22 percent [(45-35)/45], which most likely represents spontaneous quitting. By contrast, the difference in smoking between those who smoke at enrollment and those who smoked three months before delivery is a margin over which WIC may be effective at promoting cessation. If WIC effectiveness on quitting is dosedependent, however, we might expect the two series to converge as women enrolled in WIC later in pregnancy. In other words, if greater exposure to WIC's nutritional and health-educational messages is more effective than less exposure, then the percentage point decline in smoking, the vertical distance between the two series, should be greater the earlier a woman enrolls in WIC. In fact, we observe about an 8-9 percentage-point difference between the prevalence of smoking at WIC enrollment and the prevalence three months before delivery. The difference appears unchanged throughout pregnancy, which suggests that WIC has little dose-dependent impact on quitting, but we cannot discount the possibility that the program may exert a one-time threshold effect at the time of enrollment. The important caveat is that these differences are unadjusted for maternal characteristics. We turn next, therefore, to the multivariate analyses.

In Table 3 we show adjusted differences in the prevalence of smoking before, during and after pregnancy ( $\alpha_1$  and  $\alpha_2$  from Equation 1). Estimates are obtained by probit regressions.<sup>13</sup> Based on the estimates in the first two panels, women who enroll in WIC in the first trimester are 2.7 percentage points more likely to be smoking before pregnancy and 2.3 percentage points

<sup>&</sup>lt;sup>13</sup> We use the routine in Stata 9.2 to obtain marginal effects. In the case of dichotomous indicators such as the trimester of WIC enrollment, the routine reports the difference in the probability of the outcome with the indicator on and then off holding constant the other covariates at their mean values.

more likely to smoke at WIC enrollment than women who enroll in WIC in the third trimester. This represents about a 10 percent difference based on the mean prevalence of smoking at each point in time and suggests that early enrollees in WIC may be adversely selected with respect to smoking. In the bottom two panels, we display the adjusted prevalence of smoking three months before delivery and postpartum. Here we find no meaningful differences by the timing of WIC enrollment. The lack of a difference implies that women who enroll early in WIC are more likely to quit. In the next set of results we test this directly.

In Table 4 we focus on quitting and relapse. Quitting is based on the sub-sample of women who report smoking at prenatal WIC enrollment. Thirty-four percent of these women report quitting between prenatal enrollment and three months before delivery, and 23.3 percent report quitting between prenatal enrollment and the postpartum interview. The results in the top two panels indicate that the probability of quitting before delivery is 4.5 percentage points greater among first trimester enrollees and 3.2 percentage points greater among second trimester enrollees relative to women who enroll in the last trimester. Overall, early enrollment in WIC is associated with a quit rate that is approximately 14 percent greater than late enrollees (0.045/0.344). The results for postpartum quitting are similar. The behavior of whites and blacks appear the same, but we find no association with the timing of WIC enrollment and quitting among Hispanics.

The bottom panel in Table 4 examines relapse. The sample includes women who report smoking three months before pregnancy, but who report not smoking at the prenatal interview. A woman in this sub-sample has relapsed if she reports smoking at the postpartum interview. Consider the results for all women. The mean relapse rate is approximately 31 percent. However, contrary to expectations, we find that first-trimester enrollment in WIC is associated

with a 2 percentage point *increase* in relapse. Moreover, there are important racial differences. White women who enroll in WIC in the first trimester are 3.6 percentage points more likely to relapse whereas black women are 2.5 percentage points less likely to relapse. Although the results for relapse appear inconsistent with those for quitting, they are not directly comparable since they are based on two different samples of pregravid smokers. The quitting sample includes all pregravid smokers who smoke at prenatal WIC enrollment whereas the relapse sample is all pregravid smokers who report not smoking at enrollment. However, if one of WIC's objectives is to promote maternal health among participants, then relapsing appears to offset some of the gains from quitting.

Lastly, we examine quitting by the intensity of pregravid smoking (Table 6). Most research indicates that light smokers (1-10 cigarettes per day) are more likely to quit during pregnancy than heavier smokers. The mean level of quitting in our sample of WIC enrollees is consistent with that finding. The pre-delivery quit rate among light smokers is 43.1 percent compared with 23.1 percent for women who smoke more than half a pack (11-20 cigarettes) and 15.3 percent among women who smoke more than a pack per day (21+). However, within each level of smoking, those who enroll in WIC in the first or second trimester are more likely to quit than those who enroll in the third trimester. The same pattern obtains for postpartum quitting (Table 5, middle panel). Turning to the results for relapse, we find that lightest smokers are less likely to relapse than the heaviest smokers (22.1 versus 31.6 percent). Unexpectedly, early enrollment in WIC is associated with greater relapse. For instance, consider women who smoke up to a pack a day (11-20 cigarettes). Those who enroll in WIC early are 6.0 percentage points more likely to relapse than those who enroll in the third trimester.

A major concern with any evaluation of WIC based on observational data is selection bias. As noted above, we lack quasi-experimental variation in the assignment of WIC enrollment with which to identify treatment effects. Instead, we use falsification tests as way of uncovering possible biases. The outcome in each panel of Table 6 is whether a pregravid smoker quit before enrolling in WIC. Evidence of no bias would be a lack of an association between pre-WIC quitting and the trimester of WIC enrollment. The results are mixed. In the top panel of Table 6 we show that that whites are less likely to quit if they enroll early in WIC, but we find no evidence of an association in the lower panel in which women are asked if they guit by their first prenatal care visit. For blacks we find evidence of an association suggestive of positive selection bias. Black women who enroll in WIC early are more likely to report having quit prior to enrollment. The magnitude of the association is relatively large when compared to the coefficients on quitting among black women in Table 4. Thus, a substantial portion of the association between early enrollment in WIC and a greater likelihood of quitting (and a smaller likelihood of relapse) among black women is likely to have occurred without participation in WIC.

#### Discussion

We have shown in a broad population-based sample of women enrolled in the WIC program that smoking prevalence declines throughout the course of pregnancy while women are enrolled in the program. Among women in MI, MO, NC, OH, and VA, the five states with complete smoking records, the adjusted quit rate is 34.4 percent. Some of these women resume smoking after delivery so that in the postpartum period 30.2 percent reported smoking.

Although these WIC-associated declines in smoking prevalence appear significant, they are subject to important qualifications. First, and most importantly, most of the smoking cessation during pregnancy in this sample occurs, as has been reported in other data, at the time the women realize they are pregnant before they have enrolled in the WIC program. The pregravid smoking rate among women within the five states with complete smoking records was 44.5 percent. By prenatal WIC enrollment, prevalence was at 33.7 percent, a decline of 10.8 percentage points. Three months before delivery, 25 percent of pregnant women smoked, so that during the period of actual participation in the WIC program, there was a decline of 8.7 percentage points in smoking prevalence.

Second, we have no non-WIC women in our sample whose smoking behavior we can directly compare to the WIC participants. To understand how much of the smoking cessation dynamics in our sample are potentially attributable to WIC participation, we must compare our findings with what is known about changes in smoking behavior in general among pregnant women. Reviewing national data from the 1985 National Health Interview Survey, Fingerhut, et al. (1990) found that smoking prevalence before pregnancy was 52.5 percent among white unmarried women, a figure nearly identical to the 54.5 percent among white women in our sample [46]. In the Fingerhut study, 39.6 percent of these women quit smoking during pregnancy, 27 percent early in pregnancy. In our sample among white women, smoking prevalence declined from 54.5% to 41% by the time of WIC enrollment, a decrease of 25%. Although we do not know what percent of women in Fingerhut's sample participated in the WIC program, the similarity of the changes in smoking prevalence between Fingerhut's unselected data and our own suggest that women's decisions to alter their smoking behavior may have little to do with WIC participation.

Despite these reservations, our data do lend credence to the belief that WIC participation has some influence on smoking behavior. Exploiting the timing of WIC enrollment, we were able to demonstrate that first trimester enrollment in WIC is associated with rates of smoking cessation that are 14% higher (4.5 percentage points on a mean quit rate of 34.4 percent; see Table 3) than late WIC enrollment. When we restrict our sample to women who enroll early in prenatal care we find identical results. This suggests that these incremental quit rates represent true WIC effects beyond what might be expected from prenatal care participation alone. However, the effect of such modest quit rates on birth weight is unlikely to be substantial. Assume a mean incidence of low birth weight of 10 percent and a population attributable risk for low birth weight associated with smoking of 0.20. Based on our estimates, early enrollment in WIC increases quit rates by 4.5 percentage points. The expected declined in rate of low birth weight associated with early WIC and attributable to smoking cessation would be 0.27 percentage point [0.20\*10\*(4.5/33.7)].

This evaluation is important for a number of reasons. First, the eight-state sample from which the data are derived represents one of the largest national population-based compendiums of WIC participants published to date. Moreover, the screen for smoking in these data is much more detailed than has been available from previous administrative databases. We also adjust our estimates with a relatively rich set of covariates, each of which is interacted with indicators of race and ethnicity in an effort to minimize selection bias inherent in observational design. In addition, we use falsification tests that suggest no major contamination from omitted variables among whites, but do point to positive selection among blacks. The strength of the data combined with the analytic approach leads us to conclude that these findings likely represent as

accurate a picture of the effect of WIC participation on smoking cessation as is currently available from observational data.

The second important aspect of the current study involves its public policy implications. Smoking ranks as one of the most powerful risk factors for adverse birth outcomes that is preventable with changes in maternal behavior during pregnancy and the prevalence rate of tobacco use among women eligible for the WIC program is lamentably high, particularly among white women. While controversy has arisen regarding the potential for the nutritional supplementation provided by WIC vouchers to plausibly exert significant effects on birth outcomes, increasing the rate at which women quit smoking would have clear benefits for participants in this program. Our findings suggest earlier enrollment demonstrates a small but significant advantage with respect to smoking cessation compared to later enrollment. Nevertheless, the increased quit rates associated with early enrollment in WIC are unlikely to explain the 2 to 3 percentage point declines in low birth weight attributed to WIC in recent observational studies [13, 14, 17, 47].

Compared with the impact of focused smoking cessation programs, the WIC effects on smoking cessation described in our study are small. In a summary of 16 trials, Melvin, et al. (2000) found that women who received low-intensity but focused advice to reduce prenatal smoking were 70 percent more likely to quit than women who received routine prenatal care [30]. In this study, we show that quit rates are approximately 14 percent greater among early compared to late WIC enrollees. Since many of the studies reviewed in Melvin's summary involve focused counseling across multiple visits, the more modest findings in our study raise the issue of how frequent and how targeted WIC smoking cessation counseling is in practice. From

a policy standpoint this is important since it is questionable whether a differential of the magnitude we have characterized would be likely to have a significant impact on birth outcomes.

There are several limitations to this study that must be acknowledged. It is an observational study limited to a sample from eight states. The problem of unobservables, while mitigated by the analytic approach, cannot be eliminated completely. Without biological markers of tobacco exposure the issue of potential misclassification will be impossible to avoid. Heterogeneity in the content of WIC programs across states means that these findings are averages within which some variation in WIC effectiveness is to be expected. PNSS does not include information on the number of counseling sessions; the timing of WIC enrollment is therefore a proxy for the intensity of exposure, as early enrollees have at least the opportunity to receive more frequent interventions, compared with those who sign up closer to delivery. Finally, the absence of smoking information from before pregnancy on those women who enrolled in WIC after delivery denied us the opportunity to compare directly women enrolled in WIC during pregnancy with women enrolled in WIC postpartum. Despite these caveats we believe that the available evidence from this large population-based sample of WIC women indicates that participation in WIC may have the potential to increase the rate at which women quit smoking while pregnant but that there appears to be ample room to improve WIC's performance in this regard.

## References

 U.S. Department of Health and Human Services. The Health Consequences of Smoking: A Report of the Surgeon General. Atlanta, GA: U.S. Department of Health and Human Services, Centers for Disease Control and Prevention, National Center for Chronic Disease Prevention and Health Promotion, Office on Smoking and Health; 2004.

2. National Center for Health Statistics. Health, United States, 2006. With Chartbook on Trends in the Health of Americans. Hyattsville, MD; 2006.

Buescher PA. Smoking in Pregnancy in North Carolina. North Carolina Medical Journal.
 1997;58(5):356-60.

 Boyd NR, Windsor RA, Perkins LL, Lowe JB. Quality of measurement of smoking status by self-report and saliva cotinine among pregnant women. Matern Child Health J. 1998 Jun;2(2):77-83.

5. Kharrazi M, Epstein D, Hopkins B, Kreutzer R, Doebbert G, Hiatt R, et al. Evaluation of four maternal smoking questions. Public Health Rep. 1999 Jan-Feb;114(1):60-70.

6. Mullen PD, Carbonari JP, Tabak ER, Glenday MC. Improving disclosure of smoking by pregnant women. Am J Obstet Gynecol. 1991 Aug;165(2):409-13.

7. Kramer MD, Taylor V, Hickok DE, Daling JR, Vaughan TL, Hollenbach KA. Maternal smoking and placenta previa. Epidemiology. 1991 May;2(3):221-3.

8. Monica G, Lilja C. Placenta previa, maternal smoking and recurrence risk. Acta Obstet Gynecol Scand. 1995 May;74(5):341-5.

9. Spinillo A, Capuzzo E, Colonna L, Solerte L, Nicola S, Guaschino S. Factors associated with abruptio placentae in preterm deliveries. Acta Obstet Gynecol Scand. 1994 Apr;73(4):307-12.

 Williams MA, Mittendorf R, Stubblefield PG, Lieberman E, Schoenbaum SC, Monson RR. Cigarettes, coffee, and preterm premature rupture of the membranes. Am J Epidemiol. 1992 Apr 15;135(8):895-903.

11. U.S. Department of Health and Human Services. Women and Smoking: A Report of the Surgoen General. Atlanta, GA: U.S. Department of Health and Human Services, Centers for Disease Control and Prevention, National Center for Chronic Disease Prevention and Health Promotion, Office on Smoking and Health; 2001.

12. Besharov D, Germanis P. Evaluating WIC. Evaluation Review. 2000;24(2):123-90.

 Bitler M, Currie J. Does WIC Work? The Effects of WIC on Pregnancy and Birth Outcomes. Journal of Policy Analysis and Management. 2005;24(1):73-91.

14. Bitler M, Currie J. The changing association between prenatal participation in WIC and birth outcomes in New York City: What does it mean? Journal of Policy Analysis and Management. 2005;24(4):687-90.

 Joyce T, Gibson D, Colman S. The changing association between prenatal participation in WIC and birth outcomes in New York City. Journal of Policy Analysis and Management. 2005;24(4):661-85.

 Joyce T, Racine A, Yunzal-Butler C. Reassessing the WIC effect: Evidence from the Pregnancy Nutrition Surveillance System. Journal of Policy Analysis and Management.
 2008;27(2):277-303.

17. Ludwig J, Miller M. Interpreting the WIC debate. Journal of Policy Analysis and Management. 2005;24(4):691-701.

 Institute of Medicine. Preterm Birth: Causes, Consequences, and Prevention: National Academies Press; 2007.

Goldenberg RL, Culhane JF. Low birth weight in the United States. Am J Clin Nutr.
 2007 Feb;85(2):584S-90S.

20. Ahluwalia I, Hogan V, Grummer-Strawn L, Colville W, Peterson A. The Effect of WIC Participation on Small-for-Gestational-Age Births: Michigan, 1992. American Journal of Public Health. 1998;88(9):1374-7.

21. Devaney B, Bilheimer L, Schore J. Medicaid Costs and Birth Outcomes: The Effects of Prenatal WIC Participation and the Use of Prenatal Care. Journal of Policy Analysis and Management. 1992;11(4):573-92.

22. Lazariu-Bauer V, Stratton H, Pruzek R, Woelfel ML. A Comparative Analysis of Effects of Early Versus Late Prenatal WIC Participation on Birth Weight: NYS, 1995. Maternal and Child Health Journal. 2004;8(2):77-86.

23. Buescher PA, Horton SJ. Prenatal WIC Participation in Relation to Low Birth Weight and Medicaid Infant Costs in North Carolina--a 1997 Update: Center for Health and Statistics, North Carolina Department of Health and Human Services; 2000.

24. Kendrick JS, Zahniser SC, Miller N, Salas N, Stine J, Gargiullo PM, et al. Integrating smoking cessation into routine public prenatal care: the Smoking Cessation in Pregnancy project.
Am J Public Health. 1995 Feb;85(2):217-22.

Secker-Walker RH, Solomon LJ, Flynn BS, Skelly JM, Lepage SS, Goodwin GD, et al.
 Smoking relapse prevention counseling during prenatal and early postnatal care. Am J Prev Med.
 1995 Mar-Apr;11(2):86-93.

26. Secker-Walker RH, Solomon LJ, Flynn BS, Skelly JM, Mead PB. Smoking relapse prevention during pregnancy. A trial of coordinated advice from physicians and individual counseling. Am J Prev Med. 1998 Jul;15(1):25-31.

27. Windsor RA, Cutter G, Morris J, Reese Y, Manzella B, Bartlett EE, et al. The effectiveness of smoking cessation methods for smokers in public health maternity clinics: a randomized trial. Am J Public Health. 1985 Dec;75(12):1389-92.

28. Pbert L, Ockene JK, Zapka J, Ma Y, Goins KV, Oncken C, et al. A community health center smoking-cessation intervention for pregnant and postpartum women. Am J Prev Med. 2004 Jun;26(5):377-85.

29. Floyd RL, Rimer BK, Giovino GA, Mullen PD, Sullivan SE. A Review of Smoking in Pregnancy: Effects on Pregnancy Outcomes and Cessation Efforts. Annual Review of Public Health. 1993;14:379-411.

30. Melvin CL, Dolan-Mullen P, Windsor RA, Whiteside HP, Jr., Goldenberg RL.
Recommended cessation counselling for pregnant women who smoke: a review of the evidence.
Tob Control. 2000;9 Suppl 3:III80-4.

General Accounting Office. WIC Faces Challenges in Providing Nutrition Services. U.S.
 General Accounting Office; 2001.

32. Fox MK, Hamilton W, Lin B-H. Effects of Food Assistance and Nutrition Programs on Nutrition and Health: Volume 3, Literature Review. Washington, D.C.: Economic Research Service, USDA; 2004.

33. Ahluwalia IB, Hogan VK, Grummer-Strawn L, Colville WR, Peterson A. The effect of
WIC participation on small-for-gestational-age births: Michigan, 1992. Am J Public Health.
1998 Sep;88(9):1374-7.

34. Schramm WF. WIC prenatal participation and its relationship to newborn Medicaid costs in Missouri: a cost/benefit analysis. Am J Public Health. 1985 Aug;75(8):851-7.

35. Schramm WF. Prenatal participation in WIC related to Medicaid costs for Missouri newborns: 1982 update. Public Health Rep. 1986 Nov-Dec;101(6):607-15.

 Stockbauer J. WIC Prenatal Participation and Its Relation to Pregnancy Outcomes in Missouri: A Second Look. American Journal of Public Health. 1987;77(7):813-8.

37. Stockbauer JW. Evaluation of the Missouri WIC program: prenatal components. J Am Diet Assoc. 1986 Jan;86(1):61-7.

38. Hebel JR, Fox NL, Sexton M. Dose-response of birth weight to various measures of maternal smoking during pregnancy. J Clin Epidemiol. 1988;41(5):483-9.

39. Alexander GR, Kogan M, Martin J, Papiernik E. What are the fetal growth patterns of singletons, twins, and triplets in the United States? Clin Obstet Gynecol. 1998 Mar;41(1):114-25.

40. Levy DE, Meara E. The Effect of the 1998 Master Settlement Agreement on Prenatal Smoking. Journal of Health Economics. 2006;25:276-94.

41. Heckman J. Instrumental Variables: A Study of Implicit Behavioral Assumptions Used in Making Program Evaluations. The Journal of Human Resources. 1997;32(3):441-62.

42. Wooldridge JM. Econometric Analysis of Cross Section and Panel Data: The MIT Press;2001.

43. Quinn VP, Mullen PD, Ershoff DH. Women who stop smoking spontaneously prior to prenatal care and predictors of relapse before delivery. Addict Behav. 1991;16(1-2):29-40.

44. Sexton M, Hebel JR. A clinical trial of change in maternal smoking and its effect on birth weight. Jama. 1984 Feb 17;251(7):911-5.

45. Windsor RA, Lowe JB, Perkins LL, Smith-Yoder D, Artz L, Crawford M, et al. Health education for pregnant smokers: its behavioral impact and cost benefit. Am J Public Health. 1993 Feb;83(2):201-6.

46. Fingerhut LA, Kleinman JC, Kendrick JS. Smoking before, during, and after pregnancy.Am J Public Health. 1990 May;80(5):541-4.

47. General Accounting Office. Early Intervention: Federal Investments Like WIC CanProduce Savings. U.S. General Accounting Office; 1992.

	First	Second	Third	
	Trimester	Trimester	Trimester	Total
FL (2000-2004)	69,062	110,537	61,878	241,477
IN (1995-2004)	88,939	89,320	48,108	226,367
MI (1996-2004)	103,474	120,918	68,821	293,213
MO (1995-2004)	140,589	101,944	51,409	293,942
NC (1996-2003)	115,757	120,140	62,392	298,289
NJ (2000-2004)	23,235	44,831	23,525	91,591
OH (1999-2004)	104,745	116,700	74,974	296,419
VA (2004)	9,276	12,208	6,188	27,672
Total	655,077	716,598	397,295	1,768,970

Table 1. Distribution of Prenatal WIC Participants WithComplete Records, by States and Timing of WIC Enrollment:Singleton Births

	0	Birth weight: MO,	Birth weight   gestation: MO,	
	States (1)	NC, OH (2)		gestational age: MO, NC, OH (4)
Smoked before pregnancy	-113.6**	-112.9**	-112.7**	0.059**
Cigarettes/day before pregnancy				
(ref: no cigarettes/day)				
1-10	-83.5**	-89.1**	-91.0**	0.051**
11-20	-141.7**	-144.7**	-144.4**	0.083**
21+	-201.6**	-201.6**	-191.9**	0.114**
Smoked as of prenatal WIC	-150.5**	-135.2**	-132.1**	0.069**
Cigarettes/day at prenatal WIC (ref: no cigarettes/day)				
1-10	-164.6**	-164.4**	-159.3**	0.087**
11-20	-233.8**	-231.2**	-139.3**	0.130**
21+	-237.7**	-215.1**	-209.7**	0.130
Mean dep var	3,281.8	3,266.6	3,266.6	0.153
N	1,670,877	849,565	849,565	849,565
Smoked last three months of				
pregnancy <sup>#</sup>	-194.0**	-196.5**	-187.7**	0.099**
Mean dep var	3,278.9	3,266.6	3,266.6	0.153
N	1,123,915	849,565	849,565	849,565
Cigar ettes/day last 3 months of				
pregnancy (ref: no				
cigarettes/day)##				
1-10	-178.2**	-180.6**	-177.3**	0.096**
11-20	-224.5**	-226.8**	-223.1**	0.135**
21+	-255.9**	-256.1**	-248.2**	0.160**
Mean dep var N	3,286.4 852,236	3,269.3 554,515	3,269.3 554,515	0.2 554,515
1	852,250	554,515	554,515	554,515
Smoked at postpartum WIC <sup>###</sup>	-158.8**	-152.2**	-144.6**	0.076**
Mean dep var	3,281.5	3,266.6	3,266.6	3,266.6
N	1,220,838	849,565	849,565	849,565
Cigarettes/day at postpartum				
WIC (ref: no cigarettes/day) <sup>####</sup>				
1-10	-167.1**	-168.2**	-164.8**	0.091**
11-20	-227.8**	-228.5**	-219.6**	0.131**
21+	-259.7**	-259.9**	-245.5**	0.148**
Mean dep var	3,287.9	3,269.3	3,269.3	0.165
N	927,815	554,515	554,515	554,515

 Table 2. Adjusted Differences in Birth Weight and Fetal Growth Among Prenatal WIC Enrollees With

 Complete Records, by Smoking Status

+ p<0.10, \* p<0.05, \*\* p<.01

<sup>#</sup>Data missing for FL, IN, NJ. <sup>##</sup> Missing for FL, IN, NC, NJ. <sup>###</sup> Missing for FL. <sup>####</sup> Missing for FL, IN, NC.

Prenatal WIC Enrollees, by	Trimester o	f Enrollmer	nt"		
	<b>Smoked 3 Months Before Pregnancy</b> All White Black Hispanic				
Trimester of WIC					
Enrollment:					
First	0.027**	0.018**	0.039**	0.017**	
Second	-0.002+	-0.006**	0.006**	-0.001	
Third					
Mean dep var	0.394	0.545	0.245	0.102	
Ν	1,768,970	997,099	481,598	241,243	
	Sn	noked at W	IC Prenata	ıl	
	All	White	Black	Hispanic	
Trime ster of WIC					
Enrollment:					
First	0.023**	0.027**	0.019**	0.007**	
Second	0.002*	0.003 +	0.003 +	0.000	
Third					
Mean dep var	0.289	0.410	0.168	0.060	
Ν	1,768,970	997,099	481,598	241,243	
	Smoked 1	Last 3 Mon	ths of Preg	nancy <sup>++</sup>	
	All	White	Black	Hispanic	
Trimester of WIC					
Enrollment:					
First	0.000	-0.001	0.002	0.004*	
Second	-0.011**	-0.012**	-0.006**	-0.002+	
Third					
Mean dep var	0.250	0.337	0.125	0.044	
Ν	1,146,832	703,624	322,595	88,658	
	<b>Smoked Postpartum</b> <sup>++</sup>				
	All	White	Black	Hispanic	
Trimester of WIC					
Enrollment:					
First	0.005**	0.002	0.010**	0.005 +	
Second	-0.008**	-0.010**	-0.003*	-0.004*	
Third					
Third Mean dep var N	 0.302 1,146,832	0.399 703,624	0.167 322,595	0.079 88,658	

## Table 3. Adjusted Differences in the Prevalence of Smoking AmongPrenatal WIC Enrollees, by Trimester of Enrollment#

<sup>#</sup> Enrollees with complete records and singleton births.

+ p<0.10, \* p<0.05, \*\* p<.01

Coefficients represent the change in the probability of the outcome, holding other covariates constant at their mean values. See footnote 11 in the text.

<sup>++</sup>FL, IN, NJ excluded due to missing data.

	Smoked at WIC Enrollment: Quit 3 Months Before Delivery			
	All	White	Black	Hispanic
Trimester of WIC				
First	0.045**	0.045**	0.048**	-0.005
Second	0.032**	0.030**	0.041**	0.004
Third				
Mean dep var	0.344	0.299	0.501	0.672
Ν	386,323	305,428	64,918	9,572
	Smoked a	at WIC Enrollm	ent: Quit Postp	artum
	All	White	Black	Hispanic
Trimester of WIC				
First	0.034**	0.034**	0.031**	-0.010
Second	0.023**	0.022**	0.029**	-0.010
Third				
Mean dep var	0.233	0.193	0.369	0.494
Ν	386,323	305,428	64,918	9,572
	Relapse: Quit	Before Enrollm	ent, Smoked Po	stpartum <sup>++</sup>
	All	White	Black	Hispanic
Trimester of WIC				
First	0.020**	0.036**	-0.025**	-0.038

 Table 4. Adjusted Differences in Smoking Cessation and Relapse Among Prenatal WIC

 Enrollees by Trimester of Enrollment<sup>#</sup>

<sup>#</sup> Enrollees with complete records and singleton births.

+ p<0.10, \* p<0.05, \*\* p<.01

Second

Mean dep var

Third

Ν

Coefficients represent the change in the probability of the outcome, holding other covariates constant at their mean values. See footnote 11 in the text.

0.000

0.308

123,941

---

0.006

0.301

88,063

\_\_\_\_

-0.018\*

---

0.33

27,968

<sup>++</sup>FL, IN, NJ excluded due to missing data.

-0.035+

---

0.323

5,071

		Quit 3 Mo	onths Before Del	ivery	
	Cigarettes/day	1-10	11-20	21+	
Trimester of WIC	C Enrollment:				
First		0.048**	0.052**	0.055**	
Second		0.035**	0.033**	0.036**	
Third					
Mean dep var		0.431	0.231	0.153	
Ν		140,155	160,390	54,266	
		Quit Postpartum			
	Cigarettes/day	1-10	11-20	21+	
Trimester of WIC	C Enrollment:				
First		0.041**	0.033**	0.032**	
Second		0.028**	0.021**	0.021**	
Third					
Mean dep var		0.259	0.153	0.139	
Ν		140,155	160,390	54,266	
		Rela	pse Postpartum		
	Cigarettes/day	1-10	11-20	21+	
Trimester of WIC	C Enrollment:				
First		0.018**	0.060**	0.079**	
Second		-0.003	0.022*	0.013	
Third					
Mean dep var		0.221	0.298	0.316	
Ν		64,384	29,049	4,337	

# Table 5. Adjusted Differences in Smoking Cessation and Relapse by Pre Pregnancy Smoking Levels and Trimester of WIC Enrollment<sup>#</sup>

<sup>#</sup>Pregravid smokers only: MI, MO, NC, OH, VA. Enrollees with complete records and singleton births. Quitting is based on the subsample of women who report smoking at enrollment. Relapse is derived from the subsample of pregravid smokers who report NOT smoking at prenatal enrollment.

+ p<0.10, \* p<0.05, \*\* p<.01

Coefficients represent the change in the probability of the outcome, holding other covariates constant at their mean values. See footnote 11 in the text.

<sup>++</sup>FL, IN, NJ excluded due to missing data.

Table 6. Falsification Tests: Adjusted Differences in Quitting Prior to WIC Enrollment"					
	Quit by Prenatal WIC Enrollment				
	All	White	Black	Hispanic	
Trimester of WIC					
First	-0.017**	-0.024**	0.019**	0.004	
Second	-0.008**	-0.012**	0.006	0.005	
Third					
Mean dep var	0.243	0.224	0.301	0.347	
Ν	510,264	393,491	92,886	14,649	

	Quit Before First Prenatal Care Visit <sup>++</sup>			
	All	White	Black	Hispanic
Trimester of WIC				
First	0.000	-0.006	0.033**	0.033*
Second	0.001	0.000	0.008 +	0.025 +
Third				
Mean dep var	0.326	0.332	0.306	0.312
Ν	458,012	360,972	77,059	12,114

<sup>#</sup> Pregravid smokers only: MI, MO, NC, OH, VA. Enrollees with complete records and singleton births. A woman is classified as a quitter if she reports not smoking at WIC enrollment or reports having quit before her first prenatal care visit.

+p<0.10, \*p<0.05, \*\*p<.01Coefficients represent the change in the probability of the outcome, holding other covariates constant at their mean values. See footnote 11 in the text.

<sup>++</sup>VA excluded due to missing data.

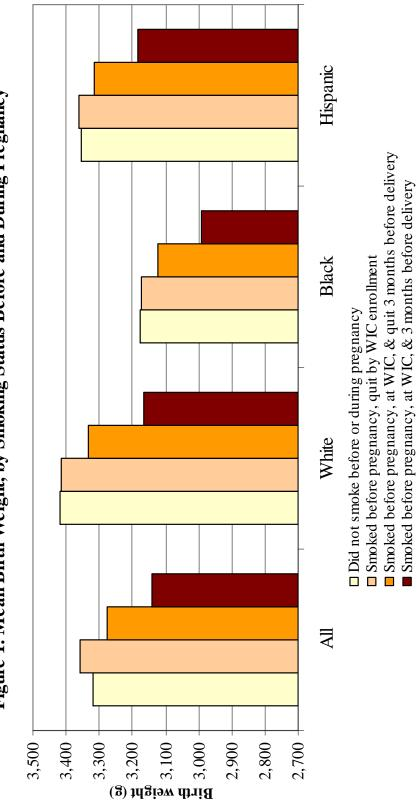


Figure 1. Mean Birth Weight, by Smoking Status Before and During Pregnancy

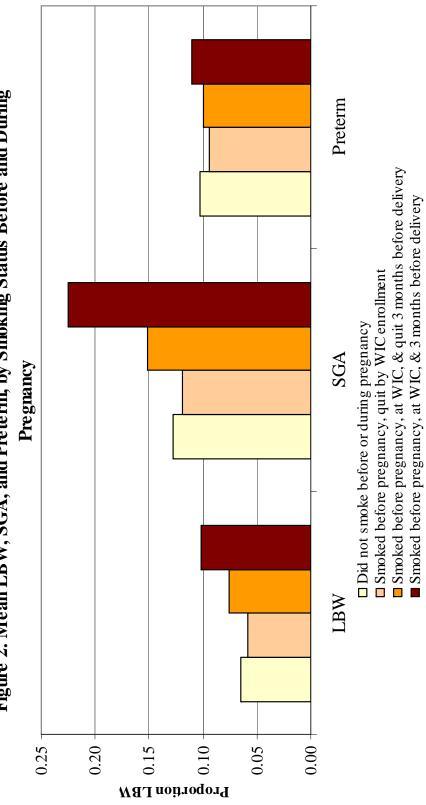


Figure 2. Mean LBW, SGA, and Preterm, by Smoking Status Before and During

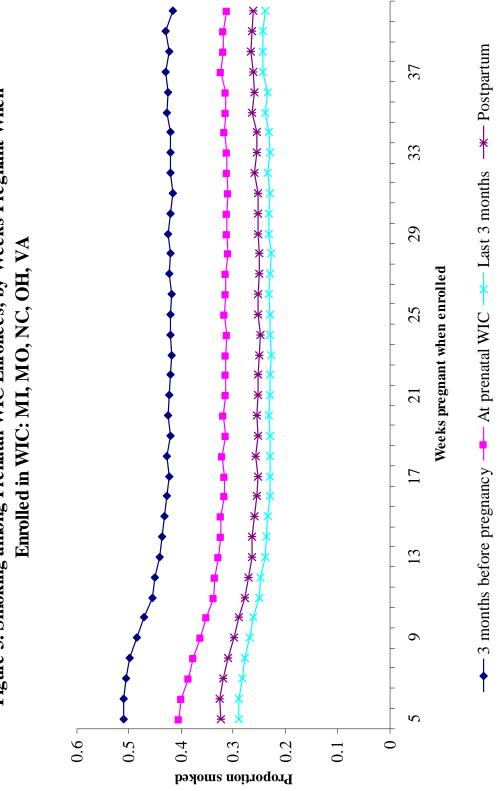


Figure 3. Smoking among Prenatal WIC Enrollees, by Weeks Pregnant When