

# Working Paper Series 218

# The Role of Interest Rates in the Brazilian Business Cycle

Nelson F. Souza-Sobrinho October, 2010

					<u>3C 00.038.166/0001-05</u>
Working Paper Series	Brasília	n. 218	Oct.	2010	p. 1-43

ISSN 1518-3548 CGC 00.038.166/0001-05

# Working Paper Series

Edited by Research Department (Depep) - E-mail: workingpaper@bcb.gov.br

Editor: Benjamin Miranda Tabak – E-mail: benjamin.tabak@bcb.gov.br Editorial Assistant: Jane Sofia Moita – E-mail: jane.sofia@bcb.gov.br Head of Research Department: Adriana Soares Sales – E-mail: adriana.sales@bcb.gov.br

The Banco Central do Brasil Working Papers are all evaluated in double blind referee process.

Reproduction is permitted only if source is stated as follows: Working Paper n. 218.

Authorized by Carlos Hamilton Vasconcelos Araújo, Deputy Governor for Economic Policy.

#### **General Control of Publications**

Banco Central do Brasil Secre/Surel/Cogiv SBS – Quadra 3 – Bloco B – Edifício-Sede – 1º andar Caixa Postal 8.670 70074-900 Brasília – DF – Brazil Phones: +55 (61) 3414-3710 and 3414-3565 Fax: +55 (61) 3414-3626 E-mail: editor@bcb.gov.br

The views expressed in this work are those of the authors and do not necessarily reflect those of the Banco Central or its members.

Although these Working Papers often represent preliminary work, citation of source is required when used or reproduced.

As opiniões expressas neste trabalho são exclusivamente do(s) autor(es) e não refletem, necessariamente, a visão do Banco Central do Brasil.

Ainda que este artigo represente trabalho preliminar, é requerida a citação da fonte, mesmo quando reproduzido parcialmente.

#### **Consumer Complaints and Public Enquiries Center**

Banco Central do Brasil Secre/Surel/Diate SBS – Quadra 3 – Bloco B – Edifício-Sede – 2º subsolo 70074-900 Brasília – DF – Brazil Fax: +55 (61) 3414-2553 Internet: http://www.bcb.gov.br/?english

# The Role of Interest Rates in the Brazilian Business Cycles

Nelson F. Souza-Sobrinho<sup>\*</sup>

The Working Papers should not be reported as representing the views of the Banco Central do Brasil. The views expressed in the papers are those of the author(s) and not necessarily reflect those of the Banco Central do Brasil.

#### Abstract

This paper offers additional insights on the relationship between interest rates and business cycles in Brazil. First, I document that Brazilian interest rates are very volatile, countercyclical and positively correlated with net exports, as observed in other emerging market economies. Next, I present a dynamic stochastic general equilibrium model in which firms face working capital constraints and labor supply is independent of consumption. This parsimonious model, appropriately calibrated to the Brazilian economy, predicts that interest rate shocks can explain about one third of output fluctuations and generates business cycle regularities consistent with the Brazilian data.

KEYWORDS: Interest Rates, Business Cycles, Country Risk, Brazil. JEL CLASSIFICATION: E32, F32, F41.

<sup>\*</sup>Banco Central do Brasil. Email: nelson.souza@bcb.gov.br. The first version of this paper was written in 2007 during my graduate studies at the University of California Los Angeles (UCLA). I acknowledge financial support from the Brazilian Ministry of Education/CAPES. I thank Lee Ohanian, Gary Hansen, Harold Cole, Antonio Bernardo and an anonymous referee for helpful comments.

# 1 Introduction

This paper analyzes the relationship between real interest rates and the empirical regularities of the Brazilian business cycles in recent years. A large literature has documented the business cycles properties of mature open economies and found that consumption is less volatile than output, trade balance is weakly counter-cyclical or pro-cyclical, and interest rates are pro-cyclical<sup>1</sup>.

The data for emerging market economies, however, show a different pattern: (i) consumption is more volatile than output, (ii) net exports are counter-cyclical and (iii) interest rates are very volatile, counter-cyclical, positively correlated with trade balance and lead the cycle<sup>2</sup>. Using quarterly data covering the period 1994:IV-2010:I, I also find similar empirical regularities for Brazil.

The next logical step would be to replicate such findings in a coherent quantitative model. Such an exercise is not only interesting by itself but also of central relevance for policy-makers and market participants. Because standard business cycle models of small open economies are unable to do the job, further modifications must be made in order to make sense of the empirical properties found in the data. I closely follow Neumeyer and Perri (2005), who use a similar model to study the Argentine case. The model departures from the standard business cycle literature in two important ways. First, it assumes that payments and receipts are not perfectly synchronized at the firm level, hence firms must borrow from credit markets to finance part of their working capital needs. Second, as in Greenwood et al. (1988), I assume that preferences are such that consumption and leisure are non-separable and labor supply is independent of consumption (GHH preferences).

The first assumption is equivalent to a cash-in-advance constraint but in the production side. The second assumption is now popular in small open economy models and has the purpose of making labor supply more responsive to wages. Both assumptions are crucial for generating counter-cyclical interest rates. In the model, firms must borrow to finance their working capital. Therefore, an increase in the interest rates raises the cost of working capital, reducing firms' net revenues and labor demand. The impact on equilibrium employment will depend on the nature of labor supply. GHH preferences imply that the marginal rate of substitution between consumption and leisure does not depend on consumption, which makes the labor supply a function of the real wage only. Hence, a fall in labor demand induced by higher interest rates unambiguously reduces equilibrium employment and aggregate output.

Additionally, the non-separability of GHH preferences implies that expected consump-

<sup>&</sup>lt;sup>1</sup>See Mendoza (1991), Backus et al. (1992), Correia et al. (1995) and Schmitt-Grohe and Uribe (2003). <sup>2</sup>See Neumeyer and Perri (2005) and Aguiar and Gopinath (2007).

tion growth depends not only on interest rates but also on future expected movements in equilibrium employment. Therefore, an interest rate shock affects consumption growth directly, as in the standard model, and also indirectly through the labor market channel. This is the key mechanism that makes consumption more responsive than output to changes in interest rates and hence more volatile than output over the business cycle.

The model in this paper departs from Neumeyer and Perri (2005) in two dimensions. First, Neumeyer and Perri assume that firms demand working capital in order to pay for the labor cost up front. In fact, they assume that firms must advance 100 percent of wages before production is sold. Here, I adopt a different route and simply assume that firms have to put aside a fraction of their production as working capital, without having to identify how they use working capital. This allows to calibrate the working capital parameter directly. Second, Neumeyer and Perri find that movements in country interest rates caused by endogenous shocks to the country risk premium are very important for explaining the Argentine's business cycles. In the Brazilian case, I find that the relevant changes in interest rates may be viewed as coming from exogenous shifts to the country risk premium, defined as the spread over the international risk-free rate. The model takes into account this important feature of the Brazilian data.

The model is calibrated to the Brazilian economy for the period 1994:IV-2010:I. When country interest rate shocks are the only source of disturbances, it can explain about a third of output fluctuations. Neumeyer and Perri also find that interest rate shocks can account for a large fraction of output fluctuations in Argentina (about 27 percent)<sup>3</sup>. Additionally, a parsimonious version of the model with country risk shocks alone is able to replicate most of the business cycle properties of the Brazilian economy in recent years.

Few papers have tried to understand the Brazilian business cycles through the lens of real business cycles (RBC) models. One exception is Kanczuk (2004), who analyzes the role of interest rates in a closed-economy environment. Using data for the 1980s and 1990s, he concludes that interest rates shocks in Brazil are mainly determined by domestic factors such as changes in the government fiscal policy. This was probably true until mid-1990s, a period of high inflation rates, small integration with the world economy, and no regard with fiscal discipline. However, as I argue in this paper, the responsiveness of the economy to exogenous interest rate shocks caused by shifts in foreign investors' risk aversion, contagion effects and political uncertainty, has changed after mid-1990s, with the improvements in domestic fundamentals.

This paper proceeds as follows. Section 2 summarizes the empirical regularities of business cycles in Brazil. Section 3 presents the model, discusses the market equilib-

<sup>&</sup>lt;sup>3</sup>In the Argentine case, Neumeyer and Perri consider interest rate shocks generated by shifts in the country risk that are related to domestic fundamentals, i.e., productivity growth.

rium and describes its dynamics. Section 4 presents the quantitative results. Section 5 concludes.

# 2 Brazilian Business Cycles: 1994-2010

I use quarterly data from 1994:IV to 2010:I, covering all years since the launching of the Real Plan stabilization program. A detailed explanation of the data-set used in this paper can be found in the Appendix. As described in Appendix A, the empirical measure of the real interest rate I use is defined as the three-month US treasury bill rate plus the appropriate Brazilian sovereign spread, both deflated by ex-post inflation. The spread is the premium of dollar-denominated Brazilian bonds over US treasury bonds of comparable duration.

The empirical regularities I find for the Brazilian data agree with most stylized facts for emerging economies discussed in Section 1. Panel (a) of Figure 1 shows the behavior of the Brazilian interest rate, the country risk premium, and the US interest rate, over the business cycles. The country interest rate is about four times more volatile than the US rate, and its fluctuations are mainly driven by fluctuations in the country spread. Panel (b) illustrates the negative relation between interest rate and domestic output. It also highlights (by shaded areas) the four main output downturns Brazil experienced in the last fifteen years: 1995, 1998-99, 2002-03 and 2008-09.

These four recessions were preceded by increase in the interest rate, without any significant change in domestic fundamentals. In fact, the 1995 recession is associated with the Mexican crisis that contaminated most emerging markets. At that time, the Brazilian monetary authority was forced to raise the domestic interest rate in order to stabilize the currency and avoid capital outflows. A similar situation occurred in 1998 due to the Russian crisis, which contributed to trigger the abandonment of the exchange rate peg in January 1999. The 2002-03 recession is related to the contagion from the Argentine crisis and to uncertainties surrounding the election of a left-wing president. Lastly, the 2008-09 recession was associated with the world financial crisis triggered by problems in the US sub-prime mortgage market. Despite the severity of this last crisis, the country risk premium did not increase as sharply as in the previous episodes, in part because some domestic fundamentals (e.g., large international reserves) started to play a key role as buffers against external shocks<sup>4</sup>.

Figure 2 illustrates the positive correlation between the interest rate and the trade balance, whereas Figure 3 depicts the cross-correlation between GDP and real interest

<sup>&</sup>lt;sup>4</sup>The severity of the last recession is also associated with other transmission channels such as private agents' expectations and the collapse of world trade and trade credit.

rate in Brazil and in a benchmark small open developed economy (Canada). The U-shape pattern suggests that interest rates lead the cycle in Brazil, a fact that Neumeyer and Perri (2005) also observe in Argentina and in other emerging market economies. The highest correlation coefficient between the interest rate and GDP occurs for the interest rate in t-2 and the GDP in t, indicating a two-quarter phase shift in the interest rate cycle. Canada, on the other hand, exhibits a completely different pattern. Table 1 compares Brazilian business cycles with those of Canada. Since there is no comparable series of hours worked I use information on employment for both countries. The Brazilian data agree with the stylized facts mentioned in Section 1: (i) consumption is more volatile than output, while in Canada it is less volatile; (ii) net exports and interest rate are counter-cyclical, while in Canada they are strongly pro-cyclical; and (iii) interest rate is very volatile compared to that of Canada.

Standard RBC models are unable to replicate the main empirical findings for the Brazilian economy. In the standard model, the relevant interest rate is the world rate, which is taken as given. Additionally, technology shocks are the main driving-force of economic fluctuations. Lastly, standard RBC models usually underestimate the relative (to output) volatility of consumption. The model I present in the next section is intended to overcome these limitations and to better replicate the empirical facts.

# 3 Model

This section describes a model economy in which the empirical regularities discussed above can be interpreted as the equilibrium of a small open economy subject to technology shocks, international interest rates shocks and country risk shocks. Time, indexed by t = 1, 2, ..., is discrete and a period is a calendar quarter. Figure 4 describes the time-line of events. In the beginning of each period, all shocks are revealed and decisions take place in three markets: credit markets, inputs markets and goods markets. At the end of the same period, credit and goods markets open again and all remaining transactions are concluded. Below I specify the behavior of firms and households along the time-line.

#### 3.1 Firms

Firms operate in perfectly competitive markets and use a standard Cobb-Douglas production function to transform capital and labor into an internationally tradable commodity:

$$Y_t = e^{z_t} K^{\alpha}_{ft} L^{1-\alpha}_{ft}, \quad 0 < \alpha < 1$$

where  $Y_t$  denotes output in period t,  $K_{ft}$  is the stock of capital,  $L_{ft}$  is the labor input and  $z_t$  is a random productivity shock which is assumed to follow a first-order Markov process. To capture the empirical evidence discussed in Section 2, I assume that firms face working capital constraints. In particular, I suppose that payments and receipts are not perfectly synchronized. In the beginning of each period, firms have to pay for labor services ( $w_t L_{ft}$ ) and capital services ( $r_t K_{ft}$ ) they rent. However, they only sell a fraction  $1 - \theta$  of their production<sup>5</sup>. Hence, they must borrow  $\theta Y_t$  from foreign lenders and/or domestic households at the interest rate  $R_{t-1}$  to pay for the input services. At the end of each period, they sell the remaining output  $\theta Y_t$  and pay  $\theta Y_t R_{t-1}$  for the working capital they borrowed. Therefore, firm profits in period t are:

$$\pi_{ft} = \max\left\{ [1 - \theta(R_{t-1} - 1)]Y_t - w_t L_{ft} - r_t K_{ft} \right\}$$

where  $\theta(R_{t-1}-1)$  is the net interest payment. Without working capital constraint,  $\theta = 0$ , the profit function reduces to the usual one.

#### 3.2 Households

The economy is populated by a mass one of infinitely lived households. To simplify, I abstract from population growth and technology progress and represent all variables in per capita terms. Each household has an endowment of time normalized to unity, which is allocated between leisure and market activities. The household maximizes its expected utility defined over random sequences of consumption  $C_t$  and leisure  $1 - L_t$ :

$$\max E_0 \sum_{t=0}^{\infty} \beta^t u(C_t, 1 - L_t), \ 0 < \beta < 1$$

where u(.,.) is an instantaneous GHH utility function:

$$u(C_t, 1 - L_t) = \frac{1}{1 - \sigma} \left( C_t - \psi L_t^{\nu} \right)^{1 - \sigma}, \quad \psi > 0, \nu > 1$$

GHH preferences have been used in many small open economy models, including Mendoza (1991), Correia et al. (1995) and Neumeyer and Perri (2005). Additionally, Kanczuk (2001) concludes that GHH preferences are crucial for generating the cyclical properties consistent with the Brazilian data. Households own an initial stock of capital  $K_0$ , which they rent to firms and may augment through investment, and an initial stock of non-contingent foreign bonds  $B_0$  that pay a stochastic gross interest rate  $R_t$ . In the beginning

<sup>&</sup>lt;sup>5</sup>We can interpret the unsold production as inventories or accounts receivable maturing at the end of the period.

of each period, households rent capital and labor to firms, lend working capital, and buy a fraction  $1 - \theta$  of the produced output. At the end of each period, households use their proceeds to pay for consumption, investment, transaction costs and to purchase (or sell) new debt. Their period budget constraint is given by:

$$C_t + I_t + B_t + \phi_B(B_t) \le w_t L_t + r_t K_t + R_{t-1} B_{t-1} \tag{1}$$

where  $I_t$  is investment in capital,  $B_t$  is the new debt purchased at t and maturing next period,  $B_{t-1}$  is the debt contracted in the previous period at the gross interest rate  $R_{t-1}$ ,  $w_t$  is the competitive wage rate and  $r_t$  is the competitive rental rate of capital. The term  $\phi_B(B_t)$  denotes the cost of adjusting bond holdings. Portfolio adjustment costs are commonly used in small open economy models to ensure that bond holdings are stationary<sup>6</sup>. As usual, I assume a quadratic adjustment cost for bond holdings:

$$\phi_B(B_t) = \frac{\phi_B}{2} Y_t \left(\frac{B_t}{Y_t} - \frac{\bar{B}}{\bar{Y}}\right)^2, \quad \phi_B > 0$$

where  $\frac{\bar{B}}{\bar{Y}}$  is the ratio of bond holdings to GDP in steady state. The resources used for investment add to the current stock of capital and covers adjustment costs:

$$I_t = K_{t+1} - (1 - \delta)K_t + \phi_K(K_t, K_{t+1}), \quad \phi_K > 0$$

where  $\delta$  is the depreciation rate and  $\phi_K$  is the capital adjustment cost parameter. This artifact is commonly used in the business cycle literature to dampen the excess volatility of investment generated by small open economy models. For simplicity, I assume that the capital adjustment cost is also quadratic:

$$\phi_K(K_t, K_{t+1}) = \frac{\phi_K}{2} \frac{(K_{t+1} - K_t)^2}{K_t}, \quad \phi_K > 0$$

Note that in steady state  $\phi_B(\bar{B}) = \phi_K(\bar{K}, \bar{K}) = 0$ . Hence, the adjustment costs do not affect the long-run properties of the model.

<sup>&</sup>lt;sup>6</sup>Schmitt-Grohe and Uribe (2003) study three different ways to make small open economy models stationary: endogenous discount factor, debt-elastic interest rate premium and convex portfolio adjustment costs. They find that the three models deliver identical business cycle dynamics, as measured by unconditional second moments and impulse response functions.

#### 3.3 Shock Processes

There are three potential sources of shocks in the model: productivity shocks, world interest rate shocks and country risk shocks. The productivity shock is a standard firstorder Markov process of the form:

$$z_t = \rho_z z_{t-1} + \varepsilon_{zt}, \quad \varepsilon_z \sim N(0, \sigma_{\varepsilon_z}^2), \rho_z \in [0, 1)$$
(2)

The gross real interest rate faced by domestic households and local firms is given by:

$$R_t = R_t^* D_t \tag{3}$$

where  $D_t$  is the spread (country risk premium) over the international risk-free interest rate  $R_t^*$ , which also follows a first-order autoregressive process:

$$\hat{R}_{t}^{*} = \rho_{R^{*}}\hat{R}_{t-1}^{*} + \varepsilon_{R^{*}t}, \quad \varepsilon_{R^{*}} \sim N(0, \sigma_{\varepsilon_{R^{*}}}^{2}), 0 < \rho_{R^{*}} < 1$$
(4)

where the hat denotes deviation from the trend.

The country spread is a measure of the default risk on payments to international lenders. To be consistent with the evidence of Section 2, I assume that fluctuations in the country spread are mostly driven by exogenous shocks, such as shocks to foreign investors' preferences for risk, contagion effects and political factors. For simplicity, I assume the following form for the exogenous country risk:

$$\hat{D}_t = \rho_D \hat{D}_{t-1} + \varepsilon_{Dt}, \quad \varepsilon_D \sim N(0, \sigma_{\varepsilon_D}^2), \rho_D \in [0, 1)$$
(5)

Regression results show that there is no significant positive correlation between the innovations to the US interest rate and those to the Brazilian country risk. In fact, in the data they display a unexpected negative but small correlation over the business cycle. Hence, I assume that  $\varepsilon_{R^*t}$  and  $\varepsilon_{Dt}$  are orthogonal. Several authors, including Edwards (1984), Min (1998) and Kamin and Kleist (1999) have also found that changes in the world interest rates have no significant impact on bond spreads of developing countries, even though such evidence still is a matter of debate in the literature.

Neumeyer and Perri (2005) argue that a simple way to justify the country risk premium is to assume that residents always pay their obligations in full but there is a positive probability that the local government will confiscate all the interest payments. Let  $p_t$ denote the probability of confiscation and let  $\tau_t$  be the confiscation rate, both following exogenous stochastic processes. If foreign lenders are risk-neutral, face a perfectly elastic supply of funds and always lend positive amounts to domestic residents, then the interest rate paid by domestic agents must satisfy  $R_t^* = (1 - p_t)R_t + p_t(1 - \tau_t)R_t$ , which implies that the country risk premium is given by:

$$D_t = \frac{1}{1 - p_t \tau_t}$$

In this simple risk-neutral environment, exogenous changes in the probability of confiscation and in the confiscation rate are the mains sources of fluctuations in the country risk. In a more realistic setup where foreign lenders are unable to completely diversify their portfolio, or are risk averse, shifts in the perception of risk would also increase the country spread.

### 3.4 Competitive Equilibrium

A competitive equilibrium for this economy is an allocation  $\{C_t, L_t, B_t, K_{t+1}\}_{t=0}^{\infty}$  for households, an allocation  $\{K_{ft}, L_{ft}\}_{t=0}^{\infty}$  for firms and a sequence of prices  $\{w_t, r_t, R_t\}_{t=0}^{\infty}$  such that given these prices (i) households maximize their lifetime flow of utility subject to (1) and to a non-Ponzi game condition, taking as given the initial values of capital  $K_0$  and debt  $B_0$ , (ii) firms maximize their profits and (iii) all markets clear:

Goods Market : 
$$TB_t = Y_t - C_t - I_t - \phi_B(B_t)$$
  
Capital Market :  $K_t = K_{ft}$   
Labor Market :  $L_t = L_{ft}$ 

where  $TB_t$  is the country's trade balance. The competitive equilibrium is characterized by the following dynamic system of equations:

$$C_t + I_t + B_t + \phi_B(B_t) = [1 - \theta(R_{t-1} - 1)]Y_t + R_{t-1}B_{t-1}$$
(6)

$$\psi \nu L_t^{\nu-1} = (1-\alpha)[1-\theta(R_{t-1}-1)]\frac{Y_t}{L_t} = w_t \tag{7}$$

$$\lambda_t \left[ 1 + \phi_B \left( \frac{B_t}{Y_t} - \frac{\bar{B}}{\bar{Y}} \right) \right] = E_t \beta \lambda_{t+1} R_t \tag{8}$$

$$\lambda_t \left[ 1 + \phi_K \left( \frac{K_{t+1}}{K_t} - 1 \right) \right] = E_t \beta \lambda_{t+1} R_{Kt+1} \tag{9}$$

where  $\lambda_t = (C_t - \psi L_t^{\nu})^{-\sigma}$  is the lagrange multiplier on the household's budget constraint (1) and  $R_{Kt+1} \equiv \alpha [1 - \theta (R_t - 1)] \frac{Y_{t+1}}{K_{t+1}} + 1 - \delta + \frac{\phi_K}{2} \left[ \left( \frac{K_{t+2}}{K_{t+1}} \right)^2 - 1 \right]$  is the expected return on capital taking into account the adjustment cost.

Equation (6) is the economy-wide resource constraint. The term in brackets comes from the working capital constraint in the firms' problem. When  $\theta > 0$ , there are less resources available for consumption and investment, hence the working capital constraint imposes a real loss on the economy. Equation (7) is the equilibrium condition in the labor market. Its left-hand side is the labor supply and its right-hand side is the labor demand. Note that a rise in the interest rate increases the effective labor cost and thus reduces firm's demand for labor. Since the income effect is null under GHH preferences, a reduction in the labor demand implies that both equilibrium employment and output fall unambiguously. This result is absent from standard preferences such as Cobb-Douglas in which the resulting equilibrium will depend on the size of the income and substitution effects. Finally, equations (8) and (9) are the accumulation equations for bond holdings and capital, respectively, augmented by the adjustment cost terms.

# 4 Results

#### 4.1 Calibration

The parameters  $\nu$  and  $\sigma$  are calibrated beforehand, without direct counterpart in the Brazilian data. I follow the literature and set  $\nu$  to 1.5 and  $\sigma$  to 2<sup>7</sup>. Since the choice of  $\nu$  may raise controversy, I perform sensitivity analysis to assess the impact of its choice. The discount factor  $\beta$  is chosen to match the average real interest rate of 2.3 per cent a quarter. The depreciation rate  $\delta$  is set to 0.025, which is a value widely used in the literature for both developed and developing countries. To calibrate the working capital parameter  $\theta$ , I use the following definition:

$$\theta = \frac{Working \ Capital}{PY}$$

The empirical counterpart of  $\theta$  is the amount of working capital needs relative to firm output. I use an unbalanced panel of 2158 non-financial Brazilian firms for the second half of the 1990s to calculate both variables. The amount of working capital needs is the difference between "working assets" (short-term plus medium-term assets) and "working liabilities" (short-term plus medium-term liabilities, excluding financial debt). The proxy for firm nominal output is total net revenues. The weighted (by firm assets) average of this

<sup>&</sup>lt;sup>7</sup>See Correia et al. (1995), Kanczuk (2001) and Neumeyer and Perri (2005).

working capital measure ranged between 0.32 and 0.39 during the sample period, with a time average of 0.35. This figure is larger than the available estimates of working capital needs in Brazil, based on both aggregate and firm-level data. For instance, the aggregate ratio of short-term loans by commercial banks to GDP averaged 0.10 during 1996-2010<sup>8</sup>. The problem with the aggregate proxy is that it is not stable overtime. In fact, given the Brazilian fast credit growth in recent years, the ratio doubled from 0.06 in 1996 to about 0.12 in 2010. As for the micro evidence, using similar computations and firm-level data from 1996 to 1999 Kanczuk (2004) finds a ratio of 0.11. There are two important differences between my estimates and Kanczuk's. First, Kanczuk only considers short-term assets and short-term liabilities, whereas due to data availability I had to include assets and liabilities with longer duration. Second, Kanczuk uses information only for companies listed at the Sao Paulo stock exchange (BOVESPA), which are larger and less credit-constrained than the firms in my sample. Therefore, I set  $\theta = 0.2$  as the benchmark value, which is in the middle range of the available estimates. I also provide sensitivity analysis to evaluate the impact of this choice on the quantitative results<sup>9</sup>.

The parameter  $\alpha$  is chosen to match the following steady state relation:

Capital Share = 
$$\alpha [1 - \theta(\bar{R} - 1)]$$

Since there are no reliable estimates for quarterly hours worked in Brazil over the sample period, I use micro data to calibrate  $\bar{L}$ . The average weekly hours per worker based on the National Household Survey (PNAD) for the years 1995-2008 was about 1/3 of the total time available, which implies a value of 2.90 for  $\psi$ . The steady state asset holdings of households are calibrated to match the actual net foreign debt, whose average was -65 percent of GDP during 1994-2010. The capital adjustment cost parameter  $\phi_K$  is calibrated so that the relative simulated volatility of investment matches the actual relative volatility when either the US interest rate or the country risk premium shock or both plus the TFP shock are turned on<sup>10</sup>. The bond holdings adjustment cost parameter  $\phi_B$  is set to the minimum value that guarantees a stationary level of foreign debt in equilibrium.

<sup>&</sup>lt;sup>8</sup>There are two credit market segments in Brazil. The first is the market of short-term (or freely allocated) loans by commercial banks to finance firm working capital and household consumption. The second is the market of long-term loans, dominated by the Brazilian Development Bank (BNDES), which is basically the most important domestic source of funds for long-term projects.

<sup>&</sup>lt;sup>9</sup>One might argue that even if the true working capital needs are known there still remains the question of whether shocks to interest rates are indeed transmitted to working capital finance. The evidence (not shown here) clearly suggest that the policy interest rate Selic reacts to interest rate shocks and that domestic borrowing and lending rates react to changes in the Selic rate.

<sup>&</sup>lt;sup>10</sup>The relative volatility of investment in the model with these shocks is the average across 10000 simulations, each with 62 observations as in the data.

The parameters of the shock processes are calibrated as follows. For the technology process (2), I assume that is  $\rho_z$  0.95 and  $\sigma_{\varepsilon}$  is such that the simulated volatility of GDP matches the actual volatility when the three shocks are turned on. The parameters of the international interest rate (4) and the country risk (5) are obtained by simple OLS regressions. Table 2 summarizes the baseline parameter values.

#### 4.2 Impulse Responses

This section shows the responses of the main macroeconomic variables to shocks in aggregate productivity, US interest rate and the country risk, considering a capital adjustment cost parameter of 78. Figure 5 shows the impulse responses to a 1 percent decrease in technology (Panel a), a 1 percentage point (p.p.) increase in the US interest rate (Panel b) and a 1p.p. increase in the country risk premium (Panel c). As expected, the reaction of the economy to a technology shock resembles the response of a standard RBC model. In particular, given the capital adjustment cost parameter, consumption and investment respond less than output and trade balance is pro-cyclical, which is at odds with the data.

On the other hand, shocks to the US rate and to country risk have substantially different effects through the interest rate channel. First, notice that labor and output respond with a lag because the interest rate is a pre-determined variable. On the other hand, the economy experiences an export boom on impact, as well as a relatively large drop in consumption and investment, which are larger than that of output a quarter later. Therefore, when the interest rate channel is operative the model is able to generate counter-cyclical trade balance and consumption responses that are more volatile than those of output. Notice that labor is as volatile as output in Panel b and more volatile than output in Panel c. To better understand why labor and consumption are more sensitive than output to interest rate shocks, consider the log-linearized version of (7) and (8) around their steady states (assuming no technology shock):

$$\hat{l}_t = \frac{\alpha \hat{k}_t - \varphi \hat{R}_{t-1}}{1/\epsilon_s - 1/\epsilon_d} \tag{10}$$

$$E_t(\hat{c}_{t+1} - \hat{c}_t) = E_t \left[ \frac{1}{\sigma} \left( 1 - \frac{\bar{\varpi}}{\nu} \right) \hat{R}_t + \bar{\varpi} \left( \hat{l}_{t+1} - \hat{l}_t \right) \right]$$
(11)

where  $\bar{\varpi} \equiv \bar{w}\bar{L}/\bar{C}$  and  $\varphi \equiv (1-\alpha)\theta\bar{R}\bar{Y}/\bar{w}\bar{L}$  are steady state constants,  $\epsilon_d = -1/\alpha$  is the wage elasticity of labor demand and  $\epsilon_s = -1/(1-\nu)$  is the wage elasticity of labor supply. Because the change in the capital stock induced by interest rate shocks is relatively small, expression (10) shows that the impact of interest rate shocks on labor mainly depends on the elasticities and on the size of the working capital constraint. Larger values of  $\epsilon_s$  and  $\theta$  imply stronger impact on employment and hence on output. The calibrated parameters of Table 4 imply that  $\epsilon_d = -2.5$ ,  $\epsilon_s = 2$  and  $\varphi = .21$ . Therefore, an 1p.p. increase in the country risk reduces hours by about 0.23p.p. and output by about  $(1 - \alpha)0.23$ p.p. (see Panel c).

According to (11), the increase in the interest rate has two reinforcing effects on consumption growth. One direct effect that is proportional to the inter-temporal elasticity of substitution  $1/\sigma$  and one indirect effect that is proportional to employment growth, weighted by the wage bill to consumption ratio. The calibrated parameters of Table 2 imply that an 1p.p. increase in the country risk reduces consumption growth by 0.3p.p. through the direct effect and by 0.7p.p. through the indirect effect (see Panel c). Therefore, the labor market channel exacerbates the response of consumption and makes it more volatile than output.

#### 4.3 Business Cycle Statistics

In this section, I assess the model's ability to reproduce the second moments of the actual Brazilian business cycles. Table 3 compares the simulated standard deviations with the actual ones. The simulated statistics are the averages of 10000 simulations with 62 periods each, the same length of the data sample. I consider 6 different models: model 1 (only US rate shocks), model 2 (US rate and TFP shocks), model 3 (country risk shocks), model 4 (country risk and TFP shocks), model 5 (US rate and country risk shocks), and model 6 (all three shocks). As in Neumeyer and Perri (2005), I generate the innovations to the world interest rate and to the country risk premium using equations (4) and (5) and the actual HP-filtered data so that these series in the model mimic their counterpart in the data. Productivity shocks are randomly generated by equation (2), and their standard deviation are set so that the standard deviation of output in the models 2, 4 and 6 exactly matches the actual volatility of GDP.

The model with only US rate shocks (model 1) is able to generate 28 percent of the actual volatility of GDP and only 42 percent of the interest rate volatility. The model overestimates the volatilities of labor and of aggregate demand components. Once I turn on the TFP shocks (model 2), the relative volatilities become more aligned with those in the data, especially the volatility of labor. The model with only country risk shock (model 3) explains a third of the actual volatility of GDP, and when augmented by TFP shocks (model 4), it does a better job of explaining the relative volatilities, even tough it still overestimates that of trade balance. Notice that by construction models 3 and 4 slightly overestimate the volatility of the interest rate because it ignores the small negative covariance between US rate shocks and country risk shocks. When both US rate

and country risk shocks are turned on (model 5), the model still explains a third of the output volatility, as in the country risk shock model (model 3). This result suggests that innovations to the country risk premium are more important to explain business cycle volatility than shocks to the world interest rate. Finally, the last line of Table 3 suggests that the model considering all shocks (model 6) still overestimates the relative volatilities of consumption and trade balance.

Table 4 presents the cross-correlations with output for the six models. Although the signs of the correlation in most models are about right, the models tend to overestimate the correlations of output with interest rate and with labor, and underestimate the correlations of output with consumption and with investment. Notice that TFP shocks tend to reverse the sign of the correlations between output and trade balance, even though their magnitudes are small. In fact, Figure 5 showed that TFP shocks tend to generate pro-cyclical trade balance thus dampening the counter-cyclical behavior produced by interest rate shocks.

Table 5 reports the cross-correlations with the country interest rate. All models generate correlations with the expected sign but they tend to overestimate their absolute values. Figure 6 complements the information of tables 4 and 5. It depicts the cross-correlations between output and interest rate for 5 lags and leads in the model that combines TFP shocks and country risk shocks (model 4) and the model with all shocks (model 6). Notice that in the data the interest rate leads the cycle by two quarters, whereas in the models it leads the cycle by one quarter because by construction interest rate shocks take only one quarter to affect output in the model.

To conclude this section, it is fair to say that the simple modified RBC model developed in this paper, especially in its version with country risk shocks, is able to replicate quite well the main business cycles properties of the Brazilian economy. As a matter of fact, the correlation between the actual and simulated GDP is the highest in the model with only country risk shocks (model 3), reaching 0.40. Figure 7 plots the actual GDP and the simulated GDP using model 3. The simulated series depicts cyclical fluctuations that are qualitatively similar to those of the actual series. As expected, the simulated GDP displays smaller deviations from trend than the actual one, especially in the last recession. As I mentioned in Section 1, this last output downturn was reinforced by other transmission channels that are not considered by the model.

Overall, the model generates volatile and counter-cyclical interest rates, consumption more volatile than output, counter-cyclical trade balance, the right sign for the crosscorrelations of output and of interest rates with key macroeconomic indicators, and the right correlation structure between interest rate and GDP. These results are very encouraging compared to the counterfactual predictions of a standard RBC model.

#### 4.4 Sensitivity Analysis

Two crucial parameters for the previous results are the wage elasticity of labor supply  $\epsilon_s = -1/(1 - \nu)$  and the working capital requirement  $\theta$ . In this section, I perform sensitivity analysis to assess the quantitative implications of these parameter choices. Table 6 reports two key statistics – the volatility of output in the model relative to the actual volatility, and the correlation between the interest rate and output – for several parameter values. To perform this exercise, I use the parsimonious model with only country risk shocks (model 3).

The first experiment considers a low labor exponent ( $\nu = 1.1$ ), which implies a labor supply elasticity of 10. The second experiment is the baseline model, with a labor supply elasticity of 2. The last exercise considers ( $\nu = 3$ ), which implies a labor supply elasticity of only 0.5. For a given working capital parameter, as the labor exponent increases (or as the labor supply elasticity decreases), the response of labor to interest rate shocks decreases, and so does the predicted volatility of output and the absolute value of the correlation between output and interest rate (see equation (10) again). On the other hand, for a given labor supply elasticity, the higher the working capital requirement the higher is the explained volatility of output and the larger is the correlation between output and interest rate. Note that when  $\theta = 0$ , model 3 collapses to the standard RBC model, which has little hope of explaining the Brazilian Data. However, if we consider a low but positive value for the working capital parameter such as the one calibrated by Kanczuk (2004), the model with baseline elasticity is still able to explain about a quarter of the GDP volatility. Finally, the model with the two baseline parameter values not only delivers counter-cyclical interest rates but also explains about a third of the output fluctuations, as mentioned before.

The previous experiments provide two important insights regarding the interaction between labor supply elasticity and working capital constraint. First, the model requires relatively high labor supply elasticity and positive working capital requirement in order to be consistent with the data. Second, as long as firms face some working capital constraint, model 3 still successfully explains a large fraction of output fluctuations.

# 5 Concluding Remarks

Fluctuations in the interest rates driven by changes in the country risk premium played an important role in the Brazilian business cycles in the last fifteen years. Interest rate spikes were associated with output downturns and export booms. The main goal of this paper was to find out how much of the output volatility in Brazil can be explained by interest rates fluctuations alone. To achieve this goal, I followed Neumeyer and Perri (2005) and developed a model with equilibrium prices and allocations that allows interest rates to have an effect on business cycles. In this model, the interest rate is determined by the international interest rate plus a country risk premium. The model is calibrated such that the relevant parameter values match key empirical moments of the Brazilian economy.

The numerical experiments suggest that we can interpret the Brazilian business cycle properties in recent years as the equilibrium of a model in which payments and receipts of firms are not synchronized and in which labor supply is not significantly affected by income. Given the calibrated parameters, fluctuations in the country risk are able to account for a third of output fluctuations.

The main results suggest that developing countries should design and implement reforms that reduce their default risk and hence their inherent volatility. In fact, the combination of fiscal discipline, inflation under control, floating exchange rate regimes and accumulation of international reserves both in Brazil and in other emerging market economies have helped to achieve stable and historically low country risk premia in recent years. The low response of the Brazilian risk premium during the 2008-09 world financial crisis corroborates the increasing importance of those fundamentals. Further improvements in domestic fundamentals, together with a favorable external position, are likely to dampen even more the negative effects of external shocks on emerging market economies.

The simple model developed in this paper ignores potentially important fundamentals and transmission channels, especially the exchange rate. We observe in the data that shocks to the country risk premium are associated with depreciation of the real exchange rate, as predicted by standard uncovered interest rate parity conditions. In turn, exchange rate depreciations tend to lower investment spending because domestic firms depend on the imports of machinery, equipment and technology from abroad. Including the exchange rate and other relevant transmission mechanisms in the model is left for future research.

# A Appendix: Data Description

This appendix describes in detail the data used in Section 1 and in the calibration. Brazilian Data:

- *GDP*, *Consumption*, *and Investment*: quarterly real indexes, seasonally adjusted, from the Brazilian Institute of Geography and Statistics (IBGE).
- *Trade Balance/GDP*: ratio of nominal net exports to nominal GDP, from the quarterly National Accounts of IBGE.
- *Country Risk*: measured by the EMBI Brazil calculated by JP Morgan, and deflated by inflation as explained above.
- Interest Rate: US rate times the country risk, according to equation (3). The US rate is measured by the nominal interest rate on the 3-month treasury bills, from the Fed Saint Louis (Fred®Database), deflated by ex-post inflation. The latter is the average of the GDP deflator inflation in the current period and in the three preceding periods. The GDP deflator is taken from the Bureau of Economic Analysis (BEA).
- *Labor*: quarterly average of the index of employed people in urban areas, from the Monthly Employment Survey (PME) of IBGE.
- *Short-term Loans*: freely allocated loans of the banking system to non-financial firms, contracted at the market interest rates, from Central Bank of Brazil.

## Canadian Data:

- *National Accounts*: quarterly series in current and base-year Canadian Dollars, from OECD. Trade balance-to-GDP ratio is constructed as explained above.
- *Interest Rate*: nominal interest rate on the 3-month Canadian Treasury Bills, from Bank of Canada, deflated by the Canadian GDP deflator inflation.
- Labor: quarterly average of the employment index, from OECD.

# References

- AGUIAR, M. AND G. GOPINATH (2007): "Emerging Market Business Cycles: The Cycle is the Trend," *Journal of Political Economy*, 115(1).
- BACKUS, D., P. KEHOE, AND F. KYDLAND (1992): "International Real Business Cycles," *The Journal of Political Economy*, 100(4), 745–775.
- CORREIA, I., J.NEVES, AND S. REBELO (1995): "Business Cycle in a Small Open Economy," *European Economic Review*, 39, 1089–1113.
- EDWARDS, S. (1984): "LDC Foreign Borrowing and Default Risk: An Empirical Investigation, 1976-80," *The American Economic Review*, 74(4), 726–734.
- GREENWOOD, J., Z. HERCOWITZ, AND G. HUFFMAN (1988): "Investment, Capacity Utilization and the Real Business Cycle," *The American Economic Review*, 78(3), 402–417.
- KAMIN, S. AND K. V. KLEIST (1999): "The Evolution and Determinants of Emerging Market Credit Spreads in the 1990s," BIS Working Paper, 68.
- KANCZUK, F. (2001): "Business Cycle in a Small Open Brazilian Economy," *Economia* Aplicada, 5(3), 455–471.

- MENDOZA, E. (1991): "Real Business Cycles in a Small Open Economy," *The American Economic Review*, 81(4), 797–818.
- MIN, H. (1998): "Determinants of Emerging Market Bond Spreads: Do Economic Fundamentals Matter?" The World Bank Working Paper, 1899.
- NEUMEYER, P. AND F. PERRI (2005): "Business Cycles in Emerging Economies: The Role of Interest Rates," *Journal of Monetary Economics*, 52, 345–380.
- SCHMITT-GROHE, S. AND M. URIBE (2003): "Closing Small Open Economy Models," Journal of International Economics, 61, 163–185.

<sup>—— (2004): &</sup>quot;Real Interest Rates and Brazilian Business Cycles," *Review of Economics Dynamics*, 7, 436–455.

Variable	Brazil			Canada				
	$\%\sigma(X)$	$\sigma(X)/\sigma(Y)$	$\rho(X, Y)$	$\rho(X, R)$	$\%\sigma(X)$	$\sigma(X)/\sigma(Y)$	$\rho(X, Y)$	$\rho(X, R)$
Output (Y)	1.53	1.00	1.00	-0.13	1.15	1.00	1.00	0.53
Consumption	1.88	1.33	0.68	-0.10	0.79	0.69	0.75	0.32
Investment	5.64	3.68	0.87	-0.07	3.83	3.32	0.68	0.24
Employment	0.98	0.64	0.39	-0.27	0.66	0.58	0.74	0.40
Trade Balance/GDP	1.02	0.66	-0.03	0.17	1.08	0.94	0.44	0.04
Interest Rate	2.44	1.59	-0.13	1.00	0.90	0.78	0.53	1.00

Table 1: Brazilian and Canadian Business Cycle Statistics, 1994:IV-2010:I

Table 2: Baseline Parameter Values

Parameter	Symbol	Value	Parameter	Symbol	Vale
Preferences:			Adj. Cost Parameter:		
Discount factor	$\beta$	0.98	Capital adjustment cost	$\phi_K$	varies
Risk aversion	$\sigma$	2.00	Bond adjustment cost	$\phi_B$	$10^{-5}$
Labor weight	$\psi$	2.90	Shock Processes:		
Labor exponent	$\nu$	1.50	Persistence of US rate	$ ho_{R^*}$	0.93
			Persistence of country risk	$ ho_D$	0.72
Technology:			Persistence of productivity shock	$\rho_z$	0.95
Capital share	$\alpha$	0.40	Std. dev. of US rate innovation	$\sigma_{\varepsilon_{R^*}}$	0.0038
Depreciation rate	δ	0.025	Std. dev. of country risk shock	$\sigma_{\varepsilon_D}$	0.0180
Working capital requirement	θ	0.20	Std. dev. of technology shock	$\sigma_{\varepsilon_z}$	varies

Data and Models		$\sigma(X)/\sigma(GDP)$				
	$\sigma(GDP)$	$\sigma(R)$	С	Inv	Labor	$\mathrm{TB}/\mathrm{GDP}$
Brazilian Data	1.53	2.44	1.33	3.68	0.64	0.66
No Country Risk						
1. US rate shocks	0.44	1.03	7.01	12.86	0.86	7.93
2. US rate and TFP shocks	1.53	1.03	2.16	3.68	0.68	2.30
Country Risk						
3. Country risk shocks	0.49	2.59	5.33	11.64	1.33	6.08
4. Country risk and TFP shocks	1.53	2.59	1.84	3.68	0.76	1.93
Country Risk and US Rate						
5. Country risk and US rate shocks	0.51	2.44	6.13	10.84	1.25	6.78
6. Country risk, US rate and TFP shocks	1.53	2.44	2.22	3.68	0.76	2.31

Table 3: Actual and Simulated Volatilities

The model statistics are averages of 10000 simulations with 62 periods each.

The capital adjustment cost parameter is set to 74 (models 1, 2), 60 (models 3, 4) and 78 (models 5, 6).

	R	С	Inv	Labor	TB/GDP
Brazilian Data	-0.13	0.68	0.87	0.39	-0.03
No Country Risk					
1. US rate shocks	-0.20	0.23	0.27	0.94	-0.13
2. US rate and TFP shocks	-0.06	0.38	0.15	0.99	0.08
Country Risk					
3. Country risk shocks	-0.44	0.57	0.47	0.95	-0.42
4. Country risk and TFP shocks	-0.14	0.54	0.24	0.95	0.00
Country Risk and US Rate					
5. Country risk and US rate shocks	-0.48	0.31	0.27	0.96	-0.16
6. Country risk, US rate and TFP shocks	-0.17	0.41	0.17	0.96	0.06

Table 4: Correlations with GDP

The model statistics are averages of 10000 simulations with 62 periods each.

The capital adjustment cost parameter is set to 74 (models 1, 2), 60 (models 3, 4) and 78 (models 5, 6).

	Y	С	Inv	Labor	TB/GDP
Brazilian Data	-0.13	-0.10	-0.08	-0.27	0.17
No Country Risk					
1. US rate shocks	-0.20	-1.00	-1.00	-0.50	1.00
2. US rate and TFP shocks	-0.06	-0.93	-0.99	-0.18	0.99
Country Risk					
3. Country risk shocks	-0.44	-0.99	-1.00	-0.61	1.00
4. Country risk and TFP shocks	-0.14	-0.89	-0.99	-0.34	0.99
Country Risk and US Rate					
5. Country risk and US rate shocks	-0.48	-0.78	-0.77	-0.61	0.73
6. Country risk, US rate and TFP shocks	-0.17	-0.73	-0.77	-0.34	0.72

Table 5: Correlations with R

The model statistics are averages of 10000 simulations with 62 periods each.

The capital adjustment cost parameter is set to  $74 \pmod{1}{2}$ ,  $60 \pmod{3}{4}$  and  $78 \pmod{5}{6}$ .

Table 6: Se	ensitivity A	Analysis f	or the Cou	untry Risk	Model (	Model 3	)

			Prefer	ences		
Working Capital	$\nu =$	1.1	$\nu = 1.5(b$	aseline)	$\nu = 3.0$	
	$\frac{\sigma_{Y_{model}}}{\sigma_{Y_{data}}}$	$\rho(Y,R)$	$\frac{\sigma_{Y_{model}}}{\sigma_{Y_{data}}}$	$\rho(Y,R)$	$\frac{\sigma_{Y_{model}}}{\sigma_{Y_{data}}}$	$\rho(Y,R)$
$\theta = 0$	0.24	0.16	0.18	0.15	0.13	0.14
$\theta=0.11$ (Kanczuk, 2004)	0.36	-0.35	0.24	-0.27	0.15	-0.10
$\theta = 0.20$ (baseline)	0.52	-0.50	0.32	-0.44	0.17	-0.25
$\theta = 0.35$ (firm panel data)	0.81	-0.60	0.47	-0.56	0.22	-0.40
$\theta = 1.00$	2.11	-0.68	1.20	-0.67	0.48	-0.61

The capital adjustment cost parameter is set to 60 in all experiments.

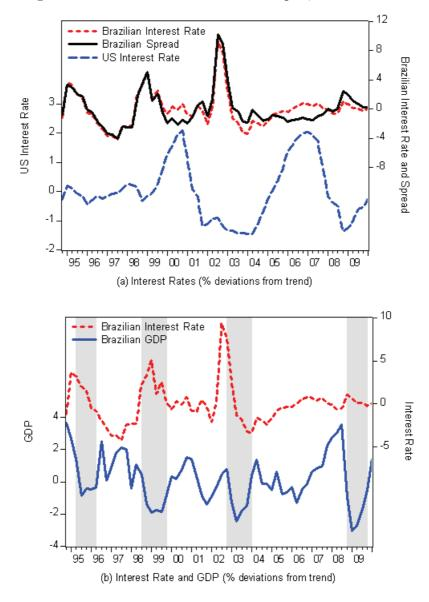


Figure 1: Real Interest Rates and Output, 1994:IV-2010:I

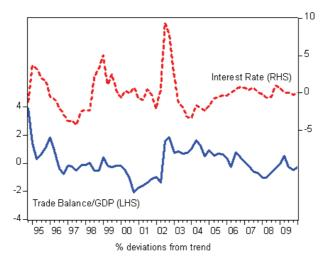
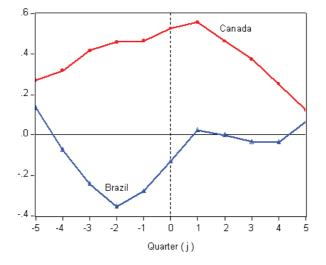


Figure 2: Real Interest Rate and Trade Balance, 1994:IV-2010:I

Figure 3: Correlation between R(t+j) and GDP(t), Brazil & Canada






Figure 4: Timing of Decisions

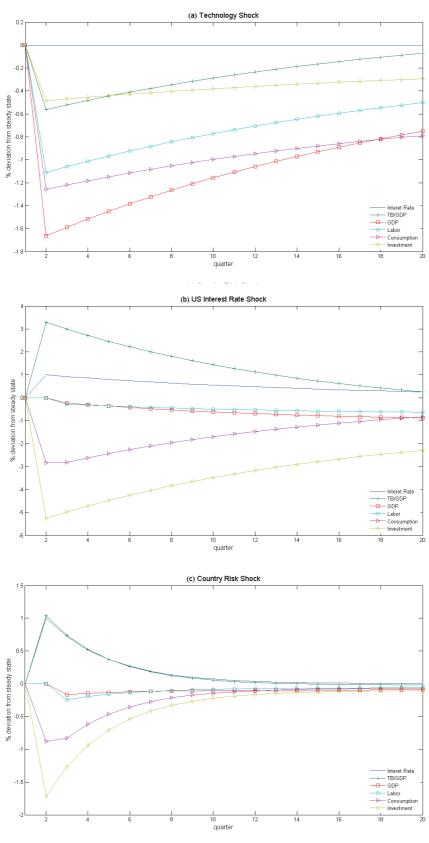


Figure 5: Impulse Responses

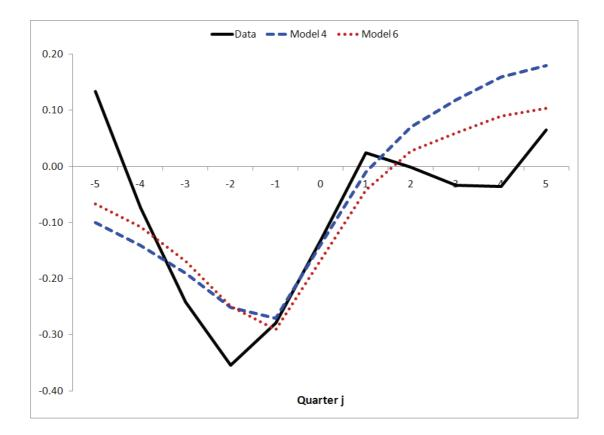


Figure 6: Correlation between  $R(t\!+\!j)$  and GDP(t)

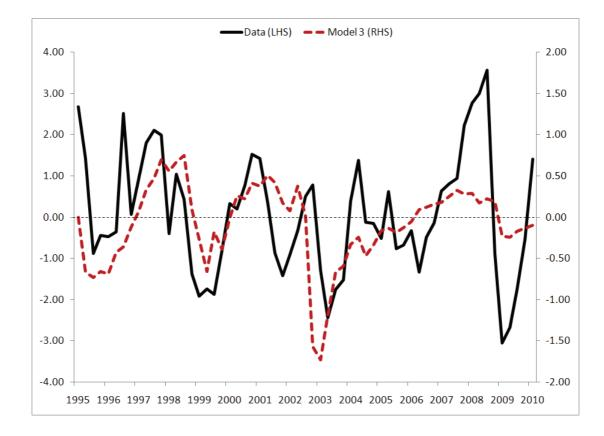


Figure 7: Actual GDP and GDP Simulated by Model 3 (% deviation from trend)

# **Banco Central do Brasil**

## Trabalhos para Discussão

Os Trabalhos para Discussão podem ser acessados na internet, no formato PDF, no endereço: http://www.bc.gov.br

## **Working Paper Series**

Working Papers in PDF format can be downloaded from: http://www.bc.gov.br

1	<b>Implementing Inflation Targeting in Brazil</b> Joel Bogdanski, Alexandre Antonio Tombini and Sérgio Ribeiro da Costa Werlang	Jul/2000
2	Política Monetária e Supervisão do Sistema Financeiro Nacional no Banco Central do Brasil Eduardo Lundberg	Jul/2000
	<b>Monetary Policy and Banking Supervision Functions on the Central Bank</b> <i>Eduardo Lundberg</i>	Jul/2000
3	<b>Private Sector Participation: a Theoretical Justification of the Brazilian</b> <b>Position</b> Sérgio Ribeiro da Costa Werlang	Jul/2000
4	<b>An Information Theory Approach to the Aggregation of Log-Linear</b> <b>Models</b> <i>Pedro H. Albuquerque</i>	Jul/2000
5	<b>The Pass-Through from Depreciation to Inflation: a Panel Study</b> Ilan Goldfajn and Sérgio Ribeiro da Costa Werlang	Jul/2000
6	<b>Optimal Interest Rate Rules in Inflation Targeting Frameworks</b> José Alvaro Rodrigues Neto, Fabio Araújo and Marta Baltar J. Moreira	Jul/2000
7	<b>Leading Indicators of Inflation for Brazil</b> Marcelle Chauvet	Sep/2000
8	<b>The Correlation Matrix of the Brazilian Central Bank's Standard Model</b> <b>for Interest Rate Market Risk</b> <i>José Alvaro Rodrigues Neto</i>	Sep/2000
9	<b>Estimating Exchange Market Pressure and Intervention Activity</b> <i>Emanuel-Werner Kohlscheen</i>	Nov/2000
10	Análise do Financiamento Externo a uma Pequena Economia Aplicação da Teoria do Prêmio Monetário ao Caso Brasileiro: 1991–1998 Carlos Hamilton Vasconcelos Araújo e Renato Galvão Flôres Júnior	Mar/2001
11	<b>A Note on the Efficient Estimation of Inflation in Brazil</b> Michael F. Bryan and Stephen G. Cecchetti	Mar/2001
12	A Test of Competition in Brazilian Banking Márcio I. Nakane	Mar/2001

13	Modelos de Previsão de Insolvência Bancária no Brasil Marcio Magalhães Janot	Mar/2001
14	<b>Evaluating Core Inflation Measures for Brazil</b> Francisco Marcos Rodrigues Figueiredo	Mar/2001
15	Is It Worth Tracking Dollar/Real Implied Volatility? Sandro Canesso de Andrade and Benjamin Miranda Tabak	Mar/2001
16	Avaliação das Projeções do Modelo Estrutural do Banco Central do Brasil para a Taxa de Variação do IPCA Sergio Afonso Lago Alves	Mar/2001
	<b>Evaluation of the Central Bank of Brazil Structural Model's Inflation Forecasts in an Inflation Targeting Framework</b> <i>Sergio Afonso Lago Alves</i>	Jul/2001
17	<b>Estimando o Produto Potencial Brasileiro: uma Abordagem de Função de Produção</b> <i>Tito Nícias Teixeira da Silva Filho</i>	Abr/2001
	<b>Estimating Brazilian Potential Output: a Production Function Approach</b> <i>Tito Nícias Teixeira da Silva Filho</i>	Aug/2002
18	<b>A Simple Model for Inflation Targeting in Brazil</b> Paulo Springer de Freitas and Marcelo Kfoury Muinhos	Apr/2001
19	<b>Uncovered Interest Parity with Fundamentals: a Brazilian Exchange Rate Forecast Model</b> <i>Marcelo Kfoury Muinhos, Paulo Springer de Freitas and Fabio Araújo</i>	May/2001
20	<b>Credit Channel without the LM Curve</b> Victorio Y. T. Chu and Márcio I. Nakane	May/2001
21	<b>Os Impactos Econômicos da CPMF: Teoria e Evidência</b> <i>Pedro H. Albuquerque</i>	Jun/2001
22	<b>Decentralized Portfolio Management</b> Paulo Coutinho and Benjamin Miranda Tabak	Jun/2001
23	<b>Os Efeitos da CPMF sobre a Intermediação Financeira</b> Sérgio Mikio Koyama e Márcio I. Nakane	Jul/2001
24	Inflation Targeting in Brazil: Shocks, Backward-Looking Prices, and IMF Conditionality Joel Bogdanski, Paulo Springer de Freitas, Ilan Goldfajn and Alexandre Antonio Tombini	Aug/2001
25	Inflation Targeting in Brazil: Reviewing Two Years of Monetary Policy 1999/00 Pedro Fachada	Aug/2001
26	Inflation Targeting in an Open Financially Integrated Emerging Economy: the Case of Brazil Marcelo Kfoury Muinhos	Aug/2001
27	<b>Complementaridade e Fungibilidade dos Fluxos de Capitais Internacionais</b> <i>Carlos Hamilton Vasconcelos Araújo e Renato Galvão Flôres Júnior</i>	Set/2001

28	<b>Regras Monetárias e Dinâmica Macroeconômica no Brasil: uma Abordagem de Expectativas Racionais</b> <i>Marco Antonio Bonomo e Ricardo D. Brito</i>	Nov/2001
29	<b>Using a Money Demand Model to Evaluate Monetary Policies in Brazil</b> <i>Pedro H. Albuquerque and Solange Gouvêa</i>	Nov/2001
30	<b>Testing the Expectations Hypothesis in the Brazilian Term Structure of</b> <b>Interest Rates</b> <i>Benjamin Miranda Tabak and Sandro Canesso de Andrade</i>	Nov/2001
31	Algumas Considerações sobre a Sazonalidade no IPCA Francisco Marcos R. Figueiredo e Roberta Blass Staub	Nov/2001
32	<b>Crises Cambiais e Ataques Especulativos no Brasil</b> <i>Mauro Costa Miranda</i>	Nov/2001
33	Monetary Policy and Inflation in Brazil (1975-2000): a VAR Estimation André Minella	Nov/2001
34	<b>Constrained Discretion and Collective Action Problems: Reflections on the Resolution of International Financial Crises</b> Arminio Fraga and Daniel Luiz Gleizer	Nov/2001
35	<b>Uma Definição Operacional de Estabilidade de Preços</b> <i>Tito Nícias Teixeira da Silva Filho</i>	Dez/2001
36	<b>Can Emerging Markets Float? Should They Inflation Target?</b> <i>Barry Eichengreen</i>	Feb/2002
37	Monetary Policy in Brazil: Remarks on the Inflation Targeting Regime, Public Debt Management and Open Market Operations Luiz Fernando Figueiredo, Pedro Fachada and Sérgio Goldenstein	Mar/2002
38	Volatilidade Implícita e Antecipação de Eventos de <i>Stress</i> : um Teste para o Mercado Brasileiro <i>Frederico Pechir Gomes</i>	Mar/2002
39	<b>Opções sobre Dólar Comercial e Expectativas a Respeito do Comportamento da Taxa de Câmbio</b> <i>Paulo Castor de Castro</i>	Mar/2002
40	<b>Speculative Attacks on Debts, Dollarization and Optimum Currency</b> <b>Areas</b> <i>Aloisio Araujo and Márcia Leon</i>	Apr/2002
41	<b>Mudanças de Regime no Câmbio Brasileiro</b> Carlos Hamilton V. Araújo e Getúlio B. da Silveira Filho	Jun/2002
42	Modelo Estrutural com Setor Externo: Endogenização do Prêmio de Risco e do Câmbio Marcelo Kfoury Muinhos, Sérgio Afonso Lago Alves e Gil Riella	Jun/2002
43	<b>The Effects of the Brazilian ADRs Program on Domestic Market</b> <b>Efficiency</b> <i>Benjamin Miranda Tabak and Eduardo José Araújo Lima</i>	Jun/2002

44	<b>Estrutura Competitiva, Produtividade Industrial e Liberação Comercial no Brasil</b> <i>Pedro Cavalcanti Ferreira e Osmani Teixeira de Carvalho Guillén</i>	Jun/2002
45	<b>Optimal Monetary Policy, Gains from Commitment, and Inflation</b> <b>Persistence</b> <i>André Minella</i>	Aug/2002
46	<b>The Determinants of Bank Interest Spread in Brazil</b> Tarsila Segalla Afanasieff, Priscilla Maria Villa Lhacer and Márcio I. Nakane	Aug/2002
47	Indicadores Derivados de Agregados Monetários Fernando de Aquino Fonseca Neto e José Albuquerque Júnior	Set/2002
48	<b>Should Government Smooth Exchange Rate Risk?</b> Ilan Goldfajn and Marcos Antonio Silveira	Sep/2002
49	<b>Desenvolvimento do Sistema Financeiro e Crescimento Econômico no Brasil: Evidências de Causalidade</b> <i>Orlando Carneiro de Matos</i>	Set/2002
50	Macroeconomic Coordination and Inflation Targeting in a Two-Country Model Eui Jung Chang, Marcelo Kfoury Muinhos and Joanílio Rodolpho Teixeira	Sep/2002
51	<b>Credit Channel with Sovereign Credit Risk: an Empirical Test</b> Victorio Yi Tson Chu	Sep/2002
52	<b>Generalized Hyperbolic Distributions and Brazilian Data</b> José Fajardo and Aquiles Farias	Sep/2002
53	<b>Inflation Targeting in Brazil: Lessons and Challenges</b> André Minella, Paulo Springer de Freitas, Ilan Goldfajn and Marcelo Kfoury Muinhos	Nov/2002
54	<b>Stock Returns and Volatility</b> <i>Benjamin Miranda Tabak and Solange Maria Guerra</i>	Nov/2002
55	<b>Componentes de Curto e Longo Prazo das Taxas de Juros no Brasil</b> Carlos Hamilton Vasconcelos Araújo e Osmani Teixeira de Carvalho de Guillén	Nov/2002
56	Causality and Cointegration in Stock Markets: the Case of Latin America Benjamin Miranda Tabak and Eduardo José Araújo Lima	Dec/2002
57	As Leis de Falência: uma Abordagem Econômica Aloisio Araujo	Dez/2002
58	<b>The Random Walk Hypothesis and the Behavior of Foreign Capital</b> <b>Portfolio Flows: the Brazilian Stock Market Case</b> <i>Benjamin Miranda Tabak</i>	Dec/2002
59	<b>Os Preços Administrados e a Inflação no Brasil</b> Francisco Marcos R. Figueiredo e Thaís Porto Ferreira	Dez/2002
60	<b>Delegated Portfolio Management</b> Paulo Coutinho and Benjamin Miranda Tabak	Dec/2002

61	O Uso de Dados de Alta Freqüência na Estimação da Volatilidade e do Valor em Risco para o Ibovespa João Maurício de Souza Moreira e Eduardo Facó Lemgruber	Dez/2002
62	<b>Taxa de Juros e Concentração Bancária no Brasil</b> Eduardo Kiyoshi Tonooka e Sérgio Mikio Koyama	Fev/2003
63	<b>Optimal Monetary Rules: the Case of Brazil</b> Charles Lima de Almeida, Marco Aurélio Peres, Geraldo da Silva e Souza and Benjamin Miranda Tabak	Feb/2003
64	Medium-Size Macroeconomic Model for the Brazilian Economy Marcelo Kfoury Muinhos and Sergio Afonso Lago Alves	Feb/2003
65	<b>On the Information Content of Oil Future Prices</b> <i>Benjamin Miranda Tabak</i>	Feb/2003
66	<b>A Taxa de Juros de Equilíbrio: uma Abordagem Múltipla</b> Pedro Calhman de Miranda e Marcelo Kfoury Muinhos	Fev/2003
67	Avaliação de Métodos de Cálculo de Exigência de Capital para Risco de Mercado de Carteiras de Ações no Brasil Gustavo S. Araújo, João Maurício S. Moreira e Ricardo S. Maia Clemente	Fev/2003
68	<b>Real Balances in the Utility Function: Evidence for Brazil</b> Leonardo Soriano de Alencar and Márcio I. Nakane	Feb/2003
69	<b>r-filters: a Hodrick-Prescott Filter Generalization</b> Fabio Araújo, Marta Baltar Moreira Areosa and José Alvaro Rodrigues Neto	Feb/2003
70	<b>Monetary Policy Surprises and the Brazilian Term Structure of Interest</b> <b>Rates</b> <i>Benjamin Miranda Tabak</i>	Feb/2003
71	<b>On Shadow-Prices of Banks in Real-Time Gross Settlement Systems</b> <i>Rodrigo Penaloza</i>	Apr/2003
72	<b>O Prêmio pela Maturidade na Estrutura a Termo das Taxas de Juros Brasileiras</b> <i>Ricardo Dias de Oliveira Brito, Angelo J. Mont'Alverne Duarte e Osmani</i> <i>Teixeira de C. Guillen</i>	Maio/2003
73	Análise de Componentes Principais de Dados Funcionais – uma Aplicação às Estruturas a Termo de Taxas de Juros Getúlio Borges da Silveira e Octavio Bessada	Maio/2003
74	Aplicação do Modelo de Black, Derman & Toy à Precificação de Opções Sobre Títulos de Renda Fixa Octavio Manuel Bessada Lion, Carlos Alberto Nunes Cosenza e César das Neves	Maio/2003
75	<b>Brazil's Financial System: Resilience to Shocks, no Currency</b> <b>Substitution, but Struggling to Promote Growth</b> <i>Ilan Goldfajn, Katherine Hennings and Helio Mori</i>	Jun/2003

76	Inflation Targeting in Emerging Market Economies Arminio Fraga, Ilan Goldfajn and André Minella	Jun/2003
77	<b>Inflation Targeting in Brazil: Constructing Credibility under Exchange</b> <b>Rate Volatility</b> <i>André Minella, Paulo Springer de Freitas, Ilan Goldfajn and Marcelo Kfoury</i> <i>Muinhos</i>	Jul/2003
78	<b>Contornando os Pressupostos de Black &amp; Scholes: Aplicação do Modelo de Precificação de Opções de Duan no Mercado Brasileiro</b> <i>Gustavo Silva Araújo, Claudio Henrique da Silveira Barbedo, Antonio</i> <i>Carlos Figueiredo, Eduardo Facó Lemgruber</i>	Out/2003
79	Inclusão do Decaimento Temporal na Metodologia Delta-Gama para o Cálculo do VaR de Carteiras Compradas em Opções no Brasil Claudio Henrique da Silveira Barbedo, Gustavo Silva Araújo, Eduardo Facó Lemgruber	Out/2003
80	Diferenças e Semelhanças entre Países da América Latina: uma Análise de <i>Markov Switching</i> para os Ciclos Econômicos de Brasil e Argentina <i>Arnildo da Silva Correa</i>	Out/2003
81	Bank Competition, Agency Costs and the Performance of the Monetary Policy Leonardo Soriano de Alencar and Márcio I. Nakane	Jan/2004
82	Carteiras de Opções: Avaliação de Metodologias de Exigência de Capital no Mercado Brasileiro Cláudio Henrique da Silveira Barbedo e Gustavo Silva Araújo	Mar/2004
83	<b>Does Inflation Targeting Reduce Inflation? An Analysis for the OECD</b> <b>Industrial Countries</b> <i>Thomas Y. Wu</i>	May/2004
84	Speculative Attacks on Debts and Optimum Currency Area: a Welfare Analysis Aloisio Araujo and Marcia Leon	May/2004
85	<b>Risk Premia for Emerging Markets Bonds: Evidence from Brazilian</b> <b>Government Debt, 1996-2002</b> <i>André Soares Loureiro and Fernando de Holanda Barbosa</i>	May/2004
86	Identificação do Fator Estocástico de Descontos e Algumas Implicações sobre Testes de Modelos de Consumo Fabio Araujo e João Victor Issler	Maio/2004
87	Mercado de Crédito: uma Análise Econométrica dos Volumes de Crédito Total e Habitacional no Brasil Ana Carla Abrão Costa	Dez/2004
88	Ciclos Internacionais de Negócios: uma Análise de Mudança de Regime Markoviano para Brasil, Argentina e Estados Unidos Arnildo da Silva Correa e Ronald Otto Hillbrecht	Dez/2004
89	<b>O Mercado de <i>Hedge</i> Cambial no Brasil: Reação das Instituições Financeiras a Intervenções do Banco Central</b> <i>Fernando N. de Oliveira</i>	Dez/2004

90	Bank Privatization and Productivity: Evidence for Brazil Márcio I. Nakane and Daniela B. Weintraub	Dec/2004
91	<b>Credit Risk Measurement and the Regulation of Bank Capital and</b> <b>Provision Requirements in Brazil – a Corporate Analysis</b> <i>Ricardo Schechtman, Valéria Salomão Garcia, Sergio Mikio Koyama and</i> <i>Guilherme Cronemberger Parente</i>	Dec/2004
92	<b>Steady-State Analysis of an Open Economy General Equilibrium Model</b> <b>for Brazil</b> <i>Mirta Noemi Sataka Bugarin, Roberto de Goes Ellery Jr., Victor Gomes</i> <i>Silva, Marcelo Kfoury Muinhos</i>	Apr/2005
93	Avaliação de Modelos de Cálculo de Exigência de Capital para Risco Cambial Claudio H. da S. Barbedo, Gustavo S. Araújo, João Maurício S. Moreira e Ricardo S. Maia Clemente	Abr/2005
94	Simulação Histórica Filtrada: Incorporação da Volatilidade ao Modelo Histórico de Cálculo de Risco para Ativos Não-Lineares Claudio Henrique da Silveira Barbedo, Gustavo Silva Araújo e Eduardo Facó Lemgruber	Abr/2005
95	<b>Comment on Market Discipline and Monetary Policy by Carl Walsh</b> <i>Maurício S. Bugarin and Fábia A. de Carvalho</i>	Apr/2005
96	O que É Estratégia: uma Abordagem Multiparadigmática para a Disciplina Anthero de Moraes Meirelles	Ago/2005
<b>9</b> 7	Finance and the Business Cycle: a Kalman Filter Approach with Markov Switching Ryan A. Compton and Jose Ricardo da Costa e Silva	Aug/2005
98	<b>Capital Flows Cycle: Stylized Facts and Empirical Evidences for Emerging Market Economies</b> <i>Helio Mori e Marcelo Kfoury Muinhos</i>	Aug/2005
99	Adequação das Medidas de Valor em Risco na Formulação da Exigência de Capital para Estratégias de Opções no Mercado Brasileiro Gustavo Silva Araújo, Claudio Henrique da Silveira Barbedo,e Eduardo Facó Lemgruber	Set/2005
100	<b>Targets and Inflation Dynamics</b> Sergio A. L. Alves and Waldyr D. Areosa	Oct/2005
101	<b>Comparing Equilibrium Real Interest Rates: Different Approaches to Measure Brazilian Rates</b> <i>Marcelo Kfoury Muinhos and Márcio I. Nakane</i>	Mar/2006
102	Judicial Risk and Credit Market Performance: Micro Evidence from Brazilian Payroll Loans Ana Carla A. Costa and João M. P. de Mello	Apr/2006
103	<b>The Effect of Adverse Supply Shocks on Monetary Policy and Output</b> Maria da Glória D. S. Araújo, Mirta Bugarin, Marcelo Kfoury Muinhos and Jose Ricardo C. Silva	Apr/2006

104	<b>Extração de Informação de Opções Cambiais no Brasil</b> <i>Eui Jung Chang e Benjamin Miranda Tabak</i>	Abr/2006
105	<b>Representing Roommate's Preferences with Symmetric Utilities</b> José Alvaro Rodrigues Neto	Apr/2006
106	<b>Testing Nonlinearities Between Brazilian Exchange Rates and Inflation</b> <b>Volatilities</b> <i>Cristiane R. Albuquerque and Marcelo Portugal</i>	May/2006
107	<b>Demand for Bank Services and Market Power in Brazilian Banking</b> Márcio I. Nakane, Leonardo S. Alencar and Fabio Kanczuk	Jun/2006
108	<b>O Efeito da Consignação em Folha nas Taxas de Juros dos Empréstimos Pessoais</b> <i>Eduardo A. S. Rodrigues, Victorio Chu, Leonardo S. Alencar e Tony Takeda</i>	Jun/2006
109	<b>The Recent Brazilian Disinflation Process and Costs</b> Alexandre A. Tombini and Sergio A. Lago Alves	Jun/2006
110	<b>Fatores de Risco e o Spread Bancário no Brasil</b> Fernando G. Bignotto e Eduardo Augusto de Souza Rodrigues	Jul/2006
111	Avaliação de Modelos de Exigência de Capital para Risco de Mercado do Cupom Cambial Alan Cosme Rodrigues da Silva, João Maurício de Souza Moreira e Myrian Beatriz Eiras das Neves	Jul/2006
112	<b>Interdependence and Contagion: an Analysis of Information</b> <b>Transmission in Latin America's Stock Markets</b> <i>Angelo Marsiglia Fasolo</i>	Jul/2006
113	<b>Investigação da Memória de Longo Prazo da Taxa de Câmbio no Brasil</b> Sergio Rubens Stancato de Souza, Benjamin Miranda Tabak e Daniel O. Cajueiro	Ago/2006
114	<b>The Inequality Channel of Monetary Transmission</b> Marta Areosa and Waldyr Areosa	Aug/2006
115	<b>Myopic Loss Aversion and House-Money Effect Overseas: an</b> <b>Experimental Approach</b> <i>José L. B. Fernandes, Juan Ignacio Peña and Benjamin M. Tabak</i>	Sep/2006
116	<b>Out-Of-The-Money Monte Carlo Simulation Option Pricing: the Join</b> <b>Use of Importance Sampling and Descriptive Sampling</b> <i>Jaqueline Terra Moura Marins, Eduardo Saliby and Joséte Florencio dos</i> <i>Santos</i>	Sep/2006
117	An Analysis of Off-Site Supervision of Banks' Profitability, Risk and Capital Adequacy: a Portfolio Simulation Approach Applied to Brazilian Banks Theodore M. Barnhill, Marcos R. Souto and Benjamin M. Tabak	Sep/2006
118	<b>Contagion, Bankruptcy and Social Welfare Analysis in a Financial</b> <b>Economy with Risk Regulation Constraint</b> <i>Aloísio P. Araújo and José Valentim M. Vicente</i>	Oct/2006

119	A Central de Risco de Crédito no Brasil: uma Análise de Utilidade de Informação Ricardo Schechtman	Out/2006
120	<b>Forecasting Interest Rates: an Application for Brazil</b> <i>Eduardo J. A. Lima, Felipe Luduvice and Benjamin M. Tabak</i>	Oct/2006
121	<b>The Role of Consumer's Risk Aversion on Price Rigidity</b> Sergio A. Lago Alves and Mirta N. S. Bugarin	Nov/2006
122	<b>Nonlinear Mechanisms of the Exchange Rate Pass-Through: a Phillips</b> <b>Curve Model With Threshold for Brazil</b> <i>Arnildo da Silva Correa and André Minella</i>	Nov/2006
123	A Neoclassical Analysis of the Brazilian "Lost-Decades" Flávia Mourão Graminho	Nov/2006
124	<b>The Dynamic Relations between Stock Prices and Exchange Rates:</b> <b>Evidence for Brazil</b> <i>Benjamin M. Tabak</i>	Nov/2006
125	Herding Behavior by Equity Foreign Investors on Emerging Markets Barbara Alemanni and José Renato Haas Ornelas	Dec/2006
126	<b>Risk Premium: Insights over the Threshold</b> José L. B. Fernandes, Augusto Hasman and Juan Ignacio Peña	Dec/2006
127	Uma Investigação Baseada em Reamostragem sobre Requerimentos de Capital para Risco de Crédito no Brasil <i>Ricardo Schechtman</i>	Dec/2006
128	<b>Term Structure Movements Implicit in Option Prices</b> <i>Caio Ibsen R. Almeida and José Valentim M. Vicente</i>	Dec/2006
129	<b>Brazil: Taming Inflation Expectations</b> Afonso S. Bevilaqua, Mário Mesquita and André Minella	Jan/2007
130	<b>The Role of Banks in the Brazilian Interbank Market: Does Bank Type Matter?</b> <i>Daniel O. Cajueiro and Benjamin M. Tabak</i>	Jan/2007
131	Long-Range Dependence in Exchange Rates: the Case of the European Monetary System Sergio Rubens Stancato de Souza, Benjamin M. Tabak and Daniel O. Cajueiro	Mar/2007
132	<b>Credit Risk Monte Carlo Simulation Using Simplified Creditmetrics'</b> <b>Model: the Joint Use of Importance Sampling and Descriptive Sampling</b> <i>Jaqueline Terra Moura Marins and Eduardo Saliby</i>	Mar/2007
133	<b>A New Proposal for Collection and Generation of Information on</b> <b>Financial Institutions' Risk: the Case of Derivatives</b> <i>Gilneu F. A. Vivan and Benjamin M. Tabak</i>	Mar/2007
134	Amostragem Descritiva no Apreçamento de Opções Européias através de Simulação Monte Carlo: o Efeito da Dimensionalidade e da Probabilidade de Exercício no Ganho de Precisão Eduardo Saliby, Sergio Luiz Medeiros Proença de Gouvêa e Jaqueline Terra Moura Marins	Abr/2007

135	<b>Evaluation of Default Risk for the Brazilian Banking Sector</b> <i>Marcelo Y. Takami and Benjamin M. Tabak</i>	May/2007
136	Identifying Volatility Risk Premium from Fixed Income Asian Options Caio Ibsen R. Almeida and José Valentim M. Vicente	May/2007
137	Monetary Policy Design under Competing Models of Inflation Persistence Solange Gouvea e Abhijit Sen Gupta	May/2007
138	<b>Forecasting Exchange Rate Density Using Parametric Models:</b> <b>the Case of Brazil</b> <i>Marcos M. Abe, Eui J. Chang and Benjamin M. Tabak</i>	May/2007
139	Selection of Optimal Lag Length inCointegrated VAR Models with Weak Form of Common Cyclical Features Carlos Enrique Carrasco Gutiérrez, Reinaldo Castro Souza and Osmani Teixeira de Carvalho Guillén	Jun/2007
140	Inflation Targeting, Credibility and Confidence Crises Rafael Santos and Aloísio Araújo	Aug/2007
141	<b>Forecasting Bonds Yields in the Brazilian Fixed income Market</b> Jose Vicente and Benjamin M. Tabak	Aug/2007
142	<b>Crises Análise da Coerência de Medidas de Risco no Mercado Brasileiro de Ações e Desenvolvimento de uma Metodologia Híbrida para o Expected Shortfall</b> Alan Cosme Rodrigues da Silva, Eduardo Facó Lemgruber, José Alberto Rebello Baranowski e Renato da Silva Carvalho	Ago/2007
143	<b>Price Rigidity in Brazil: Evidence from CPI Micro Data</b> Solange Gouvea	Sep/2007
144	<b>The Effect of Bid-Ask Prices on Brazilian Options Implied Volatility: a</b> <b>Case Study of Telemar Call Options</b> <i>Claudio Henrique da Silveira Barbedo and Eduardo Facó Lemgruber</i>	Oct/2007
145	<b>The Stability-Concentration Relationship in the Brazilian Banking</b> <b>System</b> <i>Benjamin Miranda Tabak, Solange Maria Guerra, Eduardo José Araújo</i> <i>Lima and Eui Jung Chang</i>	Oct/2007
146	Movimentos da Estrutura a Termo e Critérios de Minimização do Erro de Previsão em um Modelo Paramétrico Exponencial Caio Almeida, Romeu Gomes, André Leite e José Vicente	Out/2007
147	<b>Explaining Bank Failures in Brazil: Micro, Macro and Contagion Effects</b> (1994-1998) Adriana Soares Sales and Maria Eduarda Tannuri-Pianto	Oct/2007
148	Um Modelo de Fatores Latentes com Variáveis Macroeconômicas para a Curva de Cupom Cambial Felipe Pinheiro, Caio Almeida e José Vicente	Out/2007
149	Joint Validation of Credit Rating PDs under Default Correlation Ricardo Schechtman	Oct/2007

150	A Probabilistic Approach for Assessing the Significance of Contextual Variables in Nonparametric Frontier Models: an Application for Brazilian Banks Roberta Blass Staub and Geraldo da Silva e Souza	Oct/2007
151	<b>Building Confidence Intervals with Block Bootstraps for the Variance Ratio Test of Predictability</b> <i>Eduardo José Araújo Lima and Benjamin Miranda Tabak</i>	Nov/2007
152	<b>Demand for Foreign Exchange Derivatives in Brazil:</b> <b>Hedge or Speculation?</b> <i>Fernando N. de Oliveira and Walter Novaes</i>	Dec/2007
153	Aplicação da Amostragem por Importância à Simulação de Opções Asiáticas Fora do Dinheiro Jaqueline Terra Moura Marins	Dez/2007
154	<b>Identification of Monetary Policy Shocks in the Brazilian Market</b> <b>for Bank Reserves</b> <i>Adriana Soares Sales and Maria Tannuri-Pianto</i>	Dec/2007
155	<b>Does Curvature Enhance Forecasting?</b> Caio Almeida, Romeu Gomes, André Leite and José Vicente	Dec/2007
156	Escolha do Banco e Demanda por Empréstimos: um Modelo de Decisão em Duas Etapas Aplicado para o Brasil Sérgio Mikio Koyama e Márcio I. Nakane	Dez/2007
157	Is the Investment-Uncertainty Link Really Elusive? The Harmful Effects of Inflation Uncertainty in Brazil <i>Tito Nícias Teixeira da Silva Filho</i>	Jan/2008
158	<b>Characterizing the Brazilian Term Structure of Interest Rates</b> Osmani T. Guillen and Benjamin M. Tabak	Feb/2008
159	Behavior and Effects of Equity Foreign Investors on Emerging Markets Barbara Alemanni and José Renato Haas Ornelas	Feb/2008
160	<b>The Incidence of Reserve Requirements in Brazil: Do Bank Stockholders</b> <b>Share the Burden?</b> <i>Fábia A. de Carvalho and Cyntia F. Azevedo</i>	Feb/2008
161	<b>Evaluating Value-at-Risk Models via Quantile Regressions</b> Wagner P. Gaglianone, Luiz Renato Lima and Oliver Linton	Feb/2008
162	<b>Balance Sheet Effects in Currency Crises: Evidence from Brazil</b> Marcio M. Janot, Márcio G. P. Garcia and Walter Novaes	Apr/2008
163	<b>Searching for the Natural Rate of Unemployment in a Large Relative</b> <b>Price Shocks' Economy: the Brazilian Case</b> <i>Tito Nícias Teixeira da Silva Filho</i>	May/2008
164	<b>Foreign Banks' Entry and Departure: the recent Brazilian experience</b> (1996-2006) <i>Pedro Fachada</i>	Jun/2008
165	Avaliação de Opções de Troca e Opções de <i>Spread</i> Européias e Americanas	Jul/2008
	Giuliano Carrozza Uzêda Iorio de Souza, Carlos Patrício Samanez e Gustavo Santos Raposo	

166	<b>Testing Hyperinflation Theories Using the Inflation Tax Curve: a case study</b> <i>Fernando de Holanda Barbosa and Tito Nícias Teixeira da Silva Filho</i>	Jul/2008
167	O Poder Discriminante das Operações de Crédito das Instituições Financeiras Brasileiras Clodoaldo Aparecido Annibal	Jul/2008
168	An Integrated Model for Liquidity Management and Short-Term Asset Allocation in Commercial Banks Wenersamy Ramos de Alcântara	Jul/2008
169	Mensuração do Risco Sistêmico no Setor Bancário com Variáveis Contábeis e Econômicas Lucio Rodrigues Capelletto, Eliseu Martins e Luiz João Corrar	Jul/2008
170	Política de Fechamento de Bancos com Regulador Não-Benevolente: Resumo e Aplicação Adriana Soares Sales	Jul/2008
171	Modelos para a Utilização das Operações de Redesconto pelos Bancos com Carteira Comercial no Brasil Sérgio Mikio Koyama e Márcio Issao Nakane	Ago/2008
172	<b>Combining Hodrick-Prescott Filtering with a Production Function</b> <b>Approach to Estimate Output Gap</b> <i>Marta Areosa</i>	Aug/2008
173	<b>Exchange Rate Dynamics and the Relationship between the Random</b> <b>Walk Hypothesis and Official Interventions</b> <i>Eduardo José Araújo Lima and Benjamin Miranda Tabak</i>	Aug/2008
174	Foreign Exchange Market Volatility Information: an investigation of real-dollar exchange rate Frederico Pechir Gomes, Marcelo Yoshio Takami and Vinicius Ratton Brandi	Aug/2008
175	<b>Evaluating Asset Pricing Models in a Fama-French Framework</b> Carlos Enrique Carrasco Gutierrez and Wagner Piazza Gaglianone	Dec/2008
176	Fiat Money and the Value of Binding Portfolio Constraints Mário R. Páscoa, Myrian Petrassi and Juan Pablo Torres-Martínez	Dec/2008
177	<b>Preference for Flexibility and Bayesian Updating</b> <i>Gil Riella</i>	Dec/2008
178	<b>An Econometric Contribution to the Intertemporal Approach of the</b> <b>Current Account</b> <i>Wagner Piazza Gaglianone and João Victor Issler</i>	Dec/2008
179	Are Interest Rate Options Important for the Assessment of Interest Rate Risk? Caio Almeida and José Vicente	Dec/2008
180	A Class of Incomplete and Ambiguity Averse Preferences Leandro Nascimento and Gil Riella	Dec/2008
181	Monetary Channels in Brazil through the Lens of a Semi-Structural Model André Minella and Nelson F. Souza-Sobrinho	Apr/2009

182	Avaliação de Opções Americanas com Barreiras Monitoradas de Forma Discreta Giuliano Carrozza Uzêda Iorio de Souza e Carlos Patrício Samanez	Abr/2009
183	<b>Ganhos da Globalização do Capital Acionário em Crises Cambiais</b> Marcio Janot e Walter Novaes	Abr/2009
184	<b>Behavior Finance and Estimation Risk in Stochastic Portfolio</b> <b>Optimization</b> <i>José Luiz Barros Fernandes, Juan Ignacio Peña and Benjamin</i> <i>Miranda Tabak</i>	Apr/2009
185	<b>Market Forecasts in Brazil: performance and determinants</b> <i>Fabia A. de Carvalho and André Minella</i>	Apr/2009
186	<b>Previsão da Curva de Juros: um modelo estatístico com variáveis macroeconômicas</b> André Luís Leite, Romeu Braz Pereira Gomes Filho e José Valentim Machado Vicente	Maio/2009
187	The Influence of Collateral on Capital Requirements in the Brazilian Financial System: an approach through historical average and logistic regression on probability of default Alan Cosme Rodrigues da Silva, Antônio Carlos Magalhães da Silva, Jaqueline Terra Moura Marins, Myrian Beatriz Eiras da Neves and Giovani Antonio Silva Brito	Jun/2009
188	<b>Pricing Asian Interest Rate Options with a Three-Factor HJM Model</b> <i>Claudio Henrique da Silveira Barbedo, José Valentim Machado Vicente and</i> <i>Octávio Manuel Bessada Lion</i>	Jun/2009
189	Linking Financial and Macroeconomic Factors to Credit Risk Indicators of Brazilian Banks Marcos Souto, Benjamin M. Tabak and Francisco Vazquez	Jul/2009
190	<b>Concentração Bancária, Lucratividade e Risco Sistêmico: uma abordagem de contágio indireto</b> <i>Bruno Silva Martins e Leonardo S. Alencar</i>	Set/2009
191	<b>Concentração e Inadimplência nas Carteiras de Empréstimos dos Bancos Brasileiros</b> <i>Patricia L. Tecles, Benjamin M. Tabak e Roberta B. Staub</i>	Set/2009
192	Inadimplência do Setor Bancário Brasileiro: uma avaliação de suas medidas Clodoaldo Aparecido Annibal	Set/2009
193	<i>Loss Given Default</i> : um estudo sobre perdas em operações prefixadas no mercado brasileiro Antonio Carlos Magalhães da Silva, Jaqueline Terra Moura Marins e Myrian Beatriz Eiras das Neves	Set/2009
194	<b>Testes de Contágio entre Sistemas Bancários – A crise do subprime</b> Benjamin M. Tabak e Manuela M. de Souza	Set/2009
195	From Default Rates to Default Matrices: a complete measurement of Brazilian banks' consumer credit delinquency Ricardo Schechtman	Oct/2009

196	<b>The role of macroeconomic variables in sovereign risk</b> Marco S. Matsumura and José Valentim Vicente	Oct/2009
197	<b>Forecasting the Yield Curve for Brazil</b> Daniel O. Cajueiro, Jose A. Divino and Benjamin M. Tabak	Nov/2009
198	Impacto dos Swaps Cambiais na Curva de Cupom Cambial: uma análise segundo a regressão de componentes principais Alessandra Pasqualina Viola, Margarida Sarmiento Gutierrez, Octávio Bessada Lion e Cláudio Henrique Barbedo	Nov/2009
199	<b>Delegated Portfolio Management and Risk Taking Behavior</b> José Luiz Barros Fernandes, Juan Ignacio Peña and Benjamin Miranda Tabak	Dec/2009
200	<b>Evolution of Bank Efficiency in Brazil: A DEA Approach</b> <i>Roberta B. Staub, Geraldo Souza and Benjamin M. Tabak</i>	Dec/2009
201	Efeitos da Globalização na Inflação Brasileira Rafael Santos e Márcia S. Leon	Jan/2010
202	<b>Considerações sobre a Atuação do Banco Central na Crise de 2008</b> Mário Mesquita e Mario Torós	Mar/2010
203	Hiato do Produto e PIB no Brasil: uma Análise de Dados em Tempo Real Rafael Tiecher Cusinato, André Minella e Sabino da Silva Pôrto Júnior	Abr/2010
204	Fiscal and monetary policy interaction: a simulation based analysis of a two-country New Keynesian DSGE model with heterogeneous households Marcos Valli and Fabia A. de Carvalho	Apr/2010
205	<b>Model selection, estimation and forecasting in VAR models with short-run and long-run restrictions</b> <i>George Athanasopoulos, Osmani Teixeira de Carvalho Guillén, João Victor Issler and Farshid Vahid</i>	Apr/2010
206	Fluctuation Dynamics in US interest rates and the role of monetary policy Daniel Oliveira Cajueiro and Benjamin M. Tabak	Apr/2010
207	<b>Brazilian Strategy for Managing the Risk of Foreign Exchange Rate</b> <b>Exposure During a Crisis</b> <i>Antonio Francisco A. Silva Jr.</i>	Apr/2010
208	<b>Correlação de <i>default</i>: uma investigação empírica de créditos de varejo no Brasil</b> Antonio Carlos Magalhães da Silva, Arnildo da Silva Correa, Jaqueline Terra Moura Marins e Myrian Beatriz Eiras das Neves	Maio/2010
209	<b>Produção Industrial no Brasil: uma análise de dados em tempo real</b> Rafael Tiecher Cusinato, André Minella e Sabino da Silva Pôrto Júnior	Maio/2010
210	<b>Determinants of Bank Efficiency: the case of Brazil</b> Patricia Tecles and Benjamin M. Tabak	May/2010

211	<b>Pessimistic Foreign Investors and Turmoil in Emerging Markets: the case of Brazil in 2002</b> Sandro C. Andrade and Emanuel Kohlscheen	Aug/2010
212	The Natural Rate of Unemployment in Brazil, Chile, Colombia and Venezuela: some results and challenges <i>Tito Nícias Teixeira da Silva</i>	Sep/2010
213	Estimation of Economic Capital Concerning Operational Risk in a Brazilian banking industry case Helder Ferreira de Mendonça, Délio José Cordeiro Galvão and Renato Falci Villela Loures	Oct/2010
214	<b>Do Inflation-linked Bonds Contain Information about Future Inflation?</b> José Valentim Machado Vicente and Osmani Teixeira de Carvalho Guillen	Oct/2010
215	<b>The Effects of Loan Portfolio Concentration on Brazilian Banks' Return and Risk</b> <i>Benjamin M. Tabak, Dimas M. Fazio and Daniel O. Cajueiro</i>	Oct/2010
216	<b>Cyclical Effects of Bank Capital Buffers with Imperfect Credit Markets:</b> <b>international evidence</b> <i>A.R. Fonseca, F. González and L. Pereira da Silva</i>	Oct/2010
217	Financial Stability and Monetary Policy – The case of Brazil Benjamin M. Tabak, Marcela T. Laiz and Daniel O. Cajueiro	Oct/2010