

IDB WORKING PAPER SERIES No. IDB-WP-124

The Economics of Natural Disasters

A Survey

Eduardo Cavallo Ilan Noy

May 2010

Inter-American Development Bank Department of Research and Chief Economist

The Economics of Natural Disasters

A Survey

Eduardo Cavallo Ilan Noy



Cataloging-in-Publication data provided by the Inter-American Development Bank Felipe Herrera Library

Cavallo, Eduardo A.

The economics of natural disasters: a survey / Eduardo Cavallo, Ilan Noy. p. cm. (IDB working paper series; 124)
Includes bibliographical references.

1. Natural disasters—Economic aspects. I. Noy, Ilan. II. Inter-American Development Bank. Research Dept. III. Title. IV. Series.
HC79.D45 C38 2009
363.34 C376—dc22

© Inter-American Development Bank, 2010 www.iadb.org

Documents published in the IDB working paper series are of the highest academic and editorial quality. All have been peer reviewed by recognized experts in their field and professionally edited. The information and opinions presented in these publications are entirely those of the author(s), and no endorsement by the Inter-American Development Bank, its Board of Executive Directors, or the countries they represent is expressed or implied.

This paper may be freely reproduced provided credit is given to the Inter-American Development Bank.

Abstract

Natural disasters are by no means new, yet the evolving understanding of their relevance to economic development and growth is still in its infancy. This paper summarizes the state of the economic literature examining the aggregate impact of disasters. The paper reviews the main disaster data sources available, discusses the determinants of the direct effects of disasters, and distinguishes between short-and long-run indirect effects. The paper then examines some of the relevant policy questions and follows up with projections about the likelihood of future disasters. The paper ends by identifying several significant gaps in the literature.

JEL Classification: O11, O40, Q54

Keywords: Natural disasters, Climate change, Growth

1. Introduction: Why Do We Need this Survey?

When this paper was written, in the last week of September 2009, a tsunami in Samoa, two typhoons in the Philippines, an earthquake in Sumatra, and a hurricane off Mexico's Pacific coast had recently caused untold damage and several thousand deaths. Catastrophes associated with natural phenomena are by no means new. Recent much larger events, such as the Indian Ocean tsunami of 2004, and the Haitian and Chilean earthquakes of 2010, have been more heavily covered by the media than previous disasters, yet our rapidly evolving understanding regarding their relevance to economic development and growth is still in its infancy.

Much research in the social sciences, and even more in the natural sciences, has been devoted to increasing our ability to predict disasters and prepare for them. Interestingly, however, the economic research on natural disasters and their consequences is fairly limited. In order to facilitate further necessary research on this topic, we summarize here the state of this literature and point to questions that we believe need further probing.

In two recent papers, Barro (2006 and 2009) has shown that the infrequent occurrence of economic disasters has much larger welfare costs than continuous economic fluctuations of lesser amplitude. Barro estimated that for the typical advanced economy, the welfare cost associated with large economic disasters such as those experienced in the twentieth century (wars, economic depressions, financial crises) amounted to about 20 percent of annual GDP, while normal business cycle volatility only amounted to a still substantial 1.5 percent of GDP. For developing countries, which usually suffer from more frequent natural disasters of all types, and of even greater magnitude than in advanced economies, these events have an even greater effect on the welfare of the average citizen.

Sen (1981), in his seminal economic history of famines, famously observed: "[s]tarvation is the characteristic of some people not *having* enough food to eat. It is not the characteristic of there *being* not enough food to eat" [italics in original]. In Sen's work, and in others' following it, the central emphasis is that the costs associated with what we define as natural disasters are largely determined by economic forces rather than predetermined by natural processes. Sen's observation suggests that economics is important not only in understanding what happens after a disaster occurs, but rather that the very occurrence of disasters is an economic event.

¹ In his 1981 book on famines, Sen calls these economic forces "entitlement relations."

A recent pertinent example is the devastation that the recent 2010 earthquakes wrought in Haiti and Chile. The January 2010 earthquake that struck Haiti's densely populated capital, Portau-Prince, caused significant loss of human life (between 200,000 and 250,000 fatalities), the displacement of hundreds of thousands more and severe damage to the country's economic infrastructure (estimated over 100 percent of the country's GDP).² In contrast, the February 2010 earthquake in Chile –which was physically stronger and also struck a densely populated area—caused many fewer fatalities (less than 1000 people killed according to official estimates as of May 2010). And although direct economic damages are expected to be substantial due to the amount of wealth exposed, they are expected to be far less than Haiti's in relation to the size of the economy.³ Clearly, these dissimilar outcomes originated from different policies, institutional arrangements, and economic conditions. Perhaps more obviously, had these earthquakes struck a deserted island, it would not have been considered a natural disaster at all.

Skoufias (2003) distinguishes between *ex-ante* mitigation and *ex-post* coping with natural disaster shocks. The literature on mitigation is quite large, even if it originates mostly from disciplines other than economics. However, *ex-ante* mitigation clearly costs resources, and therefore it is necessary to engage in a careful evaluation of the likely *ex-post* impacts and the probability of disasters occurring. In this paper, we focus on the *ex-post* of disasters, including both discussions of the actual costs of disasters and the coping strategies that can potentially be useful for policymakers to implement. An economic analysis of *ex-ante* mitigation can only take place after a good accounting of the *ex-post* is available.

Pelling et al. (2002) and ECLAC (2003) introduce a typology of disaster impacts that we adopt here. They distinguish between direct and indirect damages. Direct damages are the damage to fixed assets and capital (including inventories), damages to raw materials and extractable natural resources, and of course mortality and morbidity that are a direct consequence of the natural phenomenon (i.e., an earthquake, a flood, or a drought).

Indirect damages refer to the economic activity, in particular the production of goods and services, that will not take place following the disaster and because of it. These indirect damages may be caused by the direct damages to physical infrastructure, or because reconstruction pulls

² See Cavallo, Powell and Becerra (2010)

³ Chile's vast experience with prior earthquakes, its prudent macroeconomic policies in the last two decades, and its copper sovereign wealth fund have all been used to motivate predictions about a speedy recovery in the aftermath of the earthquake (see the report by Barrioneuvo, 2010).

resources away from production. These indirect damages also include the additional costs that are incurred because of the need to use alternative and potentially inferior means of production and/or distribution for the provision of normal goods and services. At the household level, these indirect costs also include the loss of income resulting from the non-provision of goods and services or from the destruction of previously used means of production. These costs can be accounted for in the aggregate by examining the overall performance of the economy, as measured through the most relevant macroeconomic variables, in particular GDP, the fiscal accounts, consumption, investment, the balance of trade and the balance of payments. They can also be further divided, following the standard distinction in macroeconomics, between the short run (up to several years) and the long run (at least five years, but sometimes also measured in decades). We use this distinction in the discussion that follows.⁴

Section 2 begins with a review of the main data sources used in this largely empirical literature. Section 3 discusses the determinants of the direct effects, while Section 4 examines the short- and long-run indirect effects. Section 5 focuses on policy, while Section 6 describes several case studies of specific disasters and the insights gained from them. Section 7 follows up with projections about the future likelihood of disasters, given the projected change in climatic conditions worldwide and projected changes in socio-economic conditions. Section 8 summarizes and points to several significant gaps in this literature.

2. Data on Disasters

Almost all the empirical work we survey here relies on the publicly available Emergency Events Database (EM-DAT) maintained by the Center for Research on the Epidemiology of Disasters (CRED) at the Catholic University of Louvain, Belgium (http://www.emdat.be/). The database is compiled from various sources, including UN agencies, non-governmental organizations, insurance companies, research institutions, and press agencies.

EM-DAT defines a disaster as a natural situation or event which overwhelms local capacity and/or necessitates a request for external assistance. For a disaster to be entered into the EM-DAT database, at least one of the following criteria must be met: (1) 10 or more people are reported killed; (2) 100 people are reported affected; (3) a state of emergency is declared; or (4) a

⁴ One can also account for disaster costs at the micro level (especially households). For example, see Dercon (2004) and Townsend (1994).

call for international assistance is issued.⁵ Disasters can be hydro-meteorological, including floods, wave surges, storms, droughts, landslides and avalanches; geophysical, including earthquakes, tsunamis and volcanic eruptions; and biological, covering epidemics and insect infestations (these are much more infrequent in this database).

The amount of damage reported in the database consists only of direct damages (e.g., damage to infrastructure, crops, and housing). The data report the number of people killed, the number of people affected, and the dollar amount of direct damages in each disaster. An alternative but similar source that is less extensive, and only parts of which are publicly available, is the Munich Re dataset at: http://mrnathan.munichre.com/. A similar data collection effort with similar coverage but more limited access is maintained by another reinsurer, Swiss Re. For an analytical review of selected data sets on natural disasters see Tschoegl et al (2006).

A few papers use other data sources. Most notable are those that aim to estimate the impact of storms/hurricanes. These papers use data on storm intensity, typically measured by wind speed or storm radius that are taken from the U.S. National Oceanic and Atmospheric Administration-NOAA (e.g., Yang, 2008) and the Pielke et al. (2008) database. This dataset provides normalized damages (i.e., estimates of the damage that would occur if storms from the past made landfall under another year's societal and economic conditions) for mainland U.S. hurricanes from 1900–2005.

Before reviewing the evidence on the impacts of natural disasters, it is useful to describe the stylized facts. First, natural disasters, as defined in the EM-DAT database, are fairly common events, and their incidence has been growing over time. Figure 1a plots the average number of natural events (including hydro-meteorological and geophysical events) per country over the span of the last four decades. The figure shows that the incidence of disasters has been growing over time everywhere in the world. In the Asia-Pacific region for example, which is the region with the most events, the incidence has grown from an average of 11 events per country in

⁵ The number of people killed includes "persons confirmed as dead and persons missing and presumed dead"; people affected are those "requiring immediate assistance during a period of emergency, i.e., requiring basic survival needs such as food, water, shelter, sanitation, and immediate medical assistance."

⁶ See also Strömberg (2007) for other stylized facts about the incidence of natural disasters.

⁷ The figures are very similar when we disaggregate the incidence data by type of event, including biological events. We exclude the former from the reported figures as they are less frequent and the data appear to be less precise. However, the patterns described below do not change when we include biological events in the sample (figures available upon request).

the 1970s to over 28 events in the 2000s.⁸ In other regions, while the increase is less dramatic, the trend is similar. However, these patterns appear to be driven to some extent by improved recording of milder events, rather than by an increase in the frequency of occurrence. Furthermore, truly large events—i.e., conceivably more catastrophic—are rarer. Both of these facts are shown in Figure 1b, where the sample is restricted to large events only, and where "large" is defined in relation to the world mean of direct damage caused by natural events.⁹

As is evident from the figure, there is no time trend for the subset of large events in any region. ¹⁰ Moreover, the frequency of occurrence of "large" disasters is significantly smaller than for all events. For example, while there are more than 28 events per country on average in the Asia-Pacific region in the 2000s, the frequency of occurrence of large events is only 0.5 episodes per country. This suggests that there is a high incidence of small disasters in the sample or, more precisely, that the threshold for what constitutes a disaster (and hence gets recorded in the dataset) is quite low. It is important to keep this fact in mind when using this dataset as, not surprisingly, it is hard to find consistent results on the economic impact of natural disasters when there is such a broad definition of what really constitutes an event.

The direct damages caused by natural disasters are also heterogeneous across countries, with a smaller effect in advanced economies, but a big variance in outcomes within regional country groupings. Figures 2-4 plot the distributions of fatalities (as a share of population), people affected (also as a share of the population) and direct economic damages (as a share of GDP) of natural events over the period 1970-2008 for six different regional groupings. Within each box, the center line corresponds to the median impact in the region, while the edges of the box are the p(75) and p(25) percentiles of the distribution and the lines outside the box correspond to the upper and lower adjacent values, respectively.

The median impact of disasters, however measured, is typically smaller in Western Europe and North America (i.e., the most developed regions). For example, in terms of people killed, for events occurring in North America the median incidence is less than 0.1 person per

⁸ The numbers corresponding to the decade of 2000 were adjusted to account for the fact that there is one fewer year of reported data in this decade. In particular, in the 2000s only, each observation (i.e., average number of events per country in different regions) is multiplied by 10/9 to make them comparable to previous decades that have one additional year of data.

⁹ A large disaster occurs when its incidence, measured in terms of people killed as a share of population, is greater than the world pooled mean for the entire sample period.

¹⁰ This results change only in the case of Africa when we include biological events in the sample. The reason is that these events occur overwhelmingly in Africa, and their recording in the dataset is biased towards the most recent years.

million inhabitants, while for events in Africa or Latin America and the Caribbean, the corresponding number is over 1. Similar results are observed using the other outcome variables. However, the dispersion of outcomes is very large within regions, suggesting that countries face different vulnerabilities even within the same geographical area.

The overwhelming majority of people affected and killed by natural disasters reside in developing countries, particularly in the Asia-Pacific region. Figures 5 and 6 show that 96 percent of the people killed and 99 percent of the people affected by natural disasters over the period 1970-2008 were in the Asia-Pacific region, Latin America and the Caribbean, or Africa, whereas the combined population share of these three regions is approximately 75 percent of the world population. Since the 1970s, almost 3 million people were reportedly killed by natural disasters in the three most vulnerable regions.

Finally, of the three types of natural disasters considered, hydro-meteorological events have the greatest impact on people in all regions of the world (Figure 7). The same is true of the number of people killed, with the exception of Latin America and the Caribbean, where geological events are reportedly responsible for more fatalities (Figure 8).

In summary, natural events are frequent although "large" events—the ones that would typically be considered catastrophic—are rarer. The direct costs associated with these events are huge, and developing countries bear the lion's share of the burden, in terms of both casualties and direct economic damages.

3. Determinants of Initial Disaster Costs

A spate of papers in the last several years has attempted to understand the determinants of the initial direct costs of disasters. When evaluating the determinants of disasters, most papers estimate a model of the form:

$$DIS_{ii} = \alpha + \beta \mathbf{X}_{ii} + \varepsilon_{ii}. \tag{1}$$

where DIS_{it} is a measure of direct damages of a disaster(s) in country i and time t; using measures of primary initial damage such as mortality, morbidity, or capital losses. \mathbf{X}_{it} is a vector of control variables of interest with each paper distinguishing different independent variables; typically \mathbf{X}_{it} will include a measure of the disaster magnitude (i.e., Richter scale for earthquakes

or wind speed for hurricanes) and variables that capture the "vulnerability" of the country to disasters (i.e., the conditions which increase the susceptibility of a country to the impact of natural hazards). ε_{ii} is an independent and identically distributed (iid) error term. Instead of estimating these panels, several papers aggregate the data across time and estimate cross sections of country observations. These papers estimate a version of

$$\overline{DIS}_i = \alpha + \beta \overline{\mathbf{X}}_i + \varepsilon_i \tag{2}$$

where variables are averages across the estimated time period.

One of the conditions that may increase a country's susceptibility to the impact of natural disasters is its level of economic development. In fact, as reported in the previous section, most of the human and economic damages caused by natural disasters were in developing countries. Kahn (2005) estimates a version of (1) and concludes that while richer countries do not experience fewer or less severe natural disasters, their death toll is substantially lower. In 1990, a poor country (per capita GDP<\$2000) typically experienced 9.4 deaths per million people per year, while a richer country (per capita GDP>\$14,000) would have had only 1.8 deaths. This difference is most likely due to the greater amount of resources spent on prevention efforts and legal enforcement of mitigation rules (e.g., building codes). In particular, some of the policy interventions likely to ameliorate disaster impact, including land-use planning, building codes and engineering interventions, are rare in less developed countries (see, for example, Freeman et al., 2003, and Jaramillo, 2009).

Notwithstanding this, Kellenberg and Mobarak (2008) suggest a more nuanced, nonlinear relationship between economic development and vulnerability to natural disasters, with risk initially increasing with higher incomes as a result of changing behaviors, such as residents locating to more desirable but more dangerous sites near coasts and floodplains. Sadowski and Sutter (2005) provide some confirmation for this view by examining hurricanes in the United States and the ways in which better preparedness leads to higher residential coastal concentrations (where the risk from hurricane-associated wave surges is higher).

Another condition that may affect the vulnerability to natural disasters is country size. Bigger countries in terms of population size, land area or GDP have more wealth exposed so direct damages –in absolute terms— may be higher, Cavallo, Powell and Becerra (2010) find that different measures of country size are associated to more direct economic damages of natural disasters. However, bigger countries may be more diversified and capable of engineering

the inter sectoral and inter regional transfers required to mitigate the economic impact of natural disasters. For example, even by their size alone, large developed countries can more easily absorb output shocks from natural disasters originating in certain regions of the country (Auffret, 2003).. Therefore, while direct losses may be high in large countries because of the wealth exposure, the greater capacity to absorb shocks means that indirect losses may be lower, and/or that the size of the damage may be lower relative to the size of the country. In addition, geographic location is a critical determinant of the physical vulnerability of certain countries or regions to different types of natural disasters. The small-island states of the Caribbean region, for example, are particularly vulnerable on this dimension (Rasmussen, 2004, and Heger et al., 2008).

Other papers focus on the political and institutional factors that affect disaster impact. A consistent finding of several studies (i.e., Kahn, 2005; Skidmore and Toya, 2007; Raschky, 2008; Strömberg, 2007) is that better institutions—understood, for instance, as more stable democratic regimes or greater security of property rights—reduce disaster impact. Anbarci et al. (2005) elaborate on the political economy of disaster prevention. They conclude that inequality is important as a determinant of prevention efforts: more unequal societies tend to have fewer resources spent on prevention, as they are unable to resolve the collective action problem of implementing preventive and mitigating measures. In a similar vein, Besley and Burgess (2002) observe that flood impacts in India are negatively correlated with newspaper distribution; they attribute this effect to the fact that when circulation is higher, politicians are more accountable and the government is more active in both preventing and mitigating the impacts of disasters. Eisensee and Strömberg (2007) reach similar conclusions regarding the response of U.S. disaster aid to media reports.

Healy and Malhotra (2009) add to this literature by identifying the lack of political accountability for elected public officials in the United States as an explanation for inefficient allocation decisions. Voters reward candidates for post-disaster aid but not for well-funded prevention. Thus, the public sector under-invests in preventing these catastrophic events, but readily spends on post-disaster reconstruction and aid. Plümper and Neumayer (2009) further examine the relationship between the nature of the political regime (democracy vs. autocracy) and famine fatality rates, in both a theoretical model and empirical estimations. They conclude that while democracies can have famines, these famines will tend to be deadlier when the

government is autocractic, especially if a larger percent of the population is affected by the drought.

In summary, thinking of natural disasters as economic phenomena and not as purely exogenous events has led researchers to seek to explain the fundamental structural determinants of the direct damages incurred from disasters. While the damage caused by disasters is naturally related to the physical intensity of the event (i.e., the severity of a storm or earthquake), the literature has identified a series of economic, social, and political characteristics that also affect vulnerability. A by-product of this analysis, of course, is that these characteristics are therefore potentially amenable to policy action.

4. Cross-country Studies of Indirect Impacts

A disaster's initial impact causes mortality, morbidity, and loss of physical infrastructure (residential housing, roads, telecommunication, and electricity networks, and other infrastructure). These initial impacts are followed by consequent impacts on the economy (in terms of income, employment, sectoral composition of production, inflation, etc.). Macroeconomics generally distinguishes between the short run (usually up to three years), and the long run (anything beyond five years is typically considered the long run). In the following subsections we summarize the literature on the indirect economic effects of natural disasters. We start by reviewing the literature that examines the short run, continue with a review of long-run growth effects, and then proceed to discuss other macroeconomic or socio-economic effects.

4.1 Short-run Growth Effects

The first recent attempt to empirically describe the macroeconomic dynamics of natural disasters was made by Albala-Bertrand (1993). Information about this and other papers discussed below is summarized in Table 1. In this seminal monograph, Albala-Bertrand develops an analytical model of disaster occurrence and reaction and collects data on a set of disaster events: 28 disasters in 26 countries during 1960-1979. Based on before-after statistical analysis, he finds that GDP increases (0.4 percent), inflation does not change, capital formation is higher, agricultural and construction output increase, the fiscal and trade deficits increase (the latter sharply), and reserves increase, but no discernible impact on the exchange rate is observed.

The more recent literature typically utilizes more robust econometric techniques. When evaluating the determinants of these consequent impacts of disasters in a regression framework, most papers estimate a model of the form:

$$Y_{ii} = \alpha + \beta \mathbf{X}_{ii} + \gamma DIS_{ii} + \varepsilon_{ii}. \tag{3}$$

where Y_{it} is the measured consequent impact of interest (e.g., per capita GDP). DIS_{it} is a measure of the disaster's immediate impact on country i at time t; it is sometimes a binary indicator of disaster occurrence and sometimes a measure of the disaster magnitude—either using physical criteria such as wind-speed or earthquake magnitude or using measures of primary initial damage such as mortality, morbidity, or capital losses. \mathbf{X}_{it} is a vector of control variables that potentially affect Y_{it} , also including $Y_{i,t-1}$, and ε_{it} is an error term.

In order to facilitate investigations into the interaction of the initial disaster impact with country-specific conditions, equations such as:

$$Y_{ii} = \alpha + \beta \mathbf{X}_{ii} + \gamma DIS_{ii} + \delta DIS_{ii} \cdot \mathbf{V}_{ii} + \beta \mathbf{V}_{ii} + \varepsilon_{ii}$$

$$\tag{4}$$

are used, where the V_{ii} variables are the hypothesized interactions of disaster impact with macroeconomic, institutional or even demographic or geographic characteristics. In these specifications, the coefficients of interest are typically γ and the vector δ .

Raddatz (2007) authored one of the early papers that attempted to estimate the effect of external shocks on short-run output dynamics in developing countries. Using a Panel-VAR variant of equation (3), he analyzes the contribution of various external/exogenous shocks,

natural disasters among them, in explaining output fluctuations. He concludes that natural disasters have an adverse short-run impact on output dynamics.¹¹

Noy (2009) estimates a version of equation (4) and, in addition to the adverse short-run effect already described in Raddatz (2007), he describes some of the structural and institutional details that make this negative effect worse. In particular, Noy (2009) concludes that countries with a higher literacy rate, better institutions, higher per capita income, higher degree of openness to trade, higher levels of government spending, more foreign exchange reserves, and higher levels of domestic credit but with less open capital accounts are better able to withstand the initial disaster shock and prevent further spillovers. Subsequently, Raddatz (2009) uses a methodology similar to that in his earlier paper but extends the investigation on the short- and long-run impact of various types of natural disasters on countries in different income groups. He concludes that smaller and poorer states are more vulnerable, especially to climatic events, and that most of the output cost of climatic events occurs during the year of the disaster. He also finds that a country's level of external debt, which is frequently mentioned as a limitation with respect to its fiscal capacity to respond to disasters, has no relation to the output impact of any type of disaster. His evidence also suggests that, historically, aid flows have done little to attenuate the output consequences of climatic disasters.

Finally, Hochrainer (2009) uses autoregressive integrated moving average models (ARIMA) to extrapolate pre-disaster trends in GDP and construct counterfactuals of the mediumterm (up to 5 years after the disaster event) evolution of GDP if the disasters would have not occurred. By comparing those counterfactuals with observed GDP he finds that natural disasters on average lead to negative consequences, although the effects are significant only in the case of large shocks.

Loayza et al. (2009) extend this analysis by applying panel GMM estimation methodology to:

$$Y_{its} = \alpha + \beta \mathbf{X}_{its} + \gamma DIS_{it}^{K} + \delta DIS_{it}^{K} \cdot \mathbf{V}_{its} + \beta \mathbf{V}_{its} + \varepsilon_{its}$$
 (5)

where Y_{its} the economic impact of interest in country i, time t, and sector s, and DIS_{it}^{K} denotes a disaster of type K (floods, storms, earthquakes, and droughts). They find both different impacts

¹¹ Yet, Raddatz (2007) concludes that only a small fraction of the output volatility in a typical low-income country is explained by external adverse shocks (which include disasters). He finds climatic disasters to be associated with only 2 percent of the output volatility found in a typical developing country.

for different types of disasters and different impacts of the same disaster on different sectors. Perhaps more importantly, they reconcile Raddatz (2007 and 2009), Noy (2009), and more recently Hochrainer's (2009) adverse-impact findings with earlier work that occasionally finds positive growth impacts of disasters (Albala-Bertrand, 1993, and Skidmore and Toya, 2002). Loayza et al. (2009) note that while small disasters may, on average, have a positive impact (as a result of the reconstruction stimulus), large disasters always have severe negative consequences for the economy in their immediate aftermath. ¹³

Several papers pursue similar investigations as in equations (4) and (5), but instead of relying on cross-country panels, they rely on more detailed panels at the firm, county, region, or the state level. Strobl (2008) uses differences in hurricane impact on coastal counties in the United States; Noy and Vu (2009) use provincial disaster data from Vietnam, and Rodríguez-Oreggia et al. (2009) use municipal data from Mexico.

Rodriguez-Oreggia et al. (2009) and Mechler (2009) innovate by examining poverty and human development (the World Bank's Human Development Index, or HDI) and consumption, respectively, instead of the standard growth variables. The first paper shows a significant increase in poverty and a decline in the HDI in disaster-affected municipalities in Mexico; poverty increases by 1.5-3.6 percentage points. The second paper finds a small decrease in household consumption for low-income countries hit by disasters. Leiter et al. (2009) use European firm-level data to examine the impact of floods on the firms' capital stock, employment, and productivity. They find mixed results on the capital stock (depending on the percent of intangible assets), a positive short-term impact on employment, and a negative impact on productivity.

In summary, the emerging consensus in the literature is that natural disasters have, on average, a negative impact on short-term economic growth. Yet, the channels that are responsible for this economic slowdown have not been described methodically at all. An examination of these channels necessitates an attempt to determine whether these effects are transitory or permanent.

4.2 Long-run Growth Effects

¹² Fomby et al. (2009) conduct a similar investigation using panel VAR methodology.

¹³ Some recent modeling work (e.g., Hallegatte, 2008) provides a theoretical explanation for the effect observed by Loayza et. al. (2009).

Skidmore and Toya (2002), Noy and Nualsri (2007). The first paper uses the frequency of natural disasters for the 1960-1990 period for each country normalized by land size in a cross-sectional dataset, while the other uses a panel of five-year country observations, as in the extensive literature that followed the work by Barro (1997). As distinct from the literature described in the previous section, these papers investigate long-run trends.

Intriguingly, Skidmore and Toya (2002) and Noy and Nualsri (2007) reach diametrically opposite conclusions, with the former identifying expansionary and the latter contractionary disaster effects. More recently, Jaramillo (2009) finds qualified support for the Noy and Nualsri (2007) conclusion. Also, Raddatz (2009), using cumulative impulse response functions of the growth of real GDP per capita to different type of natural disasters, finds that in the long run, per capita GDP is 0.6 percent lower as a result of a single climatic event, although over 90 percent of the output cost occurs during the year of the disaster. In Raddatz's (2009) work, geological disasters do not have a statistically significant output effect either in the short or the long run (information on these papers is summarized in Table 2).

Skidmore and Toya (2002) explain their somewhat counterintuitive finding by suggesting that disasters may be speeding up the Schumpeterian "creative destruction" process that is at the heart of the development of market economies. Cuaresma et al. (2008) attempt to investigate this creative destruction hypothesis empirically by closely examining the evolution of R&D from foreign origin and how it is affected by catastrophic risk. They conclude that the creative destruction dynamic most likely only occurs in countries with high per capita income. For developing countries, disaster occurrence is associated with less knowledge spillover and a reduction in the amount of new technology being introduced.

Like Cuaresma et al. (2008), Hallegatte and Dumas (2009) critically examine the creative destruction hypothesis using a calibrated endogenous growth theoretical model. They conclude that disasters are never positive economic events and find that large disasters that overwhelm local reconstruction capacity actually lead to poverty traps.

When compared to the short-run research, the literature on the long-run effects of natural disasters is scant and its results inconclusive. Part of the reason for the scarcity of research in this area is the difficulty of constructing appropriate counterfactuals: what would have happened to the path of GDP growth in the absence of natural disasters? This is still, in our view, a very promising area of research.

Cavallo, Galiani, Noy and Pantano (2010) provide the most recent attempt to bridge that gap. They implement a new methodological approach based on a comparative event study approach. The idea is to construct an appropriate counterfactual –i.e., what would have happened to the path of gross domestic product (GDP) of the affected country in the absence of a natural disaster and to assess the disaster's impact by comparing the counterfactual to the actual path observed. Importantly, the counterfactuals are not constructed by extrapolating pre-event trends from the treated countries but rather by building a synthetic control group –i.e., using as a control group other untreated countries that, optimally weighted, estimate the missing counterfactual of interest. Using this methodology, they don't find any significant long-run effect of disasters (even very large disasters, whereby "large" is defined in relation to the distribution of direct damages caused by natural events). The exceptions are very large events that were also followed by radical political revolution (these are the cases of the Islamic Iranian Revolution (1979) and the Sandinista Nicaraguan Revolution (1979)). Only when these events are included in the sample, they find economically meaningful and statistically significant negative long run effects on GDP growth. For example, ten years after the disaster, the average GDP per capita of the affected countries is (on average) 10% lower that it was at the time of the disaster whereas it would be about 18% higher in the counterfactual scenario in which the disaster did not occur. However, although it is possible that the natural disasters affected the likelihood of the radical regime change that followed, the authors do not make such a causal claim. Therefore, it is possible that the economic consequences that they find came from the revolutions, and subsequent embargoes, rather than from the disasters. In any case,, the paper concludes that unless a natural disaster triggers a radical political revolution; it is unlikely to affect economic growth in the long run.

4.3 Other Economic Impacts

Almost all existing research focuses on domestic production (GDP) or on incomes; other impacts of disasters have been under-investigated. For example, when disasters are likely to generate significant inter-regional transfers or even international aid, a more precise accounting of their likely fiscal impact is necessary. Accurate estimates of the likely fiscal costs of a disaster are useful in enabling better cost-benefit evaluation of various mitigation programs. Another motivation to estimate the fiscal cost is to better enable governments to insure directly against

disaster losses, indirectly through the issuance of catastrophic bonds (CAT bonds), or through precautionary savings.

On the expenditure side, publicly financed reconstruction costs may be very different than the original magnitude of destruction of capital that occurred (Fengler, et al., 2008). On the revenue side of the fiscal ledger, the impact of disasters on tax and other public revenue sources has also seldom been quantitatively examined. Using panel VAR methodology, Noy and Nualsri (2008) estimate the fiscal dynamics likely in an "average" disaster; however, they acknowledge that the impacts of disasters on revenue and spending depend on the country-specific macroeconomic dynamics occurring following the disaster shock, the unique structure of revenue sources (income taxes, consumption taxes, custom dues, etc.), and large expenditures. Borensztein et al. (2009) utilize data from Belize to estimate in a calibrated model the likely fiscal insurance needs of a government. Barnichon (2008) calculates the optimal amount of international reserves for a country facing external disaster shocks using a similar methodology. ¹⁴

Several other papers examine various other facets of disaster impact. For example, Neumayer and Plümper (2007) observe that women and girls are much more vulnerable than men to disasters, in terms of lowered life expectancy, with large disasters having an especially unequal effect. Evans et al. (2009) examine the impact of storms on fertility and find that mild (strong) storms have a statistically observable positive (negative) effect on human fertility. Worthington and Valadkhani (2004) trace the impact of disasters on stock markets using event-study methodology and find mixed effects.

Heger et al. (2008) focus on all the Caribbean islands and find that as growth collapses in the aftermath of climatic events, the fiscal and trade deficits both deteriorate and the island economies of the region find it difficult to rebound. Yang (2008) and Bluedorn (2005) investigate the evolution of capital flows following disasters, and both conclude that disasters generate some inflows (mostly international aid; but also other types of flows like remittances).

_

¹⁴ See also Cardenas et al (2007) and Mechler et al (2009).

5. Case Studies of Disaster Impacts

Several research projects have examined the economic impact of specific disaster events. Examples are the 1995 Kobe earthquake in Japan (Horwich, 2000), the 1999 earthquake in Turkey (Selcuk and Yeldan, 2001), and Hurricane Katrina in 2005 (Hallegatte, 2008; and Vigdor, 2008). Most of these are descriptive, though some also construct calibrated models that simulate the dynamics of the economy after it is hit by the disaster and are therefore able to tentatively evaluate various policy responses. More recently, Cavallo et al. (2010) estimate Haiti's economic damage to fixed assets, extractable natural resources, and raw materials in the aftermath of the earthquake that struck the Caribbean country on January 12, 2010 —the most catastrophic natural disaster in modern records in terms of fatalities (relative to the country's population).

These analyses were typically written not very long after the event considered and thus report mostly on its short-term impact or the causes for some of the damages. If they do project or estimate long-run impacts, they are unable to separate them from other trends and shocks that would have occurred regardless of the disaster event. The case of Hurricane Katrina demonstrates this problem. Vigdor (2008), in a carefully constructed descriptive investigation of Katrina's impact on New Orleans, documents significant population declines. However, as he readily acknowledges, it is impossible to separate these declines from a general declining trend in the city's population that long predated Katrina (but which Katrina clearly accelerated).

Coffman and Noy (2009) investigate the long-term impact of a 1992 hurricane on the economy of a Hawaiian island. In this case, the long horizon available, the unexpectedness of the event, and the existence of an ideal control group subjected to almost identical conditions but not the hurricane itself, enables them to argue that in spite of massive transfers, it took nearly seven years for the island's economy to return to its pre-hurricane per capita income level. The hurricane also resulted in an out-migration of residents from which the island's population has not fully recovered. The island permanently "lost" about 15 percent of its population as a result of the hurricane, even though very few deaths were associated with the storm.

Numerous other papers have examined specific disaster cases, typically focusing on a specific question. The immigration patterns generated by a strong hurricane in El Salvador are examined by Halliday (2006). Vos et al. (1999) study Ecuador and its vulnerability to the El Niño weather pattern. Pettersen et al. (2005) study the shortcomings of the risk management

strategies in Chile, El Salvador and Peru. Cárdenas (2008) proposes an innovative financing scheme for catastrophic risk using Honduran circumstances as an example. Finally, another spate of papers provides evidence of specific transmission channels from natural disasters to economic outcomes that are usually clouded in aggregated econometric exercises Examples include: BLS (2006), Kroll et al (1991), Tierney (1997) and West and Lenze (1994).

6. Policies and Disasters

Perrow (2007), in a recent book on reducing catastrophic vulnerabilities in the United States, argues that public policy should focus on the need to "shrink" the targets: lower population concentration in vulnerable (especially coastal) areas, and lower concentration of utilities and other infrastructure in disaster-prone locations. This advice stems from the awareness that more *ex-post* assistance to damaged communities generates a "Samaritan's dilemma," i.e., an increase in risk-taking and a reluctance to purchase insurance when taking into account the help that is likely to be provided should a disaster strike. However, apart from these *ex-ante* 'shrink-the-target' policies, many other *ex-ante* and *ex-post* policies that can alleviate or worsen the economic impact of disasters will necessarily be weighed before and after any large event.

Besides policies that can reduce initial disaster damage, policies that can reduce the longer-term economic damage that disasters can wreak should also be contemplated. We have already observed that large disasters typically lead to reduced production and incomes, even if the exact distribution of these effects and their causes are not yet clear. Yet, as Freeman et al. (2003) observe, some of the other likely macroeconomic impacts of disasters may be a deteriorating trade balance, downward pressure on the exchange rate, and upward pressure on prices. How to deal with these likely dynamics is a policy question that also needs to be asked.

6.1 Ex-ante Insurance vs. Ex-post Disaster Financing

Kunreuther and Pauly (2009) survey some of the problems associated with *ex-ante* insurance coverage for large natural events: uncertainty with regard to the magnitude of potential loses, highly correlated risk among the insured, moral hazard that leads to excessive risk taking by the insured, and an adverse selection of insured parties caused by imperfect information. Their work

-

¹⁵ This is similar to the "moral hazard" problem common in insurance markets. Raschky and Weck-Hannemann (2007) define it as "charity hazard."

also distinguishes between unknown disasters (those for which the likelihood and the distribution of probable magnitudes are at least partially known) and the unknowable (those for which no information is available). Even though natural disasters are typically not unknowable, these problems still clearly lead to under-insurance. In all recent disasters, even in ones that happened in heavily insured countries like the United States, only a relatively small portion of actual damages was insured. For example, Hurricane Katrina led to insurance claims totaling \$46.3 billion; while the estimated damage of the storm was \$158.2 billion.¹⁶

Insurance for the public sector, in order to secure the availability of reconstruction expenditures, is also an important policy question. There is broad consensus on the need to design fiscal management policies to resist the stress caused by the occurrence of disasters. Freeman et al. (2003) consider ways to create the necessary fiscal space to deal with catastrophic risk. Among various alternatives, they advocate treating natural disasters as a contingent liability for the national government (although they are skeptical about this suggestion's practical feasibility, particularly in low-income countries). A more substantive initiative would be to implement an annual budgetary allocation to provide for natural disaster expenditure when needed. Mexico's FONDEN (Fondo Nacional de Desastres Naturales) provides this kind of fiscal provisioning against the risk of natural disasters. But these measures, while prudent, amount to forms of self-insurance, which may be very costly in the case of an economy with substantial borrowing costs.

Borensztein et al. (2009) argue that, in the case of developing countries exposed to large natural disasters, insurance—or debt contracts with insurance-like features—provides an attractive alternative to self-insurance.¹⁷ For example, they examine the vulnerability of Belize's public finance to the occurrence of hurricanes and the potential impact of insurance instruments in reducing that vulnerability. Through numerical simulations they show that catastrophic risk insurance significantly improves Belize's debt sustainability.

_

¹⁶ Katrina insurance claim data are from Kunreuther and Pauly (2009), while the figure for total damages is taken from EM-DAT. The Congressional Budget Office estimates \$70-130 billion as direct damages (excluding the cost of clean-up and repairs) for hurricanes Katrina and Rita.

¹⁷ In the case of temporary shocks, whose effect is reversed over time, and where countries do not face borrowing constraints in global markets during periods of economic distress, a strategy of borrowing and saving, such as those applied by stabilization funds, could be fully appropriate. Even in this case, there are caveats, as it all depends on the price charged for the market insurance (or whether that market exists). Ehrlich and Becker (1972) show that self-insurance and market insurance are substitutes and may coexist in equilibrium. See also Borensztein et al. (2005), and Hofman and Brukkof (2006).

Implementing disaster insurance in developing countries, however, faces three types of obstacles: paucity of markets, political resistance and inadequate institutional framework. For a number of reasons, markets have traditionally been insufficiently developed or simply nonexistent (more on this below). More recently, however, advances such as the development of parametric insurance policies have expanded the availability of coverage for countries and households (Cárdenas, 2008).¹⁸

Political reluctance to engage in insurance purchase derives from the fact that there is little short-run benefit to be gained from entering into insurance contracts. Insurance involves costs today and a possible payoff in the undetermined future, when the government may have already changed hands. In addition to these incentive problems, disasters are widely considered as "acts of God" (or natural phenomena), and politicians are often not blamed for their occurrence. Politicians and policy-makers therefore face very weak incentives for adopting relatively complex measures, such as purchasing market insurance, to offset some of the costs. Healy and Malhotra (2009) present evidence to support these conjectures even for the transparent and fairly stable political system of the United States. However, since governments are typically held accountable for their response to disasters, they have strong incentives to massively invest in *ex-post* assistance.

An inadequate institutional framework is associated with low policymaking capacity of governments in developing countries. In particular, Pettersen et al. (2005) raise doubts about the value of implementing sophisticated risk management instruments in a weak institutional environment with opaque asset management practices in the public sector, poor risk statistics, and inadequate systems for loss valuation and claim settlements. In their view, improved capacity for risk retention at the country level—to be achieved through sound fiscal management—is more important than the need to apply new instruments for risk transfer.

Of the three obstacles that deter the development of a catastrophic risk insurance market, the one related to market unavailability has been the most studied. The consensus is that governments in countries that are vulnerable to natural disasters appear to have only a limited set

¹⁸ Instead of basing payments on an estimate of the damage suffered, parametric insurance contracts establish the payout as a function of the occurrence or intensity of certain natural phenomenon, as determined by a specialized agency such as the U.S. National Hurricane Center or the U.S. National Earthquake Information Center. In this way, the transaction costs and uncertainty associated with insurance payments are considerably reduced. There is no need to verify and estimate damages, and no potential disagreement or litigation about the payouts. Moreover, the country has immediate access to the resources when the disaster takes place.

of options available to insure public finances against those risks, although progress is slowly being made. Hofman and Brukoff (2006), Cárdenas (2008), Andersen (2007) and Miller and Keipi (2005) survey some recent initiatives in this regard. The risk profile of catastrophe insurance claims differs from that of other insurance products. A company providing car insurance can easily diversify if it has many clients, since the volume of claims would then be highly predictable. In contrast, natural disasters are low-probability events that can cause extremely large losses when they occur and are thus not easily diversifiable in the same way as car insurance. This low level of diversification increases the cost of insurance. Its price is very volatile and fluctuates sharply every time there is a major catastrophic event that depletes reserves. Primary insurers need to transfer a considerable share of their catastrophe exposure to large reinsurers, and this increased reliance on reinsurers increases the cost of primary insurance, reducing its attractiveness and scope. 19

Private capital markets offer some complementary alternatives that may increase the availability of financing options as they continue to develop. The first capital market instrument linked to catastrophe risk ("cat bonds") was introduced in 1994 as a means for reinsurers to transfer some of their own risks to capital markets. Since then, their success has prompted governments and international institutions to explore their use as a mean of shielding government budgets from the impact of natural disasters.²⁰ A catastrophe bond is a tradable instrument that facilitates the transfer of the risk of a catastrophic event to capital markets. A typical structure is one in which the investors purchase a safe bond, such as a U.S. Treasury bond, for the desired amount of coverage and deposit it with a Special Purpose Vehicle (SPV) institution, which is legally distinct from the parties. The investors collect the interest on the bond plus the insurance premium that is paid by the insured party while the disaster does not occur. If the disaster strikes, however, their claim is extinguished and the SPV sells the bond and transfers the funds to the insured. In May 2006 and again in October 2009, the Mexican government obtained earthquake and hurricane insurance by means of cat bonds and a direct purchase of coverage from international reinsurers.²¹

¹⁹ In recent years, reinsurers themselves have also begun to rely more on capital markets to reduce their own exposure. ²⁰ See Andersen (2007).

²¹ In May 2006, the Mexican government obtained earthquake insurance by means of cat bonds and a direct purchase of coverage from international reinsurers for a total coverage of US\$ 450 million. The cat-bond issued then (for a total of US\$ 150 million in coverage) was the first to cover disaster risk in Latin America. The Mexican

While these are encouraging developments, the private catastrophic risk market is still in its infancy. And even if the supply side of risk financing instruments becomes fully developed, important questions remain unanswered. For example: What is the optimal level of insurance that countries should purchase given the cost of insurance, the menu of alternative financing options (self-insurance, ex-post debt accumulation, foreign aid, etc.), and country characteristics (access to external credit, macroeconomic environment, institutional quality, etc.)? What is the appropriate institutional set-up that ensures the proper functioning of insurance schemes while minimizing moral hazard and adverse selection? What is the appropriate role of the government vis-à-vis the private sector in catastrophe insurance markets? These are still open questions that warrant further analysis.

6.2 Monetary and Exchange Rate Policy

There has been very little research on the monetary aspects of disaster dynamics. As far as we are aware, even elementary questions such as, for example, the inflationary impact of a large disaster and the aid surge in its aftermath, have not been carefully examined. Open-economy questions, such as the impact of disasters on exchange rates (real or nominal) or the terms of trade have also not been examined empirically or analytically.

Keen and Pakko (2007) construct a dynamic stochastic general equilibrium model calibrated for the U.S. economy and the impact of Katrina, and evaluate the optimal response of monetary policy to a Katrina-like shock. They find, intriguingly, given public discussion and market perceptions at the time, that optimal monetary policy design should involve raising interest rates following a large disaster. They show that this result holds for both a Taylor-rule setting of interest rates, for optimal policy setting that replicates the efficient markets solution, and when the model includes nominal rigidities in both prices and wages. Keen and Pakko (2007) argue that this result arises because the anti-inflationary justification for the contractionary policy will trump any desire to temporarily expand output.

In possibly the only empirical paper on exchange rates and disasters, Ramcharan (2007) examines exchange rate policy and its affect on the damage inflicted by disasters. He estimates a

government has followed this initiative and introduced a new cat bond issue in October 2009 sponsored by FONDEN. This US\$ 290 million three year cat bond provides cover for earthquakes on the Pacific coast (US\$ 140 millions), Pacific hurricanes (US\$ 100 millions), and Atlantic hurricanes (US\$50 millions). Coverage will last for three years.

variant of equation (5), while controlling for the exchange rate regime and its interaction with the disasters. He finds consistent evidence that flexible exchange rate regimes provide a cushion that ameliorates the disaster's negative impact on growth. All of these policy questions, however, should only be evaluated while also accounting for the future likelihood and potential magnitude of disaster events.

7. Climate Change and Natural Disasters

There is a robust scientific consensus that human activity, particularly the burning of fossil fuels, is drastically altering the globe's climate. The Intergovernmental Panel on Climate Change (IPCC)²² states that: "Warming of the climate system is unequivocal, as is now evident from observations of increases in global average air and ocean temperatures, widespread melting of snow and ice, and rising global average sea level" (IPCC, 2007). By 2100, average global surface warming is projected to increase by between 1.8 degrees Celsius and 4 degrees Celsius depending on the success of emissions mitigation strategies, though some level of warming is expected regardless, even if all emissions were stopped today (IPCC, 2007).

The 2007 IPCC report also predicts that sea levels will rise between 0.18 and 0.59 meters by 2100. More recent predictions of global sea level rise are considerably more drastic, however, as more information on glacial melting has become available. Rahmstorf (2007), for example, predicts a sea level rise of 0.5 to 1.4 meters by 2100. In addition, the absorption of carbon in the ocean has led to increased acidity and has resulted in widespread decline in calcification of coral reefs. This coral bleaching in turn leads to destruction of reef systems that protect coastal areas from storm surges.

There is limited understanding of how global warming will affect storm activity. One of the necessary conditions for hurricane formation is ocean water temperature greater than 26°C to a depth of about 50 meters. Several studies posit that, as global sea surface temperatures rise, hurricanes may become more numerous or intense, or the range of hurricanes will increase to the north and south of the current "hurricane belt" (e.g., Webster et al., 2005).

The science, however, is not conclusive. The IPCC (2007) states "[t]here is observational evidence of an increase in intense tropical cyclone activity in the North Atlantic since about 1970, with limited evidence of increases elsewhere. There is no clear trend in the annual numbers of tropical cyclones. It is difficult to ascertain longer-term trends in cyclone activity, particularly prior to 1970." Elsner et al. (2008) suggest that warming temperatures allow for already strong storms to get even stronger. This suggests that while there may not necessarily be more storms, there will be more frequent strong storms. In general, however, the debate

28

²² The IPCC is a scientific body established by the World Meteorological Organization and the United Nations Environment Program to assess the risks and impacts of human-induced climate change.

continues over how global warming will affect storms in both potency and incidence.²³ In any case, the combination of sea level rise and deteriorated coral reef ecosystems will make coastal areas considerably more vulnerable to storms, regardless of whether they will be more frequent or more intense.

The impact of global climate change on the incidence of other types of natural disasters is even less well understood. The incidence of geophysical disasters is unlikely to be affected, but there is some evidence, mostly from model exercises, that droughts and floods will become more common and more severe (e.g., IPCC, 2007).

Hallegatte et al. (2007) construct a dynamic general equilibrium model that also includes the possibility of disequlibria during transient periods, and which specifically includes the occurrence of extreme weather-related events. As they point out, most estimates of the future effects of climate change examine the average likely change and stipulate from that on the smooth growth transition path for economic activity. However, as we observed above, the probability distribution of extreme events is also likely to change. Using their calibrated model, they calculate the economic amplification ratio (the multiplier from direct capital destruction to indirect economic losses). They show that future changes in the distribution of disasters have the potential to generate large amplification ratios and thus very large economic effects if disaster magnitudes exceed a certain threshold. Very large disasters, or a sequence of disaster events, can have the potential to overwhelm the reconstruction capacity of a country, leaving it stuck in a poverty trap.²⁴

8. Conclusions and Remaining Questions

The economics of natural disasters are important. In order to facilitate further necessary research on this topic, we summarized the state of this literature. We believe that large gaps in this literature remain. The EM-DAT, the only internationally comparable and available data on disasters, collects only limited information on conceivably too many events.²⁵ A more detailed accounting of the physical destruction wrought by large disasters and their human toll may prove to be very useful. We would especially like to be able to distinguish among residential damage,

²³ Doubts have also been raised over the quality of global databases on storm activity (e.g., Landsea et al., 2006).

²⁴ On the future losses due to climate change, there is a growing body of literature, including among others: Mechler et al (2009); Hallegatte (2009); Hallegatte et al (2008); Schmidt et al (2009).

²⁵ Since the threshold used to determine what constitutes a disaster is quite lenient, the dataset contains limited information on a large variety of events.

crop devastation, infrastructure damage, and destruction of manufacturing facilities in order to better address many of the questions that remain unanswered.

While the literature we reviewed examines the short- and long-run effects of disasters and provides detailed, if inconclusive, accounting of output dynamics, it does not provide any description of the channels through which disasters cause these output effects. An understanding of the channels of causality, in both the short and the long run, will surely enable more informed *ex-post* policymaking and even *ex-ante* preparation and mitigation.

We have presented some provisional evidence that the extent of adverse impact is related to the ability to mobilize significant funding for reconstruction. We have also shown that poorer countries are likely to suffer more from future disasters, but these countries are also unlikely to be able to adopt the counter-cyclical fiscal policies that can pay for reconstruction. This constraint will make disasters' adverse consequences more severe in poorer developing countries. A better-targeted reconstruction that is informed by the identified channels of transmission can potentially alleviate some of these resource constraints.

A further significant lacuna in the current state of our knowledge is the absence of any agreement regarding the long-run effects of these disasters. Whether these disagreements have any substantial real relevance to policy decisions can only be assessed when the channels of transmission and propagation for any long-run effects become more evident.

We have not reviewed the micro-development literature that has been examining the ways in which households (typically rural households) deal with sudden disaster events (e.g., Townsend, 1994; Udry, 1994; and Dercon, 2004). Whether these shed light on the channels of transmission is a possibility that needs to be further explored. Nor have we reviewed the literature on aid allocations following disasters and their impact. This literature was recently surveyed by Strömberg (2007) who also provides stylized facts on who gives relief, how much is given and who receives it.

The original exogenous aspect of the natural trigger (e.g., the storm or the earthquake) can also enable economists to examine more closely the importance of rare but large deviations from trend for various aspects of economic dynamics. This may be of special interest given the increasing realization among macroeconomists that one needs to model and carefully investigate

30

²⁶ Ilzetzki and Végh (2008) document counter-cyclical fiscal policy in richer countries and pro-cyclical policy in the developing world, probably driven by public credit constraints.

not only the smooth transitions and cycles of the macro-economy but also the rare but extreme-volatility events that have profound implications for the smoother "normal" path.²⁷ S everal recent papers, particularly Barro (2006 and 2009), Pindyck and Wang (2009), and Gabaix (2008), are already exploring many of these possibilities, but not necessarily within the context of natural disasters, their occurrence, or their impacts.

_

²⁷ See Krugman (2009) on the failure of the profession to weight carefully the possibility of large abnormal events.

References

- Albala-Bertrand J M. 1993. *Political economy of large natural disasters*. Oxford, United Kingdom: Clarendon Press.
- Anbarci, N., M. Escaleras, and C. A. Register. 2005. "Earthquake Fatalities: The Interaction of Nature and Political Economy." *Journal of Public Economics* 89: 1907–1933.
- Andersen, T. J. 2007. "Developing and Supporting the Use of Disaster-Linked Financial Instruments: The Role of the IDB in Latin America and the Caribbean." Inter-American Development Bank, Working Group on Disaster Risk Financing.
- Auffret, P. 2003. "High Consumption Volatility: The Impact of Natural Disasters?" World Bank Policy Research Working Paper 2962.
- Barrioneuvo, Alexei (2010). Chile Braces for a Major Economic Slowdown. New York Times, 3/15/2010.
- Barro R. 1997. *Determinants of economic growth: A cross-country empirical study*. Cambridge, United States: MIT Press.
- _____. 2006. "Rare Disasters and Asset Markets in the Twentieth Century." *Quarterly Journal of Economics* 121: 823-866.
- _____. 2009. "Rare Disasters, Asset Prices, and Welfare Costs." *American Economic Review* 99(1): 243–264
- Benson, C. and E. J. Clay. 2004. "Understanding the Economic and Financial Impacts of Natural Disasters." *Disaster Risk Management Series* No. 4. Washington DC, United States: World Bank.
- Besley, T. and R. Burgess. 2002. "The Political Economy of Government Responsiveness: Theory and Evidence from India." *Quarterly Journal of Economics* 117(4): 1415-1451.
- Bluedorn, J. C. 2005. "Hurricanes: Intertemporal Trade and Capital Shocks." Nuffield College Economics Paper 2005-W22.
- Borensztein, E., M. Chamon, and O. Jeanne, et al. 2005. "Sovereign Debt Structure for Crisis Prevention." IMF Occasional Papers 237. Washington, DC, United States: International Monetary Fund.
- Borensztein, E., E. Cavallo, and P. Valenzuela. 2009. "Debt Sustainability under Catastrophic Risk: The Case for Government Budget Insurance." *Risk Management and Insurance Review* 12 (2) 273-294.

- Bureau of Labor Statistics, 2006, The labor market impact of Hurricane Katrina: an overview, Monthly Labor Review, August 2006, 3
- Cardenas, V. 2008. Financiamiento de Riesgos Catastróficos Naturales. Research Department Working Paper # 663. Washington, DC: Inter-American Development Bank.
- Cavallo, E., A. Powell and O. Becerra (2010), Estimating the Direct Economic Damage of the Earthquake in Haiti. Forthcoming: Economic Journal
- Cavallo, E., Galiani, S., Noy, I. and J. Pantano (2010). "Catastrophic Natural Disasters and Economic Growth", Mimeos, Inter-American Development Bank: Washington, D.C.
- Coffman, M. and I. Noy. 2009. "Hurricane Iniki: Measuring the Long-Term Economic Impact of a Natural Disaster Using Synthetic Control." University of Hawaii Working Paper 09-05.
- Cuaresma, J.C., J. Hlouskova, and M. Obersteiner. 2008. "Natural disasters as Creative Destruction? Evidence from Developing Countries." *Economic Inquiry* 46(2): 214-226.
- Dacy, D.C., and H.C. Kunreuther. 1969. *The Economics of Natural Disasters*. New York, United States: Free Press.
- Dercon, S. 2004. "Growth and Shocks: Evidence from Rural Ethiopia." *Journal of Development Economics* 74(2): 309-329.
- ECLAC. 2003. Handbook for Estimating the Socio-economic and Environmental Effects of Disasters. United Nations Economic Commission for Latin America and the Caribbean.
- Eisensee, T. and D. Strömberg. 2007. "News Floods, News Droughts, and U.S. Disaster Relief." *Quarterly Journal of Economics* 122(2) 693–728.
- Elsner, J., J. Kossin, and T. Jagger. 2008. "The Increasing Intensity of the Strongest Tropical Cyclones." *Nature* 455: 92-95.
- Ehrlich, L., and G.S. Becker. 1972. "Market Insurance Protection." *Journal of Political Economy* 80: 623-648.
- Evans, R. W., H. Yingyao, and Z.Zhao 2009. "The Fertility Effect of Catastrophe: U.S. Hurricane Births." *Journal of Population Economics*, forthcoming.
- Fengler, Wolfgang, Ahya Ihsan and Kai Kaiser, 2008. Managing Post-Disaster Reconstruction Finance: International Experience in Public Financial Management. World Bank Policy Research Working Paper 4475.

- Fomby, T., Y. Ikeda and N. Loayza. 2009. "The Growth Aftermath of Natural Disasters." World Bank Policy Research Working Paper 5002. Washington, DC, United States: The World Bank.
- Freeman, P.K., M. Keen and M. Mani. 2003. "Dealing with Increased Risk of Natural Disasters: Challenges and Options." IMF Working Paper 03/197. Washington, D.C., United States: International Monetary Fund.
- Gabaix, X. 2008. "Variable Rare Disasters: An Exactly Solved Framework for Ten Puzzles in Macro-Finance." Working Paper#13724. Cambridge, MA, United States: National Bureau of Economic Research.
- Halliday T. 2006. "Migration, Risk and Liquidity Constraints in El Salvador." *Economic Development and Cultural Change* 54(4): 893925.
- Hallegatte, S., 2008: An adaptive regional input-output model and its application to the assessment of the economic cost of Katrina, *Risk Analysis* 28(3).
- Hallegatte, S., 2009, A Roadmap to Assess the Economic Cost of Climate Change with an Application to Hurricanes in the United States, in "Climate Change and Hurricane", Elsner and Jagger (Eds.), Springer.
- Hallegatte, S. and P. Dumas. 2009. "Can Natural Disasters have Positive Consequences? Investigating the Role of Embodied Technical Change." *Ecological Economics* 68(3): 777-786.
- Hallegatte, S., J.-C. Hourcade and P. Dumas. 2007. "Why Economic Dynamics Matter in Assessing Climate Change Damages: Illustration on Extreme Events." *Ecological Economics* 62(2), 330-340.
- Hallegatte S., N. Patmore, O. Mestre, P. Dumas, J. Corfee Morlot, C. Herweijer, R. Muir Wood, 2008b. Assessing Climate Change Impacts, Sea Level Rise and Storm Surge Risk in Port Cities: A Case Study on Copenhagen, OECD Environment Working Paper No. 3 ENV/WKP(2008)2, (updated version submitted to Climatic Change)
- Healy, A. and N. Malhotra. 2009. "Myopic Voters and Natural Disaster Policy." *American Political Science Review*, 103. 387-406.
- Heger, M., A. Julca, and O. Paddison. 2008. "Analysing the Impact of Natural Hazards in Small Economies: The Caribbean Case." UNU/WIDER Research Paper 2008/25.

- Hochrainer, S. 2009. "Assessing the Macroeconomic Impacts of Natural Disasters Are there Any?" World Bank Policy Research Working Paper 4968. Washington, DC, United States: The World Bank.
- Hofman, D., and P. Brukoff, 2006. "Insuring Public Finances against Natural Disasters: A Survey of Options and Recent Initiatives." IMF Working Paper 06/199. Washington, DC, United States: International Monetary Fund.
- Horwich G. 2000. "Economic Lessons of the Kobe Earthquake. *Economic Development and Cultural Change* 48(3): 521-542.
- IPCC, 2007. "Summary for Policymakers." In: *Climate Change 2007: Impacts, Adaptation and Vulnerability*. Contribution of Working Group II to the Fourth Assessment Report of the Intergovernmental Panel on Climate Change. M.L. Parry, O.F. Canziani, J.P. Palutikof, P.J. van der Linden and C.E. Hanson, Editors. Cambridge, United Kingdom: Cambridge University Press 7-22.
- Jaramillo, C. R. H. 2009. *Do Natural Disasters Have Long-Term Effects On Growth?*Manuscript. Bogotá, Colombia: Universidad de los Andes.
- Kahn M E. 2005. "The Death Toll from Natural Disasters: The Role of Income, Geography, and Institutions. *Review of Economics and Statistics* 87(2): 271–284.
- Keen, B. and M. Pakko. 2007. "Monetary Policy and Natural Disasters in a DSGE Model: How Should the Fed Have Responded to Hurricane Katrina?" St. Louis Fed: *Economics Working Paper* 2007-25.
- Kellenberg, D. K., and A. M. Mobarak. 2008. Does Rising Income Increase or Decrease Damage Risk from Natural Disasters? *Journal of Urban Economics* 63(3): 788–802.
- Kroll, C. A., Landis, J. D., Shen, Q., Stryker, S., 1991. Economic Impacts of the Loma Prieta Earthquake: A Focus on Small Business. Studies on the Loma Prieta Earthquake, University of California, Transportation Center.
- Krugman, P. 2009. "How Did Economists Get It So Wrong?" *New York Times Magazine*, 9/2/2009.
- Kunreuther, H. 1996. Mitigating Disaster Losses through Insurance. *Journal of Risk and Uncertainty*, 12(2):171-187.

- Kunreuther, H. and M. Pauly. 2009. "Insuring Against Catastrophes." In: F.X. Diebold, N.J. Doherty, and R.J. Herring, Editors. *The Known, the Unknown and the Unknowable in Financial Risk Management*. Princeton, NJ, United States: Princeton University Press.
- Landsea, C.W., B. A. Harper, K. Hoarau, and J. A. Knaff, 2006. "Can We Detect Trends in Extreme Tropical Cyclones?" *Science* 313(5785): 452-454.
- Leiter, A. M., H. Oberhofer, and P. A. Raschky. 2009. "Creative Disasters? Flooding Effects on Capital, Labor and Productivity within European Firms." *Environmental and Resource Economics* 43, 333–350.
- Loayza, N., E. Olaberría, J. Rigolini, and L. Christiansen. 2009. "Natural Disasters and Growth-Going Beyond the Averages." World Bank Policy Research Working Paper 4980. Washington, DC, United States: The World Bank.
- Mechler, R. 2009. "Disasters and Economic Welfare: Can National Savings Help Explain Post-disaster Changes in Consumption?" World Bank Policy Research Working Paper 4988. Washington, DC, United States: The World Bank.
- Mechler R. et al. (2009), A Risk Management Approach for Assessing Adaptation to Changing Flood and Drought Risks in Europe, Chapter 8, In: M. Hulme, H. Neufeldt (eds.). Making Climate Change Work for Us: European Perspectives on Adaptation and Mitigation Strategies. Cambridge University.
- Miller, S. and K. Keipi. 2005. "Strategies and Financial Instruments for Disaster Risk Management in Latin America and the Caribbean." Inter-American Development Bank, Washington D.C. Reference No. ENV-145.
- Neumayer, E. and T. Plümper T. 2007. "The Gendered Nature of Natural Disasters: the Impact of Catastrophic Events on the Gender Gap in Life Expectancy, 1981–2002." *Annals of the Association of American Geographers* 97(3): 551–566.
- Noy, I. 2009. "The Macroeconomic Consequences of Disasters." *Journal of Development Economics* 88(2): 221-231.
- Noy, I. and A. Nualsri. 2007. "What do Exogenous Shocks tell us about Growth Theories?" University of Hawaii Working Paper 07-28.
- _____. 2008. "Fiscal Storms: Public Spending and Revenues in the Aftermath of Natural Disasters." University of Hawaii Working Paper 08-09.

- Noy, I. and T. Vu. 2009. "The Economics of Natural Disasters in Vietnam." Journal of Asian Economics, forthcoming.Pelling, M., A. Özerdem, and S. Barakat. 2002. "The Macroeconomic Impact of Disasters." *Progress in Development Studies* 2(4): 283–305.
- Perrow, C. 2007. The Next Catastrophe: Reducing Our Vulnerabilities to Natural, Industrial, and Terrorist Disasters. Princeton, NJ, United States: Princeton University Press.
- Pettersen, I., J. M. Skjelvik, and N. A. Krokeide. 2005. "Exploiting International Financial Markets to Manage Natural Hazard Risks in Latin America." Inter-American Development Bank, Reference No. ENV-146.
- Pielke, Jr., R. A., Gratz, J., Landsea, C. W., Collins, D., Saunders, M., and Musulin, R., 2008. Normalized Hurricane Damages in the United States: 1900-2005. *Natural Hazards Review*, Volume 9, Issue 1, pp. 29-42.
- Pindyck, R. S. and N. Wang. 2009. "The Economic and Policy Consequences of Catastrophes." National Bureau of Economic Research Working Paper No. 15373.
- Plümper, T. and E. Neumayer (2009), 'Famine Mortality, Rational Political Inactivity, and International Food Aid', *World Development*, 37(1), 50-61.
- Raddatz C. 2007. "Are External Shocks Responsible for the Instability of Output in Low-Income Countries?" *Journal of Development Economics* 84(1): 155-187.
- _____. 2009. "The Wrath of God: Macroeconomic Costs of Natural Disasters." Manuscript.
- Ramcharan, R. 2007. "Does the Exchange Rate Regime Matter for Real Shocks? Evidence from Windstorms and Earthquakes." *Journal of International Economics* 73(1): 31–47.
- Raschky, P. A. 2008. "Institutions and the Losses from Natural Disasters. *Natural Hazards Earth Systems Science* 8: 627–634.
- Raschky, P. A. and H. Weck-Hannemann. 2007. "Charity Hazard—A Real Hazard to Natural Disaster Insurance?" *Environmental Hazards* 7: 321–329.
- Rasmussen, T. N. 2004. "Macroeconomic Implications of Natural Disasters in the Caribbean." IMF Working Paper WP/04/224.
- Rahmstorf, S. 2007. "A Semi-Empirical Approach to Projecting Future Sea-Level Rise." *Science* 315(5810): 368–370.
- Rodriguez-Oreggia, E., A. de la Fuente, and R. de la Torre et al. 2009. *The Impact of Natural Disasters on Human Development and Poverty at the Municipal Level in Mexico*. Manuscript.

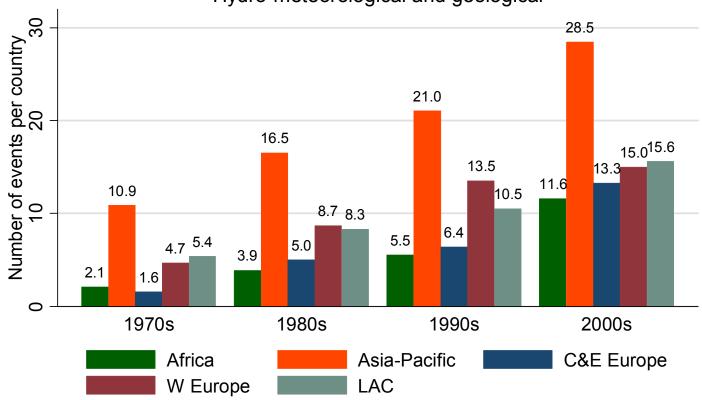
- Sadowski, N. C. and D. Sutter. 2005. "Hurricane Fatalities and Hurricane Damages: Are Safer Hurricanes More Damaging?" *Southern Economic Journal* 72(2): 422-32.
- Schmidt, S., Kemfert, C., Höppe, P., 2009. Tropical cyclone losses in the USA and the impact of climate change: A trend analysis based on data from a new approach to adjusting storm losses. Environmental Impact Assessment Review, advance online publication, published online 2 May 2009, doi:10.1016/j.eiar.2009.03.003
- Selcuk, F. and E. Yeldan. 2001. "On the Macroeconomic Impact of the August 1999 Earthquake in Turkey: a First Assessment." *Applied Economics Letters* 8: 483-488.
- Sen, A. 1981. *Poverty and Famines: An Essay on Entitlement and Deprivation*. Oxford, United Kingdom: Oxford University Press.
- Skidmore, M. and H. Toya. 2002. Do Natural Disasters Promote Long-run Growth? *Economic Inquiry* 40(4): 664-687.
- Skidmore M, Toya H., 2007. Economic development and the impacts of natural disasters. *Economic Letters* 94; 20-25.
- Skoufias, E. 2003. Economic Crises and Natural Disasters: Coping Strategies and Policy Implications. *World Development* 31(7), 1087–1102.
- Strobl, E. 2008. "The Economic Growth Impact of Hurricanes: Evidence from U.S. Coastal Counties." IZA Discussion Papers Series.
- Strömberg, D 2007. "Natural Disasters, Economic Development, and Humanitarian Aid." *Journal of Economic Perspectives* 21(3): 199–222.
- Townsend R. 1994. "Risk and Insurance in Village India." *Econometrica* 62(3): 539-591.
- Tierney, K., 1997. Business impacts of the northridge earthquake. Journal of Contingencies and Crisis Management 5, 87–97.
- Tschoegl, L. 2006. "An Analytical Review of Selected Data Sets on Natural Disasters and Impacts." UNDP/CRED Working Paper.
- Udry, C. 1994. "Risk and Saving in Northern Nigeria." *American Economic Review* 85(5): 1287-1300.
- Vigdor, J. 2008. "The Economic Aftermath of Hurricane Katrina." *Journal of Economic Perspectives* 22(4): 135–154.
- Vos, R., M. Velasco, and E. de Labastida. 1999. "Economic and Social Effects of El Niño in Ecuador, 1997-1998." Inter-American Development Bank Technical Paper POV-107.

- Webster, P. J., G. J. Holland, J. A. Curry, and H. R. Chang. 2005. "Changes in Tropical Cyclone Number, Duration, and Intensity." *Science* 309 (5742): 1844-1846.
- West, C.T., and Lenze, D.G., (1994), "Modeling the regional impact of natural disasters and recovery: a general framework and an application to hurricane Andrew," International Regional Science Review, 17, 121–150. Worthington, A. and A. Valadkhani. 2004. "Measuring the Impact of Natural Disasters on Capital Markets: An Empirical Application using Intervention Analysis. *Applied Economics* 36:2177-2186.
- Yang, D. 2008. "Coping With Disaster: The Impact of Hurricanes on International Financial Flows." *B.E. Journal of Economic Analysis and Policy* 8(1):13.

Figure 1a. Incidence of Natural Disasters by Region, 1970-2008

Total number of disasters by region

Hydro-meteorological and geological

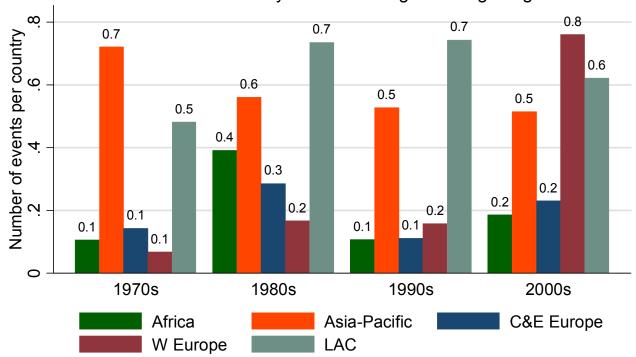


Note: 2000's figures were adjusted to account for the fewer number of years in the decade Source: Authors' calculations based on data from EM-DAT database.

Figure 1b. Incidence of "Large" Natural Disasters by Region, 1970-2008

Total number of large disasters by region

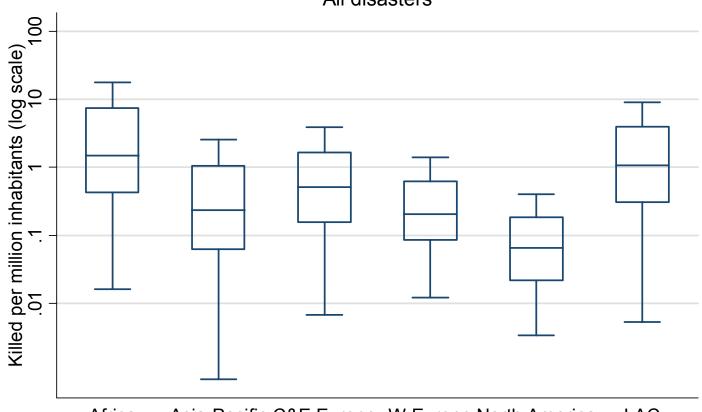
Over the mean - Hydro-meteorological and geological



Note: 2000's figures were adjusted to account for the fewer number of years in the decade Source: Authors' calculations based on data from EM-DAT database.

Figure 2. Distribution of Fatalities by Regions, 1970-2208

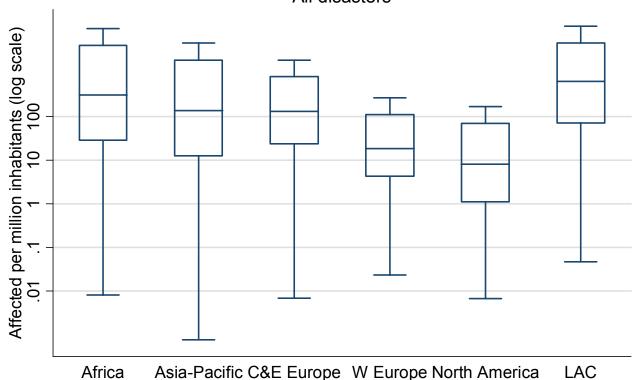
Distribution of fatalities by natural disasters 1970-2008 All disasters



Africa Asia-Pacific C&E Europe W Europe North America LAC Source: Authors' calculations based on data from EM-DAT and WDI databases.

Figure 3. Distribution of Affected by Regions, 1970-2008

Distribution of affected by natural disasters 1970-2008 All disasters



Africa Asia-Pacific C&E Europe W Europe North America LAC Source: Authors' calculations based on data from EM-DAT and WDI databases.

Figure 4. Distribution of Direct Economic Damages by Region, 1970-2008

Distribution of damages by natural disasters 1970-2008 All disasters



Africa Asia-Pacific C&E Europe W Europe North America LAC Source: Authors' calculations based on data from EM-DAT and WDI databases.

Figure 5. Concentration of Fatalities by Region, 1970-2008

Fatalities by Natural disasters 1970 - 2008 All disasters

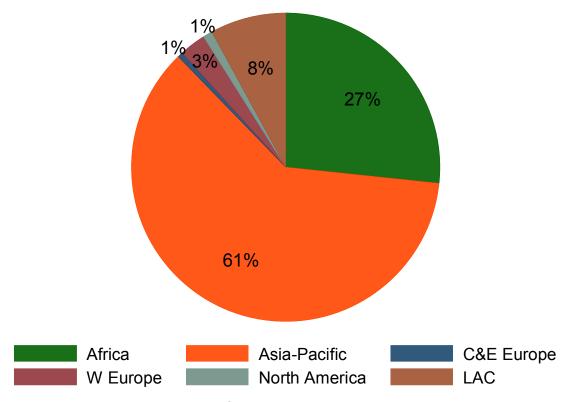


Figure 6. Concentration of Affected by Region, 1970-2008

Affected by Natural disasters 1970 - 2008

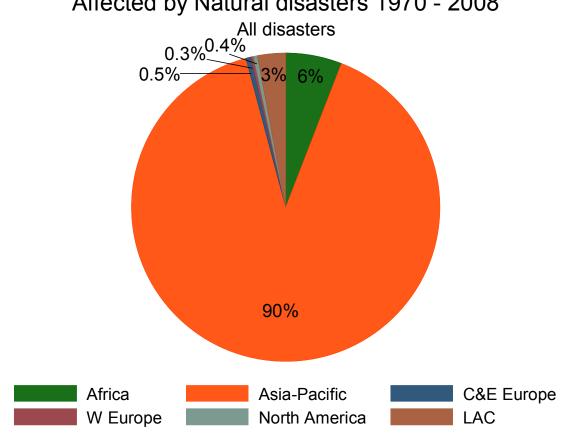


Figure 7. The Causes of Affected by Type of Event, 1970-2008

Affected by Natural disasters 1970 - 2008 All disasters

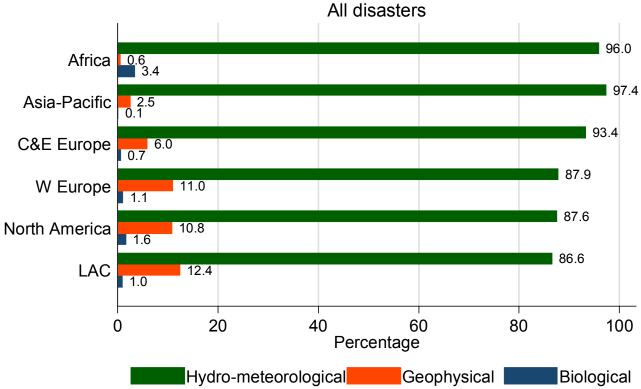


Figure 8. The Causes of Fatalities by Type of Event, 1970-2008

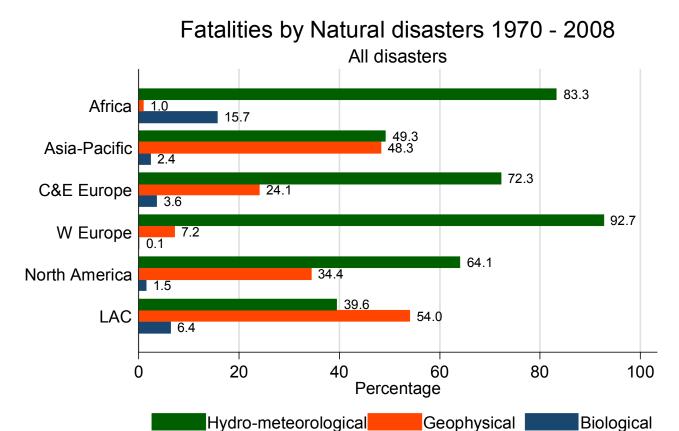


Table 1. Short-Run Disaster Effects on GDP

Paper	Conclusion	Estimated effect (1)
Albala-Bertrand (1993)	Disasters have a neutral or positive effection economic growth.	ct Difference between averages: 0.4 percent (2)
Raddatz (2007)	real per-capita GDP. Geological events d not have a significant impact.	ce Climatic: about -2 percent of GDP per capita (3) lo Humanitarian: about -4% of GDP per capita Geological. Not significant
Strobl (2009)	Hurricanes have a negative impact of county growth, although counties show smaller recovery the following year.	on Immediate impact: -0.8 percent of per capita a income (4) Impact one year after: 0.2% of per capita income
Loayza et al. (2009)	Disasters have differential effects of economic growth. They are more advers for developing countries.	
Noy (2009)	property damaged, but not when	on For OECD countries: short run effect: 1.33 percent of GDP; Cumulative effect 1.99% of GDP (6) en er For developing countries: short run effect: -9.7 percent of GDP; cumulative effect -11.7% of GDP
Rodriguez-Oreggia et al. (2009)	There is a significant impact from natural disasters on reducing the Human Development Index (HDI) and also concreasing poverty levels.	al HDI: going back about 2 years of development (7)
Leiter et al. (2009)	higher growth of total assets ar employment than firms in unaffecte	wMarginal effect of a flood on total assets (3rd adquartile of share of intangible assets): 2.6% of editotal assets (8) or Marginal effect of a flood on employment (3rd quartile of share of intangible assets): 4.7 percent of employment
Mechler (2009)	Losses caused by natural disasters do nexplain changes in consumption However, adjusting savings for disaster effects helps in better explaining post disaster changes in consumption especially for low-income countries.	ot n. er Not significant coefficients ⁽⁹⁾
Hochrainer (2009)	Natural disasters have a negative impa on GDP.	ct-0.5% of GDP after the first year, -4 percent of GDP after 5 years (10)

⁽¹⁾ A positive (negative) value means an increase (decrease) of the dependent variable. Estimated effect column only reports statistically significant estimates.

⁽²⁾ Table 3.6 in paper.

⁽³⁾ Figure 3, panels D, E and F in paper.

⁽⁴⁾ Table 3, column 6 in paper.

⁽⁵⁾ Effects for developing countries. Chart 2 column 1 in paper.

⁽⁶⁾ Table 5, rows 1 and 2 in paper.

⁽⁷⁾ Table 2, column 9 in paper.
(8) Table 8, columns 8.1 and 8.2 in paper.
(9) Table 5 in paper.

⁽¹⁰⁾ Table 3, columns 2 and 6 in paper.

Table 2. Long-Run Growth Effects

Paper	Conclusion	Estimated effect (1)
	Climatic events have a positive relationship Climatic Events: 0.42 percent of GDP (2)	
Skidmore and Toya (2002)	with long run growth. Geological events has negative or neutral effect	^a Geological Events: -0.32 percent of GDP
Noy and Nualsri (2007)	A shock to the killed variable results in decreased growth rate while a shock to the damages variable does not seem to have	e population: -6.58 ⁽³⁾
	much statistically observable effect on longrun growth.	g Estimated coefficient, damages as ratio of GDP: Not significant
Cuaresma et al. (2008)	Natural disasters are negatively correlated to Natural disaster frequency coefficient: - the technological transfer between developing 0.69 (4)	
	and developed countries.	Natural disaster loss coefficient: -0.28 (5)
Raddatz (2009)	Climatic disasters have a negative impact on Climatic0.6 percent of GDP per capita per capita GDP. Geological events do not ⁽⁶⁾ have a significant impact. This effect is	
	greater for smaller economies.	Geological. Not significant

⁽¹⁾ A positive (negative) value means an increase (decrease) of the dependent variable. Estimated effect column only reports statistically significant estimates.

⁽²⁾ Effects calculated by authors assuming a shock of one standard deviation reported in the paper in table C1.(2) and impact from table 4, column 2.

⁽³⁾ Table 2, columns 2 and 3 in paper.

⁽⁴⁾ Table 2, column 1 in paper.

⁽⁵⁾ Table 3, column 1 in paper.

⁽⁶⁾ Figure 4 in paper.