FEP WORKING PAPERS

Research – Work in Progress – n. 198, January 2006

How to control market power of activity centres? A theoretical model showing the advantages of implementing competition within organizations

Samuel Cruz Alves Pereira and Pedro Cosme Costa Vieira



Faculdade de Economia da Universidade do Porto Rua Dr. Roberto Frias, 4200-464 Porto | Tel. 225 571 100 Tel. 225571100 | www.fep.up.pt

How to control market power of activity centres? A theoretical model showing the advantages of implementing competition within organizations

Samuel Cruz Alves Pereira (samuel@fep.up.pt) Pedro Cosme Costa Vieira (pcosme@fep.up.pt) Faculdade de Economia do Porto R. Dr. Roberto Frias, s/n 4200-464 Porto, Portugal

Abstract: One important issue in firms' governance is how to create incentives so that activity centres can become more efficient. In this paper, we first introduce an agency contract where the salary of the manager of an activity centre that produces an intermediate product is dependent of its performance. Secondly, we add competition within the organization. This latter point is new in the literature. We then develop a "static analysis" comparing a firm that has only one activity centre producing an intermediate product with another firm that has two activity centres producing the same intermediate product, in a context where the technology manifests increasing returns to scale. We conclude that the introduction of internal competition makes the firm globally more efficient, even though it cannot fully explore the existence of increasing returns to scale.

Keywords: Activity centres, internal market power, firm efficiency.

JEL codes: M11, M41

1. Introduction

In a systemic analysis, an organization is a space that internalizes the transactions that are globally more efficient to undertake within it than in the market (Coase, 1937). The transaction costs considered in the literature are information, implementation, negotiation, and information costs. But, even if there were no costs in using the market, there are benefits with the accomplishment of transactions within the organization (Conner, 1991).

On the other hand, each organization is subject to an environment in continuous change, which is reflected in the variation of prices of inputs and outputs. Therefore, it is necessary to implement management strategies that supply permanently information on the relative efficiency of each transaction in order to ascertain which transactions should be internalized and/or externalized. However, there is dependence between transactions, so implying that it is not always possible to determine the relative efficiency of each transaction. In this context, it is necessary to identify, first, the dependence among transactions and, second, mutually independent sub-systems. The analysis of the efficiency of these sub-systems, designed as activity centres, is one of the basic concerns of the management accounting and control systems (Kaplan and Cooper, 1998).

Given that an activity centre use inputs that are the outputs of other activity centres, it is necessary to determine the transfer price of each intermediate product/service in order allocate resources efficiently (Atkinson, 1987). Since both variable and fixed cost costs have to be covered, the problem of the determination of the transfer price, as well as the corresponding distribution of costs, is identical to the macroeconomic problem of determination of the price in a planned economy (Ijiri, 1968, Livingstone, 1969, Farag, 1967, 1968, and Kaplan, 1973), which uses the input-output analysis of Leontief (1941). According with this perspective, the organization is managed centrally, where activity centres are planned in order to maximize the overall profit.

However, the organization can only be managed efficiently if there is perfect information (Hayek, 1945). Although the absence of perfect information can be partially resolved in perfectly competitive markets, where economic agents disclose their private information, within the organization this is not possible because activity centres are monopolists, and so do not have incentives to disclose their private information. Since the curve of production possibilities of activity centres (the efficient curve) is not known, it is not possible to affect efficiently resources based on financial criterions. Hence, the determination of the transfer

price, and so the global allocation of resources, depends, to a great extent, on the capacity of each group in generating "false information" and in using its market power within the organization. This perspective, although partially covered by the agency theory (Alchian and Demsetz, 1972, Rajan, 1992), has been little explored in literature.

In this work we compare the problem of allocation of resources in two organizations that have to produce an intermediate product/service. In one organization the intermediate product/service is produced by a single activity centre, i.e. the activity centre is a monopolist. In the other organization the intermediate product/service is produced by two identical activity centres, i.e. we have a duopoly. We show that the existence of market power, which occurs when the intermediate product/service is produced by a single activity centre, affects negatively the efficiency of the organization. In particular, we show that although the existence of increasing returns to scale might a priori justify the existence of only one activity centre producing the intermediate product/service, the introduction of competition through the duplication of activity centres can make the organization more efficient.

2. The theoretical model

Assume a firm that produces one intermediate product and two final products. The firm is organized in three activity centres. One activity centre produces the intermediate product while the other two produce the final products. Denote the intermediate output by I_1 and the final products by F_1 and F_2 . The firm produces each final product using two inputs: the intermediate product I_1 and input I_2 , which is acquired in the market (e.g., energy). The intermediate product I_1 uses two inputs, the work of the manager responsible for this centre, L, and input I_2 (see figure 1).

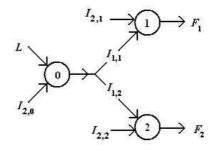


Figure 1: Firm's production layout

Assume also that the technology is *Cobb-Douglas*. The two final products use a technology with constant returns to scale, while the intermediate product uses a technology with increasing returns to scale. Therefore, the technology is represented by:

$$\begin{cases} I_{1} = A_{0} L^{j} I_{2,0}^{x-j} , 0 < j < x, x \ge 1 \\ S_{1} = A_{1} I_{1,1}^{a} I_{2,1}^{(1-a)} , 0 < a < 1 \\ S_{2} = A_{2} I_{1,2}^{b} I_{2,2}^{(1-b)} , 0 < b < 1 \end{cases}$$
(1)

where $I_{2,o}$ denotes the quantity of input I_2 used in the production of the intermediate product, $I_{i,j}$ denotes the quantity of input I_i used in the production of the final product F_j , L denotes the work of the manager and A_0 , A_1 and A_2 are constants. The market demand curves of the two final products are linear decreasing and given by:

$$\begin{cases}
D_1 = a_1 - b_1 \ p_1 \\
D_2 = a_2 - b_2 \ p_2
\end{cases}$$
(2)

where p_i is the price of the final product F_i and a_1 and a_2 are constants. The price of input I_2 , traded in a perfectly competitive market, is given by w_2 . It is assumed that the transfer price of input I_1 is the average cost of production, w_1 . The average cost of production depends on both the cost of input I_2 and the salary of the manager. The salary of the manager is equal to a fixed component, W_0 , plus a variable component, which increases with the output of the intermediate input I_1 and depends on the difference between the *standard* cost, w_1^s , and the cost of production excluding the variable component of the salary, w_1^f , where $w_1^f = (I_{2,0} w_2 + W_0)/I_1$. Hence, the salary of the manager is given by:

$$W = W_0 + k_1 (w_1^s - w_1^f) I_1 = W_0 (1 - k_1) + k_1 (w_1^s I_1 - I_{2,0} w_2), \ 0 < k_1 < 1$$
(3)

The actual average cost of production of the intermediate product is given by:

$$w_{1} = \frac{I_{2,0} w_{2} + W_{0} + k_{1} (w_{1}^{s} - w_{1}^{f}) I_{1}}{I_{1}} = (1 - k_{1}) \frac{I_{2,0} w_{2} + W_{0}}{I_{1}} + k_{1} w_{1}^{s}$$
(4)

Since the transfer price of the intermediate product equals the actual average cost of production, the activity centre obtains not profit. Therefore, the profit of the firm, π , equals the sum of the profits of the activity centres that produce the final products, π_1 and π_2 . Formally, we have:

$$\boldsymbol{p} = \boldsymbol{p}_{1} + \boldsymbol{p}_{2}, \quad \begin{cases} \boldsymbol{p}_{1} = S_{1}(I_{1,1}, I_{2,1}) \ p_{1}(S_{1}) - (I_{1,1} \ w_{1} + I_{2,1} \ w_{2}) \\ \boldsymbol{p}_{2} = S_{2}(I_{1,2}, I_{2,2}) \ p_{2}(S_{2}) - (I_{1,2} \ w_{1} + I_{2,2} \ w_{2}) \end{cases}$$
(5)

Using (1) and (2), the profit function of the activity centre that produces the final product F_1 , p_1 , is given by:

$$\boldsymbol{p}_{1} = A_{1} I_{1,1}^{a} I_{2,1}^{(1-a)} \frac{\left(a_{1} - A_{1} I_{1,1}^{a} I_{2,1}^{(1-a)}\right)}{b_{1}} - \left(I_{1,1} w_{1} + I_{2,1} w_{2}\right)$$
(6)

The optimal quantities $I_{1,1}$ and $I_{2,2}$ are then the solution to:

$$\begin{cases} \frac{d\boldsymbol{p}_{1}}{dI_{1,1}} = 0 \\ \frac{d\boldsymbol{p}_{1}}{dI_{2,1}} = 0 \end{cases} \iff \begin{cases} \frac{\boldsymbol{a}}{b_{1} I_{1,1}} \left[S_{1} a_{1} - 2 S_{1}^{2} \right] = w_{1} \\ \frac{(1-\boldsymbol{a})}{b_{1} I_{2,1}} \left[S_{1} a_{1} - 2 S_{1}^{2} \right] = w_{2} \end{cases}$$

$$(7)$$

After simplifying (7), we obtain the demand of inputs I_1 and I_2 by the activity centre that produces the final product F_1 :

$$\begin{cases} I_{1,1} = \frac{w_2}{w_1} \frac{\mathbf{a}}{1 - \mathbf{a}} I_{2,1} \\ I_{2,1} = \frac{m \, a_1 \, (1 - \mathbf{a}) - w_2 \, b_1}{2 \, m^2 \, (1 - \mathbf{a})}, & m = A_1 \left(\frac{w_2}{w_1} \frac{\mathbf{a}}{1 - \mathbf{a}} \right)^{\mathbf{a}} \end{cases}$$
(8)

In a similar way we obtain the demand of inputs I_1 and I_2 by the activity centre that produces the final product F_2 . The demand of input I_1 is then given by:

$$I_1 = I_{1,1} + I_{1,2} \tag{9}$$

Using expressions (1) and (4), the actual average cost at the activity centre that produces input I_1 can be rewritten as depending on the effort of the manager and the demand of input I_1 :

$$w_{1}(L, I_{1}) = (1 - k_{1}) \frac{\left(\frac{I_{1}}{A_{0} L^{j}}\right)^{\frac{1}{\mathbf{x} - j}}}{I_{1}} w_{2} + W_{0}}{I_{1}} + k_{1} w_{1}^{s}$$
(10)

Considering (3), and assuming that the disutility of effort is given by $k_2 L^2$, the effort exerted by the manager at the activity centre that produces input I_1 results from the resolution of the following optimization problem:

$$M_{L}ax[W(L, I_{1}) - k_{2} L^{2}] = M_{L}ax\left[W_{0}(1 - k_{1}) + k_{1}\left(w_{1}^{s}I_{1} - \left(\frac{I_{1}}{A_{0} L^{j}}\right)^{\frac{1}{s-j}}w_{2}\right) - k_{2} L^{2}\right]$$
(11)

It is worth noting that the effort exerted by the manager alters (using (10)) the actual average cost at the activity centre that produces input I_1 , while this changes (using (8)) the demand of inputs I_1 and I_2 by the activity centres that produces the final products. The final solution to the problem results from the resolution of the system of non-linear equations represented by expressions (9) and (11).

3. Properties of the model

We start with considering the case where there is only one activity centre producing the intermediate product I_1 . We use simulation methods because the analytic manipulation of the problem is difficult and removes clarity. Future research might explore the analytic properties of the model.

Case 1 (There is only one activity centre producing the intermediate product I_1)

In this case, the activity centre that produces the intermediate product acts as a monopolist. Hence, the demand is given by expression (9).

Assuming that $w_1^s = 2$, $w_2 = 1$, $A_0 = 2$, $A_1 = A_2 = 1$, $\mathbf{a} = \mathbf{b} = \mathbf{j} = 0.5$, $\mathbf{x} = 1.1$, $W_0 = 1$, $k_2 = 1$, $a_1 = a_2 = 5$ e $b_1 = b_2 = 1$, we next represent the profit of the firm, the average cost of the intermediate output and the effort exerted by the manager as the parameter k_1 changes.

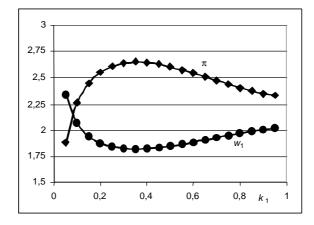


Figure 2: Firm's profit and average cost of the intermediate output

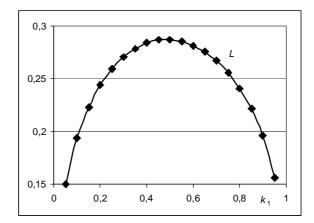


Figure 3: Effort exerted by the manager

Since that the activity centre that produces the intermediate product is monopolist, the effort the manager exerts is relatively small, unless the owner of the firm pays to the manager a relative high percentage of the difference between the standard cost and the actual cost. The simulation results show that the profit of the firm is maximized when the owner pays to the manager, as a variable component of the salary, approximately 35% of the difference between the standard cost and the actual cost. Hence, the manager increases his effort and the average cost reduces. In a sense, we obtain a better congruence between owner interests and manager interests.

Case 2 (There are two activity centres producing the intermediate product I_1)

One way of reducing the market power that results from the fact that there is only one activity centre producing the intermediate output is by introducing another competitor within the organization. In this case, each activity centre might have a different average cost of production. Moreover, the activity centres that buy the intermediate products choose first the centre that practices a lower average cost. In figure 4 we represent the organization of the activity centres.

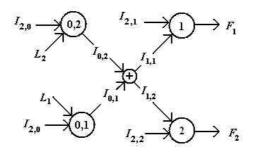


Figure 4: Firm's production layout

In this case, each activity centre producing the intermediate product produces only a part of the demand of input I_1 . Assuming that the average cost and the quantity produced at activity centre (0, j), j = 1, 2 are, respectively, $w_{0,j}$ and $I_{0,j}$, the overall average cost of the intermediate product, which will be used by the activity centres that produce the final products, is given by:

$$w_1 = \frac{w_{0,1} I_{0,1} + w_{0,2} I_{0,2}}{I_1}$$
(12)

Where $I_1 = I_{0,1} + I_{0,2}$ As observed above, it is assumed that the activity centre that has a lower average cost produces a higher quantity. Moreover, the distribution between the two activity centres is, by assumption, given by:

~

$$\begin{cases}
I_{0,1} = \frac{w_{0,2}}{w_{0,1} + w_{0,2}} \\
I_{0,2} = \frac{w_{0,1}}{w_{0,1} + w_{0,2}}
\end{cases}$$
(13)

Considering the same values used in Case 1, except that $W_0 = 0.5$ (w_1 ' = 2, $w_2 = 1$, $A_0 = 2$, $A_1 = A_2 = 1$, a = b = j = 0.5, x = 1.1, $W_0 = 0.5$, $k_2 = 1$, $a_1 = a_2 = 5$ e $b_1 = b_2 = 1$), we next represent the profit of the firm, the average cost of the intermediate product and the effort exerted by the manager as the parameter k_1 changes.

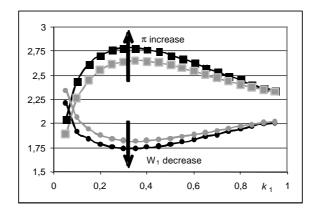


Figure 5: Increase of the profit and decrease of the average cost of the intermediate output when there are two activity centres producing the intermediate output

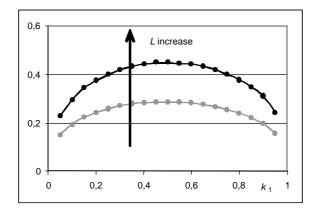


Figure 6: Increase of the effort exerted by the (two) managers responsible for the activity centres that produce the intermediate output

As figure 5 shows, the profit of the firm is maximized when the owner pays to the two managers, as a variable component of the salary, approximately 35% of the difference between the standard cost and the actual cost. More importantly, the profit of the firm increases when we introduce competition, although there are increasing returns to scale in the production of the intermediate output ($\mathbf{x} = 1.1 > 1$).

4. Conclusion

It is well known that the absence of competition in the markets induces a loss of economic welfare. Similarly, within organizations, the market power that results from the fact that an intermediate product is produced by a single activity centre induces an inefficient allocation

of resources. This occurs because the activity centre does not have incentives to disclose information concerning the (efficient) curve of production possibilities. Consequently, the power to impose the transfer price is the main factor affecting the allocation of resources.

Although it might be a priori more efficient to use a single activity centre to produce an intermediate input when there are increasing returns to scale, in this work we show that this is not always the case. Thus, comparing a firm that has a monopolist activity centre producing an intermediate product with another firm where the same intermediate product is produced by two activity centres, we show that, even if there are increasing returns to scale, the firm might become more efficient duplicating activity centres.

The great question we should pose is to know how the production processes should be modified so that it is possible the existence of a great number of activity centres operating in competition.

Bibliography

- Alchian, A. A., e H. Demsetz (1972), "Production, information costs, and economic organization", *American Economic Review*, 62, pp. 772-795.
- Atkinson, A. A. (1987), *Intra-firm Cost and Resource Allocations: Theory and Practice*, The Canadian Academic Association: Toronto.
- Barney, J. B., e W. Lee (1998), "Governance under uncertainty: Transaction costs, real options, learning, and property rights", trabalho apresentado no *Annual Meeting of the Academy of Management: San Diego*.
- Coase, R. (1937), "The Nature of the Firm", Economica, 4, pp. 386-405.
- Conner, K. R. (1991), "A historical comparison of resource-based theory and five schools of thought within industrial organization economics: Do we have a new theory of the firm?", *Journal of Management*, 17, pp. 121-154.
- Farag, S. (1967), *Input-Output Analysis: Application to Business Accounting*, Center for International Education and Research in Accounting, University of Illinois.
- Farag, S. (1968), "A Planning Model for the Divisionalized Enterprise", *The Accounting Review*, pp. 312-320.

- Hayek, F.A. (1945), "The Use of Knowledge in Society", American Economic Review, 35, pp. 519-30
- Ijiri, Y. (1968), "An Application of Input-Output Analysis to Some Problems in Cost Accounting", *Management Accounting*, pp. 49-61.
- Kaplan, R. (1973), "Variable and Self Service Costs in Reciprocal Allocation Models", *The Accounting Review*, pp. 738-748.
- Kaplan, R. and Cooper, R. (1998), *Cost and Effect: Using integrated cost systems to drive profitability and performance*, Harvard Business School Press: Massachusetts.
- Leontief, W. (1941), *The Structure of American Economy, 1919-1929*, Harvard University Press: Cambridge, (Second Ed. 1951, Oxford University Press: NY).
- Livingstone, J. L. (1969), "Input-Output Analysis for Cost Accounting, Planning and Control", *The Accounting Review*, pp.48-64.
- Rajan, M. (1992), "Cost allocation in multi-agent settings", *The Accounting Review*, pp. 527-545.
- Sanchez, R. (1998), "Uncertainty, flexibility, and economic organization: Foundations for an options theory of the firm", trabalho apresentado na *DRUID Summer Conference: Copenhagen Business School.*

Recent FEP Working Papers

Nº 197	Maria de Fátima Rocha and Aurora A.C. Teixeira, <u>College cheating in</u> <u>Portugal: results from a large scale survey</u> , December 2005
Nº 196	Stephen G. Donald, Natércia Fortuna and Vladas Pipiras, <u>Local and</u> <u>global rank tests for multivariate varying-coefficient models</u> , December 2005
Nº 195	Pedro Rui Mazeda Gil, <u>The Firm's Perception of Demand Shocks and</u> <u>the Expected Profitability of Capital under Uncertainty</u> , December 2005
Nº 194	Ana Oliveira-Brochado and Francisco Vitorino Martins, <u>Assessing the</u> <u>Number of Components in Mixture Models: a Review.</u> , November 2005
Nº 193	Lúcia Paiva Martins de Sousa and Pedro Cosme da Costa Vieira, <u>Um</u> <u>ranking das revistas científicas especializadas em economia regional e</u> <u>urbana</u> , November 2005
Nº 192	António Almodovar and Maria de Fátima Brandão, <u>Is there any</u> progress in Economics? Some answers from the historians of economic thought, October 2005
Nº 191	Maria de Fátima Rocha and Aurora A.C. Teixeira, <u>Crime without</u> <u>punishment: An update review of the determinants of cheating among</u> <u>university students</u> , October 2005
Nº 190	Joao Correia-da-Silva and Carlos Hervés-Beloso, <u>Subjective</u> <u>Expectations Equilibrium in Economies with Uncertain Delivery</u> , October 2005
Nº 189	Pedro Cosme da Costa Vieira, <u>A new economic journals' ranking that</u> <u>takes into account the number of pages and co-authors</u> , October 2005
Nº 188	Argentino Pessoa, <u>Foreign direct investment and total factor</u> <u>productivity in OECD countries: evidence from aggregate data</u> , September 2005
Nº 187	Ana Teresa Tavares and Aurora A. C. Teixeira, <u>Human Capital</u> <u>Intensity in Technology-Based Firms Located in Portugal: Do Foreign</u> <u>Multinationals Make a Difference?</u> , August 2005
Nº 186	Jorge M. S. Valente, <u>Beam search algorithms for the single machine</u> <u>total weighted tardiness scheduling problem with sequence-dependent</u> <u>setups</u> , August 2005
Nº 185	Sofia Castro and João Correia-da-Silva, <u>Past expectations as a</u> <u>determinant of present prices – hysteresis in a simple economy</u> , July 2005
Nº 184	Carlos F. Alves and Victor Mendes, <u>Institutional Investor Activism:</u> <u>Does the Portfolio Management Skill Matter?</u> , July 2005
Nº 183	Filipe J. Sousa and Luís M. de Castro, <u><i>Relationship significance: is it sufficiently explained?</i></u> , July 2005
Nº 182	Alvaro Aguiar and Manuel M. F. Martins, <u>Testing for Asymmetries in</u> <u>the Preferences of the Euro-Area Monetary Policymaker</u> , July 2005
Nº 181	Joana Costa and Aurora A. C. Teixeira, <u>Universities as sources of</u> <u>knowledge for innovation. The case of Technology Intensive Firms in</u> <u>Portugal</u> , July 2005
Nº 180	Ana Margarida Oliveira Brochado and Francisco Vitorino Martins, <u>Democracy and Economic Development: a Fuzzy Classification</u> <u>Approach</u> , July 2005
Nº 179	Mário Alexandre Silva and Aurora A. C. Teixeira, <u>A Model of the</u> <u>Learning Process with Local Knowledge Externalities Illustrated with</u> <u>an Integrated Graphical Framework</u> , June 2005
Nº 178	Leonor Vasconcelos Ferreira, <i>Dinâmica de Rendimentos, Persistência</i> <i>da Pobreza e Políticas Sociais em Portugal</i> , June 2005
Nº 177	Carlos F. Alves and F. Teixeira dos Santos, <u>The Informativeness of</u> <u>Quarterly Financial Reporting: The Portuguese Case</u> , June 2005

Nº 176	Leonor Vasconcelos Ferreira and Adelaide Figueiredo, <u>Welfare Regimes</u>
	in the UE 15 and in the Enlarged Europe: An exploratory analysis,
	June 2005
Nº 175	Mário Alexandre Silva and Aurora A. C. Teixeira, <i>Integrated graphical</i>
	framework accounting for the nature and the speed of the learning
	process: an application to MNEs strategies of internationalisation of
	production and R&D investment, May 2005
Nº 174	Ana Paula Africano and Manuela Magalhães, FDI and Trade in
	Portugal: a gravity analysis, April 2005
Nº 173	Pedro Cosme Costa Vieira, Market equilibrium with search and
	computational costs, April 2005
Nº 172	Mário Rui Silva and Hermano Rodrigues, Public-Private Partnerships
	and the Promotion of Collective Entrepreneurship, April 2005
Nº 171	Mário Rui Silva and Hermano Rodrigues, Competitiveness and Public-
	Private Partnerships: Towards a More Decentralised Policy, April 2005
	Óscar Afonso and Álvaro Aguiar, <u>Price-Channel Effects of North-South</u>
Nº 170	Trade on the Direction of Technological Knowledge and Wage
	<u>Inequality</u> , March 2005
	Pedro Cosme Costa Vieira, <u>The importance in the papers' impact of</u>
Nº 169	the number of pages and of co-authors - an empirical estimation with
	<u>data from top ranking economic journals</u> , March 2005
Nº 168	Leonor Vasconcelos Ferreira, <u>Social Protection and Chronic Poverty:</u> Bertugal and the Southern European Wolfare Degime March 2005
	Portugal and the Southern European Welfare Regime, March 2005
	Stephen G. Donald, Natércia Fortuna and Vladas Pipiras, <u>On rank</u>
Nº 167	estimation in symmetric matrices: the case of indefinite matrix
	estimators, February 2005
Nº 166 Nº 165	Pedro Cosme Costa Vieira, <u>Multi Product Market Equilibrium with</u>
	<u>Sequential Search</u> , February 2005
	João Correia-da-Silva and Carlos Hervés-Beloso, <u>Contracts for</u>
	<u>uncertain delivery</u> , February 2005
Nº 164	Pedro Cosme Costa Vieira, <u>Animals domestication and agriculture as</u>
	outcomes of collusion, January 2005
Nº 163	Filipe J. Sousa and Luís M. de Castro, <u>The strategic relevance of</u>
	business relationships: a preliminary assessment, December 2004
Nº 162	Carlos Alves and Victor Mendes, <u>Self-Interest on Mutual Fund</u>
	Management: Evidence from the Portuguese Market, November 2004
Nº 161	Paulo Guimarães, Octávio Figueiredo and Douglas Woodward,
	Measuring the Localization of Economic Activity: A Random Utility
	Approach, October 2004
Nº 160	Ana Teresa Tavares and Stephen Young, Sourcing Patterns of Foreign-
	owned Multinational Subsidiaries in Europe, October 2004
Nº 159	Cristina Barbot, <i>Low cost carriers, secondary airports and State aid:</i>
	an economic assessment of the Charleroi affair, October 2004
Nº 158	Sandra Tavares Silva, Aurora A. C. Teixeira and Mário Rui Silva,
	Economics of the Firm and Economic Growth. An hybrid theoretical
	framework of analysis, September 2004
Nº 157	Pedro Rui Mazeda Gil, <i>Expected Profitability of Capital under</i>
	<u>Uncertainty – a Microeconomic Perspective</u> , September 2004
Nº 156	Jorge M. S. Valente, Local and global dominance conditions for the
	weighted earliness scheduling problem with no idle time, September
	2004
	João Correia-da-Silva and Carlos Hervés-Beloso, Private
Nº 155	Information: Similarity as Compatibility, September 2004

Editor: Prof. Aurora Teixeira (<u>ateixeira@fep.up.pt</u>) Download available at:

http://www.fep.up.pt/investigacao/workingpapers/workingpapers.htm also in http://ideas.repec.org/PaperSeries.html

WWW.FEP.UP.PT

