High spin states in ⁹⁵Sr

J. K. Hwang,¹ A. V. Ramayya,¹ J. H. Hamilton,¹ Y. X. Luo,^{1,2,3} J. O. Rasmussen,³ C. J. Beyer,¹ P. M. Gore,¹ S. C. Wu,³ I. Y. Lee,³ C. M. Folden,³ P. Fallon,³ P. Zielinski,³ K. E. Gregorich,³ M. A. Stoyer,⁴ T. N. Ginter,⁵ S. J. Zhu,^{1,2,6}

J. D. Cole,⁷ and R. Donangelo⁸

¹Physics Department, Vanderbilt University, Nashville, Tennessee 37235, USA

²Joint Institute for Heavy Ion Research, Oak Ridge, Tennessee 37830, USA

³Lawrence Berkeley National Laboratory, Berkeley, California 94720, USA

⁴Lawrence Livermore National Laboratory, Livermore, California 94550, USA

⁵National Superconducting Cyclotron Laboratory, Michigan State University, East Lansing, Michigan 48824, USA

⁶Department of Physics, Tsinghua University, Beijing 100084, People's Republic of China

 7 Idaho National Engineering and Environmental Laboratory, Idaho Falls, Idaho 83415, USA

⁸Universidade Federal do Rio de Janeiro, CP 68528, RG Brazil

(Received 9 February 2004; published 16 June 2004)

Twenty new γ transitions in ⁹⁵Sr were identified from $\gamma - \gamma - \gamma$ coincidences in the spontaneous fission of 252 Cf. New bands, based on a previously known isomeric state, $T_{1/2}=23.6(24)$ ns, have been built up to a $(31/2^{+})$ state. The states in these bands show a close similarity in transition energies to the ground band of the neighboring ⁹⁴Sr, which has a spherical shape. This similarity is interpreted as the weak coupling of the $1g_{7/2}$ neutron particle to the levels of the ${}^{94}_{38}$ Sr₅₆ core.

DOI: 10.1103/PhysRevC.69.067302

PACS number(s): 21.10.-k, 27.60.+j, 25.85.Ca, 21.60.Cs

In the weakly deformed Zr and Sr isotopes between the two shell gaps of N=50 and 56, a comparison of the excitation patterns is necessary to extract information on the hole and particle residual interactions between the valence neutrons and protons. The high spin states in 91,92,93 Sr [1,2], 89,90 Sr [3,4], 94 Sr [5], and 92,93,94,95 Sr [6] have been so far interpreted from this viewpoint. An abrupt change from a spherical to a deformed shape takes place as the neutron number increases from N=56 to N=64. Also, the coexistence of spherical and deformed shapes has been observed in 96,97,98 Sr [5,7,8], and in 98,99,100 Zr [5,8]. The nucleus 96 Sr has a spherical ground state with deformed excited states [8] while in ^{93,94}Sr only the spherical ground state [8] has been observed. The ground and first excited states in ⁹⁷Sr have spins and parities of $1/2^+$ and $3/2^+$, respectively. The $1/2^+$ ground state in ⁹⁷Sr has a spherical shape as discussed in Ref. [8] and high spin states in ⁹⁷Sr with a very deformed

shape of $\beta_2 \approx 0.4$ were reported recently [7]. For the ground and first excited states in 95 Sr, $1/2^+$ and $(1/2^+, 3/2^+)$ were assigned [9] without any information on the deformation. It is interesting to identify the high spin states in 95 Sr with N =57 in order to look for neutron particle states originating from $1g_{7/2}$ orbitals excited from the N=56 subshell gap. In the present work, 20 new γ transitions and two new bands in ⁹⁵Sr are reported from $\gamma - \gamma - \gamma$ coincidences in the spontaneous fission of 252 Cf. Weakly coupled bands based on a $1g_{7/2}$ neutron configuration are reported in ⁹⁵Sr, for the first time, in the Sr and Zr region.

In the present work, the measurements were carried out at the Lawrence Berkeley National Laboratory by using a spontaneously fissioning ²⁵²Cf source inside the Gammasphere array [10]. A ²⁵²Cf source of strength $\approx 62 \ \mu$ Ci was sandwiched between two Fe foils of thickness 10 mg/cm² and was mounted in a 7.62-cm diameter plastic (CH) ball to ab-

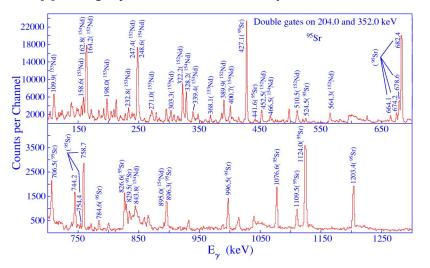


FIG. 1. (Color online) Coincidence spectra with double gates set on 204.0- and 352.0-keV transitions in ⁹⁵Sr.

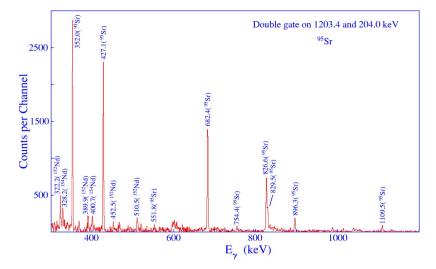


FIG. 2. (Color online) Coincidence spectrum with double gates set on 1203.4- and 204.0-keV transitions in 95 Sr.

sorb β rays and conversion electrons. The source was placed at the center of the Gammasphere array which, for this experiment, consisted of 102 Compton suppressed Ge detectors. A total of 5.7×10^{11} triple and higher fold coincidence events were collected. The coincidence data were analyzed with the RADWARE software package [11]. The width of the coincidence time window was about 1 μ s. The ordering of transitions in bands is based on relative intensities, coincidence relationships, and the feeding and decaying intensity balances for levels.

The partner fragments of 95 Sr in spontaneous fission of 252 Cf are 154 Nd(3*n*), 153 Nd(4*n*), and 152 Nd(5*n*). When we set double gates on two known transitions belonging to 152,153,154 Nd, the previously known 352.0-, 204.0-, and 652.4-keV transitions in 95 Sr from the β decay work [12] are clearly seen in our spectra. But we did not see the 886.1-keV transition between the 1238.5- and 352.0-keV states as seen in the β^- decay from the 5/2⁻ state of 95 Rb. By double gating on these three known transitions (352.0-, 204.0-, and 685.4-keV transitions [12]) we observed several new transitions belonging to 95 Sr. Also, by comparing coincidence spectra with double gates on one transition in 95 Sr and another on a transition in one of Nd partner isotopes, 20 new transitions in 95 Sr were identified.

The 352.0-keV and 204.0-keV transitions have *M*1 and *E*2 multipolarities [12], respectively. According to those properties, the spins and parities of the first and second excited states in Fig. 2 were assigned as $(3/2^+)$ and $(7/2^+)$ [9] in the present work. The log ft values to these states from the β^- decay of ⁹⁵Rb [12] also support these spins and parities [12]. The log ft value to the 1238.5-keV state is >7.6 [12] which is a first forbidden (unique) case or $\Delta I=0^-$, 1⁻, or 2⁻ for the β^- decay from the $5/2^-$ state of ⁹⁵Rb. Therefore the spin and parity of $(9/2^+)$ is assigned to this state in the present work. This spin and parity assignments would make the 886.1-keV transition an *M*3 which is unlikely and is consistent with its nonobservation.

In Fig. 1, we show the coincidence spectrum with a double gate on the 352.0- and 204.0-keV transitions in ⁹⁵Sr. In Fig. 1 there are several weak peaks which are very hard to assign to any particular isotope. Some of them may be from the background coincidences and some of them from differ-

ent isotopes which are not identified in the present work. However, the transitions assigned to ⁹⁵Sr are clearly established by comparing several different coincidence spectra. Figure 2 shows a spectrum in coincidence with the 1203.4and 204.0-keV transitions. In Fig. 2, the peaks corresponding to the transitions of ⁹⁵Sr are clearly seen with the double

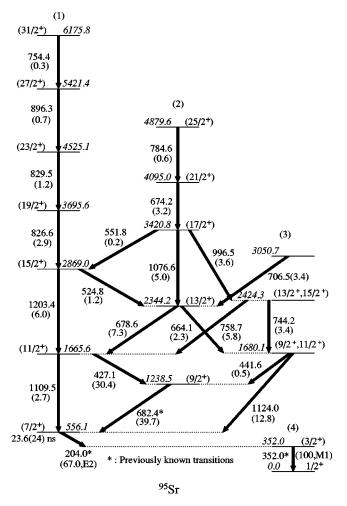


FIG. 3. High spin states in ⁹⁵Sr. The intensity errors range from 5% for the strong transitions to 30% for the weak transitions. The intensities of the transitions are shown in parentheses.

$E_{\gamma}(\text{keV})$	Relative I_{γ}	$I_i^{\pi} \longrightarrow I_f^{\pi}$	$E_{\gamma}(\text{keV})$	Relative I_{γ}	$I_i^{\pi} \longrightarrow I_f^{\pi}$
204.0	67.0	$(7/2^+) \rightarrow (3/2^+)$	352.0	100	$(3/2^+) \rightarrow 1/2^+$
427.1	30.4	$(11/2^+) \rightarrow (9/2^+)$	441.6	0.5	
524.8	1.2	$(15/2^+) \rightarrow (13/2^+)$	551.8	0.2	$(17/2^+) \rightarrow (15/2^+)$
664.1	2.3		674.2	3.2	$(21/2^+) \rightarrow (17/2^+)$
678.6	7.3	$(13/2^+) \rightarrow (11/2^+)$	682.4	39.7	$(9/2^+) \rightarrow (7/2^+)$
706.5	3.4		744.2	3.4	
754.4	0.3	$(31/2^+) \rightarrow (27/2^+)$	758.7	5.8	
784.6	0.6	$(25/2^+)(21/2^+)$	826.6	2.9	$(19/2^+) \rightarrow (15/2^+)$
829.5	1.2	$(23/2^+) \rightarrow (19/2^+)$	896.3	0.7	$(27/2^+) \rightarrow (23/2^+)$
996.5	3.6		1076.6	5.0	$(17/2^+) \rightarrow (13/2^+)$
1109.5	2.7	$(11/2^+) \rightarrow (7/2^+)$	1124.0	12.8	
1203.4	6.0	$(15/2^+) \rightarrow (11/2^+)$			

TABLE I. Transition energies and intensities in 95 Sr. The intensity errors range from 5% for the strong transitions to 30% for the weak transitions. All of spins and parities except $1/2^+$ are, tentatively, assigned in the present work.

gates on 1203.4- and 204.0-keV transitions in ⁹⁵Sr. By using the relative intensities and coincidence relationships, the four levels observed in β decay along with new high spin states in ⁹⁵Sr observed in the present SF work are shown in Fig. 3. We identified clearly only three transitions observed in β decay work [12] namely the 352.0-, 204.0-, and 682.4-keV transitions. Many other transitions reported in β^- decay work [12] are not shown in Fig. 3 because they are not seen in our SF data. New transitions belonging to ⁹⁵Sr are shown in Figs. 1 and 2. The relative transition intensities are shown in Table I and in Fig. 3.

Ideally, one would like to have γ - γ angular correlation measurements to determine the multipolarities. The Eurogam collaboration has made a few angular correlation measurements [13,14]. In their cases, the fission fragments were stopped in a KCl salt pill, a diamagnetic medium in which the perturbing magnetic or electric fields at the stopped fission nuclei should be small. In all our Gammasphere experiments, we have stopped the fragments in metallic foils such as Fe and Ni, which could have large residual perturbing fields [2]. Because of this situation, spin and parity assignments for high spin states in ⁹⁵Sr are tentative in the present work.

In this mass region, according to the Nilsson deformed shell model [12], the $2d_{5/2}$, and $1g_{7/2}$ orbitals are below and above the N=56 spherical subshell gap, respectively. In our previous work on ⁹³Sr, the bands were interpreted as originating from the weak coupling of the $2d_{5/2}$ neutron hole to the levels of the $N=56^{-94}$ Sr core [2]. Since 95 Sr has one neutron in the $1g_{7/2}$ near spherical orbital, the levels in ⁹⁵Sr can be thought of as arising from the weak coupling of the $g_{7/2}$ neutron to the ⁹⁴Sr core [2]. On this basis, the spins and parities to bands -1 and -2 are assigned. The E2 assignments to the transitions in the bands are based on the fact that the transition energies in bands -1 and -2 in 94 Sr are similar to those in ^{93,94}Sr. A comparison of the level energies in ^{93,94,95}Sr is shown in Fig. 4. Since the band head energy of band -1 in ⁹⁴Sr is 556.1 keV above the ground state energies of ^{93,94}Sr, a value of 556.1 keV is subtracted from each level energy in band -1 for comparison as shown in Fig. 4. Then bands -1 and -2 of 95 Sr will have a spherical shape similar to that of a ground state rotational band of 94 Sr. Bands -1and -2 are extended up to $(31/2^+)$ and $(25/2^+)$, respectively. The spins and parities of the levels in band -3 are tentatively assigned based on the decay and feeding pattern of the levels.

In summary, 20 new γ transitions in ⁹⁵Sr were observed, for the first time, by using the SF source of ²⁵²Cf and Gammasphere. States in ⁹⁵Sr, based on the previously known isomeric state at 556.1 keV, are established up to an excitation

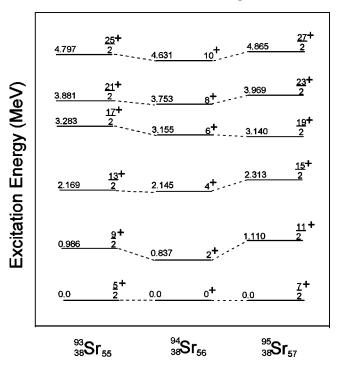


FIG. 4. Comparison between the experimental excited energies in 95 Sr, 93 Sr [2], and 94 Sr [2,5]. A value of 0.5561 MeV is subtratced from each level energy in band -1 in 95 Sr to normalize it with the values in 93,94 Sr.

energy of 6175.8 keV [$(31/2^+)$]. These bands show a close similarity in transition energies to the ground band of the neighboring ⁹⁴Sr which has a spherical shape. This similarity leads to an interpretation of the ⁹⁵Sr levels as arising from the weak coupling of the $1g_{7/2}$ neutron to the levels of the ⁹⁴₈Sr₅₆ core.

The work at Vanderbilt University, Lawrence Berkeley National Laboratory, Lawrence Livermore National Laboratory, and Idaho National Engineering and Environmental Laboratory is supported by U.S. Department of Energy under Grant No. DE-FG05-88ER40407 and Contract Nos. W-7405-ENG48, DE-AC03-76SF00098, and DE-AC07-76ID01570. The Joint Institute for Heavy Ion Research is supported by University of Tennessee, Vanderbilt University, and U.S. DOE through Contract No. DE-FG05-87ER40311 with University of Tennessee. The work at Tsinghua University is supported by the Major State Basic Research Development Program under Contract No. G2000077405, the National Natural Science Foundation of China under Grant No. 10375032, and the Special Program of Higher Education Science Foundation under Grant No. 20030003090. The authors are indebted for the use of ²⁵²Cf to the Office of Basic Energy Sciences, U.S. Department of Energy, through the transplutonium element production facilities at the Oak Ridge National Laboratory. The authors would also like to acknowledge the essential help of I. Ahmad, J. Greene, and R. V. F. Janssens in preparing and lending the ²⁵²Cf source we used in the year 2000 runs.

- [1] E. A. Stefanova et al., Phys. Rev. C 65, 034323 (2002).
- [2] J. K. Hwang et al., Phys. Rev. C 67, 014317 (2003).
- [3] E. A. Stefanova et al., Phys. Rev. C 63, 064315 (2001).
- [4] E. Wallander et al., Nucl. Phys. A361, 387 (1981).
- [5] J. H. Hamilton, A. V. Ramayya, S. J. Zhu, G. M. Ter-Akopian, Yu. Ts. Oganessian, J. D. Cole, J. O. Rasmussen, and M. A. Stoyer, Prog. Part. Nucl. Phys. 35, 635 (1995).
- [6] N. Fotiades et al., Phys. Rev. C 65, 044303 (2002).
- [7] J. K. Hwang et al., Phys. Rev. C 67, 054304 (2003).
- [8] W. Urban et al., Nucl. Phys. A689, 605 (2001).

- [9] E. Monnand *et al.*, Institute Laue-Langevin (Grenoble), Annex to Annual Report, 1979.
- [10] I. Y. Lee, Nucl. Phys. A520, C641 (1990).
- [11] D. C. Radford, Nucl. Instrum. Methods Phys. Res. A 361, 297 (1995).
- [12] Table of Isotopes, edited by R. B. Firestone and V. S. Shirley, 8th ed. (1996).
- [13] M. A. Jones et al., Nucl. Phys. A605, 133 (1996).
- [14] T. Rzaca-Urban et al., Eur. Phys. J. A 9, 165 (2000).