brought to you by CORE

Commun Nonlinear Sci Numer Simulat 20 (2015) 940–949

Contents lists available at ScienceDirect



Commun Nonlinear Sci Numer Simulat

journal homepage: www.elsevier.com/locate/cnsns



# A mechanical picture of fractional-order Darcy equation

CrossMark

Luca Deseri<sup>a,b,c,d</sup>, Massimiliano Zingales<sup>e,f,\*</sup>

<sup>a</sup> Dipartimento di Ingegneria Civile, Ambientale e Meccanica, Via Mesiano n.77, 38123 Trento, Italy

<sup>b</sup> Department of Civil Environmental Engineering, Carneige-Mellon University, 5000 Forbes Avenue, Pittsburgh, PA 15213-3890, USA

<sup>c</sup> Department of Mechanical Engineering, Carneige-Mellon University, 5000 Forbes Avenue, Pittsburgh, PA 15213-3890, USA

<sup>d</sup> TMHRI-Department of Nanomedicine, The Methodist Hospital Research Institute, 6565 Fannin St. MS B-490, Houston, TX 77030, USA

<sup>e</sup> Dipartimento di Ingegneria Civile, Ambientale, Aerospaziale, dei Materiali, Viale delle Scienze Ed.8, 90128 Palermo, Italy

<sup>f</sup> Bio-NanoMechanics in Medicine Laboratory (BNM2-Lab), Mediterranean Center of Human Health and Advanced Biotechnologies, Viale delle Scienze Ed.18,

90128 Palermo, Italy

## ARTICLE INFO

Article history: Received 5 February 2014 Received in revised form 26 May 2014 Accepted 11 June 2014 Available online 3 July 2014

Keywords: Anomalous diffusion Porous media Darcy equation Fractional derivatives Anomalous scaling

## ABSTRACT

In this paper the authors show that fractional-order force-flux relations are obtained considering the flux of a viscous fluid across an elastic porous media. Indeed the one-dimensional fluid mass transport in an unbounded porous media with power-law variation of geometrical and physical properties yields a fractional-order relation among the ingoing flux and the applied pressure to the control section. As a power-law decay of the physical properties from the control section is considered, then the flux is related to a Caputo fractional derivative of the pressure of order  $0 \le \beta \le 1$ . If, instead, the physical properties of the media show a power-law increase from the control section, then flux is related to a fractional-order integral of order  $0 \le \beta \le 1$ . These two different behaviors may be related to different states of the mass flow across the porous media.

© 2014 Elsevier B.V. All rights reserved.

# 1. Introduction

Diffusion in biophysics and medical sciences is a crucial mechanism of transport of chemical species and masses across biological structures and ultrastructures including cell membranes, epithelial tissues, and perfused organs parenchima. The basic relations ruling the transport of chemical species by diffusion is the so-called Fick equation that relates, linearly, the flux of chemical species moving in a fluid media to the concentration gradient in the direction of transport.

A similar phenomena is encountered in the mass transport of fluid particles across a porous media. In this regard the flux of fluid mass is related, linearly, to the gradient of hydraulic load along the flux, neglecting the contribution of the kinetic energy due to the small speed of the particle flow. The transport equation, formally analogous to the Fick relation is the so-called Darcy equation so that transport of chemical species and fluid transport across a porous media are both dubbed as diffusive problems.

The linear diffusive equations, either in the form of Fick or of Darcy, has shown, however, several discrepancies with observed experimental data [1–3]. Indeed the time evolution of the concentration and velocity profile predicted by Fick or Darcy is described by exponential-type solution and, several deviations from experimental results have been found in

E-mail address: massimiliano.zingales@unipa.it (M. Zingales).

http://dx.doi.org/10.1016/j.cnsns.2014.06.021 1007-5704/© 2014 Elsevier B.V. All rights reserved.

<sup>\*</sup> Corresponding author at: Dipartimento di Ingegneria Civile, Ambientale, Aerospaziale, dei Materiali, Viale delle Scienze Ed.8, 90128 Palermo, Italy. Tel.: +39 091 23896763.

scientific literature regarding fluid flows in biological tissues [4,5] usually referred to long-tails of the diffusion processes as well as through biological membranes [6,7]. The difference among Fick prediction and experimental results have been captured, recently, considering particle transport at nanometric scale by means of molecular dynamics simulations [8–11].

In such cases the deviations have been modeled introducing an acceleration contribute to the transport equation in the form of a time-derivative of the flux vector [12] yielding an hyperbolic partial differential equation for the pressure field (Brinkman correction). As an alternative, some corrections to the classical Darcy and/or Fick equations have been proposed in scientific literature, resorting to non-linear, Forchheimer-type, corrective terms of the state variables of the problem leading to non-linear space-time PDE [12].

The choice of the state variables in the transport equation is related to the state of the matter either in solid, liquid or gas phase. However, biological soft matter, at cellular and/or tissue resolution is far from the distinction in one of the three fundamental state of the matter and intermediate behavior is to be expected as shown by the deviations of experiments from theoretical predictions ([13–15]). The main question about the physical model of the phenomenological Forchheimer or Brinkman-type correction is still an open problem and no studies in scientific literature have been provided.

Recent approaches involving the use of Continuous Time Random Walk (CTRW) models to describe the random path of contaminant flux plumes in heterogeneous porous media have shown that the statistical moments of the concentration decays in time with power-laws exponent different from  $\beta = \frac{1}{2}$  that is expected for Brownian path of the contaminant (see e.g. papers by [16–18] and references cited therein). The approach followed in these studies relies on the consideration that the presence of a probability density function (pdf) of the mechanical features of the porous media, that is the presence of a stochastic porous solid, involves a material heterogeneity at any length scale that affects, significatively, the effective transport parameter across the porous solid.

A different approach to handle deviations from the classical diffusion has been framed, since the end of the last century, in the context of anomalous diffusions in terms of power-laws with real exponents. In this latter case a recently proposed analytic description of transport across a porous media has involved, after some experimental set-up [19], the use of fractional-order integrals and derivatives [20]. The main reason to use extended, real-order, operators in Fick/Darcy transport equation, beside the integer-order counterpart, relies in the *memory effect* induced by the interactions of fluid particles with pores of the considered media. In this setting the transport equations has been modified introducing convolution integrals of time with power-law kernels.

The main feature of these studies involves the replacement of classical integer-order differentials with their modern counterpart known as fractional-order derivatives, namely  $\frac{df(t)}{dt} \rightarrow \frac{d^{(\beta)}f}{dt^{(\beta)}}$  with  $\beta$  a real-order number as reported in ([21–24]) but no physical/mechanical model has ever been provided to justify such an assumption.

In this study the authors aim to provide a mechanical justification for the presence of anomalous diffusion in porous media as recently provided in scientific literature for the hereditary behavior of the matter [25,26] as well as in bone tissues viscoelasticity [27]. It will be shown that fractional-order operators arise in terms of a macroscopic transport equation as an 1D mass transport in a porous media with power-law variations of permeability and porosity is considered. The obtained force-flux relations will involve fractional operators with order  $-1 \le \beta \le 1$  as it will be shown in the course of the paper. The proposed model may be considered as the macroscopic equivalent of the random models based on the CTRW assuming that the measure of the fluid particle motion is represented by the overall fluid mass instead than the pdf of the concentration of the moving molecules. In this regard the derivation of the anomalous transport parameters involved in the fractional-order generalization of the Darcy equation by means of the microscopic probabilistic features of the underlying random process is underway and it will be reported elsewhere.

# 2. Remarks on fractional-order differential calculus

Fractional calculus may be considered the extension of the ordinary differential calculus to non-integer powers of derivation orders (e.g. see [21,22]). In this section we address some basic notions about this mathematical tool.

The Euler-Gamma function  $\Gamma(z)$  may be considered as the generalization of the factorial function since, as *z* assumes integer values as  $\Gamma(z + 1) = z!$  and it is defined as the result of the integral as follows:

$$\Gamma(z) = \int_0^\infty e^{-x} x^{z-1} dx.$$
<sup>(1)</sup>

The Riemann–Liouville fractional integrals and derivatives with  $0 < \beta < 1$  of functions defined on the entire real axis have the following forms:

$$\left(\mathbf{I}_{+}^{\beta}f\right)(t) = \frac{1}{\Gamma(\beta)} \int_{-\infty}^{t} \frac{f(\tau)}{(t-\tau)^{1-\beta}} d\tau,$$
(2a)

$$\left(\mathsf{D}^{\beta}_{+}f\right)(t) = \frac{1}{\Gamma(1-\beta)} \frac{d}{dt} \int_{-\infty}^{t} \frac{f(\tau)}{\left(t-\tau\right)^{\beta}} d\tau.$$
(2b)

The Riemann–Liouville fractional integrals and derivatives with  $0 < \beta < 1$  of functions defined over intervals of the real axis, namely f(t) such that  $t \in [a, b] \subset R$ , have the following forms:

$$\left(I_{a}^{\beta}f\right)(t) = \frac{1}{\Gamma(\beta)} \int_{a}^{t} \frac{f(\tau)}{(t-\tau)^{1-\beta}} d\tau,$$
(3a)

$$\left(\mathsf{D}_{a}^{\beta}f\right)(t) = \frac{f(a)}{\Gamma(1-\beta)(t-a)^{\beta}} + \frac{1}{\Gamma(1-\beta)} \int_{a}^{t} \frac{f'(\tau)}{(t-\tau)^{\beta}} d\tau.$$
(3b)

Beside Riemann–Liouville fractional operators defined above, another class of fractional derivative that is often used in the context of fractional viscoelasticity is represented by Caputo fractional derivatives defined as:

$$\left({}_{c}\mathsf{D}_{a^{+}}^{\beta}f\right)(t) := \mathsf{I}_{a^{+}}^{m-\beta}\left(\mathsf{D}_{a^{+}}^{m}f\right)(t) \quad m-1 < \beta < m$$

$$\tag{4}$$

and whenever  $0 < \beta < 1$  it reads as follows:

$$\left({}_{C}\mathsf{D}_{a+}^{\beta}f\right)(t) = \frac{1}{\Gamma(1-\beta)} \int_{a}^{t} \frac{f'(\tau)}{\left(t-\tau\right)^{\beta}} d\tau.$$
(5)

A closer observation of Eq. (4) and Eq. (5) shows that Caputo fractional derivative coincides with the integral part of the Riemann–Liouville fractional derivative in bounded domain. We conclude that Caputo fractional operators, coincide with Riemann–Liouville fractional derivatives in Eq. (2) as f(a) = 0, that is for vanishing boundary conditions. Additionally, the definition in Eq. (6) implies that the function f(t) has to be absolutely integrable of order m (e.g. in (5) the order is m = 1). Whenever f(a) = 0 Caputo and Riemann–Liouville fractional derivatives coalesce.

Similar considerations hold true also for Caputo and Riemann–Liouville fractional derivatives defined on the entire real axis. Caputo fractional derivatives may be considered as the interpolation among the well-known, integer-order derivatives, operating over functions  $f(\circ)$  that belong to the class of Lebesgue integrable functions  $(f(\circ) \in L^1)$  as a consequence, they are very useful in the mathematical description of complex system evolution.

It is worth introducing integral transforms for fractional operators. Similarly to classical calculus, the Laplace integral transform  $\mathcal{L}(\circ)$  is defined in the following forms:

$$\mathcal{L}\Big[\Big(\mathsf{D}_{0^+}^{\beta}f\Big)(t)\Big] = s^{\beta}\mathcal{L}[f(t)] = s^{\beta}\tilde{f}(s),\tag{6a}$$

$$\mathcal{L}\left[\left(\mathbf{I}_{0^{+}}^{\beta}f\right)(t)\right] = s^{-\beta}\mathcal{L}[f(t)] = s^{-\beta}\tilde{f}(s).$$
(6b)

In the same way, the Fourier integral transform  $\mathcal{F}(\circ)$  assumes the following forms:

$$\mathcal{F}\left[\left(\mathsf{D}_{+}^{\beta}f\right)(t)\right] = (-i\omega)^{\beta}\mathcal{F}[f(t)] = (-i\omega)^{\beta}\hat{f}(\omega),\tag{7a}$$

$$\mathcal{F}\Big[\Big(\mathbf{I}_{+}^{\beta}f\Big)(t)\Big] = (-i\omega)^{-\beta}\mathcal{F}[f(t)] = (-i\omega)^{-\beta}\hat{f}(\omega).$$
(7b)

We recall that the Laplace and Fourier integral transforms are defined as follows:

$$\mathcal{L}[f(t)] = \int_0^\infty f(t) \mathrm{e}^{-\mathrm{s}t} dt, \tag{8a}$$

$$\mathcal{F}[f(t)] = \int_{-\infty}^{+\infty} f(t) \mathbf{e}^{-i\omega t} dt.$$
(8b)

These mathematical tools may be very useful to solve systems of fractional differential equations, which appear more and more frequently in various research areas and engineering applications [22]. An example of the application of Laplace transform to the solution of fractional-order differential equations is provided as we consider the following differential equation of order  $\beta = 1/2$ :

$$\left(\mathsf{D}_0^{\frac{1}{2}}f\right)(t) + af(t) = 0\tag{9}$$

with the following initial condition

$$C = \left[ \left( \mathsf{D}_0^{-\frac{1}{2}} f \right)(t) \right]_{t=0},\tag{10}$$

that occurs very often in electrical engineering contexts. The use of the Laplace integral transform allows for writing the solution in the *s*-mapped domain as follows:

$$\tilde{f}(s) = \frac{C}{s^{1/2} + a}.$$
 (11)

/

Whenever the time domain is restored, the solution has the following form:

$$f(t) = Ct^{-\frac{1}{2}} E_{\frac{1}{2}\frac{1}{2}} \left( -a\sqrt{t} \right), \tag{12}$$

where  $E_{\alpha,\beta}(z)$  is the Mittag–Leffler function, defined as follows:

$$E_{\alpha,\beta}(z) = \sum_{k=0}^{\infty} \frac{z^k}{\Gamma(\alpha k + \beta)} \quad \alpha > 0, \ \beta > 0.$$
<sup>(13)</sup>

In the textbook of Podlubny [22] (p. 21) an expression for the Laplace transform can be found in the following form

$$\mathcal{L}\left[t^{\frac{k-1}{2}}E_{\frac{l+1}{2}}^{(k)}\left(a \pm \sqrt{t}\right)\right] = \frac{k!}{\left(\sqrt{s} \mp a\right)^{k+1}},\tag{14}$$

where the notation  $[\bullet]^k$  denotes the *k*th-derivative. We recognize that in Eq. (11) k = 0, henceforth the time domain solution reads has the form reported in Eq. (12) (see e.g. [21,22] for details on fractional-order calculus).

# 3. Anomalous fluid diffusion in porous media

The use of fractional-order calculus to model diffusion in porous media may be traced back to studies published by the end of the last century [19]. In these studies the force-flux relation provided by Darcy linear relation was modified to include changes in physical properties of the porous media during the flow. Indeed, the well-known diffusion problem in porous media is ruled by the equations (see e.g. Fig. 1(a) and (b) for 1D diffusion):

$$\begin{cases} \mathbf{q}(\mathbf{x},t) = -\rho_0 \lambda(\mathbf{x}) \nabla p(\mathbf{x},t), \\ \frac{\partial \rho(\mathbf{x},t)}{\partial t} = \frac{\partial \rho(\mathbf{x},t)}{\partial p} \frac{\partial p(\mathbf{x},t)}{\partial t} = \frac{\rho_0}{K(\mathbf{x})} \frac{\partial p(\mathbf{x},t)}{\partial t}, \\ \frac{\partial \rho(\mathbf{x},t)}{\partial t} + \nabla \bullet \mathbf{q}(\mathbf{x},t) = \mathbf{0}, \end{cases}$$
(15)

where  $\nabla[\bullet] = \frac{\partial[\bullet]}{\partial x_1}\mathbf{i}_1 + \frac{\partial[\bullet]}{\partial x_2}\mathbf{i}_2 + \frac{\partial[\bullet]}{\partial x_3}\mathbf{i}_3$  denotes the Laplacian operator,  $\mathbf{q}(x,t) = [q_1(\mathbf{x}) \ q_2(\mathbf{x}) \ q_3(\mathbf{x})]^T$  is the vector of mass flux across a generic cross-section with  $[\mathbf{q}] = \frac{FT}{L^3}$ ,  $\lambda(\mathbf{x})$  is the Darcy conductivity coefficient with  $[\lambda] = \frac{L^4}{FT}$  depending of the material permeability and of the viscosity of the embedded fluid,  $[\rho(x,t)] = \frac{FT^2}{L^4}$  is the fluid mass density in the control volume considered,  $[\rho_0] = \frac{FT^2}{L^4}$  is the fluid mass density in the reference configuration,  $K(\mathbf{x})$  with  $[K] = \frac{F}{L^2}$  is the bulk modulus of the porous material and  $[p(x,t)] = \frac{F}{L^2}$  is the pressure field.

The anomalous force-flux relation in advection/diffusion has been obtained in terms of a modified transport equation as:

$$f_1(t) * \mathbf{q}(\mathbf{x}, t) = f_2(t) * \nabla p(\mathbf{x}, t), \tag{16}$$

where the symbol \* indicates convolution products among the functions  $f_1(t)$ , and  $f_2(t)$  which is defined, for functions f(t) and g(t), as:

$$f(t) * q(t) = \int_0^t f(t-\tau)g(\tau)d\tau.$$
(17)

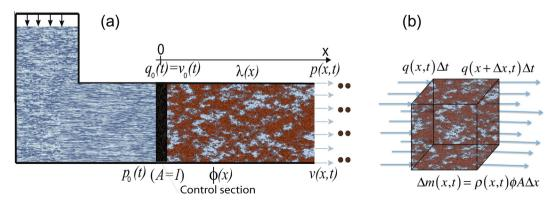


Fig. 1. 1D fluid transport in porous media: (a) the physical model of anomalous diffusion; (b) the mass balance equation in the elementary cell.

As we assume that functions  $f_1(t)$  and  $f_2(t)$  are fluid and solid dependent differential operators provided in the form:

$$f_{1}(t) = \gamma \delta(t) + \frac{\varepsilon t^{-n_{1}}}{\Gamma(1-n_{1})} \frac{\partial}{\partial t} [\bullet],$$

$$f_{2}(t) = c\delta(t) + \frac{dt^{-n_{2}}}{\Gamma(1-n_{1})} \frac{\partial}{\partial t} [\bullet],$$
(18a)
(18b)

$$\mathcal{F}_{2}(t) = c\delta(t) + \frac{at}{\Gamma(1-n_{2})} \frac{\partial}{\partial t} [\bullet],$$
(18b)

where  $\delta(t)$  is the Dirac-delta function, the real-order exponents  $0 < n_1 < 1, 0 < n_2 < 1$  as well as  $\gamma, \varepsilon, c$  and d are model parameters. The substitution of Eq. (16) with the transport fluid-pressure relation in Eq. (15) has been dubbed memory formalism (see e.g. paper [20]). The introduction of the memory formalism contributions to the Darcy diffusion equation is used to capture changes in the chemical/physical properties of the pores as well as of the interactions among pore channels and fluid particles of the porous media during the transport process.

As we replace the expressions for functions  $f_1(t)$  and  $f_2(t)$  in the convolution products in Eq. (16) the transport equation is expressed as:

$$(\gamma + \varepsilon D^{n_1})\mathbf{q} = -(c + dD^{n_2})\nabla p,\tag{19}$$

where  $(D_{0^+}^{n_1}[\bullet])(t)$  and  $(D_{0^+}^{n_2}[\bullet])(t)$  are Caputo fractional derivatives. In this letter case the governing equation may be obtained introducing divergence operator of Eq. (19) as:

$$(\gamma + \varepsilon D^{n_1}) \nabla \mathbf{q} = -(c + dD^{n_2}) \nabla^2 p, \tag{20}$$

while the continuity equation, in term of pressure-flux variables reads:

$$\frac{1}{K}\frac{\partial p(\mathbf{x},t)}{\partial t} + \nabla \mathbf{q}(\mathbf{x},t) = \mathbf{0},\tag{21}$$

yielding the field equation in the form:

$$[\gamma + \varepsilon \left( \mathsf{D}_{0^+}^{n_1}[\bullet] \right)(t)] \frac{\partial p}{\partial t} = K[c + d \left( \mathsf{D}_{0^+}^{n_2}[\bullet] \right)(t)] \nabla^2 p.$$
(22)

Eq. (21) is the generalized, long memory pressure field equation that has been used in a slightly more general form to fit experimental data from different experimental set up showing an excellent agreement with measured temporal evolution of the flux [20].

Summing up, as we introduce the memory formalism, an alternative force-flux relation is introduced to account for the changes in the physical properties of the porous heterogeneous material. The changes may involve variation of the permeability of the media with time as well as microscopic changes of the fluid viscosity during the interactions with the solid particles of the porous material. In this setting the memory formalism has proved to be an efficient tool to predict the deviations of the measured outgoing flux from the exponential-type decay obtained with the use of Darcy transport relations in terms of the diffusion problem. However the presence of a convolution relation in the memory formulation of the Darcy equation has not been justified neither mechanically and geometrically.

This is analogous to the use of fractional-order calculus to other fields of mechanics [28–31] and thermodynamics [32,33]. In this regard, in the latter scientific literature appropriate representation of fractional-order operators have been introduced in the field of solid and material mechanics [34–38] as well as in thermodynamical setting (see papers by [39–41]).

In the next section the authors will show that the presence of fractional-order operators in the force flux relations correspond to a macroscopic relation of advection in a porous media with spatially-varying physical properties in presence of a one-dimensional mass transport.

#### 4. A mechanical picture of the anomalous transport equations

In the previous section we reported the main assumptions of the anomalous transport obtained by means of the generalization of the Darcy relation. The need for an alternative formulation of the Darcy transport relies on the consideration that any variation of the pressure gradient  $\nabla p(\mathbf{x}, t)$  is instantaneously transferred in the flux  $q(\mathbf{x}, t)$ , and consequently, instantaneous change in the outgoing flux is evidenced in the pressure gradient  $\nabla p(x, t)$ . This consideration holds true, only, for moderate time-changes in the flux and/or in driving pressure gradients, but, as well as, the macroscopic flux is the result of a smaller scale flux in a porous media, the instantaneous dependence of the flux by the driving pressure gradient is no more acceptable. In this regards appropriate changes in the transport equations introducing acceleration terms and proper relaxation times of the flux field have been proposed in the literature (see e.g. [9]). The generalization of these relations by means of fractional-order calculus represents, indeed, an attempt to capture intermediate effects that are neither diffusive-and convective-types. The mechanics beyond fractional generalization, is, however still uncovered and, in this paper, we provide a first attempt to the topic. In this regard we consider an 1D fluid motion in a porous media under different conditions: (i) The case of uniform physical properties of the fluid and solid phase and; (ii) The case of a spatially varying properties, either of solid and fluid phase in terms of material compressibility and fluid conductivity.

The formulation will be discussed, without loss of generality for a 1D fluid velocity field in a saturated porous media as it will be reported in the next section.

## 4.1. Uniform fluid diffusion in homogeneous porous media

Let us consider a 1D fluid motion across an uniform porous media in the horizontal direction. Let us assume, moreover, that the incoming flux at the origin of the coordinate axis  $q_x(0, t) = q_0(t)$  is measured, that is the cross-section at x = 0 is the control section (see Fig. 1(a)). Let us assume, moreover, that the pressure field, measured at  $x \to \infty$ , is vanishing so that the asymptotic boundary condition reads:

$$\lim_{x \to \infty} p(x,t) = 0 \quad \forall t.$$
<sup>(23)</sup>

In this context the pressure field, obtained by combination of the Eqs. (10) is provided as:

$$C\frac{\partial p(x,t)}{\partial t} = \lambda \frac{\partial^2 p(x,t)}{\partial x^2},$$
(24)

where  $C = \frac{1}{K}$  is the bulk compliance of the saturated porous media and the associated boundary condition (for  $x \to 0$ ) read:

$$\lim_{x \to 0} p(x,t) = p_0(t),$$
(25)

where  $p_0(t)$  is the applied pressure at the control section.

The evaluation of the pressure field in the porous media domain is obtained with Laplace transforms as:

$$Cs\hat{p}(x,s) = \lambda \frac{d^2 \hat{p}(x,s)}{dx^2}.$$
(26)

Solution of Eq. (26) may be obtained as a linear combination of exponential functions as:

$$\widehat{p}(\mathbf{x},\mathbf{s}) = A e^{-\sqrt{\frac{1}{2}sx}} + B e^{\sqrt{\frac{1}{2}sx}}.$$
(27)

Position of the boundary condition in Eq. (23) and (25) yields B = 0  $A = \hat{p}_0(s)$  in this regard the pressure field  $\hat{p}(x, s)$  in the porous domain is obtained in the functional class of the spatial exponential decay as:

$$\widehat{p}(\mathbf{x},\mathbf{s}) = \widehat{p}_0(\mathbf{s})e^{-\sqrt{\frac{C}{\lambda}\mathbf{s}\mathbf{x}}},\tag{28}$$

that may be reported to a relation among the ingoing flux  $q_0(t)$  across the control section and the applied pressure  $p_0(t)$  as:

$$\widehat{q}_0(s) = -\rho_0 \lambda \left(\frac{\partial p}{\partial x}\right)_{x=0} = \rho_0 \sqrt{C\lambda} \widehat{p}_0(s) s^{\frac{1}{2}}.$$
(29)

Introducing inverse Laplace transform a fractional-order derivative with Caputo fractional operator among the ingoing measured flux and the applied pressure is obtained as:

$$q_{0}(t) = \rho_{0}\sqrt{C\lambda} \Big( c \mathsf{D}_{0}^{\frac{1}{2}} p_{0} \Big)(t) = R_{1/2} \Big( c \mathsf{D}_{0}^{\frac{1}{2}} p_{0} \Big)(t), \tag{30}$$

where  $[R_{1/2}] = T^{3/2}/L$  is the anomalous mass diffusivity. Introducing the inverse Laplace transform a fractional-order relation among the obtained pressure and the applied ingoing flux is obtained as:

$$p_{0}(t) = \frac{1}{\rho_{0}\sqrt{C\lambda}} \left( I_{0^{+}}^{\frac{1}{2}} q_{0} \right)(t) = \frac{1}{R_{1/2}} \left( I_{0^{+}}^{\frac{1}{2}} q_{0} \right)(t), \tag{31}$$

that corresponds to a long-memory relation among flux  $q_0(t)$  and the measured pressure  $p_0(t)$ . In passing we observe that the inverse relation in Eq. (31) is obtained under the assumption of vanishing initial flux  $q_0(0) = 0$  and  $p_0(0) = 0$ . In this regard the fractional-order generalization of Darcy equation may involve either the Riemann–Liouville or the Caputo fractional derivative.

The observation of Eq. (31) shows that as for as we control the pressure at x = 0, the ingoing flux dependents an the histories of the pressure field with a fractional derivative order  $\beta = 1/2$ . On the other hand, if we control the flux across the cross section at x = 0 the measured pressure depends on the flux histories with a fractional-order integral of order  $\beta = 1/2$ .

The generalization of the force-flux relations in Eqs. (30) and (31) is provided in the next section for values of the differentiation order  $\beta \in \mathbb{R}$  yielding, on physical basis, appropriate bounds to the differentiation order. Indeed it may be observed that the relation among the flux velocity field and the gradient of pressure may be written as:

$$\frac{\partial^{(0)}q(\mathbf{x},t)}{\partial t^{(0)}} = -\rho_0 \lambda \frac{\partial^{(0)}}{\partial t^{(0)}} \frac{\partial p}{\partial \mathbf{x}}(\mathbf{x},t),\tag{32}$$

where we denoted  $\frac{\partial^{(0)} f(x,t)}{\partial t^{(0)}} = f(x,t)$ . The transport relation in the form in Eq. (32) yields to conclude that the 0th-order time derivative of the flux is related to the 0th-order time derivative of the pressure gradient. However the relation obtained in Eqs. (30) and (31) yields that, as the fluid transport occurs in a proper media, then the flux is related to the fractional-order

derivative of order  $\beta = \frac{1}{2}$  of the pressure applied in the control section. Appropriate generalization of the differentiation order must account for two main physical behavior: (i) A purely inertial fluid yielding a relation involving first order time derivative of the flux and the pressure and (ii) A purely elastic fluid yielding a relation among the pressure and the first-order integral of the velocity field. Bounds of the fractional differentiation order  $\beta \in [-1, 1]$  satisfies those requirements yielding appropriate bounds on the decaying coefficient  $\alpha$  as reported in the following section.

## 4.2. One-dimensional fluid diffusion in non-homogeneous porous media

In this section the authors will introduce the generalized version of the force-flux relation proposed in Eqs. (30) and (31) for  $\beta = 1/2$  to arbitrary values of fractional differentiation order  $\beta$ . To this aim let us consider that the flux q(x, t) occurs in an heterogeneous porous media with compressibility coefficient  $C(x) = \frac{1}{K(x)}$  and diffusion coefficient  $\lambda(x)$ . in this setting the governing equations of the problem reads:

$$\begin{cases} q(\mathbf{x},t) = -\rho_0 \lambda(\mathbf{x}) \frac{\partial p(\mathbf{x},t)}{\partial \mathbf{x}}, \\ \frac{\partial p(\mathbf{x},t)}{\partial t} = \frac{K(\mathbf{x})}{\rho_0} \frac{\partial \rho(\mathbf{x},t)}{\partial t} = \frac{1}{\rho_0 C(\mathbf{x})} \frac{\partial \rho(\mathbf{x},t)}{\partial t}, \\ \frac{\partial \rho(\mathbf{x},t)}{\partial t} + \frac{\partial q(\mathbf{x},t)}{\partial \mathbf{x}} = \mathbf{0}, \end{cases}$$
(33a)

that after proper substitution yields the field equation for the pressure field in the porous domain as:

$$C(x)\frac{\partial p(x,t)}{\partial t} = \frac{\partial}{\partial x} \left[ \lambda(x)\frac{\partial p(x,t)}{\partial x} \right],\tag{34}$$

that is a partial differential equation for the pressure field p(x, t) with variable coefficients C(x) and  $\lambda(x)$ . Let us assume that the variation of the diffusive and mechanical properties of the two phases variate with the power law from the origin of the coordinate system as:

$$C(\mathbf{x}) = \frac{C_{\alpha} \mathbf{x}^{-\alpha}}{\Gamma(3-\alpha)},\tag{35a}$$

$$A(\mathbf{x}) = \frac{\lambda_{\alpha} \mathbf{x}}{\Gamma(3+\alpha)},\tag{35b}$$

where  $[\lambda_{\alpha}] = (FT)^{-1}L^{4+\alpha}$  and  $[C_{\alpha}] = F^{-1}L^{2+\alpha}$  are, respectively, the anomalous diffusivity, the compressibility modulus of the saturated porous material and  $\alpha$  is a real exponent that must belong to a specific subset of the real axis as it will be reported in the following discussion.

In this regard, the pressure field may be obtained introducing Laplace transform of Eq. (34), and referring to a pressure gradient for unitarly length as  $\hat{p}(x,s) = \mathcal{L}[p(x,s)]$  in Eq. (35), an ordinary differential equation in Laplace domain is obtained in the form:

$$\frac{d}{dx}\left[\lambda(x)\frac{d\hat{p}(x,s)}{dx}\right] = sC(x)\hat{p}(x,s),\tag{36}$$

that may be cast, after some straightforward manipulation as:

$$\frac{d^2\hat{p}(s,x)}{dx^2} + \frac{\lambda'(x)}{\lambda(x)}\frac{d\hat{p}(s,x)}{dx} - \frac{C(x)}{\lambda(x)}s\hat{p}(s,x) = 0.$$
(37)

Substitution for the diffusivity coefficient  $\lambda(x)$  and the compressibility C(x) the corresponding power-laws reported in Eqs. (34 a,b) the differential equation ruling the pressure field reads:

$$\frac{d^2\hat{p}(x,s)}{dx^2} - \frac{\alpha}{x}\frac{d\hat{p}(x,s)}{dx} - \delta_{\alpha}s\hat{p}(x,s) = 0$$
(38)

with  $\delta_{\alpha} = C_{\alpha}\Gamma(3 + \alpha)/\lambda_{\alpha}\Gamma(3 - \alpha)$  is a characteristic time rate of change of the flux across the porous media. The governing equation of the pressure field may be reverted into a Bessel equation of the second kind introducing an auxiliary function:  $\bar{p}(x,s)$  related to the unknown function  $\hat{p}(x,s)$  by means of the non-linear mapping  $\hat{p}(x,s) = x^{\alpha} \bar{p}(x,s)$  so that first and second-order derivatives involved in Eq. (38) read:

$$\frac{d\hat{p}(x,s)}{dx} = \alpha x^{\alpha-1} \overline{p}(x,s) + x^{\alpha} \frac{d\overline{p}(x,s)}{dx},$$
(39a)

$$\frac{d^{2}\hat{p}(x,s)}{dx^{2}} = \frac{d}{dx} \left[ \alpha x^{\alpha-1} \overline{p}(x,s) + x^{\alpha} \frac{d\overline{p}(x,s)}{dx} \right] = \alpha(\alpha-1) x^{\alpha-2} \overline{p}(x,s) + 2\alpha x^{\alpha-1} \frac{d\overline{p}(x,s)}{dx} + x^{\alpha} \frac{d^{2} \overline{p}(x,s)}{dx^{2}}$$
(39b)

and substitutions into Eq. (38) yields a modified Bessel equation for function  $\overline{p}(x, s)$  as:

$$x^{2}\frac{d^{2}\overline{p}(x,s)}{dx^{2}} + \alpha x \frac{d\overline{p}(x,s)}{dx} - (x^{2}\delta_{\alpha}s + \alpha)\overline{p}(x,s) = 0.$$

$$\tag{40}$$

Eq. (40) may be solved in terms of the first and the second modified Bessel functions denoted, respectively  $Y_{\beta}(x\sqrt{\delta_{\alpha}s})$  and  $K_{\beta}(x\sqrt{\delta_{\alpha}s})$  defined as:

$$Y_{\beta}(\mathbf{x}) = \sum_{k=0}^{\infty} \frac{(\mathbf{x}/2)^{\beta+2k}}{k! \Gamma(k+\beta+1)},$$
(41a)

$$K_{\beta}(\mathbf{x}) = \frac{\pi}{2\sin(2\pi\beta)} \left[ Y_{-\beta}(\mathbf{x}) - Y_{\beta}(\mathbf{x}) \right],\tag{41b}$$

yielding a solution of the modified Bessel function in the form:

$$\hat{p}(x,s) = x^{\beta} \Big( B_1 Y_{\beta} \Big( x \sqrt{\delta_{\alpha} s} \Big) + B_2 K_{\beta} \Big( x \sqrt{\delta_{\alpha} s} \Big) \Big), \tag{42}$$

where we introduced the  $\alpha$ -dependent relaxation time and the index  $\beta$  that are defined, respectively, as:

$$\beta = \frac{(1+\alpha)}{2}.\tag{43}$$

Integration constants  $B_1$  and  $B_2$  in Eq. (38) are defined as we impose the relevant boundary conditions that are defined in Laplace domain as:

$$\lim_{n} \hat{p}(x,s) = \hat{p}_0(s), \tag{44a}$$

$$\lim \hat{p}(x,s) = 0, \tag{44b}$$

yielding the integration constants:

$$B_1 = 0; \quad B_2 = \frac{\hat{p}_0(s)}{\Gamma(\beta)2^{\beta-1}} (\delta_{\alpha} s)^{\beta/2}.$$
(45)

The pressure field of the fluid phase reads:

$$\hat{p}(\mathbf{x},\mathbf{s}) = \frac{\widehat{p}_0(\mathbf{s})}{\Gamma(\beta)2^{\beta-1}} (\delta_{\alpha})^{\beta/2} \mathbf{x}^{1-\beta} K_{\beta} \left( \mathbf{x} \sqrt{\delta_{\alpha} \mathbf{s}} \right).$$
(46)

The force-flux relation at x = 0 is then provided at the limit

$$\lim_{x \to 0} -\rho_0 \lambda(x) \frac{\partial \hat{p}(x,s)}{\partial x} = \hat{q}_0(s), \tag{47}$$

yielding the flux in the control section  $\hat{q}_0(s)$  as function of the applied pressure  $\hat{p}_0(s)$ 

$$q_{0}(t) = R_{\beta} \Big( {}_{C} D_{0^{+}}^{\beta} p_{0} \Big)(t), \tag{48}$$

where we denoted  $\rho_0 \lambda_\beta (\delta_\alpha)^\beta = R_\beta$  the apparent anomalous resistivity of the porous media to the mass flow and the coefficient  $\lambda_\beta$  reads:

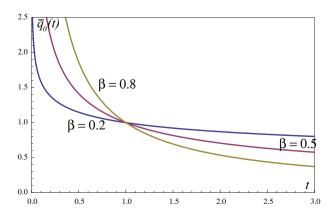


Fig. 2. Time evolution of non-dimensional flow across control section for different values of differentiation order: visco-inertial fluids.

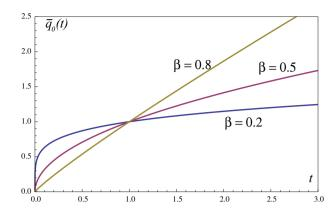


Fig. 3. Time evolution of non-dimensional flow across control section for different values of differentiation order: visco-Elastic fluid.

$$\lambda_{\beta} = \frac{\lambda_{\alpha} \Gamma(1-\beta)}{\Gamma(2(1-\beta)) \Gamma(\beta) 2^{1-2\beta}}.$$
(49)

It follows that, the mechanical picture of a viscous flow in a porous media with non-homogeneous mechanical features varying with power-laws correspond, exactly, to a force-flux relation in terms of Caputo' fractional derivatives and integrals. (see Fig. 2)

The mechanical model introduced in Fig. 3 corresponds, to values of the fractional differentiation order  $\beta \in [-1, 1]$  yielding a decaying exponent of diffusivity and the compressibility coefficient  $\alpha \in [-3, 1]$  (see Eq. (43)).

Boundaries of exponent  $\alpha$  have been introduced for two mechanical reasons: (i) values of  $\alpha > 1$  cannot be accepted since, in this case  $\beta > 1$  that is the value corresponding to a time integration of order one of the flux across the control section, that represents a displacement from a physical perspective; (ii) Values of the exponent  $\alpha < -3$  cannot be accepted since they corresponds to  $\beta \leq -1$  that is the value corresponding to force-flux relations involving order of time differentiation of the velocity field higher than that corresponding to inertial forces and, therefore, not acceptable in a physical framework. We conclude that, as we consider two different variation ranges of the differentiation order  $\beta$  as  $0 \leq \beta \leq 1$  and  $-1 \leq \beta \leq 0$  we are dealing with two different macroscopic behaviors. In the former case, we are dealing with a fluid with a constitutive equation interpolating among a purely viscous and a purely elastic behavior and, therefore we may define it as a ViscoElastic (VE) fluid. In the latter case, instead, we are considering a fluid with an intermediate behavior among a pure inertial and pure viscous case, and, therefore, we define it as a ViscoInertial (VI) fluid.

The derivations of the fractional-order generalization of Darcy diffusion equations presented up to this point involves mass transport across an unbounded porous media. However, real-type transport phenomena occur, usually, in bounded models so that, as general comment a fractional generalization of the transport equation is obtained. In this case it may be expected that the outgoing flux  $\bar{q}_0(t)$  follows with a good approximation a power-law  $\propto t^{\beta}$  up to a cut-off time  $\bar{t}$ . For  $t \ge \bar{t}$  the outgoing flux  $\bar{q}_0(t)$  reaches a stationary value depending upon the physical and geometrical properties of the porous media as well as on the rheological properties of the circulating fluid. Such a behavior have already been observed for the rheological models of power-law memory functions involved in fractional-order hereditariness (see [22,25–27]).

#### 5. Conclusions

In this paper the authors discuss the origin of anomalous fluid diffusion across a porous media. In this regard it has been observed that the presence of an 1D mass transport in a unbounded porous media and subjected to an uniform pressure in the control section yields a relation among the applied pressure field and the ingoing flux in terms of a fractional-order derivative of order 1/2. As the physical and geometrical coefficients of the porous solid vary with power law, a generalized relation among flux and pressure in terms of fractional-order integrals and derivatives is obtained. This result represent a first step toward the use of fractional-order calculus for the mechanical description of anomalous diffusion in biological environment. Indeed, it is well-known that diffusion across cell membrane, as well as across perfused tissues as liver, rines as well as pancreatic tissue deviates from predictions of Darcy/Fick relations and more realistic relations have been reported in terms of extension of classical transport relations involving non-linear terms. In this paper those deviations have been predicted in terms of the fractional-order calculus introducing a fluid-mechanics description of the generalized Darcy diffusion equation.

## Acknowledgments

The authors are grateful to financial support provided in the course of the study. Massimiliano Zingales acknowledge the PRIN2010-2011 with national coordinator Prof. A. Luongo; Luca Deseri acknowledges the Department of Mathematical Sciences and the Center for Nonlinear Analysis, Carnegie Mellon University through the NSF Grant No. DMS-0635983 and the

financial support from Grant PIAP-GA-2011-286110-INTERCER2 "Modelling and optimal design of ceramic structures with defects and imperfect interfaces".

## References

- [1] Nagle JF. Long tail kinetics in biophysics. Biophys J 1992;63:366-70.
- [2] Magin RL, Abdullah O, Baleanu D, Zhou XJ. Anomalous diffusion expressed through fractional order differential operators in the Bloch-Torrey equation. J Magn Reson 2008;190:255–70.
- [3] Weiss M, Hashimoto H, Nilsson T. Anomalous protein diffusion in living cells as seen by fluorescence correlation spectroscopy. Biophys J 2003;84:4043–52.
- [4] Kopf M, Corinth C, Haferkamp O, Nonnenmatcher TF. Anomalous diffusion of water in biological tissue. Biophys J 1996;70:2950-8.
- [5] Zarslan E, Basser PJ, Shepherd MT, Thelwall PE, Vemuri BC, Blackband SJ. Observation of anomalous diffusion in excised tissue by characterizing, the diffusion-time dependence of the MR signal. J Magn Reson 2006;183:315–23.
- [6] Magin RL, Ingoa C, Colon-Perezb L, Triplettc W, Marecic TH. Characterization of anomalous diffusion in porous biological tissues using fractional order derivatives and entropy. Microporous Mesoporous Mater 2013;178:39–43.
- [7] Regner BM, Vucinic D, Domnisoru C, Bartol TM, Hetzer MW, Tartakovsky DM, Sejnowski TJ. Anomalous diffusion of single particles in cytoplasm. Biophys J 2013;104:1652–60.
- [8] Ziemys A, Kojić M, Milosević M, Kojić N, Hussain F, Ferrari M, Grattoni A. Hierarchical modeling of diffusive transport through nano-channels by coupling molecular dynamics with finite element method. J Comput Phys 2011;230:5722–31.
- [9] Ziemys A, Grattoni A, Fine D, Hussain F, Ferrari M. Confinement effects on monosaccharide transport in nanochannels. J Phys Chem B 2010;114(34):1117–26.
- [10] Ziemys A, Ferrari M, Cavasotto CN. Molecular Modeling of Glucose Diffusivity in Silica Nanochannels. J Nanosci Nanotechnol 2009;9:6349–59.
- [11] Kojić M, Milosević M, Kojić N, Ferrari M, Ziemys A. Numeric modeling of diffusion in complex media with surface interface effects. Contemp. Mater. 2012;III(2):153–66.
- [12] Brinkman HC. A calculation of the viscous force exerted by a flowing fluid on a dense swarm of particles. Appl Sci Res 1949;1:27–34.
- [13] Leon J-H, Tejedor V, Burov S, Barkai E, Selhuber-Unkel C, Berg-Sorensen K, Oddershede L, Metzler R. In vivo anomalous diffusion and weak ergodicity breaking of lipid granules. Phys RevLett 2011;106:048103.
- [14] Tabei SMA, Burov S, Kim HY, Kuznetsov A, Huynh T, Jureller J, Philipson LH, Dinner AR, Schrer NF. Intracellular transport of insuline granules is a subordinated random walk. Proc. Nat. Acad. Sci. 2013;110:4911–6.
- [15] Compte A, Metlzer R. The generalized Cattaneo equation for the description of anomalous transport processes. J Phys A: Math Gen 1997;30. paper n.7277.
- [16] Schrer H, Margolin G, Metzler R, Klafter J. The dynamical foundation of fractal stream chemistry: the origin of extremely long retention times. Geophys Res Lett 2002;29:1061.
- [17] Benson DA, Schumer R, Meerschaert MM, Wheatcraft SW. Fractional dispersion, Lévy motion and the MADE tracer tests. Geophys Res Lett 2001;42:211–40.
- [18] Berkowitz B, Cortis A, Dentz M, Scher H. Modeling non-fickian transport in geological formations as a continuous time random walk. Rev Geophys 2006;44. paper n. 2005RG000178.
- [19] Caputo M. Models of flux in porous media with memory. Water Resour Res 2000;36:693-705.
- [20] Caputo M, Plastino W. Diffusion in porous layers with memory. Geophys J Int 2004;158:385–96.
- [21] Samko SG, Kilbas AA, Marichev OI. Fractional Integrals and Derivatives: Theory and Applications. Tayolor & Francis; 1987.
- [22] Podlubny I. Fractional Differential Equations. Accademic Press; 1993.
- [23] Mainardi F. Fractional Calculus and Waves in Linear Viscoelasticity. World Scientific; 2010.
- [24] Metzler R, Schick W, Kilian HG, Nonnenmacher TF. Relaxation in filled polymers: a fractional calculus approach. J Chem Phys 1995;103:7180-6.
- [25] Di Paola M, Zingales M. Exact mechanical models of fractional hereditary materials. J Rheol 2012;56:983-1004.
- [26] Di Paola M, Pinnola FP, Zingales M. A discrete mechanical model of fractional hereditary materials. Meccanica: Int J Theor Appl Mech 2013;48:1573-86.
- [27] Deseri L, Di Paola M, Zingales M, Pollaci P, A hierarchical rheologic model of bone tissue hereditariness, Int J Numer Methods Biomed Eng, in press.
- [28] Metzler R, Blumen A, Nonnenmacher TF. Generalized viscoelastic models: their fractional equations with solutions. J Phys A: Math Gen 1995;28:6567–84.
- [29] Metzler R, Nonnenmacher TF. Fractional relaxation processes and fractional rheological models for the description of a class of viscoelastic materials. Int J Plast 2003;19:941–59.
- [30] Tarasov VE. Fractional integro-differential equations for electromagnetic waves in dielectric media. Theor Math Phys 2009;158:153-9.
- [31] Povstenko YZ. Fractional heat conduction equations and associated thermal stress. J Therm Stress 2005;28:83–102.
- [32] Povstenko YZ. Two-dimensional axisymmetric stresses exerted by instantaneous pulses and sources of diffusion in an infinite space in case of timefractional diffusion equation. Int J Solids Struct 2007;44:2324–48.
- [33] Sherief HH, El-Sayed AMA, Abd-El-Latief AM. Fractional order theory of thermoelasticity. Int J Solids Structures 2010;47:269-75.
- [34] Carpiteri A, Sapora A. Diffusion problems in fractal media defined on cantor sets. ZAMM-Z Anghew Math Mech 2010;90:203–10.
- [35] Di Paola M, Zingales M. Long-range cohesive interactions of non-local continuum faced by fractional calculus. Int J Solids Struct 2008;45:5642–59.
- [36] Di Paola M, Zingales M. Fractional differential calculus for 3D mechanically based non-local elasticity. Int J Multiscale Comput Eng 2011;9:579–97.
- [37] Cottone G, Di Paola M, Zingales M. Elastic waves propagation in 1D fractional non-local continuum. Phys E: Low-Dimen Syst Nanostruct 2009;42:95–103.
- [38] Cottone G, Di Paola M, Zingales M. Fractional mechanical model for the dynamics of non-local continuum. Lect Notes Elect Eng 2009;11:389-423.
- [39] Borino G, Di Paola M, Zingales M. A non-local model of fractional heat conduction in rigid bodies. Eur Phys | Spec Topics 2010;93:173–84.
- [40] Mongiovi MS, Zingales M. A non-local model of thermal energy transfer in rigid bodies: the fractional temperature equations. Int J Heat Mass Transfer 2013;58:986–1004.
- [41] Zingales M. Fractional-order theory of heat transport in rigid bodies. Commun Nonlinear Sci Numer Simul 2014;19:3938–53.