/N-7/ 97723

NASA Technical Memorandum 110285



The Kirchhoff Formulas for Moving Surfaces in Aeroacoustics - The Subsonic and Supersonic Cases

F. Farassat Langley Research Center, Hampton, Virginia

September 1996

National Aeronautics and Space Administration Langley Research Center Hampton, Virginia 23681-0001

		,
		×

THE KIRCHHOFF FORMULAS FOR MOVING SURFACES IN AEROACOUSTICS - THE SUBSONIC AND SUPERSONIC CASES

F. Farassat

NASA Langley Research Center, Hampton, VA 23681, USA

ABSTRACT

One of the active areas of computational aeroacoustics is the application of the Kirchhoff formulas to the problems of the rotating machinery noise prediction. The original Kirchhoff formula was derived for a stationary surface. In 1988, Farassat and Myers derived a Kirchhoff Formula obtained originally by Morgans using modern mathematics. These authors gave a formula particularly useful for applications in aeroacoustics. This formula is for a surface moving at subsonic speed. Later in 1995 these authors derived the Kirchhoff formula for a supersonically moving surface. This technical memorandum presents the viewgraphs of a day long workshop by the author on the derivation of the Kirchhoff formulas. All necessary background mathematics such as differential geometry and multidimensional generalized function theory are discussed in these viewgraphs. Abstraction is kept at minimum level here. These viewgraphs are also suitable for understanding the derivation and obtaining the solutions of the Ffowcs Williams-Hawkings equation. In the first part of this memorandum, some introductory remarks are made on generalized functions, the derivation of the Kirchhoff formulas and the development and validation of Kirchhoff codes. Separate lists of references by Lyrintzis, Long, Strawn and their co-workers are given in this memorandum. This publication is aimed at graduate students, physicists and engineers who are in need of the understanding and applications of the Kirchhoff formulas in acoustics and electromagnetics.

INTRODUCTION

When Ffowcs Williams and Hawkings published their now famous paper on the noise from moving surfaces in 1969 [1], they used a level of mathematical sophistication unfamiliar to engineers who would later be the main users of this work. Advanced generalized function theory and differential geometry were employed by these authors to derive the Ffowcs Williams-Hawkings (FW-H) equation and to obtain some important qualitative results in this paper. The subject of generalized functions is very abstract, particularly as described in books written by mathematicians. The level of differential

geometry needed in acoustics is, however, basic and at the level essentially fully developed by the end of the nineteenth century. Both of these subjects are not emphasized in engineering education. It is possible to teach advanced generalized function theory to engineers if some of the abstractions are left out initially. One needs to learn how to work with multidimensional Dirac delta functions and their derivatives concentrated on moving surfaces, i.e. with support on moving surfaces. This goal can be achieved.

This technical memorandum is on the derivation of the Kirchhoff formulas for moving surfaces. The main part of this memorandum is the copies of the viewgraphs based on lectures delivered by the author in the Workshop on Kirchhoff Formulas for Moving Surfaces at NASA Langley Research Center on February 15, 1995 (see Appendix). Attempt was made to present all the mathematical machinery needed in the derivation of Kirchhoff formulas. One of the publications of the author [2], NASA TP-3428 (May 1994), should also be consulted, if needed, to fill in some details. The author and M. K. Myers have published two papers on the derivation of Kirchhoff formula for moving surfaces [3, 4] which should be easily comprehended by the readers reading the material in the Appendix.

Below we briefly introduce the concept of Generalized Functions. Then we discuss the derivation of the subsonic and supersonic Kirchhoff formulas. Finally we make some remarks on the development and validation of codes based on the Kirchhoff formulas.

GENERALIZED FUNCTIONS

Our main reference for this section is NASA TP-3428 [2]. To derive the Kirchhoff formulas for moving surfaces, we need to learn how to manipulate multidimensional Dirac delta functions and their derivatives. Some knowledge of differential geometry and tensor analysis is also essential. In addition to [2], we give some other useful references on generalized functions as well as on differential geometry and tensor analysis in this paper [5-13]. To learn about generalized functions, we need a change of paradigm in the way we look at ordinary functions. Ordinary functions are locally (Lebesgue) integrable functions, i.e., functions that have a finite integral over any finite interval. This change of paradigm is actually very familiar in mathematics. For

example, learning about fractions, negative numbers and complex numbers involves a change of paradigm although we are not told that the change is occurring.

How do we think of an ordinary function f(x)? We think of this function as a table of ordered pairs (x, f(x)). A graph of a function is a plot of this table. In generalized function theory, we need to work with mathematical objects such as the Dirac delta "function" $\delta(x)$ with the sifting property

$$\int_{-\infty}^{\infty} \phi(x)\delta(x)dx = \phi(0) \tag{1}$$

It can be shown that no ordinary function has this property. The Dirac delta function is an example of a generalized function which is not an ordinary function. To include $\delta(x)$ and other such useful but strange objects in mathematics, we change our method of thinking about functions as follows. Suppose we take a space of functions D which will be called *test function space*. We will be more specific about D below. Now given an ordinary function f(x), let us define the *functional*

$$F[\phi] = \int_{-\infty}^{\infty} f\phi \, dx, \qquad \phi \in D.$$
 (2)

If we take the space D large enough, then there is a possibility that the table of functional values $F[\phi]$ where $\phi \in D$ can identify f(x). This is actually true if we take the space D as the space of all c^{∞} functions which are identically zero beyond a bounded interval, i.e., with compact support. Therefore, the new paradigm of viewing a function is: think of the function f(x) in terms of the table $\{F[\phi], \phi \in D\}$. We can show that this table includes an uncountable number of elements.

Next, one shows that the functional $F[\phi]$ given by eq. (2) is *linear* and *continuous* for an ordinary function f(x) [2, 7-9]. We ask whether all continuous linear functionals are produced by ordinary functions from eq. (2). The answer is no. For example, the functional

$$\delta[\phi] = \phi(0) \qquad \phi \in D \tag{3}$$

is linear and continuous. Therefore, the class of linear and continuous functionals is larger than the class generated by ordinary functions through eq. (2). Now, using our new paradigm of thinking of a function as a table generated by the functional rule we say:

a generalized function is identified by the table produced using a continuous linear functional on space D.

By an abuse of terminology, we say that:

generalized functions are continuous linear functionals on space D.

By this definition the functional in eq. (3) is (represents) the Dirac delta function! Note that each continuous linear functional on space D produces (represents, identifies, gives) one generalized function. Ordinary functions then become a subset of generalized functions called *regular* generalized functions. Other functions are called *singular* generalized functions.

Next the operations on ordinary functions are extended to all generalized functions in such a way that they are equivalent to the old definitions when applied to ordinary functions. To do this, one should write the operation in the language of functionals on space D. For example, the derivative of generalized function $F[\phi]$ is defined by

$$F'[\phi] = -F[\phi'] \tag{4}$$

In this way, many operations on ordinary functions can be extended to generalized functions [2, 5-9].

Finally, we mention here that the space of generalized functions on D is called D'. For any singular generalized function $F[\phi]$, we use eq. (2) with a *symbolic* function f(x) under the integral sign. Here the integral does not represent an ordinary integral but stands for the rule specified by $F[\phi]$. For example, $\delta(x)$ is a symbolic function which is interpreted as follows. Interpret $\int \delta(x)\phi(x)\,dx$ as $\delta[\phi]=\phi(0)$ for all $\phi\in D$, i.e., in our new way of looking at functions as a table of functional values on space D

$$\delta(x) \equiv \{\phi(0), \ \phi \in D\} \quad . \tag{5}$$

Of utmost importance to us are delta functions and their derivatives with support on a surface f = 0. Here $f = f(\vec{x})$ or $f = f(\vec{x}, t)$. We give the following two results [2] assuming that $|\nabla f| = 1$ on f = 0, which is always possible:

$$\int \phi(\bar{x})\delta(f)\,d\bar{x} = \int_{f=0} \phi\,dS \tag{6}$$

$$\int \phi(\bar{x})\delta'(f) d\bar{x} = \int_{f=0} \left[-\frac{\partial \phi}{\partial n} + 2H_f \phi \right] dS \tag{7}$$

where H_f is the local mean curvature of the surface f=0 with dS the element of the surface area. Also if the function $f(\vec{x})$ has a discontinuity across a surface $g(\vec{x})=0$ with the jump defined as

$$\Delta f = f(g = 0_{+}) - f(g = 0_{-}), \tag{8}$$

then

$$\overline{\nabla}f = \nabla f + \Delta f \nabla g \delta(g) \tag{9}$$

where $\overline{\nabla} f$ is the generalized gradient of $f(\overline{x})$ (see [2]). Finally, we mention here that the Green's function method is valid for finding solutions of differential equations with discontinuities (weak solutions) provided that all derivatives in the differential equation are viewed as generalized derivatives.

THE KIRCHHOFF FORMULAS FOR MOVING SURFACES

Assume that $f(\vec{x},t)=0$ is the moving Kirchhoff surface defined such that $|\nabla f|=1$ on this surface. Let ϕ satisfy the wave equation in the exterior $\overline{\Omega}$ of f=0, i.e.,

$$\Box^2 \phi = 0 \qquad \vec{x} \in \overline{\Omega} \tag{10}$$

Extend ϕ to the entire unbounded space as follows, calling the extended function $ilde{\phi}$

$$\tilde{\phi} = \begin{cases} \phi(\bar{x}, t) & \bar{x} \in \overline{\Omega} \\ 0 & \bar{x} \notin \overline{\Omega} \end{cases} \tag{11}$$

The governing equation for deriving the Kirchhoff formula for moving surfaces is then found by applying the generalized wave operator (D'Alembertian) to $\tilde{\phi}$ to get [2-4]:

$$\overline{\Box}^{2}\tilde{\phi} = -\left(\phi_{n} + \frac{1}{c}M_{n}\phi_{t}\right)\delta(f) - \frac{1}{c}\frac{\partial}{\partial t}\left[M_{n}\phi\delta(f)\right] - \nabla\cdot\left[\phi\ \bar{n}\ \delta(f)\right]$$
(12)

where $M_n = v_n / c$ is the local normal Mach number on f = 0, $\phi_n = \partial \phi / \partial n$ and $\phi_t = \partial \phi / \partial t$.

We can now apply the Green's function method for the wave operator in the unbounded space to eq. (11) to find the Kirchhoff formula for subsonically moving surfaces [3]. The formula involves a Doppler singularity making it inappropriate for a supersonically moving surface. For supersonic surfaces, we derive the Kirchhoff formula for an open surface (e.g. a panel). The reason is that the Kirchhoff surface is usually divided into panels and the formula is applied individually to each panel. The subsonic formula, applies to both open and closed surfaces. However, the supersonic formula differs for open and closed surfaces. If the formula for an open surface is known, obtaining the formula for a closed surface is trivial.

The governing equation for deriving the supersonic Kirchhoff formula for a panel is

$$\overline{\Box}^{2}\tilde{\phi} = -\left(\phi_{n} + \frac{1}{c}M_{n}\phi_{n}\right)H(\tilde{f})\delta(f) - \frac{1}{c}\frac{\partial}{\partial t}\left[M_{n}\phi H(\tilde{f})\delta(f)\right] - \nabla \cdot \left[\phi \vec{n} H(\tilde{f})\delta(f)\right]$$
(13)

where $H(\tilde{f})$ is the Heaviside function, \tilde{f} is a function such that $\tilde{f}>0$ on the panel and $f=\tilde{f}=0$ defines the edge of the panel. The derivatives on the right side of eq. (13) are brought inside to get three source terms involving $H(\tilde{f})\,\delta(f)$, $H(\tilde{f})\,\delta'(f)$ and $\delta(\tilde{f})\,\delta(f)$ [4]. The solutions of the wave equation with these kinds of sources are given by the author [2]. The Kirchhoff formula for a supersonically moving surfaces using the above method was derived and presented by Farassat and Myers [4]. It is a

particularly simple and straightforward result and easy to apply. This formula requires the mean curvature H_F of the surface Σ : $F(\vec{y}; \vec{x}, t) = \left[f(\vec{y}, \tau)\right]_{ret}$. We give the formula for calculation of H_F in the Appendix in terms of the geometric and kinematic parameters of the Kirchhoff surface f=0.

SOME REMARKS ON DEVELOPMENT AND VALIDATION OF KIRCHHOFF CODES

The development of a Kirchhoff code requires a good subroutine for retarded time calculation if the Kirchhoff surface is rotating. The possibility of multiple emission times for a supersonic panel complicates retarded time calculation, particularly for two nearly equal emission times. If the Kirchhoff surface is not selected properly for the supersonic formula, there is the possibility of a singularity [4]. This singularity can be avoided as suggested by Farassat and Myers [4] or by using two different Kirchhoff surfaces for different intervals of the observer time. There is a fool-proof test of the Kirchhoff code that must not be ignored by code developers. Both of the Kirchhoff formula for moving surfaces, as well as that for a stationary surface, are written such that $\tilde{\phi}=0$ inside a closed surface. Therefore, to test a Kirchhoff code, use a point source inside the closed surface and specify ϕ , $\dot{\phi}$ and ϕ_n analytically on the Kirchhoff surface f=0. If the observer is now put anywhere inside f=0 and $\tilde{\phi}\neq 0$, then there is a bug in the code. One must rule out conceptual misunderstanding of the parameters in the formulation first. It is recommended that one should be familiar with the complete details of the derivation of the Kirchhoff formulas to avoid conceptual misunderstanding.

There have been many derivations of the Kirchhoff formula for uniform rectilinear motion of the Kirchhoff surface [14, 15]. These formulas do not have the generality of Morgans formula derived and rewritten in a new form using modern mathematics by Farassat and Myers [3]. Myers and Hausmann [16] were among the first to use the new Kirchhoff formula in aeroacoustics. Other researchers include Lyrintzis, Long, Strawn and Di Francescantonio [17]. We give separately the publications of Lyrintzis, Long, Strawn and their co-workers.

CONCLUDING REMARKS

The availability of high resolution aerodynamics and turbulence simulation make the Kirchhoff formulas discussed here attractive in aeroacoustics. The mathematics for derivation of these formulas have been under development in the last decade and are

well within the reach of modern engineers. The final form of the formulas are simple and relatively easy to apply. The present paper is written as a guide to understanding the mathematical derivation as well as application of these results.

The viewgraphs in the Appendix give all the necessary mathematical background for the derivation of the Kirchhoff formulas. Note that the mathematical part of the Appendix is also suitable for understanding the derivation and the solutions of the Ffowcs Williams-Hawkings equation. This publication is aimed at graduate students, physicists and engineers who are in need of the understanding and applications of the Kirchhoff formulas in acoustics and electromagnetism.

REFERENCES

- 1. Ffowcs Williams, J. E., and Hawkings, D. L., "Sound Generated by Turbulence and Surfaces in Arbitrary Motion," *Philosophical Transactions of the Royal Society*, Vol. A264, 1969, pp. 321-342.
- 2. Farassat, F., "Introduction to Generalized Functions With Applications in Aerodynamics and Aeroacoustics," NASA TP-3428, May 1994 (corrected April 1996). Download from Langley Technical Report Server, ftp://techreports.larc.nasa.gov/pub/techreports/larc/94/tp3428.ps.Z.
- 3. Farassat, F., and Myers, M. K., "Extension of Kirchhoff's Formula to Radiation from Moving Surfaces," *Journal of Sound and Vibration*, 123(3), 1988, pp. 451-460.
- 4. Farassat, F., and Myers, M. K., "The Kirchhoff Formula for a Supersonically Moving Surface," Presented at First Joint CEAS/AIAA Aeroacoustics Conference (16th AIAA Conference), June 1995, Munich, Germany.
- 5. Lighthill, M. J., *Introduction to Fourier Analysis and Generalized Functions*, Camb. Univ. Press, 1964.
- 6. Jones, D. S., *The Theory of Generalized Functions*, 2nd ed., Camb. Univ. Press, 1982.
- 7. Gel'fand, I. M., and Shilov, G. E., *Generalized Functions*, Vol. 1, *Properties and Operations*, Academic Press, 1964.
- 8. Kanwal, R. P., *Generalized Functions Theory and Technique*, Academic Press, 1983.
- 9. Strichartz, R. S., A Guide to Distribution Theory and Fourier Transforms, CRC Press, 1994.

- 10. Struik, D. J., Lectures on Classical Differential Geometry, 2nd ed., Dover Books, 1988.
- 11. Kreyszig, E., Differential Geometry, Dover Books, 1991.
- 12. McConnell, A. J., Applications of Tensor Analysis, Dover Books, 1957.
- 13. Aris, R., Vectors, Tensors, and the Basic Equations of Fluid Mechanics, Dover Books, 1989.
- 14. Lyrintzis, A. S., and George, A. R., "Transonic Blade -Vortex Interactions: The Far Field," paper presented at the American Helicopter Society National Specialists' Meeting on Aerodynamics and Aeroacoustics, 25-27 February 1987, Arlington, Texas.
- 15. Morino, L., "Boundary Integral Equations in Aerodynamics," Applied Mechanics Review, 46, 1993, pp. 445-466.
- 16. Myers, M. K., and Hausmann, J. S., "On the Application of the Kirchhoff Formula for Moving Surfaces," *Journal of Sound and Vibration*, 139(1), 1990, pp. 174-178.
- 17. Di Francescantonio, P., "A Supersonically Moving Kirchhoff Surface Method for Delocalized High Speed Rotor Noise Prediction," AIAA-96-1708, 2nd CEAS/AIAA Aeroacoustics Conference, May 6-8, 1996, State College, Pa.

PUBLICATIONS OF A. S. LYRINTZIS AND CO-WORKERS

Journal/Refereed Papers

- LY1. George, A. R., and Lyrintzis, A. S., "Acoustics of Transonic Blade-Vortex Interactions," *AIAA Journal*, Vol. 26, No. 7, July 1988, pp. 769-776.
- LY2. Lyrintzis, A. S., and George, A. R., "Study of Transonic Blade-Vortex Interaction Noise," *Noise Control Engineering Journal*, Vol. 32, No. 3, May-June 1989, pp. 105-109.
- LY3. Lyrintzis, A. S., and George, A. R., "Far-Field Noise of Transonic Blade-Vortex Interactions," *American Helicopter Society Journal*, Vol. 34, No. 3, July 1989, pp. 30-39.
- LY4. Lyrintzis, A. S., and George, A. R., "The Use of Kirchhoff Method in Acoustics," *AIAA Journal*, Vol. 27, No. 10, Oct. 1989, pp. 1451-1453.
- LY5. Lyrintzis, A. S., and Xue, Y., "A Study of the Noise Mechanisms of Transonic Blade-Vortex Interactions," *AIAA Journal*, Vol. 29, No. 10, Oct. 1991, pp. 1562-1572.
- LY6. Lyrintzis, A. S., Wissink, A. M., and Chronopoulos, A. T., "Efficient Iterative Methods for the Transonic Small Disturbance Equations," *AIAA Journal*, Vol. 30, No. 10, Oct. 1992, pp. 2556-2558.

- LY7. Xue, Y., and Lyrintzis, A. S., "Transonic Blade-Vortex Interactions: Noise Reduction Techniques," *AIAA Journal of Aircraft*, Vol. 30, No. 3, May-June 1993, pp. 408-411.
- LY8. Xue, Y., and Lyrintzis, A. S., "Rotating Kirchhoff Formulation for 3-D Transonic BVI Noise for a Hovering Rotor," *AIAA Journal*, Vol. 32, No. 7, July 1994, pp. 1350-1359.
- LY9. Lyrintzis, A. S., Lee, J., and Xue, Y., "Mechanisms and Directivity of Unsteady Transonic Flow Noise," *ASME Journal of Fluids Engineering*, Vol. 116, No. 3, Sept. 1994, pp. 649-652.
- LY10. Lyrintzis, A. S., "Review: The Use of Kirchhoff's Method in Computational Aeroacoustics," *ASME Journal of Fluids Engineering*, Vol. 116, No. 4, Dec. 1994, pp. 665-676.
- LY11. Lyrintzis, A. S., and Mankbadi, R. R., "On the Prediction of the Far-Field Jet Noise Using Kirchhoff's Method," *AIAA Journal*, Vol. 34, No. 2, February 1996, pp. 413-416.
- LY12. Lyrintzis, A. S., and Koutsavdis, E. K., "Rotorcraft Impulsive Noise Prediction Using a Rotating Kirchhoff Formulation," *AIAA Journal of Aircraft* Vol. 33, No. 6, Nov.-Dec. 1996.
- LY13 Lyrintzis, A. S., Koutsavdis, E. K., and Strawn, R. C., "A Comparison of Computational Aeroacoustic Prediction Methods," *AHS Journal* (in press).
- LY14. Lyrintzis, A. S., and Xue, Y. "Towards a Versatile Kirchhoff's Method Code," *AIAA Journal* (in press).

Conference Papers

- LY15. George, A. R., and Lyrintzis, A. S., "Mid-Field and Far-Field Calculations of Transonic Blade-Vortex Interactions," AIAA paper 86-1854, AIAA 10th Aeroacoustics Conference, Seattle, WA, July 9-11, 1986.
- LY16. Lyrintzis, A. S., and George, A. R., "Transonic Blade-Vortex Interactions: The Far-Field," Proceedings of the American Helicopter Society National Specialists' Meeting on Aerodynamics and Aeroacoustics, Arlington, TX, Feb. 25-27, 1987.
- LY17. Lyrintzis, A. S., and George, A. R., "Calculation of Far-Field Noise Using the Kirchhoff Method," AIAA Paper 87-2673, AIAA 11th Aeroacoustics Conference, Sunnyvale, CA, Oct. 19-21, 1987.
- LY18. Lyrintzis, A. S., and George, A. R., "A Parametric Study of Transonic Blade-Vortex Interactions," Proceedings of NOISE-CON 88, Noise Control Design: Methods and Practice, edited by J. S. Bolton, Noise Control Foundation, New York, Purdue University, West Lafayette, IN, June 20-22, 1988, pp. 155-160.

- LY19. Lyrintzis, A. S., and Xue, Y., "Noise Mechanisms of Transonic Blade-Vortex Interactions," Proceedings of the American Helicopter Society 46th Annual Forum, Washington, DC, May, 1990.
- LY20. Xue, Y., and Lyrintzis, A. S., "Noise Reduction for Transonic Blade-Vortex Interactions," Proceedings of AHS/RAeS International Technical Specialists Meeting on Rotorcraft Acoustics and Rotor Fluid Dynamics, Philadelphia, PA, Oct. 1991.
- LY21. Lyrintzis, A. S., Lee, J., and Xue, Y., "Mechanisms and Directivity of Unsteady Transonic Flow Noise," presented at the International Symposium on Flow Induced Vibration and Noise III, Vol. 3: Flow-Structure and Flow-Sound Interactions, eds Farabee, T. M., Paidoussis, M. P., ASME Winter Annual Meeting, Anaheim, CA, Nov. 1992, pp. 85-113.
- LY22. Xue, Y., and Lyrintzis, A. S., "The Use of Rotating Kirchhoff Formulation for 3-D Transonic BVI Far-Field Noise," Proceedings of the American Helicopter Society 49th Annual Forum, St. Louis, MO, May 1993.
- LY23. Lyrintzis, A. S., "The Use of Kirchhoff Method in Aeroacoustics," in Computational Aero- and Hydro-Acoustics, FED Vol. 147, eds: Mankbadi, R. R., Lyrintzis, A. S., Baysal, O., Povinelli, L. A., and Hussaini, M. Y., pp. 53-61; ASME Fluids Engineering Conference, Washington, DC, June 1993.
- LY24. Lyrintzis, A. S., Xue, Y., and Kilaras, M. S., "The Use of a Rotating Kirchhoff Formulation for the Calculation of High-Speed Impulsive Noise," AIAA paper 94-0463, presented at the AIAA 32nd Aerospace Science Meeting, Reno, Nevada, Jan. 1994.
- LY25. Lyrintzis, A. S., Kilaras, M., and Xue, Y., "Transonic 3-D BVI Noise Using a Rotating Kirchhoff Formulation for Advancing Rotors," Proceedings of the AHS 50th Annual Forum, Vol. I, Washington, DC, May 1994, pp. 115-127; also University of Minnesota Supercomputer Institute Research Report, UMSI 94/80, Minneapolis, MN, Apr. 1994.
- LY26. Lyrintzis, A. S., "The Use of Kirchhoff's Method in Rotorcraft Aeroacoustics," Paper No. 34, presented at the 75th AGARD Fluid Dynamics Panel Meeting and Symposium on Aerodynamics and Aeroacoustics of Rotorcraft, Berlin, Germany, Oct. 1994; AGARD Conference Proceedings, No. 552, Aug. 1995, pp. 34-1 34-16.
- LY27. Lyrintzis, A. S., "A Review of The Uses of Kirchhoff's Method in Computational Aeroacoustics," presented at the 1994 ASME International Mechanical Engineering Congress and Exposition, Chicago, IL, Nov. 1994; Acoustic Radiation and Wave Propagation, Ed. S. F. Wu, NCA Vol. 17, pp. 73-92.
- LY28. Lyrintzis, A. S., and Mankbadi, R. R., "On the Prediction of the Far-Field Jet Noise Using Kirchhoff's Method," AIAA paper No. 95-0508 presented at the 33rd Aerospace Science Meeting, Reno, NV, Jan. 1995.
- LY29. Strawn, R. C., Biswas, R., and Lyrintzis, A. S., "Computation of Helicopter Blade-Vortex Interaction Noise with Kirchhoff Methods" Proceedings of the 51st AHS Annual

- Forum, Fort Worth, TX, May 1995, Vol. I, pp. 495-508; also *IMACS Journal of Computational Acoustics* (in press).
- LY30. Lyrintzis, A., Koutsavdis, E., Berezin, C., Visintainer, J., and Pollack, M., "Kirchhoff Acoustic Methodology Validation and Implementation to TiltRotor Aeroacoustic Codes (TRAC)," Proceedings of the 2nd AHS International Aeromechanics Specialists' Conference, Vol. I, Bridgeport, CT, Oct. 1995.
- LY31. Lyrintzis, A. S., Koutsavdis, E. K., and Strawn, R. C., "A Comparison of Computational Aeroacoustic Prediction Methods," Proceedings of the 2nd AHS International Aeromechanics Specialists' Conference, Vol. I, Bridgeport, CT, Oct. 1995, pp. 3-58 3-69.
- LY32. Lyrintzis, A. S., "The Use of Kirchhoff's Method in Computational Aeroacoustics," presented at the Minisymposium on Issues and Methods in Computational Aeroacoustics, 1995 SIAM Annual Meeting, Charlotte, NC, Oct. 1995 [invited].
- LY33. Wissink, A. M., Lyrintzis, A. S., Oliker, L., Biswas, R., and Strawn, R. C., "Efficient Helicopter Aerodynamic and Aeroacoustic Predictions on Parallel Computers," AIAA paper No. 96-0153, presented at the AIAA 34th Aerospace Science Meeting, Reno, NV, Jan. 1996.
- LY34. Pilon, A., and Lyrintzis, A. S., "On the Development of a Modified Kirchhoff Method for Supersonic Jet Aeroacoustics," AIAA paper No. 96-1709, presented at the 2nd AIAA/CEAS Aeroacoustics Meeting, (17th AIAA Aeroacoustics Meeting) State College, PA, May 1996.
- LY35. Lyrintzis, A. S., and Xue, Y. "Towards a Versatile Kirchhoff's Method Code," AIAA paper No. 96-1710, presented at the 2nd AIAA/CEAS Aeroacoustics Meeting, (17th AIAA Aeroacoustics Meeting) State College, PA, May 1996.
- LY36. Brentner, K. S., Lyrintzis, A. S., and Koutsavdis, E K., "A Comparison of Computational Aeroacoustic Prediction Methods for Transonic Rotor Noise," Proceedings of the 52nd AHS Annual Forum, Washington, DC, June 1996 Vol. 2, pp. 1103-1114.

PUBLICATIONS OF L. N. LONG AND CO-WORKERS

Journal/Refereed Papers

- LO1. V. Ahuja and L. N. Long, "Electromagnetic Scattering using a Parallel Finite Volume Runge-Kutta Algorithm," submitted to Journal of Computational. Physics, April, 1996.
- LO2. Y. Ozyoruk and L. N. Long, "Computation of Sound Radiating from Engine Inlets, AIAA Journal, Vol. 34, No. 5, pp. 894-901, May, 1996.

- LO3. Y. Ozyoruk and L. N. Long, "A New Efficient Algorithm for Computational Aeroacoustics on Parallel Processors, Journal of Computational Physics, Vol. 125, No. 1, pp. 135-149, April, 1996.
- LO4. Y. Ozyoruk and L. Long, "Multigrid Acceleration of a High-Resolution Aeroacoustics Scheme," to appear AIAA Journal, 1997.

Conference Papers

- LO5. Y. Ozyoruk and L. N. Long, "Progress in Time-Domain Calculations of Ducted Fan Noise: Multigrid Acceleration of a High-Resolution CAA Scheme," AIAA Paper 96-1771, 17th AIAA Aeroacoustics Conference, State College, PA, May, 1996.
- LO6. Y. Ozyoruk and L. N. Long, "A Time-Domain Implementation of Surface Acoustic Impedance Boundary Conditions With and Without Flow," AIAA Paper 96-1663, 17th AIAA Aeroacoustics Conference, State College, PA, May, 1996. (submitted to Journal of Computational Acoustics)
- LO7. T. S. Chyczewski and L. N. Long, "Direct Simulations of Supersonic Jet Noise on Parallel Computers," AIAA-96-1730, 17th AIAA Aeroacoustics Conference, State College, PA, May, 1996. (submitted to Journal of Computational Physics)
- LO8. P. J. Morris, L. N. Long, A. Bangalore, T. Chyczewski, D. Lockard, and Y. Ozyoruk, "Experiences in the Practical Application of Computational Aeroacoustics," ASME Fluids Conference, Invited Paper, April, 1996
- LO9. V. Ahuja and L. N. Long, "A Message Passing Scheme for Computational Electromagnetics," ACES Conference, Monterey, CA, Mar., 1996.
- LO10. L. N. Long, "Recent Developments in Computational Aeroacoustics," Invited Lecture. 130th Annual Meeting, St. Louis, The Journal of the Acoustical Society of America, Vol. 98, No. 5, Pt. 2, Nov., 1995.
- LO11. Y. Ozyoruk and L. N. Long, "Computation of Sound Radiation from Engine Inlets," CEAS/AIAA Paper 95-063, First Joint CEAS/AIAA Aeroacoustics Conference, Munich, Germany, June, 1995.
- LO12. V. Ahuja and L. N. Long, "A Finite Volume Algorithm for Maxwell's Equations on Massively Parallel Machines," AIAA-95-1967, AIAA Plasma Dynamics and Lasers Conference, San Diego, CA, June, 1995.
- LO13. Y. Ozyoruk and L. N. Long, "A New Efficient Algorithm for Computational Aeroacoustics on Massively Parallel Computers," AIAA-95-1693, Proceedings of the AIAA CFD Conference, San Diego, CA, June, 1995.
- LO14. V. Ahuja and L. N. Long, "A Message Passing Scheme for Computational Electromagnetics," ACES Conference, Monterey, CA, Mar. 20-26, 1995.

- LO15. Y. Ozyoruk and L.N. Long, "A Navier-Stokes/Kirchhoff Method for Noise Radiation from Ducted Fans," AIAA Paper 94-0462, presented at the 32nd AIAA Aerospace Sciences Meeting, Reno, Nevada, Jan., 1994.
- LO16. Y. Ozyoruk and L.N. Long, "A Hybrid Scheme for Noise Radiation from Ducted Fans," in Proceedings of Noise-Con '93, Williamsburg, VA, May, 1993.

PUBLICATIONS OF R. C. STRAWN AND CO-WORKERS

- S1. Ahmad, J., Duque, E. P. N., and Strawn, R. C., "Computations of Rotorcraft Aeroacoustics with a Navier-Stokes/Kirchhoff Method, "presented at the 22nd European Rotorcraft Forum, Brighton, UK, Sept. 16-19, 1996.
- S2. Strawn, R. C., Oliker, L., and Biswas, R., "New Computational Methods for the Prediction and Analysis of Helicopter Acoustics," AIAA 96-1696, presented at the 2nd AIAA/CEAS Aeroacoustics Conference, State College, PA, May 6-8, 1996 (submitted to the AIAA Journal of Aircraft).
- S3. Duque, E. P. N., Strawn, R. C., Ahmad, J., and Biswas, R., "An Overset Grid Navier-Stokes/Kirchhoff-Surface Method for Rotorcraft Aeroacoustic Predictions," AIAA-96-0152, presented at the 34th Aerospace Sciences Meeting, Reno, NV, Jan. 15-18, 1996.
- S4. Wissink, A. M, Lyrintzis, A. S., Strawn, R. C., Oliker, L., and Biswas, R., Efficient Helicopter Aerodynamic and Aeroacoustic Predictions on Parallel Computers, AIAA-96-0153, presented at the 34th Aerospace Sciences Meeting, Reno, NV, Jan. 15-18, 1996.
- S5. Lyrintzis, A. S., Koutsavdis, E. K., and Strawn, R. C., "A Comparison of Computational Aeroacoustic Prediction Methods," presented at the 2nd International Aeromechanics Specialists' Conference, Bridgeport, CT, Oct. 11-13 1995, (submitted as a Technical Note to the *AHS Journal*).
- S6. Strawn, R. C., Biswas, R., and Lyrintzis, A. S., "Helicopter Noise Predictions Using Kirchhoff Methods," presented at the 51st Annual Forum of the American Helicopter Society, May 9-11, 1995 (see also *Journal of Computational Acoustics*, Vol. 4, No. 3, Sept. 1996).
- S7. Strawn, R. C., and Biswas, R., "Numerical Simulation of Helicopter Aerodynamics and Acoustics," presented at the 6th International Congress on Computational and Applied Mathematics, Brussels, Belgium, July 25-29, 1994. (see also *Journal of Computational and Applied Mathematics*, Vol. 66, No. 1-2, pp. 471-483 Jan. 1996)
- S8. Strawn, R. C., and Biswas, R., "Computation of Helicopter Rotor Acoustics in Forward Flight," presented at the 19th Army Science Conference, Orlando, FL, June 11-14, 1994. (see also *Journal of the American Helicopter Society*, Vol. 4, No. 3, July, 1995, pp. 66-72.)

S9. Strawn, R. C., Biswas, R., and Garceau, M., "Unstructured Adaptive Mesh Computations of Rotorcraft High-Speed Impulsive Noise," AIAA-93-4359, presented at the AIAA 15th Aeroacoustics Conference, Long Beach, CA, Oct. 1993. (see also *Journal of Aircraft*, Vol. 32, No. 4, July-August, 1995, pp. 754-760)

APPENDIX

Workshop Viewgraphs

17 of 111, September 1996

Fluid Mechanics and Acoustics Division

NASA Langley Research Center Hampton, Virginia

F. Farassat, Aeroacoustics Branch

The Kirchhoff Formulas for Moving Surfaces in Aeroacoustics—The Subsonic and Supersonic Cases

by F. Farassat Aeroacoustics Branch
Fluid Mechanics and Acoustics Division
Langley Research Center

Based on Lectures Delivered in Workshop on Kirchhoff Langley Research Center, February 15, 1995 Formulas for Moving Surfaces, NASA

Available Methods of Noise Prediction in Aeroacoustics

Today we have three methods available. These are:

- (FW-H) equation (1969). It is the most developed method and is widely in The Acoustic Analogy introduced into aeroacoustics by Lighthill (1952). Applications to rotating blades are based on Ffowcs Williams-Hawkings use in the aircraft industry.
- The Kirchhoff Formula based method. Originally suggested by Hawkings Availability of high resolution aerodynamics and powerful computers may in aeroacoustics (1979), this method is currently under development. make this approach very popular in the future. Si
- appropriate for some problems. Computational Techniques developed here under development and is the least mature of the three methods. It may be The CFD Based CAA (Computational Aeroacoustics). This method is will also help the above two methods. 3

18 of 111. September 1990

F. Farassat, Aeroacoustics Branch Fluid Mechanics and Acoustics Division NASA Langley Research Center Hampton, Virginia

Classical Kirchhoff Formula (1882)

isqo x1x

- क, क्, <u>टेक</u> given

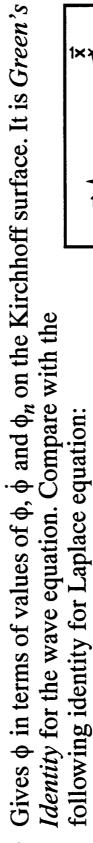
Sound

f = 0 stationary: Kirchhoff surface

$$4\pi\phi(\hat{x},t) = \int_{f=0}^{\left[-\phi_n + c^{-1}\dot{\phi}\cos\theta\right]_{\text{ret}}} \frac{\left[-\phi_n + c^{-1}\dot{\phi}\cos\theta\right]_{\text{ret}}}{r} dS$$

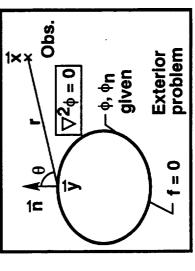
$$+ \int_{f=0}^{+} \frac{\left[\phi\cos\theta\right]_{\text{ret}}}{r^2} dS$$

ret: retarded time,
$$\phi_n = \frac{\partial \phi}{\partial n}$$
, $r = |\hat{x} - \hat{y}|$



$$4\pi\phi(\hat{x}) = -\int_{f=0}^{\frac{\Phi}{r}} dS + \int_{f=0}^{\frac{\Phi\cos\theta}{r^2}} dS$$

We derive both above results by the same method using generalized function theory.



19 of 111, September 1996

F. Farassat, Aeroacoustics Branch Fluid Mechanics and Acoustics Division NASA Langley Research Center Hampton, Virginia

20 of 111, September 1996

F. Farassat, Aeroacoustics Branch Fluid Mechanics and Acoustics Division

NASA Langley Research Center

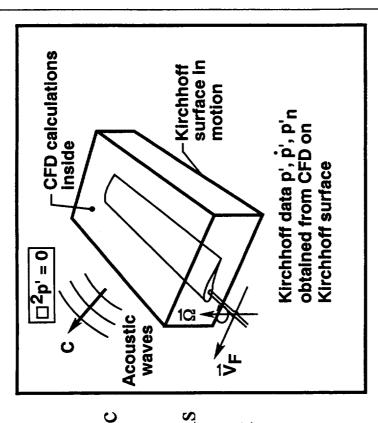
Hampton, Virginia

Classical Kirchhoff Formula (Cont'd)

- Derived in 1882 by G. Kirchhoff
- See Classical Derivation by D. S. Jones "The Theory of Electromagnetism," Pergamon Press, 1964, sec. 1.17, p. 40. Also see M. Born and E. Wolf "Principles of Optics," Pergamon Press, 1970, sec. 8.3, p. 375 (good applications here).
- approximation or for qualitative understanding of fields governed by the wave picture. Simulation of the wave field is possible and rewarding! Extension to equation. The availability of high speed digital computers has changed this Applications in optics, electromagnetism and acoustics are very extensive. Until recently the classical Kirchhoff formula has been used either as moving surfaces has opened new applications.
- See also A. D. Pierce "Acoustics," Acoust. Soc. Am. 1989, p. 180.

Why are Kirchhoff Formulas Important in Acoustics

- Accurate prediction of the noise of helicopter rotors, propellers and ducted fans, particularly at design stage, is needed to reduce the passenger and public annoyance and to meet noise standards.
- Low noise aircraft and propulsion systems sell better in the international market.
 Therefore, noise prediction tools to meet U.S. aircraft and engine industry needs must be developed.
- Kirchhoff formulas for moving surfaces coupled to advanced CFD codes supply an efficient and powerful tool for noise prediction. See box above.



22 of 111, September 1996

F. Farassat, Aeroacoustics Branch Fluid Mechanics and Acoustics Division

NASA Langley Research Center Hampton, Virginia

What is this Workshop About?

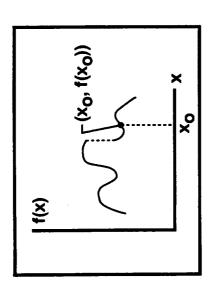
- Our primary purpose in this workshop is the derivation of two Kirchhoff formulas for subsonic and supersonic surfaces.
- classical methods, we notice that the algebraic manipulations quickly become When working with inhomogeneous wave equation for moving sources using special tools from mathematics which give us simple and direct method of complicated. We lose track of cancellations and simplifications. We need derivation.
- The secondary purpose of this workshop is to give all the necessary tools from generalized function (GF) theory, P.D.E.'s and differential geometry.

Method of Deriving Kirchhoff Formulas

- direct approach to deriving Kirchhoff fomulas. One must, therefore, learn some and invariably the geometry of these surfaces enters the derivation. Without the We reduce the derivation of the three Kirchhoff formulas (stationary, subsonic meaningless terms in the Kirchhoff formula. A formula in this form is not very $\Box^2 \phi = Q$ where Q is a generalized function (such as $q\delta(f)$). This is the most curvature terms and other geometric quantities resulting in a large number of generalized function theory. The source distributions are on moving surfaces knowledge of differential geometry of surfaces, we cannot identify surface and supersonically moving surface) here to the solution of wave equation useful in applications.
- We derive the supersonic formula for an open surface only. The extension to a subsonic Kirchhoff formulas remain unchanged for open or closed surfaces. Note: In applications, the Kirchhoff surface is divided into panels and the contributions of individual panels are added together. The stationary and closed surface is trivial.

Elements of Generalized Function Theory

Old (**Conventional**) **Model**: We think of a function as a table of ordered pairs (x, f(x)) where for each x, f(x) is unique. This table can be graphed as shown and usually has an uncountable number of ordered pairs.



Ordinary functions by $f(x) = \int f(x) \phi(x) dx$

 $\{F[\phi], \phi \text{ is in the test function space}\}\$. This view of defined (identified, thought of) by the new table ordinary functions now allows us to incorporate This action for ordinary functions is defined by action (functional values) on a given space of $F[\phi] = \int f(x)\phi(x)dx$. The function f is now ordinary functions called test function space. **New Model:** We think of a function f by its $\delta(x)$ into mathematics rigorously. 25 of 111, September 1996

F. Farassat, Aeroacoustics Branch
Fluid Mechanics and Acoustics Division
NASA Langley Research Center
Hampton, Virginia

A Familiar Example of Thinking About Functions by New Model

to be the space formed by functions $\phi_n = \exp(inx)$, $n = 0, \pm 1, \pm 2, \dots$ Let fbe periodic with period 2π . The Fourier coefficients of f can be viewed as Consider space of periodic functions with period 2π. Take the test function space functionals on test function space by the relation

$$F[\phi_n] = \frac{1}{2\pi} \int_0^{2\pi} f(x) e^{inx} dx$$

From the theory of Fourier analysis, we know that the following table of Fourier coefficients (i.e., functional values of f on test function space) contains the same information as f(x):

$$\{F[\phi_n], n = 0, \pm 1, \pm 2, \dots\}$$

Note that if $f(x) \neq g(x)$, where g(x) is another periodic function with period 2π ,

$$F[\phi_n] \neq G[\phi_n] = \frac{1}{2\pi} \int_0^{2\pi} g(x) e^{inx} dx$$

for some n, i.e., the new table uniquely defines functions.

26 of 111, September 1996

F. Farassat, Aeroacoustics Branch Fluid Mechanics and Acoustics Division

NASA Langley Research Center Hampton, Virginia

Elementary Generalized Function Theory

mathematical objects such as the Dirac delta "function" $\delta(x)$. This function has The main reason to develop the generalized function theory is to include the sifting property

$$\int_{-a}^{a} \phi(x)\delta(x)dx = \phi(0)$$

To include these objects in mathematics, we need to change our thinking about functions in a way which includes all ordinary functions as well as objects like the Dirac delta function. This is a change of paradigm familiar to us when we ordinary function can have the sifting property. We must therefore enlarge the space of functions by a process familiar in mathematics: define (look at, view) functions. The reason we must change our thinking about functions is that no learned fractions, negative numbers and complex numbers.

Definition of Generalized Functions

A functional on a space of functions Q is a mapping (a rule) of Q into scalars (real or complex numbers).

Examples: Take Q as space of differentiable functions. The following are functionals on Ω, φε Ω

i)
$$F[\phi] = \phi'(0) + 2\phi(1)$$

ii)
$$F[\phi] = \int_0^1 \phi^2(x) dx$$

iii)
$$F[\phi] = \sin[\phi(0)]$$

iv)
$$F[\phi] = 2\phi(1) + \int_{-1}^{1} \phi(x) dx$$

In the theory, the functionals act on various test function spaces depending on the problem. We define generalized functions on the following test function space:

Space D of Test Functions: infinitely differentiable functions with bounded support.

The support of a function ϕ is the closure of the set on which $\phi \neq 0$. We use supp φ for support of φ. 28 of 111, September 1996

29 of 111, September 1996

F. Farassat, Aeroacoustics Branch Fluid Mechanics and Acoustics Division

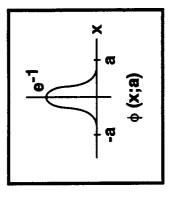
NASA Langley Research Center

Hampton, Virginia

Definition of Generalized Functions (Cont'd)

• Example of functions in D:

) Let
$$\phi(x; a) = \begin{cases} \exp\left[\frac{a^2}{x^2 - a^2}\right] \end{cases}$$



 $\frac{x}{x}$

|x| > a

$$\Rightarrow \phi(x;a) \varepsilon D$$

ii) Let g(x) be any continuous function, then

$$\psi(x) = \int_{b}^{c} g(y)\phi(x-y; a)dy$$
, where $[b, c]$ is a finite interval, belongs

to D. We can show that supp $\psi(x) = [b-a, c+a]$.

infinite number of functions. This means that the table of functional values on Example (ii), above, shows that space D is populated with an uncountably D in our new model of functions has an uncountably infinite number of members.

Definition of Generalized Functions (Cont'd)

• By an ordinary function we mean a locally (Lebesgue) integrable function.

• A Reminder: In our new model of thinking about functions, we identify an ordinary function f(x) by table $\{F[\phi] = \int f\phi dx, \phi \in D\}$. The functional $F[\phi] = \int f\phi dx$ is linear and continuous. We define linearity and continuity below.

• A functional on D is linear if $F[\alpha \phi_1 + \beta \phi_2] = \alpha F[\phi_1] + \beta F[\phi_2]$ for all ϕ_1 and ϕ_2 in D

Examples: φεD

i) $F[\phi] = \phi(0)$ is linear

 $F[\phi] = 2\phi'(1) - \int f\phi dx$, f an ordinary function, is linear

iii) $F[\phi] = \phi^2(0)$ is nonlinear

30 of 111, September 1996

F. Farassat, Aeroacoustics Branch Fluid Mechanics and Acoustics Division NASA Langley Research Center Hampton, Virginia

31 of 111, September 1996

Definition of Generalized Functions (Cont'd)

- A sequence of functions $\{\phi_n\}$ in D converges to zero in D, written as $\phi_n \stackrel{\text{D}}{\to} 0$, if ϕ_n and all its derivatives converge uniformly to zero and supp $\phi_n \subset I$ for all n where I is a fixed bounded interval.
 - A functional on D is *continuous* if $F[\phi_n] \to 0$ if $\phi_n \stackrel{\text{D}}{\to} 0$.
- This definition seems very strange but gives generalized functions some of their nicest properties.

Examples:

- i) Let $\phi_n = \frac{1}{n} \phi(x; a)$, where $\phi(x; a)$ was defined earlier, $\Rightarrow \phi_n \stackrel{D}{\Rightarrow} 0$
- $\phi_n = \frac{1}{n} \phi(x; \frac{a}{n}) \Rightarrow \phi_n \xrightarrow{D} 0$ because $\operatorname{supp} \phi_n = [-na, na]$ becomes

unbounded as $n \to \infty$

- iii) Linear functionals in the examples on previous vugraph are continuous.
- iv) $\delta[\phi] = \phi(0)$, $\phi \in D$, is continuous (It is also linear.)

F. Farassat, Aeroacoustics Branch Fluid Mechanics and Acoustics Division

NASA Langley Research Center Hampton, Virginia

F. Farassat, Aeroacoustics Branch Fluid Mechanics and Acoustics Division

NASA Langley Research Center Hampton, Virginia

32 of 111, September 1996

Definition of Generalized Functions (Cont'd)

- Any ordinary function f defines a continuous linear functional on D by the relation $F[\phi] = \int f\phi dx$, $\phi \in D$. But ordinary functions do not exhaust all continuous linear functionals on D.
- Definition of Generalized Functions: A continuous linear functional on space D defines a generalized function. The space of all generalized functions is denoted D'

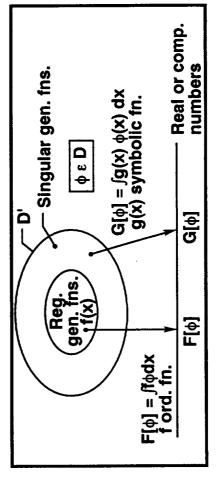
Examples: $\phi \epsilon D$

- $\delta[\phi] = \phi(0)$ defines a generalized function. We can show that there is no ordinary function f(x) such that $\int f(x)\phi(x)dx = \phi(0)$. This means that D' is larger than the space of ordinary functions.
 - $G[\phi] = 2\phi'(1) + 3\int f\phi dx$, fordinary function, defines a generalized function ii)

Definition of Generalized Functions (Cont'd)

Ordinary functions are called regular generalized functions. Other generalized functions are called singular generalized functions. For singular generalized functions for those generalized functions which are not ordinary functions. manipulations. For this reason, we introduce the notation of symbolic It is inconvenient to work with functional notation in mathematical function $F[\phi]$, we define the symbolic function f(x) so that

 $\int f(x)\phi(x)dx = F[\phi]$ for $\phi \in D$. It is important to recognize that the integral on the left is just a symbol standing for $F[\phi]$ and one should not treat it as an ordinary integral.



This is the picture of the space of generalized functions D' we should have in mind.

F. Farassat, Aeroacoustics Branch
Fluid Mechanics and Acoustics Division
NASA Langley Research Center
Hampton, Virginia

34 of 111, September 1996

Some Operations on Generalized Functions

Note: All test functions are in space D (c[∞] fns with compact supp.)

- Equality of two generalized functions on an open interval I: $F[\phi] = G[\phi]$ on I if for all ϕ in D such that supp $\phi \subset I$, we have $F[\phi] = G[\phi]$ (symbolically f(x) = g(x)).
- **Example:** $\delta(x) = 0$ on $(0, \infty)$ since $\delta[\phi] = \phi(0) = 0$ for all ϕ such that supp $\phi \subset (0, \infty)$. This means that a singular generalized function can be equal to an ordinary function (here f = 0) on an open interval.
- Multiplication of a generalized functions $F[\phi]$ with a c^{\infty} function a(x): $aF[\phi] = F[a\phi]$ (left side is defined by right side). ii)

Example: $a\delta[\phi] = \delta[a\phi] = a(0)\phi(0)$ or symbolically $a(x)\delta(x) = a(0)\delta(x)$, an important result! Note: Multiplication of two singular generalized functions or a regular and a singular generalized functions may not be defined.

Some Operations on Generalized Functions (Cont'd)

iii) Addition of generalized functions: $(F + G)[\phi] = F[\phi] + G[\phi]$ or symbolically (f+g)(x) = f(x) + g(x)

iv) Shift Operation: $E_h F[\phi] = F[E_{-h}\phi]$ where $E_{-h}\phi = \phi(x-h)$

Example: $E_h \delta[\phi] = \delta[E_{-h}\phi] = \phi(-h)$ or symbolically

$$\int E_h \delta(x) \phi(x) dx = \int \delta(x+h) \phi(x) dx = \phi(-h)$$

Note: Generalized functions are not defined at a point but on open intervals. In practice, this does not cause problems.

We can define other operations such a dilation:

 $\int \delta(\alpha x) \phi(x) dx = \frac{1}{|\alpha|} \phi(0) \Rightarrow \delta(\alpha x) = \frac{1}{|\alpha|} \delta(x), \text{ and Fourier transform (F.T.)}$

decreasing test functions S. For our purpose, the most important operation on $\hat{F}[\phi] = F[\hat{\phi}], \hat{\phi} = F.T.(\phi)$ where ϕ now belongs to space of rapidly generalized functions is differentiation. 35 of 111, September 1996

Differentiation of Generalized Functions

All test functions are in D.

• f(x) ordinary function, differentiable, $F[\phi] = \int f \phi dx$, we must identify $F'[\phi]$ with $\int f'\phi dx$. But $F'[\phi] = \int f'\phi dx = -\int f\phi' dx = -F[\phi']$ since $\phi' \varepsilon D$. Therefore, we use the relation:

$$F'[\phi] = -F[\phi']$$

 $F^{(n)}[\phi] = (-1)^n F[\phi^{(n)}]$, i.e., generalized functions have derivatives of all as the definition of derivative of any generalized function $F[\phi]$. Similarly

Examples:

i)
$$\delta'[\phi] = -\delta[\phi'] = -\phi'(0) \text{ or } \int \delta'(x)\phi(x)dx = -\phi'(0)$$

ii)
$$\delta''[\phi] = (-1)^2 \delta[\phi''] = \phi''(0) \text{ or } \int \delta''(x) \phi(x) dx = \phi''(0)$$

Note: If an ordinary function is differentiable on real line, then $f'_{\text{gen.}}$ = However, generalized derivative of an ordinary function can be a singular generalized function. 36 of 111, September 1996

37 of 111, September 1996

Differentiation of Generalized Functions (Cont'd)

Notation: For ordinary (regular G.F.'s) functions, we use $\overline{f}'(x)$ or $\frac{\overline{d}f}{dx}$ for $f_{\rm gen.}'$ to distinguish generalized from ordinary derivative.

Example: Generalized derivative of an ordinary function with a jump.

 $Jump: \Delta f = f(x_{O+}) - f(x_{O-})$

$$F[\phi] = \int f \phi dx, \phi \varepsilon D$$

$$F'[\phi] = -F[\phi'] = -\int f \ \phi' dx$$

$$= -\left(\int_{-\infty}^{x_{0-}} + \int_{x_{0+}}^{\infty}\right) f \phi' dx = \int f' \phi dx + \Delta f \phi(x_0)$$

or symbolically

$$\overline{f}'(x) = f'(x) + \Delta f \delta(x - x_0)$$

38 of 111, September 1996

F. Farassat, Aeroacoustics Branch Fluid Mechanics and Acoustics Division

NASA Langley Research Center Hampton, Virginia

Differentiation of Generalized Functions (Cont'd)

Example: Generalized derivative of Heaviside function

$$h(x) = \begin{cases} 1 & x > 0 \\ 0 & x < 0 \end{cases}.$$

$$\bar{h}'(x) = \delta(x)$$
 since $h'(x) = 0$ on $(0, \infty) \cup (-\infty, 0)$.

ordinary functions. We can discuss Green's function of an O.D.E., for example. Note: Even at this level of exposition, we can do a lot we could not do by using

F. Farassat, Aeroacoustics Branch Fluid Mechanics and Acoustics Division

NASA Langley Research Center Hampton, Virginia

Some Important Results of Generalized Function Theory

- Structure Theorem of D': Generalized functions in D' are generalized derivatives of finite order of continuous functions.
- Sequences of Generalized Functions: A sequence $\{F_n[\phi]\}\$ of generalized functions is *convergent* if for all $\phi \in D$, the sequence of numbers $\{F_n[\phi]\}$ is convergent.
- Theorem: The space D' is complete.

sequential approach to generalized function theory (see books by Lighthill and This theorem implies that a convergent sequence of generalized functions gives (i.e., converges to) a generalized function. This theorem is the basis of the Jones).

Some Important Results of Generalized Function Theory (Cont'd)

• Exchange of Limit Processes: We can exchange limit processes when we are dealing with generalized functions. This result is very important in applications.

Examples:

$$\frac{\bar{\partial}^2 f}{\partial x_i \partial x_j} = \frac{\bar{\partial}^2 f}{\partial x_j \partial x_i}; \qquad \sum_i \int_{\Omega} \dots = \int_{\Omega} \sum_i \dots; \qquad \bar{\partial}$$

$$\vdots \qquad \frac{\bar{\partial}}{\partial x_i} \int_{\Omega} \dots = \int_{\Omega} \frac{\bar{\partial}}{\partial x_i} \dots;$$

$$\lim_{n \to \infty} \sum_{m} \dots = \sum_{m} \lim_{n \to \infty} \dots; \qquad \frac{\overline{d}}{dx} \lim_{m \to \infty}$$

$$\frac{\bar{d}}{dx}$$
 $\lim_{x \to \infty} \dots = \lim_{x \to \infty}$

Note: In the rule of exchanging the order of differentiation and integration, we assume that Ω is independent of \dot{x} . 40 of 111, September 1996

41 of 111, September 1996

Green's Function of a 2nd Order Linear O.D.E.

Given
$$\begin{cases} lu = f(x) & x \in [0,1] \\ BC_1[u] = a_1 u(0) + b_1 u'(0) + c_1 u(1) + d_1 u'(1) = 0 \\ BC_2[u] = a_2 u(0) + b_2 u'(0) + c_2 u(1) + d_2 u'(1) = 0 \end{cases}$$
 Linear Homogeneous BCs

Assume there is a function g(x, y) (Green's function) such that

$$u(x) = \int_0^1 f(y)g(x,y)dy$$
 (1)

We are interested in solutions where $u\varepsilon c^1$ and u is twice differentiable so that differential equation where ordinary derivatives are replaced by generalized $\bar{u}'' = u''$ and $\bar{u}' = u'$ and, therefore, lu = lu. Here lu stands for the derivatives. From eq. (1), we have

$$\overline{l}u(x) = \overline{l}_x \int_0^1 f(y)g(x,y)dy = \int_0^1 f(y)\overline{l}_x g(x,y)dy$$
 (exchange of limit process)
= $f(x)$ (by the O.D.E.)

Green's Function of a 2nd Order Linear O.D.E.

(Cont'd)

Therefore

$$\overline{l}_x g(x,y) = \delta(x-y)$$

We will interpret this equation later. Note that since the boundary conditions are

$$BC_1[u] = BC_{1,x} \int_0^1 f(y)g(x,y)dy$$

$$= \int_0^1 f(y)BC_{1,x}[g(x,y)]dy = 0$$

A similar result also holds for $BC_2[u]$.

$$BC_{1,x}[g(x,y)] = 0 , BC_{2,x}[g(x,y)] = 0,$$

i.e., g(x, y) in variable x satisfies both BC's.

42 of 111, September 1996

Fluid Mechanics and Acoustics Division F. Farassat, Aeroacoustics Branch NASA Langley Research Center Hampton, Virginia

43 of 111, September 1996

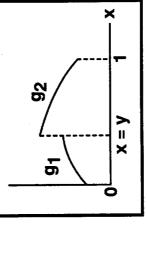
Green's Function of a 2nd Order Linear O.D.E. (Cont'd)

• What is the interpretation of $\overline{l}_x g(x, y) = \delta(x - y)$?

Let
$$l = A(x)\frac{d^2}{dx^2} + B(x)\frac{d}{dx} + C(x)$$
, then $g(x, y)$ and $\frac{\partial g}{\partial x}(x, y)$ must have some

kind of discontinuity at x = y.

Let
$$g(x, y) = \begin{cases} g_1(x, y) & x < y \\ g_2(x, y) & x > y \end{cases}$$



Green's Function of a 2nd Order Linear O.D.E. (Cont'd)

Then
$$\frac{\bar{\partial}g}{\partial x} = \frac{\partial g}{\partial x} + \Delta g \delta(x - y)$$

 $\frac{\bar{\partial}^2 g}{\partial x^2} = \frac{\partial^2 g}{\partial x^2} + \Delta \left(\frac{\partial g}{\partial x}\right) \delta(x - y) + \Delta g \delta'(x - y)$

$$\overline{l}_x g(x,y) = l_x g(x,y) + \left[A(y) \Delta \left(\frac{\partial g}{\partial x} \right) + B(y) \Delta g \right] \delta(x-y) + A(x) \Delta g \delta'(x-y)$$

= $\delta(x-y)$ (by the result of previous page)

$$\therefore \Delta g = 0 \text{ at } x = y \text{ and } \Delta \left(\frac{\partial g}{\partial x} \right) = \frac{1}{A(y)} \text{ at } x = y$$

This means $l_x g_1(x, y) = l_x g_2(x, y) = 0$, g(x, y) is continuous at x = y and

 $\frac{\partial g}{\partial x}$ has a jump equal to 1/A(y) at x = y.

44 of 111, September 1996

45 of 111, September 1996

Generalized Functions in Multidimensions

Space D in Multidimensions: This space is formed by c^{∞} functions with bounded support. Define

$$\phi(\hat{x}; a) = \begin{cases} \exp\left[\frac{a^2}{a^2 - |\hat{x}|^2}\right] & |\hat{x}| < a \\ 0 & |\hat{x}| \ge a \end{cases}$$

$$|\vec{x}| = \left[\sum_{i=1}^{n} x_i^2\right]^{1/2}$$

This belongs to D in n dimensions. Given any continuous function g(x) and any bounded region \O

$$\psi(\hat{x}) = \int_{\Omega} g(\hat{y}) \phi(\hat{x} - \hat{y}; a) d\hat{y}$$

$$\Rightarrow \psi(x) \epsilon D$$

• As in the case of space D in one dimension, the space D in n dimension is populated by an uncountably infinite number of functions.

F. Farassat, Aeroacoustics Branch Fluid Mechanics and Acoustics Division

NASA Langley Research Center

Hampton, Virginia

Generalized Functions in Multidimensions (Cont'd)

- Generalized functions in n dimensions are continuous linear functionals on n dimensional test function space D.
- Examples:

i)
$$\int \delta(x)\phi(x)dx = \phi(0)$$

ii)
$$\int \left[\frac{\partial}{\partial x_i} \delta(\hat{x}) \right] \phi(\hat{x}) d\hat{x} = -\frac{\partial \phi}{\partial x_i}(0)$$

functions whose supports are on open or closed surfaces, e.g., $\delta(f)$. We need to From our point of view, the most important generalized functions are delta interpret integrals of the form

$$I_1 = \int \delta(f) \phi(x) dx$$
 and $I_2 = \int \delta'(f) \phi(x) dx$.

46 of 111, September 1996

How Does $\delta(f)$ Appear in Applications?

Assume $g(\hat{x})$ is discontinuous across the surface $f(\hat{x}) = 0$ with the jump

$$\sqrt{\frac{u^3}{u^4}}$$

$$\Delta g = g(f = 0+) - g(f = 0-)$$

Set up coordinate system (u^1, u^2) on f = 0 and extend these coordinates to the vicinity of f = 0 along local normals. Take $u^3 = f$ as third local variable. Then (assuming g is continuous in u^1, u^2)

$$\frac{\overline{\partial}g}{\partial u^i} = \frac{\partial g}{\partial u^i} \qquad i = 1, 2 \qquad \text{and}$$

 $\frac{\bar{\partial}g}{\partial u^3} = \frac{\partial g}{\partial u^3} + \Delta g \ \delta(u^3)$

$$\frac{\bar{\partial}g}{\partial x_j} = \frac{\bar{\partial}g}{\partial u^i} \frac{\partial u^i}{\partial x_j} = \frac{\partial g}{\partial u^i} \frac{\partial u^i}{\partial x_j} + \Delta g \frac{\partial u^3}{\partial x_j} \delta(u^3) = \frac{\partial g}{\partial x_j} + \Delta g \frac{\partial u^3}{\partial x_j} \delta(u^3)$$

Since $u^3 = f$, we have $|\overline{\nabla}g = \nabla g + \Delta g \nabla f \delta(f)|$

$$| \overline{\nabla} \cdot \hat{g} = \nabla \cdot \hat{g} + \Delta \hat{g} \cdot \nabla f \, \delta(f)$$

$$| \overline{\nabla} \times \hat{g} = \nabla \times \hat{g} + \Delta \hat{g} \times \nabla f \, \delta(f)$$

47 of 111, September 1996

How Does δ(f) Appear in Applications? (Cont'd)

- In our work the discontinuities in functions are either real (e.g., shock waves) or artificial (e.g., across blade surface in derivation of FW-H eq.).
- valid in presence of shocks if we interpret the derivatives of the source term as surfaces be defined by $f(\hat{x}, t) = 0$. We can show that Lighthill's equation is **Example:** Shock surface sources in Lighthill jet noise theory. Let the shock generalized derivatives:

$$\Box^{2} p' = \frac{\bar{\partial}^{2} T_{ij}}{\partial x_{i} \partial x_{j}}$$

$$= \frac{\bar{\partial}}{\partial x_{i}} \left[\frac{\partial T_{ij}}{\partial x_{j}} + \Delta T_{ij} \frac{\partial f}{\partial x_{j}} \delta(f) \right]$$

$$= \frac{\bar{\partial}^{2} T_{ij}}{\partial x_{i} \partial x_{j}} + \Delta \left(\frac{\partial T_{ij}}{\partial x_{j}} \right) \frac{\partial f}{\partial x_{i}} \delta(f) + \frac{\bar{\partial}}{\partial x_{i}} \left[\Delta T_{ij} \frac{\partial f}{\partial x_{j}} \delta(f) \right]$$
Turbulence Shock Surface Sources

Shock Surface Sources

48 of 111, September 1996

Fluid Mechanics and Acoustics Division F. Farassat, Aeroacoustics Branch NASA Langley Research Center Hampton, Virginia

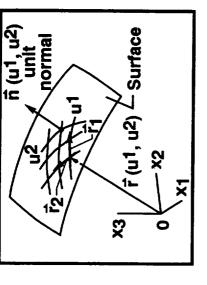
Fluid Mechanics and Acoustics Division NASA Langley Research Center Hampton, Virginia

F. Farassat, Aeroacoustics Branch

Elements of Differential Geometry

Some Results From Differential Geometry

surface. Define local tangent vectors $P_1 = \partial P/\partial u^1$ • Introduce the local surface variables (u^1, u^2) on a not of unit length. Let $g_{ij} = \dot{r}_i \cdot \dot{r}_j$, the first and $P_2 = \partial P/\partial u^2$. In general, these are fundamental form is



$$dl^2 = g_{11}(du^1)^2 + 2g_{12}du^1du^2 + g_{22}(du^2)^2$$
, $g_{12} = g_{21}$. This gives the

element of length of a curve on the surface. In this relation g_{ij} 's are known as

coefficients of the first fundamental form. We define $g_{(2)}$ as the determinant of

coeff. of 1st fundamental form
$$|g_{(2)}| = \begin{vmatrix} g_{11} & g_{12} \\ g_{21} & g_{22} \end{vmatrix} = g_{11}g_{22} - g_{12}^2$$
.

50 of 111, September 1996

• We can show that the element of surface area dS is $dS = |r_1 \times r_2| du^1 du^2$.

Since
$$|g_{(2)}| = |^{1} \times ^{1}_{2}|^{2}$$
, we have $|dS| = \sqrt{g_{(2)}} du^{1} du^{2}$.

Note: We use summation convention on repeated index below.

Define
$$g^{ij}$$
 as elements of the inverse of the matrix $G = \begin{vmatrix} g_{11} & g_{12} \\ g_{21} & g_{22} \end{vmatrix}$,

i.e.,
$$G^{-1} = \begin{bmatrix} g^{11} & g^{12} \\ g^{21} & g^{22} \end{bmatrix} \Rightarrow g^{11} = \frac{g_{22}}{g_{(2)}}, g^{22} = \frac{g_{11}}{g_{(2)}}, g^{12} = g^{21} = -\frac{g_{12}}{g_{(2)}}$$

We have
$$g^{ij}g_{jk} = \delta^i_k$$
 where δ^i_k is the Kronecker delta.

51 of 111, September 1996

• Define $|b_{ij} = r_{ij} \cdot n|$ where $r_{ij} = \partial^2 r / \partial u^i \partial u^j$. The second fundamental form

is
$$\Pi = b_{11}(du^1)^2 + 2b_{12}du^1du^2 + b_{22}(du^2)^2$$
. Note that $b_{12} = b_{21}$ and

h is the local unit normal. In this relation b_{ij} 's are known as coefficients of 2nd

fundamental form.

$$b = \begin{vmatrix} b_{11} & b_{12} \\ b_{21} & b_{22} \end{vmatrix} = b_{11}b_{22} - b_{12}^2$$

The quantity b is the determinant of coefficient of 2nd fundamental form.

52 of 111, September 1996

• What is the geometrical meaning of Π ?

$$d = h \cdot d^{\flat}$$

$$= \hbar \cdot \left[\nu_1 du^1 + \nu_2 du^2 + \frac{1}{2} [\nu_{11} (du^1)^2 \right]$$

$$+2r_{12}du^{1}du^{2}+r_{22}(du^{2})^{2}+...$$

d = n · dr

$$= \frac{1}{2}\Pi + O(du^i)^3$$

$$\Pi \approx 2d$$



• Another relation for
$$b_{ij}$$
: $\begin{bmatrix} b_{ij} = -\dot{p}_i \cdot \dot{n}_j \end{bmatrix}$, $\dot{n}_j = \partial \dot{n}/\partial u^j$

• Weingarten Formula:
$$\hat{n}_i = -b_i^j \cdot \hat{r}_j$$
 where $b_i^j = g^{jk}b_{ki}$. We are using

summation convention here.

53 of 111, September 1996

• Gauss Formula: $|\hat{r}_{ij}| = \Gamma_{ij}^{k} \hat{r}_{k} + b_{ij} \hat{n}$ where Γ_{ij}^{k} is Christoffel symbol of 2nd

kind.

Christoffel Symbols: First kind Γ_{ijk} , second kind Γ_{ij}^k

$$\Gamma_{ijk} = \frac{1}{2} \left[\frac{\partial g_{jk}}{\partial u^i} + \frac{\partial g_{ki}}{\partial u^j} - \frac{\partial g_{ij}}{\partial u^k} \right]$$
 and $\Gamma_{ijk} = \Gamma_{jik}$

$$\Gamma_{ij}^k = g^{kl} \Gamma_{ijl}$$
 and $\Gamma_{ij}^l = \Gamma_{ji}^l$

Note: Christoffel symbols are not tensors while g_{ij} , g^{ij} , b^{ij} , b^{ij} are.

• A useful result:
$$\frac{\partial \sqrt{g_{(2)}}}{\partial u^i} = \Gamma^k_{ik} \sqrt{g_{(2)}}$$

54 of 111, September 1996

• Gauss Formula:

$$b = \partial_{12}^2 g_{12} - \frac{1}{2} (\partial_{22}^2 g_{11} + \partial_{11}^2 g_{22}) - (\Gamma_{11}^i \Gamma_{22}^i - \Gamma_{12}^i \Gamma_{12}^i) g_{ij}$$

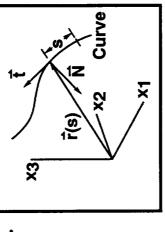
 $\partial_{ij}^2 = \partial^2/\partial u^i \partial u^j$. See theorema egregium of Gauss. A very significant result!

• Let us parametrize a curve in space by length parameter s.

The unit tangent t to the curve is $\left| t \right| = \left| \frac{dt}{ds} \right|$ and the local

curvature k is given by

$$k\vec{N} = \frac{d\hat{t}}{ds} = \hat{k}, k > 0 \quad \therefore \quad k = 1$$

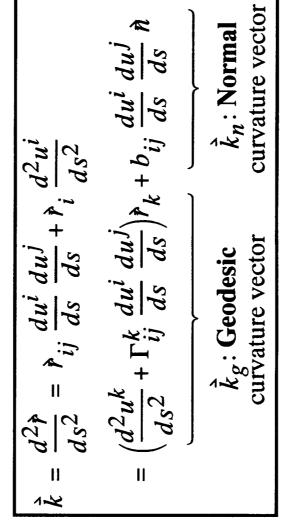


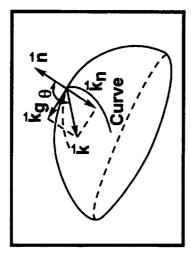
Note that \vec{N} always points to the center of curvature, i.e. \vec{N} is parallel to $d\vec{t}/ds$.

55 of 111, September 1996

For a curve on a surface $d^2 \hbar / ds^2$ has components along tangent and normal to the surface.

$$\frac{d\hat{r}}{ds} = \hat{r}_i \frac{du^i}{ds}$$

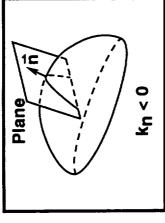




$$k = \frac{k_n}{\cos \theta}$$
Meusnier Theorem

Geodesic curvature is an intrinsic while normal curvature is an extrinsic quantity. 56 of 111, September 1996

• The normal curvature is a signed quantity. If $k_n > 0$, then the center of curvature of the curve obtained by intersection of a plane containing n and the surface,

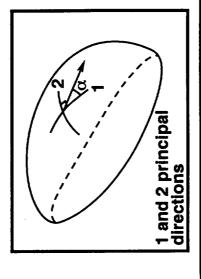


components of unit tangent to this curve and

is on the side \hbar points to. Note that $t^i = \frac{du^i}{ds}$ the

$$k_n = b_{ij}t^it^j$$
. Note that $g_{ij}t^it^j = 1$.

maximum and minimum values. These are known There are two directions at a point on a surface orthogonal to each other where k_n achieves its curvatures k_1 and k_2 (normal curvatures). as the principal directions with principal



Euler's Formula

$$k_n(\alpha) = k_1 \cos^2 \alpha + k_2 \sin^2 \alpha$$

57 of 111, September 1996

• Mean Curvature: $H = \frac{1}{2}(k_1 + k_2) = \frac{1}{2}b_i^i = \frac{1}{2}(b_1^1 + b_2^2)$, $b_j^i = g^{ik}b_{kj}$

• Gaussian Curvature: $|K = k_1k_2 = b_1^1b_2^2 - b_2^1b_1^2$

$$K = k_1 k_2 = b_1^1 b_2^2 - b_2^1 b_1^2$$

Theorema Egregium of Gauss: The Gaussian curvature K depends on g_{ij} and their first and second derivatives.

• We have $K = \frac{b}{g}$, and b was given in terms of g_{ij} and their first and second

derivatives. Thus the Gaussian curvature is an intrinsic quantity.

 $\bullet | \vec{n}_1 \times \vec{n}_2 = K \vec{r}_1 \times \vec{r}_2 |$

 $\hat{r}_i = \frac{\partial \hat{r}}{\partial u^i}, \quad \hat{n}_i = \frac{\partial \hat{n}}{\partial u^i}$

 $H = \frac{1}{2} \left| k_n(\alpha) + k_n \left(\alpha + \frac{\pi}{2} \right) \right|$

(1,2) Principal directions

58 of 111, September 1996

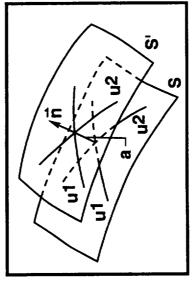
• By Euler's formula

Fluid Mechanics and Acoustics Division F. Farassat, Aeroacoustics Branch NASA Langley Research Center Hampton, Virginia

The principal directions can be found from solving the quadratic equation:

Remember (du^1, du^2) defines the direction $^{\flat}_1 du^1 + ^{\flat}_2 du^2$.

- $|H^2 \ge K|$, $H^2 = K$ if and only if the two fundamental forms are proportional.
- given by $\vec{R}(u^1, u^2, a) = \dot{r}(u^1, u^2) + a\dot{n}(u^1, u^2)$. Let us displace surface S given by $\ell(u^1, u^2)$ by distance a = const. along local normal to get S' If we associate prime quantities to S', we can show the following



$$g_{(2)}' = (1 - 2Ha + Ka^2)^2 g_{(2)}$$

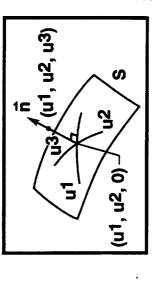
$$\sqrt{g_{(2)}'} = (1 - 2Ha + Ka^2)\sqrt{g_{(2)}}$$

$$H' = \frac{H - Ka}{1 - 2Ha + Ka^2}$$

$$K' = \frac{K}{1 - 2Ha + Ka^2}$$

59 of 111, September 1996

 (u^1, u^2, u^3) and $g_{(3)}$, the determinant of coefficient dimensional space near S can be parametrized by • If we now define $u^3 = a$ be the distance along of first fundamental form in 3D is given by local normal to a surface S, then the three



$$g_{(3)} = g'_{(2)}(u^1, u^2, u^3) = [1 - 2Hu^3 + K(u^3)^2]^2 g_2(u^1, u^2)$$

From this we find

$$\left(\frac{\partial \sqrt{g_{(2)}}}{\partial u^3}\right)_{u^3=0} = \left(\frac{\partial \sqrt{g_{(2)}}}{\partial n}\right)_S = -2H\sqrt{g_{(2)}}$$

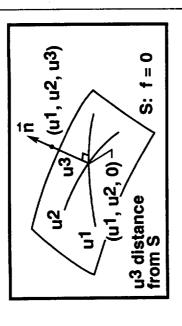
Here H is the local mean curvature of the surface S

60 of 111, September 1996

61 of 111, September 1996

Some Results From Differential Geometry (Cont'd)

• Let us now have a vector field \vec{Q} in the vicinity of surface S: f = 0. We want to write $\nabla \cdot \vec{Q}$ in a new way. First parametrize the 3D space in the vicinity of S as shown. Then, let Q^{l} be the contravariant components of \overline{Q} . We have



$$\nabla \cdot \vec{Q} = \frac{1}{\sqrt{g_{(3)}}} \frac{\partial}{\partial u^i} \left[\sqrt{g_{(3)}} Q^i \right]$$
. Now using the result of previous page that

$$g_{(3)} = g'_{(2)}(u^1, u^2, u^3)$$
, we have, using $\alpha = 1, 2$

$$(\nabla \cdot \vec{Q})_{S} = \left[\frac{1}{\sqrt{g_{(2)}'}} \frac{\partial}{\partial u^{\alpha}} \left[\sqrt{g_{(2)}'} \mathcal{Q}^{\alpha} \right] + \frac{\partial Q^{3}}{\partial u^{3}} + \frac{Q^{3}}{\sqrt{g_{(2)}'}} \frac{\partial \sqrt{g_{(2)}'}}{\partial u^{3}} \right]$$

Since
$$Q^3 = Q_n$$
:

Since
$$Q^3 = Q_n$$
: $(\nabla \cdot \vec{Q})_S = \nabla_2 \cdot \vec{Q}_T + \frac{\partial Q_n}{\partial n} - 2HQ_n$

A very useful result

 $\vec{Q}_T = \vec{Q} - \vec{Q}_n$ surface component of \vec{Q} on S.

 $\nabla_2 \cdot \vec{Q}_T$ is the surface divergence of $\vec{Q}_T = Q^1 k_1 + Q^2 k_2$:

 $\alpha = 1, 2$

$$\nabla_2 \cdot \vec{Q}_T = \frac{1}{\sqrt{g_{(2)}}} \frac{\partial}{\partial u^{\alpha}} [\sqrt{g_{(2)}} Q^{\alpha}]$$

Example: $\nabla \cdot [p\hbar\delta(f)] = \frac{\partial}{\partial n} [p\delta(f)] - 2H_f \delta(f) = p\delta'(f) - 2H_f \delta(f)$

curvature of f = 0. Note that $\partial p / \partial n = 0$. This identity is used in deriving the where p is the restriction of p to f = 0 (explained later), and H_f is the mean supersonic Kirchhoff formula. 52 of 111, September 1996

Fluid Mechanics and Acoustics Division F. Farassat, Aeroacoustics Branch NASA Langley Research Center Hampton, Virginia

F. Farassat, Aeroacoustics Branch Fluid Mechanics and Acoustics Division

NASA Langley Research Center Hampton, Virginia

Integration of Delta Functions and Solution of Wave Equation

The Integration of $\delta(f)$ and $\delta'(f)$

We assume $f(\hat{x})$ is defined such that $|\nabla f| = 1$ on the surface f = 0. This can always be done. This means $df = dn = du^3$

• Parametrize the space in vicinity of surface f = 0 by variables (u^1, u^2, u^3) as shown. Then (u1, u2, u3)

f = 0

(u¹, u², 0)

u³ distance from f = 0

$$I_{1} = \int \Phi(x) \delta(f) dx$$

$$dx = \sqrt{g_{(3)}} du^{1} du^{2} du^{3}$$

$$= \sqrt{g_{(2)}'(u^{1}, u^{2}, u^{3})} du^{1} du^{2} du^{3}$$

$$I_{1} = \int \Phi(x) \delta(u^{3}) \sqrt{g_{(2)}'} du^{1} du^{2} du^{3} = \int [\Phi(x)]_{u^{3}} = 0 \sqrt{g_{(2)}} du^{1} du^{2}$$

$$I_{1} = \int \Phi(x) \delta(f) dx = \int \Phi(x) ds$$

$$I_1 = \int \phi(x) \delta(f) dx = \int_{f=0}^{f} \phi(x) ds$$

64 of 111, September 1996

Fluid Mechanics and Acoustics Division F. Farassat, Aeroacoustics Branch NASA Langley Research Center Hampton, Virginia

Fluid Mechanics and Acoustics Division F. Farassat, Aeroacoustics Branch

NASA Langley Research Center Hampton, Virginia

The Integration of $\delta(f)$ and $\delta'(f)$ (Cont'd)

$$= -\int \frac{\partial}{\partial u^3} [\phi(\vec{x}) \sqrt{g'_{(2)}}]_{u^3} = 0 du^1 du^2$$

$$= \int \left[-\frac{\partial \phi}{\partial u^3} + 2H_f \phi \right] \sqrt{g_{(2)}} du^1 du^2$$

where we used $(\partial \sqrt{g_{(2)}}/\partial u_3)_{u^3=0} = -2H_f\sqrt{g_{(2)}}$, H_f local mean

curvature on f = 0.

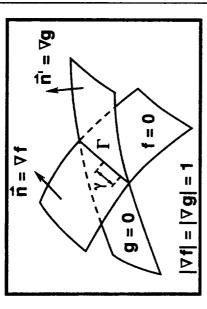
$$I_2 = \int \Phi(\hat{x}) \delta'(f) d\hat{x} = \int_{f=0} \left[-\frac{\partial \Phi}{\partial n} + 2H_f \Phi \right] ds$$

66 of 111, September 1996

Integration of Product of Delta Functions

Let f(x) = 0 and g(x) = 0 be two intersecting surfaces in 3D. We want to integrate

$$I = \int \! \phi(\hat{x}) \delta(f) \delta(g) d\hat{x}$$



Let the two surfaces intersect along the curve Γ . On local plane normal to Γ , parametrize space by $u^1 = f$, $u^2 = g$, and $u^3 = \gamma$, where γ is the distance along Γ . Extend u^1 and u^2 to the space in the vicinity of the plane along local normal to the plane.

Integration of Product of Delta Functions (Cont'd)

Then

$$d\hat{x} = \frac{du^1 du^2 du^3}{\sin \theta}$$

$$\sin\theta = |\vec{n} \times \vec{n}'|$$

$$I = \int \frac{\phi(\hat{x})}{\sin \theta} \, \delta(u^1) \delta(u^2) du^1 du^2 du^3 = \int_{f=g=0}^{f=g=0} \frac{\phi(\hat{x})}{\sin \theta} du^3$$

$$\int_{0}^{\infty} \frac{\phi(\hat{x})}{\sin \theta} \, d\gamma$$

$$\int_{0}^{\infty} \frac{\phi(\hat{x})}{\sin \theta} \, d\gamma$$

$$\int_{0}^{\infty} \frac{f |\nabla f|}{|\nabla f|} \, d\gamma$$

$$= 0$$

П

11

00

Also if
$$|\nabla f| \neq 1$$
 or $|\nabla g| \neq 1$

$$I = \int_{f=0}^{\phi(\mathcal{R})} \frac{\phi(\mathcal{R})}{|\nabla f| |\nabla g| \sin \theta} d\gamma$$

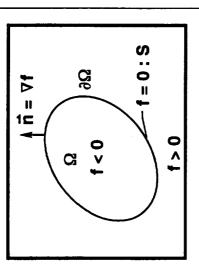
$$g = 0$$

Illustration of Manipulation of Generalized Functions

Let \vec{Q} be a vector field which is zero outside Ω and nonzero inside Ω .

$$\Delta \vec{Q} = \vec{Q}(f = 0+) - \vec{Q}(f = 0-) = -\vec{Q}|_{s}$$

$$\overline{\nabla} \cdot \vec{Q} = \nabla \cdot \vec{Q} + \Delta \vec{Q} \cdot \vec{n} \delta(f) = \nabla \cdot \vec{Q} - Q_n \delta(f)$$



Now integrate $\nabla \cdot \vec{Q}$ over the entire 3D space. $\int \nabla \cdot \vec{Q} d\vec{x} = 0$ since

$$\int \frac{\bar{\partial}Q_1}{\partial x_1} dx_1 dx_2 dx_3 = \int (Q_1|_{x_1 = \infty} - Q_1|_{x_1 = -\infty}) dx_2 dx_3 = 0$$

Similarly for $\partial Q_2/\partial x_2$ and $\partial Q_3/\partial x_3$. Now, we have

$$\int \overline{\nabla} \cdot \vec{Q} d\vec{x} = \int [\nabla \cdot \vec{Q} - Q_n \delta(f)] d\vec{x} = \int_{\Omega} \nabla \cdot \vec{Q} d\vec{x} - \int_{\partial \Omega} Q_n dS = 0$$

68 of 111, September 1996

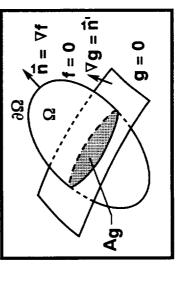
Illustration of Manipulation of Generalized Functions (Cont'd)

This is the divergence theorem. This result is valid if \vec{Q} is discontinuous across a surface g = 0 inside Ω .

$$\int \overline{\nabla} \cdot \vec{Q} d\vec{x} = \int [\nabla \cdot \vec{Q} + \Delta \vec{Q} \cdot \vec{n}' \delta(g)] d\vec{x}$$

$$= \int_{\Omega} \nabla \cdot \vec{Q} d\hat{x} + \int_{Q} \Delta Q_{n'} dS = \int_{\partial \Omega} Q_{n} dS$$

$$\int_{\Omega} \nabla \cdot \vec{Q} d\vec{x} = \int_{\partial \Omega} Q_n dS - \int_{A} \Delta Q_{n'} dS$$



$$\Delta Q_{n'} = \hbar' \cdot \left[\vec{Q}(g = 0+) - \vec{Q}(g = 0-) \right]$$

69 of 111, September 1996

Illustration of Manipulation of Generalized Functions (Cont'd)

In deriving conservation laws in differential form from finite volumes involving surface integrals into volume integrals, one should use generalized derivative. discontinuous functions, whenever the divergence theorem is used to convert Such conservation laws have the jump conditions incorporated in them.

Example: Shock Jump Conditions: Let the shock surface be given by

$$f(\hat{x},t) = 0, \nabla f = \hat{n}, \Rightarrow \frac{\partial f}{\partial t} = -\nu_n$$
 local shock normal speed,

mass continuity eq.:
$$\frac{\overline{\partial}\rho}{\partial t} + \frac{\overline{\partial}}{\partial x_i}(\rho u_i) = 0$$

$$\frac{\bar{\partial} \rho}{\partial t} + \frac{\bar{\partial}}{\partial x_i} (\rho u_i) = \frac{\partial \rho}{\partial t} + \frac{\partial}{\partial x_i} (\rho u_i) + \Delta \rho \frac{\partial f}{\partial t} \delta(f) + \Delta (\rho u_i) \frac{\partial f}{\partial x_i} \delta(f)$$

$$\therefore \left[\Delta [\rho(u_n - v_n)] = 0 \right]$$

Similarly for momentum and energy equations.

 $[-\nu_n \Delta \rho + \Delta(\rho u_n)]\delta(f) = 0$

70 of 111, September 1996

Things to Know About Green's Function of Wave Equation

The Green's function of the wave equation in the unbounded space is

$$G(\delta, \tau; \hat{x}, t) = \begin{cases} \frac{\delta(g)}{4\pi r} \\ 0 \end{cases}$$

Observer
$$\frac{\hat{r}}{\hat{r}} \qquad \hat{r} = \hat{x} - \hat{y}$$
Source
$$\hat{r} = \hat{r}/r \quad \text{Radiation}$$
direction

- $g = \tau t + \frac{r}{c} \text{ outgoing wave}$
- (\emptyset, τ) source space-time variables
- (\hat{x}, t) observer space-time variables

F. Farassat, Aeroacoustics Branch Fluid Mechanics and Acoustics Division

NASA Langley Research Center Hampton, Virginia

Things to Know About Green's Function of Wave Equation

Fourier transform of $\Box_{(\flat,\lambda)}^2 G = \delta(\flat)\delta(\lambda)$ to get a simple problem involving transform of the Green's function of the O.D.E. gives Green's function of the • There are many methods to derive $G(\hat{y}, \tau; \hat{x}, t)$ rigorously. It is easy to show that G depends on $\lambda - \gamma$ and $t - \tau$. Using $\lambda - \gamma = \gamma$, $\lambda = t - \tau$, take spatial finding the Green's function of an O.D.E. in λ . The inverse spatial Fourier wave equation for both the outgoing and incoming waves.

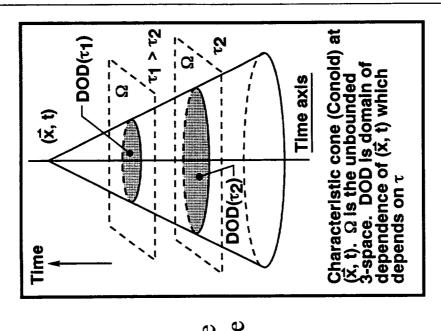
$$\hat{r} = \hat{x} - \hat{y}, \quad r = |\hat{x} - \hat{y}|, \quad \hat{\hat{r}} = \frac{\hat{r}}{r}, \quad \frac{\partial r}{\partial x_i} = \hat{r}_i, \quad \frac{\partial r}{\partial y_i} = -\hat{r}_i$$

Useful things to remember

Things to Know About Green's Function of Wave Equation

that we have drawn the 3D space Ω as a plane in the at (\hat{x}, t) . This gives us the picture on the right. Note figure. Therefore, this figure is a 3D illustration of g = 0 is also the *characteristic conoid* with vertex differential equation with constant coefficients, equation with vertex at (\hat{x}, t) . Since \Box^{2} is a The surface g = 0 is $r = |\hat{x} - \hat{y}| = c(t - \tau)$. The support of $\delta(g)$ is on the surface g = 0. This is the characteristic cone of the wave what happens in 4D (3D space + time).

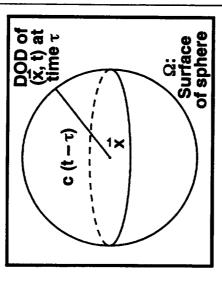
• Note: g = 0 is a cone because if the 4-vector $\vec{A} = (\hat{x} - \hat{y}, t - \tau)$ lies on $g = 0 \Rightarrow \alpha \vec{A} = [\alpha(\hat{x} - \hat{y}), \alpha(t - \tau)]$ also lies on g = 0. This is the property of a cone.



Things to Know About Green's Function of Wave Equation

• Visualization of domain of dependence of (x, t) in four dimensions.

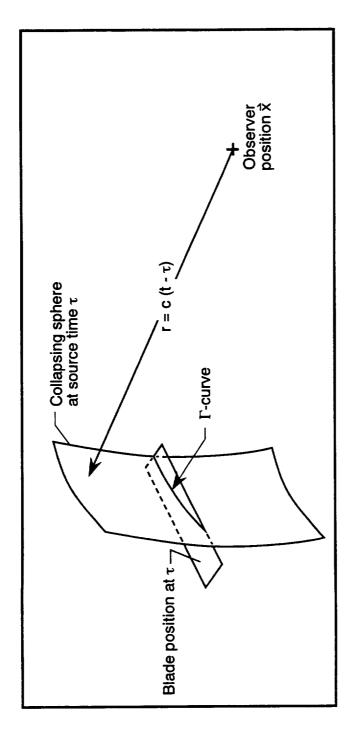
Fix (\hat{x}, t) and $\tau \Rightarrow r = c(t - \tau)$ is a sphere with center at \hat{x} and radius $c(t - \tau)$. Any source on this sphere at time τ , contributes to \hat{x} at time t. As τ increases, the radius shrinks, hence we have a *collapsing sphere*. Radius becomes zero at $\tau = t$.



F. Farassat, Aeroacoustics Branch Fluid Mechanics and Acoustics Division NASA Langley Research Center Hampton, Virginia

The Collapsing Sphere Concept

Equation of collapsing sphere: $r = c(t - \tau)$, (\hat{x}, t) fixed



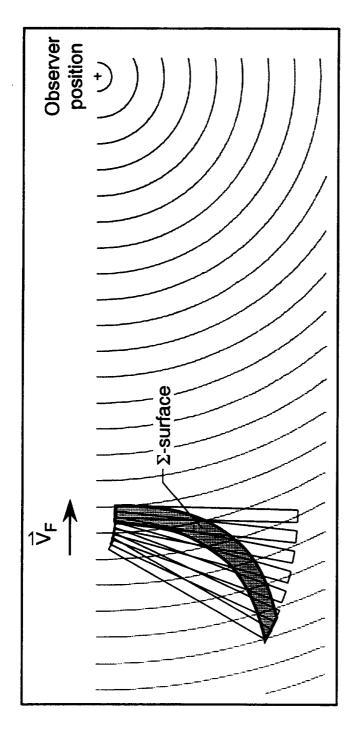
The Σ -surface is the locus of Γ -curves in space. If the blade surface is described by $f(\hat{y}, \tau) = 0$, the equation of the Σ -surface is:

$$F(\hat{\mathbf{y}}; \hat{\mathbf{x}}, t) = [f(\hat{\mathbf{y}}, \tau)]_{\text{ret}} = f(\hat{\mathbf{y}}, t - r/c) = 0, (\hat{\mathbf{x}}, t) \text{ fixed}$$

F. Farassat, Aeroacoustics Branch

75 of 111, September 1996

Construction of Σ -Surface for a Helicopter Rotor Blade



rotational Mach number 0.67 and forward Mach number 0.15. The observer is in The observer time is $t = \tau + r/c$ where r is the radius of the collapsing sphere at τ . the rotor plane. The circles are the intersection of the collapsing sphere with the In this construction, we have taken a rotor blade of zero thickness rotating with plane containing the rotor. The circles are drawn at equal source time intervals. Note that t is fixed for the above Σ -surface. 76 of 111, September 1996

Use of Green's Functions for Discontinuous Solutions

Green's function can be used to find discontinuous solutions if the derivatives in the differential equation are treated as generalized derivatives. This adds to usefulness of Green's function.

Example: Green's Identity for Laplace Equation

Let
$$\tilde{\phi}(\hat{x}) = \begin{cases} \phi(\hat{x}) & \hat{x} \in \Omega \\ 0 & \hat{x} \notin \Omega \end{cases} \Rightarrow \nabla^2 \tilde{\phi} = 0$$
 everywhere.

$$\nabla \tilde{\phi} = \nabla \tilde{\phi} + \Delta \tilde{\phi} \hbar \delta(f) = \nabla \tilde{\phi} - \phi \hbar \delta(f)$$

$$\nabla^2 \tilde{\phi} = \nabla^2 \tilde{\phi} - \nabla \phi \cdot \hbar \delta(f) - \nabla \cdot [\phi \hbar \delta(f)]$$

 $= -\frac{\partial \Phi}{\partial n} \delta(f) - \nabla \cdot [\Phi \hbar \delta(f)]$

$$\begin{array}{ccc}
\theta & \vec{n} = \nabla f \\
\vec{v} & \vec{v} \\
\nabla 2 \phi = 0 & f = 0 \\
\Omega : f < 0 & f = 0
\end{array}$$

Interior Problem

Use of Green's Functions for Discontinuous Solutions (Cont'd)

Since this equation is valid in the unbounded space, we can use the Green's function $-\frac{1}{4\pi r}$ to get the Green's identity

$$4\pi\tilde{\phi}(\hat{x}) = \int \frac{1}{r} \frac{\partial \phi}{\partial n} \delta(f) d\hat{y} + \nabla_{\hat{x}} \cdot \int \frac{\phi \hat{n}}{r} \delta(f) d\hat{y}$$

$$= \int_{f=0}^{\frac{1}{r}} \frac{\partial \phi}{\partial n} dS + \nabla_{\chi} \cdot \int_{f=0}^{\frac{\phi h}{r}} dS = \int_{f=0}^{\frac{\phi}{r}} \frac{\partial_n}{r} dS - \int_{f=0}^{\frac{\phi \cos \theta}{r^2}} dS$$

This method tells us that when $\lambda \xi \Omega$, $\phi = 0$ which is not obvious from the classical derivation. The exterior problem is similar. Note: $r = |x - \hat{y}|$ is the only term in the integrands of the above integrals which is a function of x. We assume that x is not located on S and S is piecewise smooth. The justification for the exchange of the divergence and integral operators follows from classical analysis. 78 of 111, September 1996

F. Farassat, Aeroacoustics Branch Fluid Mechanics and Acoustics Division

NASA Langley Research Center

Hampton, Virginia

The Two Forms of the Solution of Wave Equation (Volume Sources)

We want to find the solution of $\Box^2 \phi = Q(\hat{x}, t)$

$$4\pi\phi(\hat{x},t) = \int_{T}^{1} Q(\hat{y},\tau)\delta(g)d\hat{y}d\tau$$

All volume integrals are over unbounded 3 space and all time integrals are over $(-\infty, t)$.

i) Let
$$\tau \to g \Rightarrow \frac{\partial g}{\partial \tau} = 1$$
 and $4\pi\phi(\hat{x}, t) = \int \frac{1}{r} Q(\hat{y}, g + t - \frac{r}{c}) \delta(g) dg d\hat{y}$

Integrate with respect to g to get

$$4\pi\phi(\hat{x},t) = \int \frac{1}{r} Q(\hat{y},t-\frac{r}{c}) d\hat{y} = \int \frac{|Q|_{\rm ret}}{r} d\hat{y}$$

Retarded Time Solution

The Two Forms of the Solution of Wave Equation (Volume Sources) (Cont'd)

ii) Let
$$y_3 \to g \Rightarrow \frac{\partial g}{\partial y_3} = -\frac{1}{c}\hat{r}_3$$

$$4\pi\phi(\hat{x},t) = \int \frac{cQ(\hat{y},\tau)}{r} \delta(g) \ dg \frac{dy_1 dy_2}{|\hat{r}_3|} \ d\tau$$

Since in the inner integrals (\hat{x}, t) and τ are fixed, then $\frac{dy_1dy_2}{|\hat{r}_3|} = d\Omega$ element of

surface area of sphere $r = c(t - \tau)$. Integrate with respect to g to get:

$$4\pi\phi(\hat{x},t) = \int_{-\infty}^{t} \frac{d\tau}{t-\tau} \int_{r=c(t-\tau)} Q(\hat{y},\tau) \ d\Omega$$

Collapsing Sphere Solution

80 of 111, September 1996

F. Farassat, Aeroacoustics Branch Fluid Mechanics and Acoustics Division

NASA Langley Research Center Hampton, Virginia

Derivation of the Stationary, Subsonic Supersonic Kirchhoff Formulas and

The Governing Wave Equation for Deriving Kirchhoff Formulas

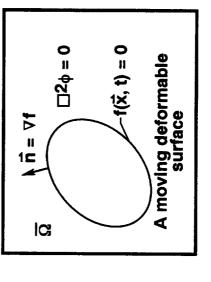
We consider the exterior problem here.

 $\overline{\Omega}$: The exterior unbounded space

Let
$$\tilde{\phi}(\hat{x},t) = \begin{cases} \phi(\hat{x},t) & \hat{x} \in \overline{\Omega} \\ 0 & \hat{x} \notin \overline{\Omega} \end{cases} \Rightarrow \Box^2 \tilde{\phi} = 0$$
 everywhere

$$\frac{\bar{\partial}\tilde{\phi}}{\partial t} = \frac{\partial\tilde{\phi}}{\partial t} + \phi \frac{\partial f}{\partial t} \delta(f) = \frac{\partial\tilde{\phi}}{\partial t} - \nu_n \phi \delta(f)$$

where $v_n = -\frac{\partial f}{\partial t}$ is the local normal velocity on f = 0



82 of 111, September 1996

The Governing Wave Equation for Deriving Kirchhoff Formulas (Cont'd)

Next take the second time derivative of $\tilde{\phi}$:

$$\frac{\bar{\partial}^2\tilde{\phi}}{\partial t^2} = \frac{\partial^2\tilde{\phi}}{\partial t^2} + \frac{\partial \phi}{\partial t} \frac{\partial f}{\partial t} \delta(f) - \frac{\partial}{\partial t} \left[\nu_n \phi \delta(f) \right] = \frac{\partial^2\tilde{\phi}}{\partial t^2} - \nu_n \phi_t \delta(f) - \frac{\partial}{\partial t} \left[\nu_n \phi \delta(f) \right]$$

Similarly for the space derivatives we have:

$$\overline{\nabla}\tilde{\phi} = \nabla\tilde{\phi} + \phi n \delta(f), \qquad \overline{\nabla}^2\tilde{\phi} = \nabla^2\tilde{\phi} + \phi_n \delta(f) + \nabla \cdot \left[\phi n \delta(f)\right]$$

The above results give:

$$\bar{\Box}^2 \tilde{\phi} = \frac{1}{c^2} \frac{\bar{\partial}^2 \tilde{\phi}}{\partial t^2} - \bar{\nabla}^2 \tilde{\phi} = \Box^2 \tilde{\phi} - \left(\frac{v_n \phi_t}{c^2} + \phi_n\right) \delta(f)$$
$$-\frac{1}{c^2} \frac{\partial}{\partial t} [v_n \phi \delta(f)] - \nabla \cdot [\phi \tilde{n} \delta(f)]$$

F. Farassat, Aeroacoustics Branch Fluid Mechanics and Acoustics Division

NASA Langley Research Center

Hampton, Virginia

The Governing Wave Equation for Deriving Kirchhoff Formulas (Cont'd)

Since $\Box^2 \tilde{\phi} = 0$, and using $M_n = v_n/c$, we get

$$\bar{\Box}^2 \tilde{\phi} = - \left(\phi_n + \frac{1}{c} M_n \phi_t \right) \delta(f) - \frac{1}{c} \; \frac{\partial}{\partial t} [M_n \phi \; \delta(f)] - \nabla \cdot \left[\phi \; \hbar \; \delta(f) \right]$$

We now solve this wave equation for stationary, subsonic and supersonic surfaces.

Derivation of the Classical Kirchhoff Formula

The Kirchhoff surface f(x) is now stationary so that $M_n = 0$. The governing

wave equation is

$$\bar{\Box}^2 \bar{\phi} = -\phi_n \delta(f) - \nabla \cdot [\phi n \delta(f)]$$

$$4\pi\tilde{\phi}(\hat{x},t) = -\int \frac{\phi^n}{r} \delta(f)\delta(g)d\hat{y}d\tau - \nabla_{\hat{x}} \cdot \int \frac{\phi\hat{n}}{r} \delta(f)\delta(g)d\hat{y}d\tau$$

where ϕ_n and ϕ in the integrands are functions of (\emptyset, τ) . Now let $\tau \to g$, $\frac{\partial g}{\partial \tau} = 1$, and integrate with respect to g, to get

$$4\pi\tilde{\phi}(\hat{x},t) = -\int \frac{\phi_n(\hat{y},t-r/c)}{r} \delta(f)d\hat{y} - \nabla_{\hat{x}} \cdot \int \frac{\phi(\hat{y},t-r/c)\hat{n}}{r} \delta(f)d\hat{y}$$

We have dealt with these integrals before. The integration of $\delta(f)$ gives

$$4\pi\tilde{\phi}(\hat{x},t) = -\int_{f=0}^{1} \frac{1}{r} \phi_{n}(\hat{y},t-r/c) \, dS - \nabla_{\hat{x}} \cdot \int_{f=0}^{n} \frac{\hat{n}}{r} \phi(\hat{y},t-r/c) \, dS$$

85 of 111, September 1996

Derivation of the Classical Kirchhoff Formula (Cont'd)

Taking the divergence operator in and using subscript ret for retarded time, we get the classical Kirchhoff formula

$$4\pi\tilde{\phi}(\hat{x},t) = \int_{f=0}^{\left[c^{-1}\dot{\phi}\cos\theta - \phi_n\right]_{\text{ret}}} dS + \int_{f=0}^{\cos\theta} \left[\phi\right]_{\text{ret}} dS$$

In this equation $\cos\theta = \vec{n} \cdot \vec{\hat{r}}$. Again, our method tells that $\phi(\vec{x}, t) = 0$ in the interior of f = 0 which is not obvious from classical derivation.

vugraph. We assume λ is not on S and S is piecewise smooth. The justification for **Note:** Only r is a function of λ in the integrands of the integrals in previous bringing the divergence operator inside the integral follows from classical analysis. 86 of 111, September 1996

Derivation of the Subsonic Kirchhoff Formula

We now assume a deformable surface moving at subsonic speed.

Governing equation:

$$\bar{\Box}^2\tilde{\phi} = -(\phi_n + c^{-1}M_n\phi_t)\delta(f) - \frac{1}{c} \frac{\partial}{\partial t}[M_n\phi\delta(f)] - \nabla \cdot [\phi\hbar\delta(f)]$$

$$4\pi\tilde{\phi}(\hat{x},t) = -\int \frac{1}{r} (\phi_n + c^{-1}M_n\phi_\tau)\delta(f)\delta(g)d\hat{y}d\tau$$

$$-\frac{1}{c}\frac{\partial}{\partial t}\int \frac{1}{r}M_n \phi \delta(f)\delta(g)d\mathcal{Y}d\tau$$

$$-\nabla_{\hat{\chi}} \cdot \int \frac{1}{r} \phi_n \delta(f) \delta(g) d\hat{y} d\tau$$

Note that in the above equation $\phi_{\tau} = \frac{\partial \phi(\hat{y}, \tau)}{2\tau}$

Derivation of the Subsonic Kirchhoff Formula (Cont'd)

In the last integral, take divergence operator in. It only must operate on $\frac{\delta(g)}{}$

which depends on λ . Now use the following result to write the last integral as two integrals:

$$\left|\nabla_{\hat{x}} \left[\frac{\delta(g)}{r} \right] = -\frac{1}{c} \frac{\partial}{\partial t} \left[\frac{\mathring{r}\delta(g)}{r} \right] - \frac{\mathring{r}\delta(g)}{r^2} \right|, \qquad \mathring{\hat{r}} = \frac{1}{c}$$

$$\nabla_{\hat{x}} \cdot \int \frac{1}{r} \phi h \delta(f) \delta(g) d\hat{y} d\tau = \int \phi \delta(f) \hat{n} \cdot \nabla_{\hat{x}} \left[\frac{\delta(g)}{r} \right] d\hat{y} d\tau$$
$$= -\frac{1}{c} \frac{\partial}{\partial t} \int \frac{1}{r} \phi \cos \theta \delta(f) \delta(g) d\hat{y} d\tau$$
$$- \int \frac{1}{r^2} \phi \cos \theta \delta(f) \delta(g) d\hat{y} d\tau$$

Substitute in equation for ϕ above. We have used the rule for the exchange of limit processes for generalized functions here. 88 of 111, September 1996

F. Farassat, Aeroacoustics Branch Fluid Mechanics and Acoustics Division

NASA Langley Research Center Hampton, Virginia

Derivation of the Subsonic Kirchhoff Formula (Cont'd)

$$4\pi\tilde{\phi}(\hat{x},t) = -\int \frac{1}{r} (\phi_n + c^{-1} M_n \phi_{\tau}) \delta(f) \delta(g) d\hat{y} d\tau$$

$$+ \int \frac{1}{r^2} \phi \cos \theta \delta(f) \delta(g) d\dot{y} d\tau$$

$$+\frac{1}{c}\frac{\partial}{\partial t}\int_{T}^{1}(\cos\theta-M_{n})\phi\delta(f)\delta(g)d\phi d\tau$$

We have two kinds of integrals in the above equation

$$I_1 = \int Q_1(\dot{\mathbf{y}}, \tau) \delta(f) \delta(g) d\dot{\mathbf{y}} d\tau$$

$$I_2 = \frac{1}{c} \frac{\partial}{\partial t} \int Q_2(\dot{y}, \tau) \delta(f) \delta(g) d\dot{y} d\tau$$

Derivation of the Subsonic Kirchhoff Formula (Cont'd)

But $g_{(2)}$, the det. of coef. of 1st fund. form is a function of time τ . Parametrize the space near f = 0 by taking $u^3 = f$ and extend (u^1, u^2) along local normal domain D(S). We assume D(S) is time independent. This is always possible. to f = 0. Now we have $d\phi = \sqrt{g_{(2)}} du^1 du^2 du^3$ (strictly speaking, we should • Let us parametrize S: $f(\delta, \tau) = 0$ by surface coordinates (u^1, u^2) with use $g'_{(2)}$ but it makes no difference here).

 $I_1 = \int Q_1(u^1, u^2, u^3, \tau) \delta(u^3) \delta(g) \sqrt{g_{(2)}} du^1 du^2 du^3 d\tau$ $= \int_{-\infty}^t \int_{D(S)} Q_1(u^1, u^2, 0, \tau) \delta(g) \sqrt{g_{(2)}} du^1 du^2 d\tau$ We use $Q_1(u^1, u^2, u^3, \tau)$ for $Q_1[\emptyset(u^1, u^2, u^3, \tau), \tau]$ in I_1

90 of 111, September 199

F. Farassat, Aeroacoustics Branch Fluid Mechanics and Acoustics Division

NASA Langley Research Center Hampton, Virginia

Derivation of the Subsonic Kirchhoff Formula (Cont'd)

Now let $\tau \to g$, $\frac{\partial g}{\partial \tau} = 1 - M_r$ because $g = \tau - t + |\vec{x} - \vec{y}(u^1, u^2, 0, \tau)|/c$,

$$\vec{M} = \frac{\partial \hat{y}(u^1, u^2, 0, \tau)}{\partial \tau}, \quad M_r = \vec{M} \cdot \hat{r} \Rightarrow$$

$$I_1 = \int_{D(S)} \left[\frac{Q_1 \sqrt{g(2)}}{1 - M_r} \right]_{\tau^*} du^1 du^2$$

Here τ^* is the *emission time* of point (u^1, u^2) on f = 0 for a fixed (k, t).

The emission time τ^* is the solution of:

$$\tau^* - t + |x - y(u^1, u^2, 0, \tau^*)|/c = 0$$

F. Farassat, Aeroacoustics Branch Fluid Mechanics and Acoustics Division

NASA Langley Research Center Hampton, Virginia

Derivation of the Subsonic Kirchhoff Formula (Cont'd)

Similar procedure for I₂ gives

$$I_2 = \frac{1}{c} \int_{D(S)} \frac{\partial}{\partial t} \left(\frac{Q_2 \sqrt{g(2)}}{1 - M_r} \right)_{\tau^*} du^1 du^2$$

$$I_2 = \frac{1}{c} \int_{D(S)} \left[\frac{1}{1 - M_r} \frac{\partial}{\partial \tau} \left(\frac{Q_2 \sqrt{8(2)}}{1 - M_r} \right) \right]_{\tau^*} du^1 du^2$$

We note that $\tau^* = \tau^*(u^1, u^2; \hat{x}, t)$ so that $\frac{\partial}{\partial t}\Big|_{\hat{x}} = \frac{\partial \tau^*}{\partial t} \frac{\partial}{\partial \tau^*}$. From the equation

for emission time $\frac{\partial \tau}{\partial z}$

 $\frac{\partial \tau^*}{\partial t} = \frac{1}{1 - M_r}$

Derivation of the Subsonic Kirchhoff Formula (Cont'd)

From the results for I_1 and I_2 , we get

$$4\pi\tilde{\phi}(\hat{x},t) = -\int_{D(S)} \left[\frac{(\phi_n + c^{-1}M_n\phi_\tau)\sqrt{g(2)}}{r(1-M_r)} \right]_{\tau^*} du^1 du^2$$

$$+\int_{D(S)} \left[\frac{\phi\sqrt{g(2)}\cos\theta}{r^2(1-M_r)} \right]_{\tau^*} du^1 du^2$$

$$+\frac{1}{c} \int_{D(S)} \left[\frac{1}{1-M_r} \frac{\partial}{\partial \tau} \left(\frac{(\cos\theta - M_n)\phi\sqrt{g(2)}}{r(1-M_r)} \right) \right]_{\tau^*} du^1 du^2$$

Derivation of the Subsonic Kirchhoff Formula (Cont'd)

This result was originally derived by W. R. Morgans (Phil. Mag., vol. 9, 1930, (JSV, vol. 123(3), 1988, 451-460). These authors have given a useful formula 141–161). It was rederived by Farassat and Myers using the above method for applications in the following form

$$4\pi\tilde{\phi}(\hat{x},t) = \int_{D(S)} \left[\frac{E_1\sqrt{g_{(2)}}}{r(1-M_r)} \right]_{\tau^*} du^1 du^2 + \int_{D(S)} \left[\frac{\phi E_2\sqrt{g_{(2)}}}{r^2(1-M_r)} \right]_{\tau^*} du^1 du^2$$

where E_1 and E_2 are long expressions given in the above reference. This formula was verified by using analytic input for rigid surfaces.

inherently less efficient on a computer. We prefer to use the above formula for denominator for supersonic surfaces. This makes the above result unsuitable for a supersonic surface. However, the supersonic Kirchhoff formula is • Note: The above Kirchhoff formula has a Doppler singularity in the any panel on the Kirchhoff surface without the Doppler singularity. 94 of 111, September 199

A Simple Trick in Preparation for Supersonic Kirchhoff Formula

supersonic Kirchhoff formula, we introduce the following trick. Note that in the To reduce algebraic manipulations and to obtain the simplest form of the governing wave equation for deriving Kirchhoff formula, we have terms

involving time and space derivatives: $\frac{\partial}{\partial t}[M_n\phi\delta(f)]$ and $\nabla \cdot [\phi\hbar\delta(f)]$. We need

to take these derivatives explicitly. We propose the following simplification of this process.

the support of the delta function, i.e., x = 0. Can restriction of $\phi(x)$ to the support than the left side. What is so special about $\phi(0)\delta(x)$? Here $\phi(x)$ is restricted to $\phi'(x)\delta(x) + \phi(x)\delta'(x) = \phi(0)\delta'(x)$. It is obvious that the right side is simpler of $\delta(f)$ in $\phi(x)\delta(f)$ reduce manipulations when we take derivatives of **Observation**: $\phi(x)\delta(x) = \phi(0)\delta(x)$ take derivatives of both sides $\phi(\hat{x})\delta(f)$? The answer is yes!

F. Farassat, Aeroacoustics Branch Fluid Mechanics and Acoustics Division

NASA Langley Research Center Hampton, Virginia

A Simple Trick in Preparation for Supersonic Kirchhoff Formula (Cont'd)

We use the notation $\phi(\hat{x})$ for restriction of $\phi(\hat{x})$ to the support of $\delta(f)$.

Using the local parametrization of space near f = 0 ((u^1 , u^2) on f = 0, $u^3 = \text{distance from } f = 0$), we have $\phi(x) = \phi(u^1, u^2, 0)$

Similarly $\phi(\hat{x}, t) = \phi(u^1, u^2, 0, t)$, note $u^i = u^i(\hat{x}, t)$ we have

$$\phi(\hat{x},t)\delta(f) = \phi(\hat{x},t)\delta(f)$$

involving derivatives of the product of a delta function and an ordinary function, See NASA TP-3428 for some more explanation. In manipulation of term always restrict the ordinary function to the support of the delta function.

A Simple Trick in Preparation for Supersonic Kirchhoff Formula (Cont'd)

$$\nabla[\phi(\hat{x},t)\delta(f)] = \nabla\phi\delta(f) + \phi\nabla f\delta'(f) \tag{A}$$

$$\nabla [\dot{\Phi}(\hat{x},t)\delta(f)] = \nabla_2 \dot{\Phi}\delta(f) + \dot{\Phi}\nabla f\delta'(f)$$
(B)

where $\nabla_2 \phi$ is the surface gradient of ϕ . As expected, the integration of the right side of (A) is algebraically somewhat more complicated than integration of the right side of (B).

• Note that
$$\left| \frac{\partial \Phi}{\partial x_i} = \frac{\partial \Phi}{\partial x_i} - n_i \frac{\partial \Phi}{\partial n} \right|$$
,

$$\frac{\partial \tilde{\Phi}}{\partial n} = 0 \quad ,$$

$$\frac{\partial \hat{\Phi}}{\partial t} = \frac{\partial \Phi}{\partial t} + \nu \frac{\partial \Phi}{n \partial n}$$

Note: Wave propagation literature use $\frac{\delta \phi}{\delta x_i}$ for $\frac{\partial \phi}{\partial x_i}$ and $\frac{\delta \phi}{\delta t}$ for

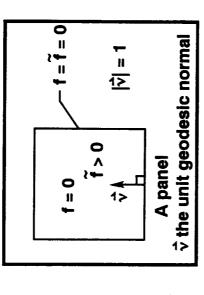
F. Farassat, Aeroacoustics Branch
Fluid Mechanics and Acoustics Division
NASA Langley Research Center

Hampton, Virginia

Derivation of the Supersonic Kirchhoff Formula

We are now interested to develop the supersonic Kirchhoff formula for a panel on the Kirchhoff surface. This is only because of practical consideration. On the surface $f(\hat{x}, t) = 0$, we define a panel by its edge

function by H(f), our governing differential equation $\nabla \tilde{f} = \dot{v}$ the local unit geodesic normal at the edge f = f = 0. The geodesic normal is tangent to the panel and normal to the edge. Denoting Heaviside for finding the Kirchhoff formula for the panel is curve f = 0 such that f > 0 on the panel and



 $\Box^2 \phi = -(\phi_n + c^{-1} M_n \phi_t) H(\tilde{f}) \delta(f) - \frac{1}{c} \frac{\partial}{\partial t} [M_n \phi H(\tilde{f}) \delta(f)]$ $-\nabla \cdot [\phi \hbar H(\tilde{f}) \delta(f)]$ 98 of 111, September 1996

Fluid Mechanics and Acoustics Division

NASA Langley Research Center

Hampton, Virginia

F. Farassat, Aeroacoustics Branch

Derivation of the Supersonic Kirchhoff Formula (Cont'd)

$$\frac{1}{c} \; \frac{\partial}{\partial t} \big[M_n \varphi H(\tilde{f}) \delta(f) \big] = \frac{1}{c} \; \frac{\partial}{\partial t} (\tilde{M}_n \tilde{\phi}) H(\tilde{f}) \delta(f) - M_n M_\nu \varphi \delta(\tilde{f}) \delta(f)$$

$$-\tilde{M}_{n}^{2}\Phi H(\tilde{f})\delta'(f)$$

where $M_{v} = \vec{M} \cdot \vec{v}$ is the local Mach number of the edge in the direction of \vec{v} . Using the divergence result derived earlier, we have

$$\nabla \cdot \left[\phi \hbar H(\tilde{f}) \delta(f) \right] = -2 H_f \phi H(\tilde{f}) \delta(f) + \phi H(\tilde{f}) \delta'(f)$$

where H_f is the local mean curvature of f = 0.

Fluid Mechanics and Acoustics Division F. Farassat, Aeroacoustics Branch

NASA Langley Research Center

Hampton, Virginia

Derivation of the Supersonic Kirchhoff Formula (Cont'd)

The governing equation for deriving the supersonic Kirchhoff formula for a panel is

$$\bar{\Box}^2 \tilde{\phi} = -\left[\phi_n + c^{-1} M_n \phi_t + c^{-1} (M_n \phi)_t - 2H_f \phi\right] H(\tilde{f}) \delta(f)$$

$$-(1 - M_n^2) \phi H(\tilde{f}) \delta'(f) + M_n M_v \phi \delta(\tilde{f}) \delta(f)$$

$$= q_1 H(\tilde{f}) \delta(f) + q_2 H(\tilde{f}) \delta'(f) + q_3 \delta(\tilde{f}) \delta(f)$$

We see that we have three kinds of sources which we will treat below.

• Note: The solution of wave equation with sources of the type in the above equation is given in detail in NASA Technical Paper 3428, May 1994, by

Derivation of the Supersonic Kirchhoff Formula (Cont'd)

Let $\tilde{\phi} = \phi_1 + \phi_2 + \phi_3$ where ϕ_i 's are solutions of wave equation with sources involving q_i (i = 1 - 3).

$$\bar{\Box}^2 \phi_1 = q_1 H(\tilde{f}) \delta(f), \quad \bar{\Box}^2 \phi_2 = \bar{q}_2 H(\tilde{f}) \delta'(f), \quad \bar{\Box}^2 \phi_3 = q_3 \delta(f) \delta(\tilde{f})$$

i) Solution of $|\Box^2 \phi_1 = q_1 H(\tilde{f}) \delta(f)|$ [Eq. (4.23b), NASA TP-3428]

$$4\pi\phi_1(\hat{x},t) = \int \frac{q_1(\hat{y},\tau)}{r} H(\tilde{f})\delta(f)\delta(g)d\hat{y}d\tau$$

Let $\tau \to g$, $\frac{\partial g}{\partial \tau} = 1$, integrate with respect to g

$$4\pi\phi_1(\hat{x},t) = \int \frac{\lfloor q_1 \rfloor_{\text{ret}}}{r} H(\tilde{F})\delta(F)d\hat{y}$$

Derivation of the Supersonic Kirchhoff Formula (Cont'd)

Here
$$F(\hat{y}; \hat{x}, t) = [f(\hat{y}, \tau)]_{\text{ret}} = f(\hat{y}, t - r/c)$$
 and $\tilde{F}(\hat{y}; \hat{x}, t) = [\tilde{f}(\hat{y}, \tau)]_{\text{ret}} = \tilde{f}(\hat{y}, t - r/c)$

We have treated integrals of this type before. We write the element of surface area of F = 0 by $d\Sigma$. The Σ -surface was explained earlier.

$$4\pi\phi_1(\hat{x},t) = \int_{\tilde{F}=0} \frac{[q_1]_{\text{ret}}}{r\Lambda} d\Sigma$$

$$|\Lambda^2 = |\nabla F|^2 = 1 + M_n^2 - 2M_n \cos\theta$$

$$\cos\theta = \vec{n} \cdot \hat{r}$$

Derivation of the Supersonic Kirchhoff Formula (Cont'd)

Solution of $\left| \Box^2 \phi_2 = \tilde{q}_2 H(\tilde{f}) \delta'(f) \right|$ [Eq. (4.23e), NASA TP-3428] (ii

 $4\pi\phi_2(\hat{x},t) = \int \frac{\dot{q}^2}{r} H(\tilde{f})\delta'(f)\delta(g)d\hat{y}d\tau$

Let $\tau \to g$, $\frac{\partial g}{\partial \tau} = 1$, integrate with respect to g

$$4\pi\phi_2(\hat{x},t) = \int \frac{\left[\bar{q}_2\right]_{\mathrm{ret}}}{r} H(\tilde{F})\delta'(F)d\hat{y}$$

The interpretation of integrals involving derivatives of delta functions was given before. Note that we get a line integral on $F = \tilde{F} = 0$ because

$$\frac{\partial}{\partial N} H(\tilde{F}) = \vec{N} \cdot \nabla \tilde{F} \, \delta(\tilde{F})$$

Fluid Mechanics and Acoustics Division F. Farassat, Aeroacoustics Branch NASA Langley Research Center Hampton, Virginia

Derivation of the Supersonic Kirchhoff Formula (Cont'd)

$$4\pi\phi_{2}(\hat{x},t) = \int_{\tilde{F}=0} \left\{ -\frac{1}{\Lambda} \frac{\partial}{\partial N} \frac{\left[\tilde{q}_{2}\right]_{\mathrm{ret}}}{r\Lambda} + \frac{2H_{F}\left[\tilde{q}_{2}\right]_{\mathrm{ret}}}{r\Lambda^{2}} \right\} d\Sigma$$

$$-\int_{\tilde{F}=0} \frac{\left[\tilde{q}_{2}\right]_{\mathrm{ret}} \cot \theta'}{r\Lambda^{2}} dL$$

$$\tilde{F}=0$$

$$\tilde{F}=0$$

$$\vec{\lambda} = \frac{\nabla F}{|\nabla F|} = \frac{\hbar - M_n \hat{r}}{\Lambda}, \quad \vec{\lambda} = \frac{\nabla \tilde{F}}{|\nabla \tilde{F}|} = \frac{\dot{\nabla} - M_\nu \hat{r}}{\Lambda},$$

$$\tilde{\Lambda}^2 = |\nabla \tilde{F}|^2 = 1 + M_\nu^2 - 2M_\nu \cos \tilde{\theta}, \quad \cos \tilde{\theta} = \dot{\nabla} \cdot \hat{r}$$

 $\cos \theta' = \vec{N} \cdot \vec{N}$, H_F mean curvature of Σ -surface Fluid Mechanics and Acoustics Division F. Farassat, Aeroacoustics Branch NASA Langley Research Center

Hampton, Virginia

Derivation of the Supersonic Kirchhoff Formula (Cont'd)

 $\Box^2 \phi_3 = q_3 \delta(\tilde{f}) \delta(f)$ [Eq. (4.23f), NASA TP-3428] iii) Solution of

$$4\pi\phi_3(\hat{x},t) = \int \frac{q_3}{r} \,\delta(\tilde{f})\delta(f)\delta(g)d\delta d\tau$$

$$= \int_{r}^{1} \left[q_3 \right]_{\text{ret}} \delta(\tilde{F}) \delta(F) d\hat{y}$$

The interpretation of this integral was given before.

$$4\pi\phi_3(\hat{x},t) = \int_{\tilde{F}=0}^{1} \frac{\frac{1}{r} \frac{[q_3]_{ret}}{\Lambda_0} dL}{\tilde{F}=0}$$

where $\Lambda_0 = |\nabla F \times \nabla \tilde{F}| = \Lambda \tilde{\Lambda} \sin \theta'$, $\cos \theta' = \vec{N} \cdot \vec{N}$

Fluid Mechanics and Acoustics Division F. Farassat, Aeroacoustics Branch NASA Langley Research Center Hampton, Virginia

F. Farassat, Aeroacoustics Branch Fluid Mechanics and Acoustics Division

NASA Langley Research Center

Hampton, Virginia

Derivation of the Supersonic Kirchhoff Formula (Cont'd)

Now putting the solutions for ϕ_1 , ϕ_2 , and ϕ_3 together in ϕ , we get the supersonic Kirchhoff formula

$$4\pi\tilde{\phi}(\hat{x},t) = \int_{\tilde{F}=0}^{1} \frac{1}{r\Lambda} \left[Q_{1} + \frac{2H_{F}}{\Lambda} Q_{2} + \frac{\vec{N} \cdot \nabla \Lambda}{\Lambda^{2}} Q_{2} - \frac{\vec{N} \cdot \nabla Q_{2}}{\Lambda} \right] d\Sigma$$

$$+ \int_{\tilde{F}=0}^{1} \frac{\vec{N} \cdot \nabla r}{r^{2} \Lambda^{2}} Q_{2} d\Sigma + \int_{\tilde{F}=0}^{1} \frac{1}{r\Lambda_{0}} \left[Q_{3} - \frac{\tilde{\Lambda} \cos \theta}{\Lambda} Q_{2} \right] dL$$

$$+ \int_{\tilde{F}=0}^{1} \frac{\vec{N} \cdot \nabla r}{r^{2} \Lambda^{2}} Q_{2} d\Sigma + \int_{\tilde{F}=0}^{1} \frac{1}{r\Lambda_{0}} \left[Q_{3} - \frac{\tilde{\Lambda} \cos \theta}{\Lambda} Q_{2} \right] dL$$

where $Q_i = [q_i]_{\text{ret}}, i = 1-3$

ASME Int. Mech. Eng. Congress and Expo., Nov. 6–11, 1994, Chicago, Illinois. CEAS/AIAA Aeroacoustics Conference, June 12-15, 1995, Munich, Germany. This equation was derived by Farassat and Myers in 1994. It was presented at It was also published with improved derivation as a paper at the First Joint

Fluid Mechanics and Acoustics Division

NASA Langley Research Center Hampton, Virginia

F. Farassat, Aeroacoustics Branch

The Mean Curvature H_F of Σ -Surface (f=0) Rigid

$$\begin{split} H_F &= -\frac{M_n}{r\Lambda} \left(1 - \frac{\sin^2\theta}{2\Lambda^2} \right) + \frac{(1-M_r)^2}{\Lambda^3} \, H_f + \frac{1-M_r}{\Lambda^3} (\hat{r}_t \cdot \dot{q} + \kappa_1 \tilde{\lambda}^1 \tilde{\gamma}^1 + \kappa_2 \tilde{\lambda}^2 \tilde{\gamma}^2) \\ &+ \frac{\sin^2\theta}{2\Lambda^3} \left(\frac{1}{c} \dot{M}_n + M^2 \kappa_\gamma \right) + \frac{1}{\Lambda^3} \left(\dot{\dot{q}} \cdot \dot{q} \right) (\hat{\lambda} \cdot \hat{r}_t) \end{split}$$

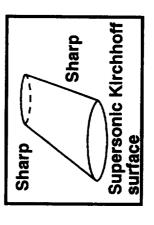
 $\hat{r}_t = \hat{r} - \hbar \cos \theta$, $\vec{M}_t = \vec{M} - M_n \hbar$ (\hat{r}_t and \vec{M}_t are projections of \hat{r} and \vec{M} on local tangent plane to f = 0), κ_1 and κ_2 local principal curvatures of f = 0, κ_γ $\Lambda = (1 + M_n^2 - 2M_n \cos \theta)^{1/2}, \quad \cos \theta = \vec{n} \cdot \vec{\hat{r}}, \quad \vec{\hat{r}} = \frac{\hat{x} - \hat{y}}{r}, \quad M = |\vec{M}|,$ local normal curvature of f = 0 along $\dot{\gamma}$, H_f local mean curvature of f = 0,

 $\dot{q} = \frac{1}{c} \dot{n} \times \dot{\omega}$, $\dot{\omega}$ angular velocity, $\dot{\gamma} = \dot{n} \times \dot{\hat{r}}_t$, $\dot{\lambda} = \dot{n} \times \dot{M}_t$,

 $\dot{M}_n = \hbar \cdot \dot{M}$, $(\tilde{\lambda}^1, \tilde{\lambda}^2)$ and $(\tilde{\gamma}^1, \tilde{\gamma}^2)$ components of $\tilde{\lambda}$ and $\tilde{\gamma}$ in principal directions with respect to unit basis vectors, respectively.

Selection of the Kirchhoff Surface for Supersonic Kirchhoff Formula

It can be shown that when the collapsing sphere leaves the Kirchhoff surface f = 0calculations, in-plane noise of high speed rotors is the most important. Reasonable Theoretical and Computational Acoustics, vol. 1, D. Lee et al. (eds), 1994, World develop a singularity. One can solve this problem by selecting a biconvex shape shape of Kirchhoff surface is possible. Farassat and Myers have shown that the singularity from line integral in Kirchhoff formula is integrable. (See paper in for Kirchhoff surface avoiding the above singularity condition. In rotor noise tangentially at a point where $M_n = 1$, the supersonic Kirchhoff formula will Scientific Publishing.)



F. Farassat, Aeroacoustics Branch Fluid Mechanics and Acoustics Division

NASA Langley Research Center Hampton, Virginia

References for Differential Geometry

Most of the results on differential geometry in previous pages were known by the been development of general and powerful techniques to solve difficult problems end of the 19th century. The contribution of 20th century mathematicians has but written in a supposedly rigorous style making differential geometry inaccessible to engineers. Here are a few useful books.

- Dirk J. Struik: Lectures on Classical Differential Geometry, 2nd ed., Dover Books, 1988.
- Erwin Kreyszig: Differential Geometry, Dover Books, 1991. ri
- A. J. McConnell: Applications of Tensor Analysis, Dover Books, 1957. 3
- R. Aris: Vectors, Tensors, and the Basic Equations of Fluid Mechanics, Dover Books, 1989. 4.

References for Generalized Functions

- M. J. Lighthill: Introduction to Fourier Analysis and Generalized Functions, Camb. Univ. Press, 1964. (Generalized functions of one variable, sequential approach, excellent book!)
- D. S. Jones: The Theory of Generalized Functions, 2nd ed., Camb. Univ. Press, 1982. (Multivariable generalized functions, sequential approach, highly technical, full of useful results.) Si
- and Operations, Academic Press, 1964. (Probably the best book ever written I. M. Gel'fand and G. E. Shilov: Generalized Functions, Vol. 1, Properties on generalized functions, highly readable, full of useful results.) 3
- R. P. Kanwal: Generalized Functions—Theory and Technique, Academic Press, 1983. (Highly readable but also advanced.) 4
- R. S. Strichartz: A Guide to Distribution Theory and Fourier Transforms, CRC Press, 1994. (Masterful expository book.) S.
- Aerodynamics and Aeroacoustics, NASA TP-3428, May 1994 (corrected F. Farassat: Introduction to Generalized Functions With Applications in April 1996). (The main reference for this workshop.) 6.

F. Farassat, Aeroacoustics Branch Fluid Mechanics and Acoustics Division

NASA Langley Research Center Hampton, Virginia

Acknowledgments

My work on Kirchhoff formulas has been in collaboration with Dr. M. K. Myers M. K. Myers and H. L. Atkins for their editing comments on the style and clarity influenced and shaped my thinking on acoustic problems. I have benefited from of the George Washington University (JIAFS). Our technical discussions have prediction with Dr. A. Lyrintzis of Purdue University, Dr. Lyle Long of Penn State and Dr. Roger Strawn of U.S. Army Aeroflightdynamics Directorate discussions on applications of Kirchhoff formulas to rotating blade noise (ATCOM) at Ames Research Center. I am grateful to Drs. K. S. Brentner of presentation.

Form Approved REPORT DOCUMENTATION PAGE OMB No. 0704-0188 Public reporting burden for this collection of information is estimated to average 1 hour per response, including the time for reviewing instructions, asarching existing data sour gathering and maintaining the data needed, and completing and reviewing the collection of information. Send comments regarding this burden estimate or any other aspect of collection of information, including suggestions for reducing this burden, to Washington Headquarters Services, Directorate for Information Operations and Reports, 1215 Jeffe Highway, Suite 1204, Artington, VA 22202-4302, and to the Office of Management and Budget, Paperwork Reduction Project (0704-0188), Washington, DC 20503. orts, 1215 Jefferson Davis 1. AGENCY USE ONLY (Leave blank) 2 REPORT DATE 3. REPORT TYPE AND DATES COVERED September 1996 Technical Memorandum 4. TITLE AND SUBTITLE 5. FUNDING NUMBERS The Kirchhoff Formulas for Moving Surfaces in Aeroacoustics-The WU 538-03-12-01 Subsonic and Supersonic Cases 6. AUTHOR(S) F. Farassat 7. PERFORMING ORGANIZATION NAME(S) AND ADDRESS(ES) 8. PERFORMING ORGANIZATION REPORT NUMBER NASA Langley Research Center Hampton, VA 23681-0001 9. SPONSORING / MONITORING AGENCY NAME(S) AND ADDRESS(ES) 10. SPONSORING / MONITORING AGENCY REPORT NUMBER National Aeronautics and Space Administration Washington, DC 20546-0001 NASA TM-110285 11 SUPPLEMENTARY NOTES 12a DISTRIBUTION / AVAIL ARILITY STATEMENT 12b. DISTRIBUTION CODE Unclassified - Unlimited **Subject Category 71** Availability: NASA CASI, (301) 621-0390 13. ABSTRACT (Maximum 200 words) One of the active areas of computational aeroacoustics is the application of the Kirchhoff formulas to the problems of the rotating machinery noise predictions. The original Kirchhoff formula was derived for a stationary surface. In 1988, Farassat and Mvers derived a Kirchhoff Formula obtained originally by Morgans using modern mathematics. These authors gave a formula particularly useful for applications in aeroacoustics. This formula is for a surface moving at subsonic speed. Later in 1995 these authors derived the Kirchhoff formula for a supersonically moving surface. This technical memorandum presents the viewgraphs of a day long workshop by the author on the derivation of the Kirchhoff formulas. All necessary background mathematics such as differential geometry and multidimensional generalized function theory are discussed in these viewgraphs. Abstraction is kept at minimum level here. These viewgraphs are also suitable for understanding the derivation and obtaining the solutions of the Ffowcs Williams-Hawkings equation. In the first part of this memorandum, some introductory remarks are made on generalized functions, the derivation of the Kirchhoff formulas and the development and validation of Kirchhoff codes. Separate lists of references by Lyrintzis, Long, Strawn and their co-workers are given in this memorandum. This publication is aimed at graduate students, physicists and engineers who are in need of the understanding and applications of the Kirchhoff formulas in acoustics and electromagnetics. 14. SUBJECT TERMS 15. NUMBER OF PAGES Aeroacoustics, Kirchhoff Formulas, Noise Prediction, Generalized Functions 112 16. PRICE CODE A06 17. SECURITY CLASSIFICATION 18. SECURITY CLASSIFICATION 19. SECURITY CLASSIFICATION 20. LIMITATION OF ABSTRACT OF REPORT OF THIS PAGE OF ABSTRACT

Unclassified

Unclassified

Unclassified

Unlimited