



Toward Radiation-Smart Structures and Designs

Nasser Barghouty
Astrophysics Office, MSFC

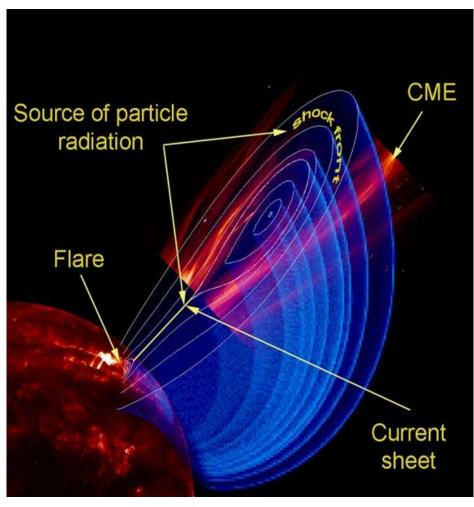
ASGSR, October 22-26, 2014, Pasadena, CA



GCR & Space Radiation



Two main sources of ionizing radiation:







Space Radiation: The Drive & The Challenges



The Drive

A NASA strategic radiation protection guideline is the:

"Demonstration of shielding concepts providing radiation protection focusing on light-weight multi-functional structure-capable materials that can provide GCR/SPE protection while providing other functionalities such as thermal insulation, structural integrity, and/or MMOD protection."

The Challenges

Effective shielding against the combined effects of GCRs and SEPs can be mass prohibitive

Shielding effectiveness of new, potential shielding materials (or combinations thereof) is not well characterized

Little data to guide dose and risk assessment models (large uncertainties and variabilities)



Space Radiation: Monitoring & Detection



 Marshall scientists and engineers develop state-of-the-art charged particle and neutral particle detectors suitable for the harsh environments of space

-Trapped and Solar Energetic Particle Spectrometer (TaSEPS): TaSEPS is a compact wide dynamic range charged particle spectrometer for measuring trapped and solar energetic protons by combing scintillation and Cherenkov techniques in a single CsI crystal that extends the dynamic range and reduces the mass and power requirements

Planned for a balloon flight



Near Earth Exposure



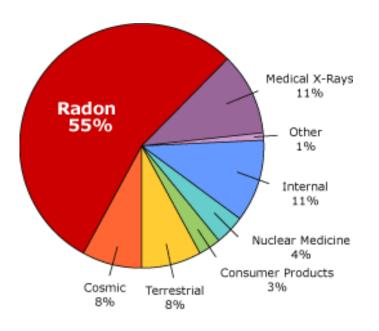
TABLE I: 1999 NCRP-recommended dose limits by organ and exposure duration.

| Limit (cSv) | Bone Morrow | Eye | Skin |
|------------------|--------------|-------------------|------------|
| 30-day Exposure | 25 | 100 | 150 |
| Annual Career | 50 50-300 | $\frac{200}{400}$ | 300 600 |

TABLE II: Expected doses on the lunar surface with and without shielding (no nuclear power source assumed).

| Duration | GCR | SEP | Mission |
|----------|-----------|----------|-----------|
| (days) | (cSv) | (cSv) | (cSv) |
| 10 | 0.3/0.8 | 7.5/20.5 | 7.8/21.3 |
| 30 | 1.0/2.5 | 7.5/20.5 | 8.5/23.0 |
| 180 | 6.0/15.0 | 7.5/20.5 | 13.5/35.5 |
| 360 | 12.0/30.0 | 7.5/20.5 | 19.5/50.5 |

In-Space expected levels and limits



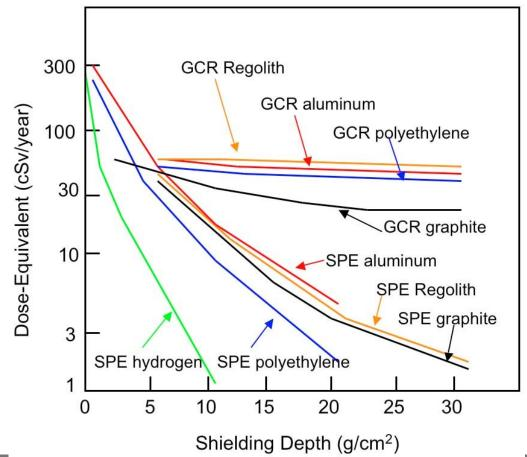
Distribution of terrestrial exposure of few cSv/yr



Protection from GCRs and SEPs



- -Materials vary in their ability to shield against GCR nuclei
- -Polymeric based materials tend to be most effective but their structural properties remain poor
- -Aluminum, like all metals, is a poor GCR shield






Space Radiation at Marshall



- Monitoring & Detection protons- TaSEPS neutrons- ANS
- Forecasting Mag4
- Modeling & Simulation
 Geant4-based
- Radiation-Smart Structures
 Geant4-informed

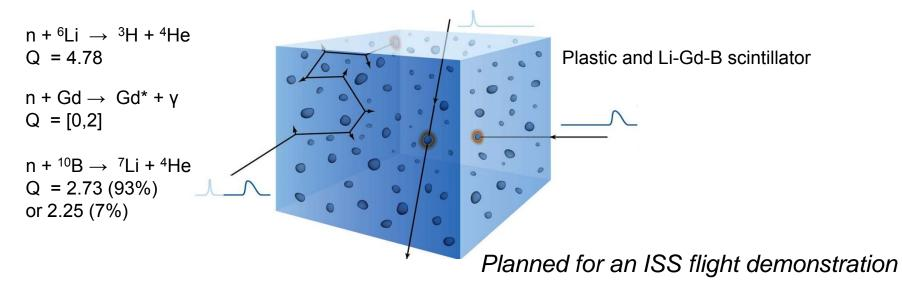




Space Radiation: Monitoring & Detection



- Marshall scientists and engineers develop state-of-the-art charged particle and neutral particle detectors suitable for the harsh environments of space:
- -Advanced Neutron Spectrometer (ANS): is a new instrument technique being developed to meet NASA's requirements to monitor the radiation exposure due to secondary neutrons for future crewed missions. New instrument designs are needed to achieve the measurement performance requirements that fit within the resource limits of exploration missions beyond Earth's protective magnetic field






Space Radiation: Magnetic-based Forecasting (Mag4)



 Marshall scientists and engineers developed an automated prediction system that downloads and analyzes magnetograms from the HMI (Helioseismic and Magnetic Imager) instrument on NASA SDO (Solar Dynamics Observatory), and then automatically converts the rate (or probability) of major flares (M- and X-class), Coronal Mass Ejections (CMEs), and Solar Energetic Particle Events

[Present cadence of new forecasts: 96 min; Vector magnetogram actual cadence: 12 min]



A magnetogram of an active region on the Sun



Mag4: A Comparison of Safe and Not Safe Days

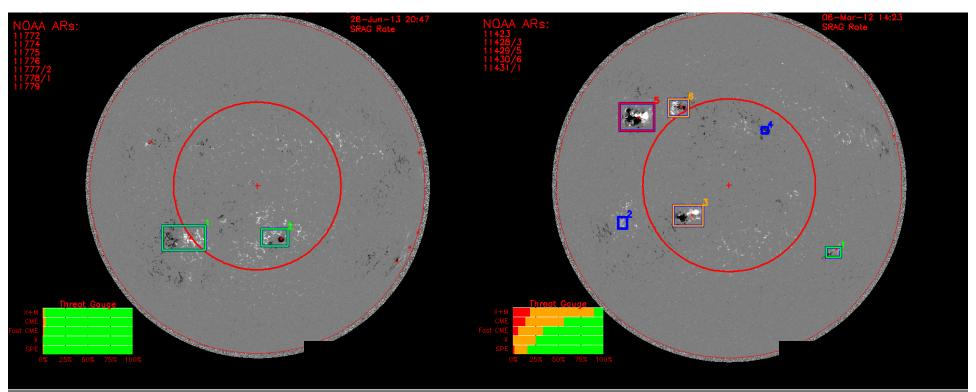


June 26, 2013 C1, C1.5 flares March 7, 2012

X5.4, X1.3, C1.6

CME 2684, 1825 km/sec,

Solar Energetic Proton Event reaches 6530 'particle flux unit' >10 MeV






Space Radiation: Modeling & Simulation



 Marshall scientists and engineers use Geant4 for the design, analysis, and development of

particle detector systems
exposures at accelerators and in-situ
dose estimates
shielding solutions

Marshall scientists and engineers collaborate with experimental and theoretical and computational groups at Oak Ridge National Laboratory, Berkeley's Lawrence National Laboratory, Brookhaven National Laboratory, Indiana University's Cyclotron

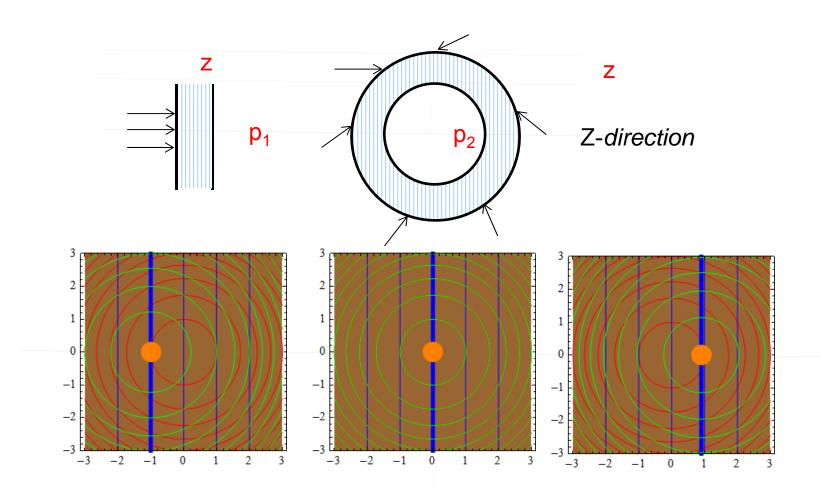


Facility, Japan's HIMAC facility, and others for basic and applied nuclear modeling, simulation, and exposure and shielding studies



Space Radiation: Modeling & Simulation

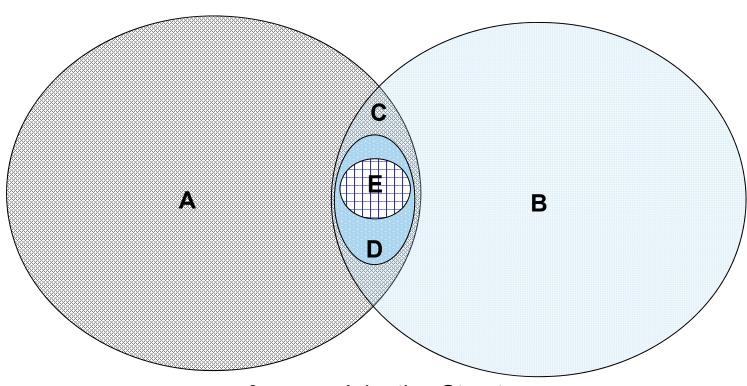






Radiation-Smart Structures and Designs?





A: Adaptive Structures

B: Sensory Structures

C: Controlled Structures

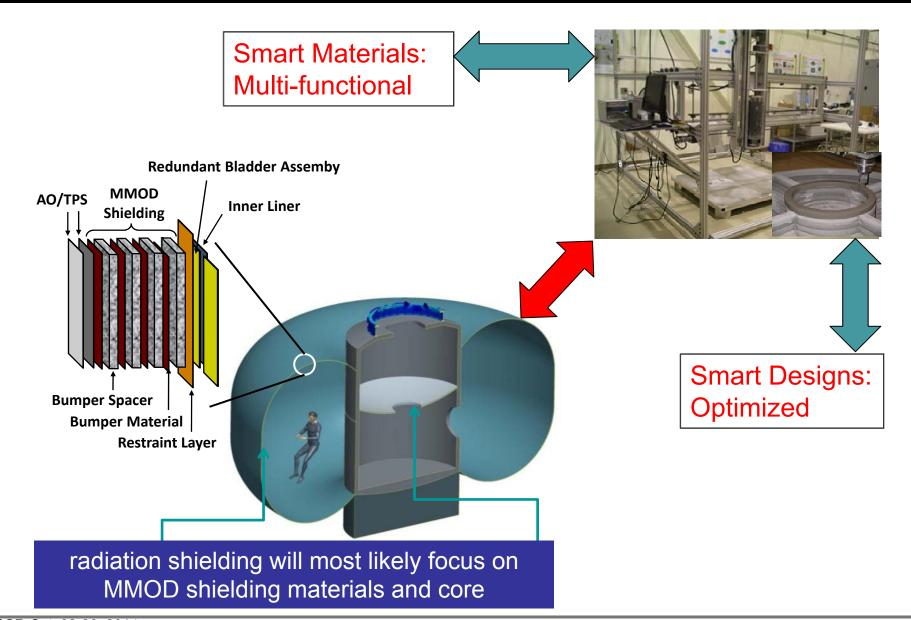
D: Active Structures

E: Intelligent Structures



Space Radiation: Radiation-Smart Structures and Designs







Space Radiation: Built-In Protection (A New Paradigm)



-NASA in collaboration with other federal agencies, FFRDC, academia, and the private sector is embarking on a new and radical way in looking at the challenges and solutions of space-radiation exposure; from the 'grounds' up

-Marshall is at the heart of this new paradigm making



