

Original citation:

Lockwood, Ben and Yerushalmi, Erez (2014) Should transactions services be taxed at the same rate as consumption? Working Paper. Oxford, UK: Oxford University Centre for Business Taxation. Working paper series (WP 14/23).

Permanent WRAP url:

http://wrap.warwick.ac.uk/70926

Copyright and reuse:

The Warwick Research Archive Portal (WRAP) makes this work by researchers of the University of Warwick available open access under the following conditions. Copyright © and all moral rights to the version of the paper presented here belong to the individual author(s) and/or other copyright owners. To the extent reasonable and practicable the material made available in WRAP has been checked for eligibility before being made available.

Copies of full items can be used for personal research or study, educational, or not-forprofit purposes without prior permission or charge. Provided that the authors, title and full bibliographic details are credited, a hyperlink and/or URL is given for the original metadata page and the content is not changed in any way.


Publisher's statement:

The paper is circulated for discussion purposes only, contents should be considered preliminary and are not to be quoted or reproduced without the author's permission.

A note on versions:

The version presented here is a working paper or pre-print that may be later published elsewhere. If a published version is known of, the above WRAP url will contain details on finding it.

For more information, please contact the WRAP Team at: publications@warwick.ac.uk



http://wrap.warwick.ac.uk



Should transactions services be taxed at the same rate as consumption?

October 2014

WP 14/23

Ben Lockwood University of Warwick

Erez Yerushalmi University of Warwick

Working paper series | 2014

The paper is circulated for discussion purposes only, contents should be considered preliminary and are not to be quoted or reproduced without the author's permission.



Should Transactions Services be Taxed at the Same Rate as Consumption? *

Ben Lockwood[†] Erez Yerushalmi[‡]

This version: April 20 2014

Abstract

This paper considers the optimal taxation of transactions services in a dynamic general equilibrium setting, where households use both cash and costly transactions services provided by banks to purchase consumption goods. With a full set of all tax instruments, the optimal tax structure is indeterminate. However, *all* optimal tax structures distort the relative costs of payment media, by raising the relative cost of deposits to cash. In the simplest optimal tax structure, the Friedman rule holds i.e. cash should be untaxed, and the rate of tax on transactions services can be higher or lower than the consumption tax. When parameters are calibrated to US data, simulations suggest that the transactions services tax should be considerably lower. This is because a transactions tax has a "double distortion": it distorts the choice between payment media, *and* indirectly taxes consumption. This contrasts with the special case of the cashless economy, when the first distortion is absent: in this case, it is optimal to tax transactions services at the same rate as consumption.

JEL Classification: G21, H21, H25

Keywords: financial intermediation services, tax design, banks, monitoring, payment services

^{*}This paper is a substantially revised version of part of CEPR Discussion Paper 8122, "How Should Financial Intermediation Services be Taxed?". I would like to thank Steve Bond, Clemens Fuest, Michael Devereux, Andreas Haufler, Michael McMahon, Miltos Makris, Ruud de Mooij, Carlo Perroni, and seminar participants at the University of Southampton, GREQAM, the 2010 CBT Summer Symposium, and the 2011 IIPF Conference for helpful comments on earlier drafts. I also gratefully acknowledge support from the ESRC grant RES-060-25-0033, "Business, Tax and Welfare".

[†]CBT, CEPR and Department of Economics, University of Warwick, Coventry CV4 7AL, England; Email: B.Lockwood@warwick.ac.uk

[‡]Institute for Employment Research, University of Warwick.

1. Introduction

Financial intermediation services include such important services as intermediation between borrowers and lenders, insurance, and payment transaction services (e.g. credit and debit card services). These services comprise a significant and growing part of the national economy; for example, financial intermediation services, measured using the OECD methodology¹, were 3.9% of GDP in the UK in 1970, and increased to 7.9% by 2005. Over the same time period, from 1970 to 2005, the increase for Eurozone countries as a whole has been from 2.7% to 5.5%. In the US, the finance and insurance sector, excluding real estate, which includes financial intermediation, accounted for 7.3% of US value-added in 1999, rising to 8.4% in 2009^2 .

The question of whether, and how, financial intermediation services should be taxed is a contentious one³. Currently, within European Union countries, most financial intermediation services are exempt from VAT, notably financial services which are not explicitly priced. Similarly, in the US, very few states tax financial services⁴. Current practice reflects the fact that there are technical difficulties in taxing financial intermediation when those services are not explicitly priced (so-called margin-based services), such as intermediation between borrowers and lenders. However, conceptually, the problems can be solved, for example, by use of a cash-flow VAT (Hoffman et al., 1987; Poddar and English, 1997; Huizinga, 2002; Zee, 2005), and the increasing sophistication of banks' IT systems means that these solutions are also becoming practical.

As a result, there is considerable debate, at least in Europe, about the possible revenue and welfare gains from imposing VAT on financial intermediation services (de la Feria and Lockwood, 2010; PWC, 2011; Buettner and Erbe, 2012). In this literature, it is largely assumed that within a consumption tax system, such as a VAT, it is desirable to tax

¹This methodology yields FISIM, that is financial intermediation services indirectly measured: see http://www.euklems.net. The latest year for which data are available for EU countries on a consistent basis from the Klems database is 2005: for the UK, data for 2011 show that this share has further risen to 9%.

 $^{^2} See \ http://www.bea.gov/industry/gdpbyind_data.htm$

³There are technical difficulties in taxing financial intermediation when those services are not explicitly priced (so-called margin-based services), such as the intermediation between borrowers and lenders. However, conceptually, the problems can be solved, for example, by use of a cash-flow VAT (Hoffman et al., 1987; Poddar and English, 1997; Huizinga, 2002; Zee, 2005), and the increasing sophistication of banks' IT systems means that these solutions are also becoming practical.

⁴Data available from the website of the Federation of Tax Administrators (taxadmin.org) indicates that in 2007, for example, only two states, Indiana and Washington, taxed "service charges of banking institutions".

financial services supplied at the standard rate of VAT, and allow financial intermediation services providers - banks and insurance companies - to claim back VAT they pay on inputs: see e.g. Ebril et al. (2001). Also, the recent IMF proposals for a "bank tax" to cover the cost of government interventions in the banking system include a Financial Activities Tax levied on bank profits and remuneration, one version of which - FAT1 which would work very much like a VAT (IMF, 2010).

Bringing financial intermediation services within the scope of VAT in this way would (a) tax financial intermediation services to households at the same rates as taxes on other goods; (b) in principle, eliminate existing distortions in the production chain due to the fact that financial intermediation services sales to firms currently include irrecoverable VAT on inputs. Advantage (b) of applying VAT to financial intermediation services is generally accepted. However, it is less clear that the financial intermediation services supplied to households should be taxed *at the same rate* as other goods and services. This important question has received remarkably little attention. In particular, while there is an established literature on optimal taxation in monetary models, these models without exception, assume either that cash is the only medium of payment, or that some goods can be bought on credit, and so do not address the issue of how intermediation services provided by banks should be taxed⁵. This paper attempts to fill the gap, by study of the optimal tax structure in a setting based on the well-known model of Freeman and Kydland (2000), originally used to study the relationship between money aggregates and output.

In our model, the household demands different varieties of goods in different quantities, and total consumption demand must be met by holdings of cash or bank deposits. The inconvenience of holding large quantities of cash is explicitly modelled, meaning that in equilibrium, there will be a "switch point" above which varieties will be bought using deposits. Competitive banks can provide deposits (and the services associated with them, such as cheques and debit cards) and a cost, and the value-added of banks can be taxed at a rate τ^d . The government can also levy a wage tax (or equivalently a general consumption tax) and an interest income tax, as in the dynamic optimal tax literature. The government then chooses the taxes, plus the rate of inflation, to minimize the deadweight loss of providing a public good in each period.

The solution to this tax design problem yields the following insights. First, the opti-

⁵See for example, Correia and Teles (1996), (1999) which consider a transactions cost theory of money demand, or Chari et al. (1991),(1996), where some goods can be bought on costless credit. This literature is further discused in Section 2 below.

mal taxes are technically indeterminate, as the government can (implicitly) control four "prices" facing the household; the opportunity cost of cash and of deposits, the price of consumption relative to leisure, and the relative price of present and future consumption. But, the household only makes three choices; consumption, leisure, and the relative proportions of cash and deposits. However, it can be shown that all optimal tax structures distort the relative costs of payment media, by raising the relative cost of deposits to cash.

Moreover, within the class of optimal tax structures, there is only one that is simple and intuitive. This is where the opportunity cost of holding money is zero i.e. the Friedman rule applies. Then, the wage tax (or general consumption tax) is set according to a standard Ramsey formula, and the interest income tax is zero in the steady state, as in Chamley (1986) and Judd (1985).

The tax faced by the households on transaction services (the combination of the general consumption tax and τ^d) bears a simple relationship to the tax on final consumption goods; it depends on the intertemporal elasticity of consumption, the elasticity of labour supply, and the degree of complementarity of goods and leisure via a simple formula. In particular, if the sum of these elements is above (below) a cutoff value, then transactions services should be taxed at a lower (higher) rate than final consumption.

Thus, even when it is optimal to tax all goods at the same rate (justifying a VAT on consumption), payment services are generally taxed at a different rate. We then solve for the steady-state taxes, calibrating model parameters to the US economy. We find that when parameters are calibrated, simulations suggest that the transactions services tax should be considerably lower, specifically, around one sixth of the consumption tax. The intuition is that a transactions tax has a "double distortion": it distorts the choice between payment media, and indirectly taxes consumption. By contrast, the consumption tax does not distort the choice between payment media, and so it is typically set at a higher level.

This finding has implications for the current policy debate on the taxation of banks, especially in Europe, where it is view of many, including the European Commission, that banks are undertaxed, because many of their services are exempt from VAT. Our results imply that this particular form of under-taxation may not be of great concern. Of course, there are other reasons for taxing banks, for example, to charge ex ante for the social costs of bailouts, or corrective taxes to discourage excessive risk-taking, and so on.

Finally, our finding of different taxes on transactions and consumption contrasts with an important earlier finding in the literature, Auerbach-Gordon (2002). They consider a life-cycle model of the consumer where purchase of goods requires transactions services, which are assumed to be demanded in strict proportion to consumption. They show that if there is initially only a labour income tax imposed on the household, then this is equivalent to a value-added tax if and only if the transactions services consumed by the household are taxed at the same rate as other goods. This finding is often taken to justify taxing transactions services at the same rate as consumption. The Auerbach-Gordon result can be reconciled with our results by noting that theirs is a cashless economy. In our model, if cash is not available, the optimal tax on transactions services is then not independently determined, and a tax at the same rate as consumption is *an* optimal tax structure. The intuition here is that when cash is not available, a transactions tax cannot distort the choice of payment medium, and so there is no longer a "double distortion".

The remainder of the paper is organized as follows. Section 2 discusses related literature. Section 3 outlines the model, and Section 4 presents the main results. Section 5 studies a calibrated version of the model, and Section 6 concludes.

2. Related Literature

Our paper relates to several literatures. First, our model is a variant of the model of cash and bank deposits due to Aiyagari, Braun, and Eckstein (1998) and further developed by English (1999), Freeman and Kydland (2000), and Henriksen and Kydland (2010), amongst others. In this class of models, the relative size of demand for different varieties of the consumption good is fixed by a fixed coefficients utility index such as (3.2), and then the use of cash or deposits to buy a particular variety j is determined by the relative fixed costs of using the two media. The initial purpose of these papers is to study the effect of inflation on the volume of transactions services (bank deposits and credit cards) provided by the banking sector; it is well documented that the use of transactions services rises when inflation rises. Subsequently, Freeman and Kydland (2000) and Šustek (2010) have used this type of model to explain various stylized facts about the co-movement of various money aggregates and output. Because these models are fully micro-founded, they are ideal for the study of the optimal tax on transactions services. Our paper is the first, to our knowledge, to fully analyze the optimal tax structure in this important class of models⁶.

The second related literature is on dynamic optimal taxation, in particular, that part of the literature focussed on the optimal inflation \tan^7 . This literature, building on the

⁶ Henriksen and Kydland (2010) compare the marginal cost of public funds from an inflation tax to that from a labour tax, but they do not consider the taxation of transactions services.

⁷We also assume linear income taxes, full commitment, and no information asymmetries, assumptions that are shared by most papers on the optimal inflation tax.

seminal contributions of Chamley (1986) and Judd (1985) is of course, large. However, as mentioned in the introduction, these models without exception, either assume (i) that cash is the only medium of payment, or (ii) assume that an exogenously specified subset of goods can be bought on credit, and are thus not subject to a cash-in-advance constraint. So, these contributions do not address the issue of how intermediation services provided by banks should be taxed. The most closely related contributions are Chari et al. (1991, 1996), who show that in a cash-in-advance model with credit goods, the optimal inflation tax is zero if utility is separable in consumption goods and leisure, and the consumption sub-utility function is homothetic. This is related to our Proposition 1 below. Bhattacharya et al. (2005) explore the optimality of the Friedman rule in a similar model with two-period lived consumers. These papers, however, do not allow for a banking sector or costly transactions.⁸

Thirdly, there is a small literature directly addressing the optimal taxation of borrowerlender intermediation and payment services (Grubert and Mackie, 1999; Jack, 1999; Auerbach and Gordon, 2002; and Boadway and Keen, 2003). With the exception of Auerbach and Gordon (2002) - henceforth AG - these papers use a simple two-period consumptionsavings model without an explicit production sector, and assume that payment services are consumed in fixed proportion to aggregate consumption⁹. In this setting, it is straightforward to show that if there is a pre-existing consumption tax at the same rate in both periods, the marginal rate of substitution between present and future consumption is left unchanged if payment services are taxed at the same rate as consumption. AG consider a multi-period life-cycle model of the consumer where purchase of goods requires transactions services, which themselves are produced using other inputs. Transactions services are assumed to be demanded in strict proportion to consumption. They show that if there is initially only a labour income tax imposed on the household, then this is equivalent to a value-added tax if and only if the transactions services consumed by the household are taxed at the same rate as other goods¹⁰.

There are, however, a number of restrictive assumptions implicit in these existing

⁸There is also a less closely related literature which studies the optimal inflation tax with a transaction costs approach to the demand for money (Kimbrough, 1986; Guidotti and Vegh, 1993; Correia and Teles, 1996, 1999). They also find optimality of the Friedman rule under certain conditions.

⁹Chia and Whalley (1999), using a computational approach, reach the rather different conclusion that no intermediation services should be taxed, but their model is not directly comparable to these others, as the intermediation costs are assemed to be proportional to the *price* of the goods being transacted.

¹⁰In particular, they show that if there is initially a wage income tax at rate τ , which is replaced by a consumption tax at equivalent rate $\tau/(1-\tau)$, then the real equilibrium is left unchanged if and only if transaction services are also taxed at this equivalent rate.

models. First, other taxes are assumed fixed, not optimized, and it is implicit that the existing taxes are non-distortionary, because the analysis proceeds by finding conditions under which taxation of transaction services does not introduce any further distortions. In turn, the only way in which a uniform consumption tax (or equivalently, a wage income tax) can be non-distortionary is if labour is in fixed supply, so it is arguable that this is a further implicit assumption of the above studies. By contrast, we take an explicit tax design approach to the question, assuming a household demand for leisure, and investigating the second-best tax structure, given that there is a revenue constraint.

Second, and equally importantly, one can argue that the modelling of transactions services in the existing literature is at an abstract level, and not microfounded in any way; the papers above simply assume that the cost of these services is proportional to consumption. This corresponds to a special case of our model where cash is prohibitively expensive, so the tax system cannot affect the choice of payment medium. In that special case, we find that taxing consumption and transaction services at the same rate is optimal, consistently with this existing literature.

Finally, there has recently been surge of literature¹¹ studying banks that engage in socially undesirable activities such as excessive risk-taking on both lending and deposittaking margins. The main finding is that these should be corrected by Pigouvian taxes (or regulations) that apply directly to these decision margins, such as taxes on borrowing or lending, not by making VAT on bank inputs irrecoverable. Our work is distinct from this line of enquiry, as bank lending has no external effects in our setting; we are concerned with the design of taxes to raise revenue.

3. The Model

3.1. Firms

In each period $t = 0, ..\infty$, a single competitive firm produces an intermediate good from labour and capital via the production function $f(k_t, h_t)$, where k_t is the capital stock, and h_t is hours of work supplied by the household. One unit of this intermediate good can be transformed into one unit of a continuum of different varieties $j \in [0, 1]$ of a consumption good, an investment good, a public good, and also into $1/\psi$ units of banking services. The nature of banking services is discussed in 3.2 below. The assumption that labour is not needed to produce final goods, the investment good and banking services is

¹¹See e.g. Acharya et al. (2012), Bianchi and Mendoza (2010), Jeanne and Korinek (2010), Keen (2010), Perrotti and Suarez (2011), Vickers (2012).

for convenience only and could be relaxed at the cost of additional complexity, without changing the main results. Capital depreciates at rate δ , so follows the usual process:

$$k_{t+1} = i_t + (1 - \delta)k_t. \tag{3.1}$$

Capital is rented from households and banks, at rental rate $r_t = f_{kt} - \delta$. The wage is determined by the usual condition $w_t = f_{ht}$. We use (here and below) the notation that for any any function $f(x_t, y_t)$, the partial derivative of f with respect to x_t is f_{xt} , the cross-derivative is f_{xyt} etc.

3.2. Households

There is a single infinitely lived household with preferences over levels of consumption goods, leisure, and a public good in each period $t = 0, ..\infty$ of the form

$$\sum_{t=0}^{\infty} \beta^t (u(c_t, \ l_t) + v(g_t)), \ c_t = \min_{j \in [0,1]} \{c_t(j)/2j\}$$
(3.2)

where $c_t(j)$ is the level of consumption of variety j in period t, l_t is the consumption of leisure, and g_t is public good provision. Utilities u(c, l), v(g) are strictly increasing and strictly concave in their arguments and $0 < \beta < 1$ is a discount factor. We also assume $u_{cl} \geq 0$, an assumption further discussed below.

The fixed coefficients specification for the commodity index follows Freeman and Kydland (2000); it allows for consumption levels of the different varieties to vary in an analytically tractable way. Specifically, given an aggregate level of consumption, c_t , it is optimal to set consumption of variety j at $c_t(j) = 2jc_t$, so consumption of variety j is increasing in j.

Following Englund and Svensson (1988), and Henriksen and Kydland (2010), we assume that the household faces a generalized cash-in-advance constraint; in period t, the total nominal value of consumption must be matched by beginning of period holdings of either cash (M_t) or demand deposits $(D_t)^{12}$. There is a substantial empirical literature on the use of cash versus other payment media, such as debit cards (Snellman et al., 2001; Lippi and Secchi, 2009; Ten Raa and Shestalova, 2004). This literature finds that the choice between the two is determined by: (i) the relative opportunity cost of the two media; (ii) fees for the use of electronic payment media, and (iii) non-pecuniary costs, such as time and inconvenience; (iv) the risk of having cash lost or stolen. Opportunity costs

¹²Often, these holdings are dated t - 1, e.g. Walsh (2003), but it is more convenient to date them by t here.

alone would imply a corner solution where only cash or electronic media are used. This is inconsistent with what is observed in practice, where cash is used for small transactions, and cards for larger transactions¹³.

To model this, we suppose that cash becomes increasingly costly for large transactions, via the increasing inconvenience of carrying it and keeping it safe, whereas the cost of using deposits will be proportional to transactions. Formally, we suppose that there is a fixed time cost γj^{σ} , $\sigma > 1$, incurred by the household if variety j is bought with cash. As $\sigma > 1$, the marginal cost of buying with cash rises faster than the marginal benefit of buying with cash, which is positive and linear in j when the opportunity cost of cash (defined below) is lower than that of deposits¹⁴. This implies a cutoff j_t^* such that only goods $j \leq j_t^*$ will be bought with cash. Then the transactions constraints facing the household can be written

$$\frac{M_t}{P_t} \ge \int_0^{j_t^*} c_t(j) dj = K_t^m c_t, \quad \frac{D_t}{P_t} \ge \int_{j_t^*}^1 c_t(j) dj = K_t^d c_t, \quad (3.3)$$

$$K_t^m = 2 \int_0^{j_t^*} j dj = (j_t^*)^2, \quad K_t^d = 2 \int_{j_t^*}^1 j dj = 1 - (j_t^*)^2$$

where P_t is the price of the intermediate good. Note that $K_t^d + K_t^m = 1$. The first of these is just a cash-in-advance constraint, and the second is similar, in that it requires that real deposits must be no less than the real value of goods purchased using bank deposits. We refer to these two constraints collectively as *transactions constraints*.

In each period, the household consumes goods, supplies leisure, and can accumulate capital, cash, or deposits. It must also divide its total time endowment between leisure, work, and time lost to transacting in cash, so

$$h_t = 1 - l_t - \gamma \int_0^{j_t^*} j^\sigma dj \equiv 1 - l_t - \phi(j_t^*)$$
(3.4)

where $\phi(j_t^*) \equiv \frac{\gamma(j_t^*)^{\sigma+1}}{\sigma+1}$ is the total time cost incurred in dealing with cash purchases for varieties $0 \leq j \leq j_t^*$. The nominal budget constraint says that the cost of consumption, $c_t P_t$, plus end of period holdings of cash and deposits M_{t+1}, D_{t+1} , plus purchases of the capital good by the household, $P_t k_{t+1}^H$, must be equal to wage income plus nominal gross

 $^{^{13}}$ For example, using a sample of Dutch retailers, Ten Raa and Shestalova (2004) estimate that the point at which households switch from cash to electronic payment media is somewhere between 13 and 30 Euros.

¹⁴In the case where the opportunity cost of cash is higher, no goods are bought with cash i.e. $j_t^* = 0$.

returns on holdings of money, deposits, and capital:

$$c_t P_t + M_{t+1} + D_{t+1} + P_t k_{t+1}^H = w_t P_t (1 - \tau_t^w) h_t + M_t + (1 + \tilde{r}_t (1 - \tau_t^r)) (1 + \pi_t) D_t + (1 + r_t (1 - \tau_t^r)) (1 + \pi_t) P_{t-1} k_t^H$$

where $\pi_t = \frac{P_t}{P_{t-1}} - 1$, and τ_t^r is an interest income tax, τ_t^w is a wage income tax. Moreover, \tilde{r}_t is the real pre-tax return paid by banks on deposits, determined below, so $(1 + \tilde{r}_t(1 - \tau_t^r))(1 + \pi_t)$ is the nominal gross post-tax return on deposits. In the same way, $(1 + r_t(1 - \tau_t^r))(1 + \pi_t)$ is the nominal gross post-tax return on capital.

Dividing through by P_t , we can write this per period budget constraint in real terms as follows:

$$c_t + m_{t+1}(1 + \pi_{t+1}) + d_{t+1}(1 + \pi_{t+1}) + k_{t+1}^H = (3.5)$$
$$w_t(1 - \tau_t^w)h_t + m_t + (1 + \tilde{r}_t(1 - \tau_t^r))(1 + \pi_t)d_t + (1 + r_t(1 - \tau_t^r))k_t^H, \ t = 1, 2, ..$$

Finally, following Chari et al. (1996), we assume that $M_0 = D_0 = k_0^H = 0$; if these initial conditions do not hold, then the government's problem is trivial¹⁵.

Eliminating the k_t^H by successive substitution in (3.5), using the fact that $m_0 = d_0 = k_0^H = 0$, bringing all terms in m_t, d_t to the left-hand side and using (3.4), the present-value budget constraint can eventually be written

$$\sum_{t=1}^{\infty} R_t (c_t + \psi_t^m m_t + \psi_t^d d_t) = \sum_{t=1}^{\infty} R_t (w_t (1 - \tau_t^w) (1 - l_t - \phi(j_t^*)))$$
(3.6)

where

$$R_t = \prod_{j=1}^t \frac{1}{1 + r_j (1 - \tau_j^r)}, \ \psi_t^m = (1 + \pi_t) (1 + r_t (1 - \tau_t^r)) - 1, \ \psi_t^d = (1 + \pi_t) (1 - \tau_t^r) (r_t - \tilde{r}_t)$$
(3.7)

So, ψ_t^m, ψ_t^d are the opportunity costs of holding cash and deposits relative to capital.

The household chooses $\{c_t, l_t, m_t, d_t, j_t^*\}_{t=1}^{\infty}$, to maximize $\sum_{t=0}^{\infty} \beta^t u(c_t, l_t)$ subject to (3.6), (3.4),(3.3). Without loss of generality, we can assume the transactions constraints (3.3) hold with equality i.e. $m_t = K_t^m c_t$, $d_t = K_t^d c_t$. Then, we can substitute out m_t, d_t in (3.6) and just optimize with respect to $\{c_t, j_t^*, l_t\}_{t=1}^{\infty}$. The first-order conditions are:

$$c_t: \beta^t u_{ct} = \lambda R_t (1 + \psi_t^m K_t^m + \psi_t^d K_t^d)$$
(3.8)

$$l_t : \beta^t u_{lt} = \lambda w_t (1 - \tau_t^w) R_t \tag{3.9}$$

$$j_t^* : w_t (1 - \tau_t^w) \gamma(j_t^*)^\sigma = c_t j_t^* (\psi_t^d - \psi_t^m)$$
(3.10)

¹⁵As is well-known, if the initial stock $M_0 + D_0$ of nominal assets is positive (negative), then welfare is maximized by setting the initial price level to infinity (or sufficiently low). See Chari et.al. (1996), p207.

where λ is the multiplier on (3.6), and in the last line, we assume an interior solution $0 < j_t^* < 1^{16}$. Condition (3.8) says that the "full" price of consumption comprises the purchase price 1, plus the cost of transacting, namely $\psi_t^m K_t^m + \psi_t^d K_t^d$. Condition (3.10) says that at an interior solution, the optimal choice of j_t^* balances the lower opportunity cost of holding cash, equal to $j_t^*(\psi_t^d - \psi_t^m)$, against the additional inconvenience cost of cash i.e. $w_t(1-\tau_t^w)\gamma(j_t^*)^{\sigma}$. It can be solved explicitly to yield $j_t^* = \left(\frac{(\psi_t^d - \psi_t^m)c_t}{\gamma w_t(1-\tau_t^w)}\right)^1/(\sigma-1)$. Corner solutions for j_t^* can be characterized in the obvious way. Below, we characterize optimal taxes under the realistic assumption that at the second-best optimum, j_t^* is interior i.e. households use both cash and deposits.

3.3. Banks

There are a large number of competitive banks who provide demand deposits to households, and use the funds to purchase capital. Without loss of generality, there is no reserve requirement, so the bank balance sheet in real terms can be written $\frac{D_t}{P_t} = k_t^B$, where k_t^B is the bank holding of capital in period t. We have assumed above that payment services (e.g. debit cards) associated with a unit of real deposits require ψ units of the intermediate good and so the nominal cost of providing the payment services associated with D_t is $\frac{D_t}{P_t}\psi P_t = \psi$. The difference in nominal returns between capital and deposits i.e. $(1 + \pi_t) (r_t - \tilde{r}_t)$ is the value-added of the bank per unit of deposit, and is taxed at rate τ_t^d . Then, as banks make zero profit, the after-tax value added per unit of D_t must be equal to the cost of payment services per unit of D_t i.e.

$$\frac{(1+\pi_t)(r_t - \tilde{r}_t)}{(1+\tau_t^d)} = \psi$$
(3.11)

Finally, note from (3.11), (3.7) that

$$\psi_t^d = \psi(1 - \tau_t^r)(1 + \tau_t^d) \equiv \psi(1 + \tilde{\tau}_t^d)$$
(3.12)

So, ultimately, the opportunity cost of holding deposits for the household is ψ , grossed up by the effective tax on banking services, $\tilde{\tau}_t^d$.

3.4. Government

The government finances the public good g_t from tax revenues generated from taxes $\tau_t^w, \tau_t^r, \tau_t^d$ and also real seigniorage revenues $m_{t+1}(1 + \pi_t) - m_t$. We do not specify the

¹⁶This requires that the marginal cost of cash at $j^* = 1$ exceeds the marginal benefit i.e. $\gamma > c_t(\psi_t^d - \psi_t^m)$.

nominal money growth rule at this point; as we will see below, at the second-best optimum, nominal money growth will be chosen so as to implement the Friedman rule, that the real opportunity cost of money, ψ_t^m , should be zero. We do not need to explicitly write out the government budget constraint, as we use the primal approach to the tax design problem, as explained below. Rather, the government faces the resource constraint for the economy, which is

$$\int_0^1 c_t(j)dj + k_{t+1} - (1-\delta)k_t + g_t + \psi d_{t+1} \le f(k_t, h_t)$$
(3.13)

where g_t is the quantity of the public good required at time t.

3.5. Discussion

This model provides a general framework which encompasses¹⁷ the specific models of taxation of payment services (AG; Boadway and Keen, 2003; Jack, 1999; Grubert and Mackie, 1999) that have been developed so far. Indeed, if one removes cash from the model, i.e. set $j_t^* = 0$, we see that $K_t^d = 1$, and thus the overall price of c_t , excluding all taxes is $1+\psi$; i.e. there is a direct cost of 1 unit of the intermediate good, plus an additional fixed transaction cost of ψ . This compares to AG, who assume that the consumer price of good *i* at time *t* is $p_{it} = c_{it} + b_{it}$, where c_{it} is the production cost of the good, and b_{it} "captures any transactions cost of actually acquiring the good". This suggests that "microfoundations" for the AG model can be given in this setting by assuming that cash is prohibitively costly.

Our model is also very close to the well-known Freeman and Kydland (2000) model. The key difference is that in their model, a non-trivial choice between cash and bank deposits is achieved by introducing a fixed cost of deposits (specifically, a fixed cost of paying for variety j), whereas in ours, it is generated by a time cost of using cash that is increasing and convex in j. Our reason for departing from the Freeman and Kydland specification is simply that at the second-best optimum, the Friedman rule holds i.e. the opportunity cost of cash is zero, and so with an *additional* cost of using deposits, at the optimum, the household would always be at a corner, using only cash. But then, the optimal tax on banking services would be undefined. It seems to us that both assumptions are empirically plausible: there is undoubtedly some cost of setting up a bank account, but at the same time, carrying large amounts of cash is inconvenient and risky.

¹⁷These papers also allow for savings intermediation, which can be taxed. The principles determining the tax on this spread are somewhat different, and are analysed in a separate paper, Lockwood (2014).

4. Optimal Tax Rules

We take a primal approach to the tax design problem. In this approach, an optimal policy for the government is a choice of all the primal variables in the model, in this case $\{c_t, l_t, m_t, d_t, j_t^*, k_t, g_t\}_{t=0}^{\infty}$ to maximize utility (3.2) subject to aggregate resource, and implementability constraints. The latter ensures that the government's choice is consistent with household utility maximization, and it is obtained by substituting the household first-order conditions into the budget constraint. Substituting (3.8), (3.9) into (3.6), and rearranging, we get:

$$\sum_{t=1}^{\infty} \beta^t \left(u_t c_t - u_{lt} \left(1 - l_t - \phi(j_t^*) \right) \right) = 0$$
(4.1)

which is the implementability constraint.

Also, the government must take into account the transactions constraints (3.3). Finally, the government also faces (3.13), (3.1), and (3.4). We combine these three to get a resource constraint of the form

$$c_t + k_{t+1} - (1 - \delta)k_t + g_t + \psi d_t \le f(k_t, 1 - l_t - \phi(j_t^*))$$
(4.2)

We now turn to the government's objective, which is

$$\sum_{t=0}^{\infty} \beta^t (u(c_t, \ l_t) + v(g_t))$$

As is standard in the primal approach to tax design, we can incorporate the implementability constraint (4.1) into the government's maximand by writing an effective objective for the government of

$$W_t = u(c_t, l_t) + v(g_t) + \mu \left(u_{ct}c_t - u_{lt}(1 - l_t - \phi(j_t^*)) \right)$$
(4.3)

where μ is the Lagrange multiplier on (4.1). As we have assumed that $u_{cl} \geq 0$, i.e. consumption and leisure are complements, it is possible to show that $\mu \geq 0$ at the solution to this tax design problem (see Appendix). If $\mu = 0$, the revenue from profit taxation is sufficient to fund the public good, g. We will rule out this uninteresting case, and so will assume that $\mu > 0$ at the optimum in what follows.

Also, note for future reference that

$$W_{ct} = u_{ct} \left(1 + \mu (1 + H_{ct}) \right), \ W_{lt} = u_{lt} \left(1 + \mu (1 + H_{lt}) \right)$$
(4.4)

where H_{it} and H_{lt} are defined by

$$H_{ct} = \frac{1}{u_{ct}} \left(u_{cct} c_t - u_{lct} (1 - l_t - \phi(j_t^*)) \right)$$
(4.5)

$$H_{lt} = \frac{1}{u_{lt}} \left(u_{clt} c_t - u_{llt} (1 - l_t - \phi(j_t^*)) \right)$$
(4.6)

Here, u_{clt} etc. denote cross-partials of u with respect to c_t, l_t . So, H_{ct} is what Atkeson et al. (1999) call the general equilibrium expenditure elasticity. Note that if there are no transactions costs, i.e. $\gamma = 0, H_{lt}, H_{ct}$ reduce to standard formulae found, for example, in the primal approach to the static tax design problem (Atkinson and Stiglitz, 1980).

The Lagrangean for the government's tax design problem is:

$$\mathcal{L} = \beta^{t} u(c_{t}, l_{t}) + v(g_{t}) + \mu \left(u_{ct}c_{t} - u_{lt}(1 - l_{t} - \phi(j_{t}^{*})) \right)$$

$$+ \xi_{t} \left(f \left(k_{t}, 1 - l_{t} - \phi(j_{t}^{*}) \right) - c_{t} - k_{t+1} + (1 - \delta)k_{t} - g_{t} - \psi d_{t} \right)$$

$$+ \xi_{t}^{m} \left(m_{t} - c_{t}K_{t}^{m} \right) + \xi_{t}^{d} \left(d_{t} - c_{t}K_{t}^{d} \right)$$

$$(4.7)$$

where ξ_t, ξ_t^d, ξ_t^m are the multipliers on (4.2) and the transactions constraints (3.3) respectively. The first-order conditions are:

$$c_t : \beta^t W_{ct} = \xi_t + \xi_t^d K_t^d + \xi_t^m K_t^m$$
(4.8)

$$l_t: \beta^t W_{lt} = f_{ht} \xi_t \tag{4.9}$$

$$d_t: \xi_t^d = \xi_t \psi \tag{4.10}$$

$$m_t: \xi_t^m = 0 \tag{4.11}$$

$$j_t^* : \left(\beta^t \mu u_{lt} - f_{ht}\xi_t\right) \phi'(j_t^*) - \xi_t^m c_t j_t^* + \xi_t^d c_t j_t^* = 0$$
(4.12)

$$k_t : \xi_t (f_{kt} + 1 - \delta) - \xi_{t-1} = 0 \tag{4.13}$$

$$g_t : \beta^t v_{gt} - \xi_t = 0 \tag{4.14}$$

The starting point for the analysis of these conditions is to observe that there is no unique optimal tax structure. The intuition is that the government can (implicitly) control four "prices" facing the household; the opportunity cost of cash and of deposits, the price of consumption relative to leisure, and the relative price of present and future consumption. But, the household only makes three choices; consumption, leisure, and the relative proportions of cash and deposits (i.e. j_t^*) : total real cash and deposits holdings at the beginning of the period are constrained to be equal to the value of consumption via (3.3).

However, it is possible to establish a general property of *all* optimal tax structures on the two payment media, cash and deposits. The true opportunity cost of cash is zero, and given a fixed wage tax, the true opportunity cost of deposits in units of labour is ψ/w_t . On the other hand, the difference between the cost of deposits and cash to the household in units of labour is $(\psi_t^d - \psi_t^m)/w_t(1 - \tau_t^w)$; the wage tax increases the cost to the household of any good or service. We can then show¹⁸:

Proposition 1. All optimal tax structures raise the relative cost of deposits to cash. Specifically, in units of labour, the difference between the cost of deposits and cash to the household, $(\psi_t^d - \psi_t^m)/w_t(1 - \tau_t^w)$, should exceed the difference in the true opportunity cost, ψ/w_t .

The intuition for this result is the following. From (4.7), an increase in the use of cash (an increase in j_t^*) increases maximum welfare for the government by amount $\mu u_{lt} \phi'(j_t^*) > 0$, ultimately because it relaxes the implementability constraint.

To proceed, we focus on one and only one optimal tax structure that is simple and intuitive. This involves setting the opportunity cost of cash equal to zero, i.e. $\psi_t^m = 0$ i.e. leaving cash untaxed. In turn, this implies $1 + \pi_t = (1 + r_t(1 - \tau_t^r))^{-1} < 0$ i.e. deflation just offsets the real return on capital to makes the cost of cash equal to zero. This is of course, the Friedman rule. Given this, a simple and intuitive formula for the tax on deposits emerges.

To state this formula, which involves the wage tax τ_t^w , it is also convenient to transform τ_t^w to the equivalent tax on all consumption τ_t^c , including consumption of payment services, by observing that $1 + \tau_t^c \equiv 1/(1 - \tau_t^w)$. Using $\psi_t^m = 0$ and $1 + \tau_t^c = 1/(1 - \tau_t^w)$ in the household budget constraint (3.6), we have

$$\sum_{t=1}^{\infty} R_t (c_t (1+\tau_t^c) + d_t \psi (1+\tilde{\tau}_t^d) (1+\tau_t^c)) = \sum_{t=1}^{\infty} R_t (w_t (1-l_t - \phi(j_t^*))$$
(4.15)

So, from (4.15), it is clear that payment services are taxed at overall rate:

$$\hat{\tau}_t^d = (1 + \tau_t^c)(1 + \tilde{\tau}_d) - 1$$

We can then state an optimal rule for $\hat{\tau}_t^d$:

Proposition 2. At any date t, the following taxes on cash and deposits are optimal. First, the Friedman rule $\psi_t^m = 0$ holds. Second, the effective tax on deposits in ad valorem form is:

$$\frac{\hat{\tau}_t^d}{1+\hat{\tau}_t^d} = \left(\frac{v_{gt} - u_{lt}/w_t}{v_{gt}}\right) \frac{1}{1+H_{lt}}$$
(4.16)

¹⁸All proofs (where required) are in the Appendix.

The key part of this Proposition is (4.16), which characterizes the optimal effective tax on payment services¹⁹. To interpret (4.16), consider first the first term on the right-hand side. If the household supplied one more unit of labour, this would cost u_{lt} in forgone utility, but could be used to produce w_t more units of the public good, which the household values at v_{gt} . So, $\frac{v_{gt}-u_{lt}/w_t}{v_{gt}}$ is a measure of the social gain from additional taxation at the margin, and we assume this is positive. To interpret the second term on the right-hand side, note first that given our assumption $u_{cl} \geq 0$, H_{lt} is strictly positive from (4.6), so $\hat{\tau}_t^d$ is strictly positive. So, as we would expect from Proposition 1, deposits are taxed "more heavily" than cash - the former at a strictly positive rate, the latter at zero.

Finally, in the simple case where $u_{cl} = 0$, H_{lt} reduces to the elasticity of utility with respect to leisure, times h_t/l_t . So, roughly speaking, H_{lt} measures the elasticity of labour supply. This is an exact statement when in addition, u is linear in c. So, we conclude that the tax on deposits becomes higher when (i) the value of taxation at the margin is higher, and (ii) when the elasticity of labour supply is lower.

Our result on the Friedman rule is, by contrast, less original. For example, Henriksen and Kydland (2010) note that in their version of the Aiyagari model, the Friedman rule is optimal. Our analysis does show, however, that in a fully specified tax design problem with a full set of tax instruments, the Friedman rule is not *uniquely* optimal. Proposition 1 is also related to Chari et al. (1991, 1996) who show that in a cash-in-advance model with credit goods, the optimal inflation tax is zero if utility is separable in consumption goods and leisure, and the consumption sub-utility function is homothetic. In our setting, these conditions are in fact satisfied, because $\min_j c_t(j)/j$ is a homothetic sub-utility function. Of course, in our model, there are no credit goods; rather the purchase of some goods is financed from bank deposits.

We now turn to the key question of whether payment services should be taxed at a higher or lower rate than consumption i.e. whether $\hat{\tau}_t^d$ exceeds τ_t^c or not. As a first step, we can obtain the following characterization of the optimal effective total tax rate on consumption:

¹⁹Note that generally, the government can implement the Friedman rule $\psi_t^m = 0$ by appropriate choice of money growth rule. To see this, note that if the nominal money stock grows at σ_t , the real money stock grows at rate $\frac{\Delta m_t}{m_t} = \frac{1+\sigma_t}{1+\pi_t} - 1$. So, to achieve the Friedman rule, σ_t can be set so that $\sigma_t = \frac{\Delta m_t}{m_t} + \frac{1}{1+r_t(1-\tau_t^r)} - 1$.

Proposition 3. At any date t, the optimal effective total tax rate on consumption is

$$\frac{\tau_t^c + \psi K_t^d \hat{\tau}_t^d}{1 + \tau_t^c + \psi K_t^d (1 + \hat{\tau}_t^d)} = \left(\frac{v_{gt} - u_{lt}/w_t}{v_{gt}}\right) \left(\frac{H_{lt} - H_{ct}}{1 + H_{lt}}\right)$$
(4.17)

where H_{ct} , H_{lt} are defined in (4.5), (4.6).

On the left-hand side of (4.17), we have the overall effective tax rate on consumption, $\tau_t^c + \psi K_t^d \hat{\tau}_t^d$, in ad valorem form. The interpretation is that one unit of final consumption requires one unit of the marketed good, taxed at τ_t^c , and (conditional on the optimal choice of j_t^*), ψK_t^d units of payment services.

Note that the right-hand side of (4.17) is identical to the formula for an optimal consumption tax that also occurs in the static optimal tax problem, when the primal approach is used (Atkinson and Stiglitz 1980, p377)²⁰. First, as above, $\frac{v_{gt}-u_{lt}/w_t}{v_{gt}}$ is a measure of the social gain from additional taxation at the margin, and H_{lt} measures the elasticity of labour supply. Second, by inspection of (4.4), $-H_{ct}$ measures the degree of complementarity between consumption and leisure; the higher this is, other things equal, the higher the total effective tax on consumption, a well-known result.

Finally, we are now in a position to address the question of the relative size of $\hat{\tau}_t^d$ and τ_t^c , which is the central focus of this paper. Note that the left-hand side of (4.17) is the weighted combination of $\frac{\hat{\tau}_t^d}{1+\hat{\tau}_t^d}$ and $\frac{\tau_t^c}{1+\hat{\tau}_t^c}$, and that the right-hand sides of (4.16),(4.17) differ only by the factor $H_{lt} - H_{ct}$. The following result is then immediate:

Proposition 4.(a) If $H_{lt} - H_{ct} = 1$, then $\hat{\tau}_t^d = \tau_t^c$; (b) if $H_{lt} - H_{ct} > 1$, $\hat{\tau}_t^d < \tau_t^c$; (c) if $H_{lt} - H_{ct} < 1$, $\hat{\tau}_t^d > \tau_t^c$.

To interpret this, consider a steady state to lighten notation, and then recall from (4.5), (4.6) that

$$H_{l} - H_{c} = \frac{-u_{cc}c}{u_{c}} + \frac{-u_{ll}l}{u_{l}}\frac{h}{l} + u_{cl}\left(\frac{c}{u_{l}} + \frac{h}{u_{c}}\right)$$
(4.18)

So, other things equal, the higher the complementarity of consumption and leisure i.e. the higher u_{cl} , the higher is $H_l - H_c$, and thus the more likely it is that consumption is taxed more highly than transactions. In the same way, as $\frac{-u_{cc}c}{u_c}$ is an inverse measure of the elasticity of consumption, the less elastic is demand for consumption, more likely it is that consumption is taxed more highly. Finally, as $\frac{-u_{ul}}{u_l} \frac{h}{l}$ is an inverse measure of the

²⁰Howoever, inspection of (4.5) and (4.6) reveals that in our analysis, the H_{lt} , H_{ct} are generally different to the static case becaus of the term $\phi(j_t^*)$.

elasticity of labour supply, the less elastic is demand for labour, more likely it is that consumption is taxed more highly.

The intuition for these findings is as follows. Note that the transaction tax creates a double distortion; it distorts j_t^* , the choice of payment medium, and via its effect on the left-hand side of (4.17), it contributes to the overall tax on consumption, and thus the consumption-leisure choice of the household. On the other hand, the consumption tax only distorts the second of these decisions. So, the transaction tax is relatively more distorting when deadweight loss from a consumption tax is relatively low. This in turn is the case when the consumption and leisure (or labour) choices of the household are relatively inelastic, or when consumption and leisure are very complementary.

To get a feel for the overall size of (4.18), note that a standard specification in the macroeconomics literature would be to take both $\frac{-u_{cc}c}{u_c}$ and $\frac{-u_{ll}l}{u_l}$ to be around 2.5. Moreover, for the US, working hours are about 1/3 of the total time allocation, implying an h/l of about 1/2. Thus, even without any consumption-leisure complementarity, $H_l - H_c$ would certainly be greater than 1, and thus $\hat{\tau}^d < \tau^c$. Detailed calibrations reported in the next Section suggest that in fact, $\hat{\tau}^d$ is about one-fifth of τ^c on average, when parameters are randomly sampled from distributions centred on their calibrated values.

We can also reconcile these results with the earlier literature on taxation of transactions services discussed in Section 2. As argued above in Section 3.5, a special case of our model where cash is not available as a payment medium is compatible with AG. This can be captured formally by setting $j_t^* \equiv 0$ by definition; thus the first-order condition (4.12) does not apply. This in turn implies that condition (4.16) no longer applies. In this case, the optimal taxes τ_t^c , $\hat{\tau}_t^d$ are only characterized by (4.17). It is then clear from that there is an additional indeterminacy; there are an infinite number of combinations of τ_t^c , $\hat{\tau}_t^d$ that satisfy (4.17). However, it is clear from (4.17) that one possible optimal structure is where transactions and final consumption are taxed at the same rate i.e. $\tau_t^c = \hat{\tau}_t^d$. This is of course, the same finding as AG. We can summarize as follows:

Proposition 5. In the special case of the cashless economy, optimal taxes $\tau_t^c, \hat{\tau}_t^d$ are indeterminate, but one optimal tax structure is equal taxation of transactions and final consumption i.e. $\tau_t^c = \hat{\tau}_t^d$

We complete our analysis of the tax rules by considering the capital income tax, τ_t^r . Here, we can show that in the steady state, the Chamley-Judd result holds in our model, i.e. $\tau_t^r = 0$.

Proposition 6. In the steady state, $\tau_t^r = 0$.

This simplifies the implementation of the tax rules τ^c , $\hat{\tau}^d$; in the steady state, they can be achieved just by two different rates of VAT on consumption and transactions services.

5. Calibration

Here, we solve numerically for the steady-state τ^c , $\hat{\tau}^d$ and other endogenous variables of the model, using calibrated parameters. First, we focus on the steady state, so we can drop time subscripts for all variables. We assume a standard iso-elastic functional form for utility in (3.2) of the form:

$$u(c,l) = \frac{1}{1-\theta}(c^{1-\theta}-1) + \frac{A}{1-\eta}(l^{1-\eta}-1), \ v(g) = \frac{B}{1-\phi}(g^{1-\phi}-1)$$
(5.1)

The production function is assumed to be Cobb-Douglas, i.e. $f(h,k) = h^{\alpha}k^{1-\alpha}$. Given these functional forms, and the focus on a steady state, the equilibrium conditions can be written as twelve simultaneous equations in twelve unknowns $(c, l, h, k, g, \lambda, w, j^*, m, d, \hat{\tau}^d, \tau^c)$, as described in Appendix A2. The parameters $(A, B, \eta, \theta, \phi, \alpha, \delta, \psi, \sigma, \gamma, r)$ of these equations are calibrated as described in Table 1 below.

We discus these choices in more detail. First, θ is the inverse of the elasticity of intertemporal substitution (EIS). In an important and well cited empirical study, Hall (1988) concludes that it is not likely to be larger than 0.1. Other studies use a value of 0.2 (Chari et al., 2002; House and Shapiro, 2006; Piazzesi et al., 2007), or a value of 0.5 (Jin, 2012; Trabandt and Uhlig, 2011; Rudebusch and Swanson, 2012). We take a central value of the EIS of 0.2, giving a value of θ of 2.5.

Next, η is the inverse of the intertemporal elasticity of substitution of leisure (EIL). Empirical studies find the EIL to be less than 1 (Mankiw et al., 1985). We assume a central value of 0.2, giving a mid-value of 2.5 for η . Next, we set $\phi = 1$. Finally, note that as $\beta = 1/(1+r)$ in the steady state, r is fixed at 5%.

From the Federal Reserve Economic Data (FRED), the level of currency as percent of GDP is m = M/Y = 6.1%, and deposits as percent of GDP is $d = D/Y = 6.5\%^{21}$. Next, ψ is derived from the following calculation: from the BEA Input-Output tables, the value of financial intermediation services as a percent of GDP is $D\psi/Y = 1.6\%$. Combining these gives $\psi = 0.246$.

 $^{^{21}}M$ is calculated as the value of currency from the FRED database, and D as M1 minus curency. All values were for the most recent year for which Y was available, i.e. 2011.

Parameter	Description	Mean Value	Source
θ	Elasticity of utility w.r.t. consump-	2.5	Hall, 1998 and others
	tion		
η	Elasticity of utility w.r.t. leisure	2.5	Mankiw et al. (1985)
ϕ	Elasticity of utility w.r.t. public good	1.0	
ψ	Cost of financial services	0.25	BEA Input-Output ta-
			bles, US FRED*
eta	Time discount factor	0.95	
A	Leisure parameter	1.0	Chosen to calibrate aver-
			age value for US economy
B	Public good parameter	0.5	as above
σ	$parameter \ of \ the \ cost-of-cash \ function$	5.0	as above
γ	$parameter \ of \ the \ cost-of-cash \ function$	1.5	as above
α	Share of labor ^{**}	0.64	Henriksen and Kydland
			(2010)
δ	Depreciation**	0.025	ibid.

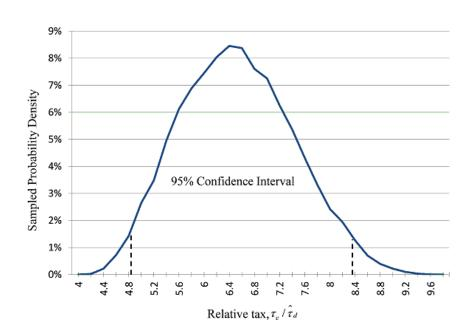
 Table 1: Parameter Values

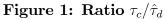
Note: For each parameter, a value was randomly drawn from a uniform distribution with a lower and upper values of 25% around the mean value; * Federal Reserve Economic Data (FRED); ** Parameters that were not randomly sampled.

Finally A, B, σ, γ were not specified exogenously but chosen so as to match the variables g, m, d, l, h to their respective average values for the US economy. These average values are obtained as follows. First, m, d have already been specified. From the the Office of Management of the Budget, federal government outlays are about 20% of GDP, i.e., g = G/Y = 20%. Next, it is standard to take the fraction of time spent working at around 30%, so we set h = 0.3. The Bureau of Labour Statistics Time Use Survey for 2011^{22} finds that the average time spent shopping across all adults was 0.72 hours per day. As a proportion of the available working day (16 hours), this is approximately 0.05. This implies leisure l is a share l = 1 - 0.3 - 0.05 = 0.65 of the total time endowment.

 $^{^{22}\}mathrm{http://www.bls.gov/tus/}$

Finally, we solve this system of equations using a Mixed Complementarity Problem (MCP) algorithm²³. We begin solving the model using the mean values presented in Table 1, and also perform sensitivity analysis on the various parameters by using a Monte Carlo method. For each parameter, we randomly draw a value from a uniform distribution with lower and upper values using an arbitrarily chosen value of 25% around the mean. The model is re-execute 30,000 times and the results are collected and analyzed. We find that the average value for τ_c is 50% and for $\hat{\tau}_d$ is 8%. The figure below plots the relative tax ratio (i.e., $\tau_c/\hat{\tau}_d$). Its average is 6.4, with the 95% confidence interval falling between 4.8 to 8.5 and standard deviation of 0.9.





6. Conclusions

This paper has considered the optimal taxation of payment services in a dynamic economy. In our model, the demand for payment services is explicitly modelled via household demand for cash, and for bank deposits. Realistically, both of these media of exchange provide similar, but complementary, transactions services. We assume that cash is costless, but we also assume that the banking sector incurs real resource costs in providing

 $^{^{23}}$ We used the General Algebraic Modeling System (GAMS), which is a high-level modeling system for mathematical programming and optimization.

deposits and the services associated with them. The question addressed in the paper is thus how to tax the payment services provided by banks.

Our main finding is that transaction services should be taxed at a different rate on consumption goods. Theoretically, this rate could be higher or lower. However, under standard assumptions on parameters from the macroeconomics literature, and calibrating the model to US data, we find that the rate on transactions services should be lower, perhaps only one six of the tax on consumption. This finding has implications for the current policy debate on the taxation of banks, especially in Europe, where it is a view of many, including the European Commission, that banks are undertaxed, because many of their services are exempt from VAT. Our results imply that this form of undertaxation may not be of great concern. Of course, there are other reasons for taxing banks, for example, to charge ex ante for the social costs of bailouts, or corrective taxes to discourage excessive risk-taking, and so on.

7. References

Acharya, V. V., Pedersen, L. H., Philippon, T., and M. P. Richardson: 2012, "Measuring Systemic Risk", CEPR Discussion Paper 8824.

Aiyagari, S. R., Braun, R. A., and Z. Eckstein: 1998, "Transaction services, inflation, and welfare", *Journal of Political Economy*, 106(6), 1274-1301.

Atkeson, A., V. V. Chari, and P. J. Kehoe: 1999, "Taxing capital income: a bad idea", Federal Reserve bank of Minneapolis Quarterly Review, 23: 3-17.

Atkinson, A., and J. E. Stiglitz: 1980, Lectures on Public Economics, MIT Press.

Auerbach, A. and R. H. Gordon: 2002, *American Economic Review*, 92 (Papers and Proceedings), 411-416.

Bhattacharya, J., Haslag, J., and S. Russell: 2005, "The role of money in two alternative models: When is the Friedman rule optimal, and why?", *Journal of Monetary Economics*, 52(8), 1401-1433.

Bianchi, J., and E. G. Mendoza: 2010, "Overborrowing, Financial Crises and "macroprudential" taxes", NBER Working Paper 16091.

Boadway, R. and M. Keen: 2003, "Theoretical perspectives on the taxation of capital and financial services", in Patrick Honahan (ed.) *The Taxation of Financial Intermediation* (World Bank and Oxford University Press), 31-80.

Buettner ,T. and K. Erbe: 2012, "Revenue and Welfare Effects of Financial Sector VAT Exemption", unpublished paper.

Chamley, C.: 1986, "Optimal Taxation of Capital Income in General Equilibrium with Infinite Lives", *Econometrica*, 54: 607-622.

Chari, V. V., Christiano, L. J., and P. J. Kehoe: 1991, "Optimal fiscal and monetary policy: Some recent results", *Journal of Money, Credit and Banking*, 23(3), 519-539.

Chari, V. V., Christiano, L. J., and P. J. Kehoe: 1996, "Optimality of the Friedman rule in economies with distorting taxes", *Journal of Monetary Economics*, 37(2), 203-223.

Chari, V. V., P. J. Kehoe, and E. R. McGrattan: 2002, "Can Sticky Price Models Generate Volatile and Persistent Real Exchange Rates?" *Review of Economic Studies* 69(3), 533-563.

Chia, N-C. and J.Whalley: 1999, "The tax treatment of financial intermediaries", *Journal of Money, Credit and Banking*, 31: 704-19.

de la Feria, R., and B. Lockwood: 2010, "Opting for Opting In? An Evaluation of the European Commission's Proposals for Reforming VAT on Financial Services", *Fiscal Studies*, 31(2), 171-202.

Correia, I., and P. Teles: 1996, "Is the Friedman rule optimal when money is an

intermediate good?", Journal of Monetary Economics, 38: 223-244.

Correia, I., and P. Teles: 1999, "The optimal inflation tax", *Review of Economic Dynamics*, 2: 325-346.

Ebril, L., Keen, M., and V. P. Summers: 2001, "The Modern VAT", International Monetary Fund.

Englund, P., and L. E. Svensson: 1988, "Money and banking in a cash-in-advance economy", *International Economic Review*, 681-705.

English, W. B.: 1999, "Inflation and financial sector size", *Journal of Monetary Economics*, 44(3), 379-400.

Freeman, S., and F. E. Kydland: 2000, "Monetary aggregates and output", *American Economic Review*, 1125-1135.

Grubert, H., and J. Mackie: 1999, "Must financial services be taxed under a consumption tax?", *National Tax Journal*, 53, 23-40.

Hall, R. E.: 1988, "Intertemporal Substitution in Consumption", *Journal of Political Economy* 96(2), 339-57.

Henriksen, E., and F. E. Kydland: 2010, "Endogenous money, inflation, and welfare", *Review of Economic Dynamics*, 13(2), 470-486.

Hoffman, L. A., S. N. Poddar and J. Whalley: 1987, "Taxation of Banking Services Under a Consumption Type, Destination Basis VAT", *National Tax Journal* 40, 547-554.

House, C. L. and M. D. Shapiro: 2006, "Phased-In Tax Cuts and Economic Activity", *American Economic Review* 96(5), 1835-1849.

Huizinga, H.: 2002, "Financial Services – VAT in Europe?", *Economic Policy*, 17, 499-534.

International Monetary Fund: 2010, A Fair and Substantial Contribution by the Financial Sector, Final Report for the G20.

Jack, W.: 1999, "The treatment of financial services under a broad-based consumption tax", *National Tax Journal*, 53, 841-851.

Jeanne, O., and A. Korinek: 2010, "Managing credit booms and busts: A Pigouvian taxation approach", (No. w16377). National Bureau of Economic Research.

Jin, K.: 2012, "Industrial Structure and Capital Flows", *American Economic Review* 102(5), 2111-46.

Judd, K. L.: 1985, "Redistributive taxation in a simple perfect foresight model", *Journal of public Economics*, 28(1), 59-83.

Kimbrough, K.: 1986, "The optimum quantity of money rule in the theory of public finance", *Journal of Monetary Economics*, 18: 277-284.

Lippi, F., and A. Secchi: 2009, "Technological change and the households' demand for currency", *Journal of Monetary Economics*, 56(2), 222-230.

Lockwood, B: 2014, "How should Financial Intermediation services be Taxed?", in *Taxation and Regulation of the Financial Sector*, (ed R.de Mooij and G. Nicodeme), MIT Press

Mankiw, N., Rotemberg, J., and L. Summers: 1985, "Intertemporal Substitution in Macroeconomics", *Quarterly Journal of Economics* 100, 225–251.

Perotti, E. and J. Suarez: 2011, "A Pigovian approach to liquidity regulation", CEPR Discussion Paper 8271.

Piazzesi, M., Schneider, M. and S. Tuzel: 2007, "Housing, Consumption and Asset Pricing", *Journal of Financial Economics* 83(3), 531-569.

PwC: 2011, "*How the EU VAT Exemptions Impact the Banking Sector*", http://www.pwc.com/ en_GX/gx/financial-services/pdf/2011-10-18_VAT_Study_final_report.pdf.

Snellman, J. S., Vesala, J. M., and D.B. Humphrey: 2001, "Substitution of noncash payment instruments for cash in Europe", *Journal of Financial Services Research* 19, 131-145.

Poddar, S.N., and M. English: 1997, "Taxation of Financial Services Under a Value-Added Tax: Applying the Cash-Flow Approach", *National Tax Journal*, 50, 89-111.

Rudebusch, G. D. and E. T. Swanson: 2012, "The Bond Premium in a DSGE Model with Long-Run Real and Nominal Risks", *American Economic Journal: Macroeconomics* 4(1), 105-143.

Šustek, R.: 2010, "Monetary aggregates and the business cycle", *Journal of Monetary Economics*, 57(4), 451-465.

Ten Raa, T., and V. Shestalova: 2004, "Empirical evidence on payment media costs and switch points", *Journal of Banking & Finance*, 28(1), 203-213.

Trabandt, M. and H. Uhlig: 2011, "The Laffer Curve Revisited", *Journal of Monetary Economics* 58(4), 305-327.

Zee, H.H.: 2005, "A New Approach to Taxing Financial Intermediation Services Under a Value-Added Tax", *National Tax Journal* 53(1), 77-92.

A. Appendix

A.1. Proofs of Propositions and Other Results

Proof that $\mu \ge 0$. From (4.14), (4.9), (4.4) we have:

$$u_{lt}(1 + \mu(1 + H_{lt})) = w_t v_{gt}$$
(A.1)
$$\implies \mu = \frac{1}{1 + H_{lt}} \frac{v_{gt} - u_{lt}/w_t}{u_{lt}/w_t}$$

Suppose to the contrary that $\mu < 0$ at the optimum. Then, from (A.1),

$$\frac{1}{1+H_{lt}}\frac{v_{gt}-u_{lt}/w_t}{u_{lt}/w_t} < 0 \tag{A.2}$$

But, $v_{gt} < u_{lt}/\tilde{w}_t$, utility could be increased if 1\$ of spending on the public good were returned to the household as a lump-sum, contradicting the optimality of the policy. But if $v_{gt} > u_{lt}/\tilde{w}_t$, then the only other possibility is that $H_{lt} < -1$ from (A.2). But by the assumption that $u_{lc} \ge 0, u_{ll} < 0, H_{lt} > 0$ from (4.6). So, this is a contradiction. \Box **Proof of Proposition 1.** Combining (4.10)-(4.12), and using $\beta^t/\xi_t = 1/v_{gt}$ from (4.14)

$$\left(w_t - \frac{\mu u_{lt}}{v_{gt}}\right)\phi'(j_t^*) = c_t j_t^*\psi \tag{A.3}$$

As $\mu > 0$, this implies

$$\psi < \frac{w_t \phi'(j_t^*)}{c_t j_t^*} \tag{A.4}$$

On the other hand, from (3.10), we have

$$\psi_t^d - \psi_t^m = \frac{w_t (1 - \tau_t^w) \phi'(j_t^*)}{c_t j_t^*}$$
(A.5)

Combining (A.4), (A.5) gives

$$\frac{\psi_t^d - \psi_t^m}{w_t(1 - \tau_t^w)} > \frac{\psi}{w_t}$$

as required.

Proof of Proposition 2. Setting $\psi_t^m = 0$ in (3.10), and using (3.12), we get

$$w_t (1 - \tau_t^w) \phi'(j_t^*) = c_t j_t^* \psi(1 + \tilde{\tau}_t^d)$$
(A.6)

Combining (A.3), (A.6), and using $1 + \tau_t^c = 1/(1 - \tau_t^w)$, we get

$$\frac{\tilde{\tau}_t^d}{1+\tilde{\tau}_t^d} = \frac{\left(\frac{\mu u_{lt}}{v_{gt}} - \tau_t^w w_t\right)}{w_t (1-\tau_t^w)} = (1+\tau_t^c) \frac{\mu u_{lt}}{w_t v_{gt}} - \tau_t^c \tag{A.7}$$

Using (A.1) in this last expression, we get

$$\frac{\tilde{\tau}_t^d}{1+\tilde{\tau}_t^d} = \frac{(1+\tau_t^c)}{1+H_l} A - \tau_t^c, \ A = \left(\frac{v_{gt} - u_{lt}/w_t}{v_{gt}}\right)$$
(A.8)

But, manipulation of (A.8) gives

$$\hat{\tau}_t^d \equiv (1 + \tau_t^c)(1 + \tilde{\tau}_d) - 1 = \frac{A}{1 + H_l - A}$$

Then, further rearrangement gives

$$\frac{\hat{\tau}_t^d}{1+\hat{\tau}_t^d} = \frac{A}{1+H_l}$$

as required. \Box

Proof of Proposition 3. (i) From (4.4), (4.8)-(4.11), we have:

$$\frac{W_{ct}}{W_{lt}} = \frac{u_{ct}}{u_{lt}} \frac{1 + \mu(1 + H_{ct})}{1 + \mu(1 + H_{lt})} = \frac{\xi_t + \xi_t^d K_t^d + \xi_t^m K_t^m}{f_{ht}\xi_t}$$

$$= \frac{1 + \psi K_t^d}{w_t}$$
(A.9)

And, from (3.8),(3.9):

$$\frac{u_{ct}}{u_{lt}} = \frac{1 + \psi K_t^d (1 + \tilde{\tau}_t^d)}{w_t (1 - \tau_t^w)}$$
(A.10)

So, combining (A.9), (A.10), setting $1 + \tau_t^c \equiv 1/(1 - \tau_t^w)$, and recalling that $\hat{\tau}_t^d = (1 + \tau_t^c)(1 + \tilde{\tau}_d) - 1$, we get

$$(\tau_t^c + \psi K_t^d \hat{\tau}_t^d) (1 + \mu (1 + H_{ct})) = (1 + \psi K_t^d) \,\mu (H_{lt} - H_{ct}) \tag{A.11}$$

Then, adding $(\tau_t^c + \psi K_t^d \hat{\tau}_t^d) \mu (H_{lt} - H_{ct})$ to both sides, and rearranging, we get:

$$\frac{\tau_t^c + \psi K_t^d \hat{\tau}_t^d}{1 + \psi K_t^d + \tau_t^c + \psi K_t^d \hat{\tau}_t^d} = \frac{\mu (H_{lt} - H_{ct})}{1 + \mu (1 + H_{lt})}$$

Then, using (A.1) to substitute out μ , and rearranging, we get (4.17) as required. **Proof of Proposition 6.** From (4.8), (3.7), we get

$$\frac{\beta^{t-1}W_{ct-1}}{\beta^t W_{ct}} = \frac{1}{\beta B_t} \frac{u_{ct-1}}{u_{ct}} = \frac{\xi_{t-1} + \xi_{t-1}^d K_{t-1}^d + \xi_{t-1}^m K_{t-1}^m}{\xi_t + \xi_t^d K_t^d + \xi_t^m K_t^m}$$

$$= \frac{\xi_{t-1}(1 + \psi K_{t-1}^d)}{\xi_t(1 + \psi K_t^d)}$$
(A.12)

using $\xi_t^d = \psi \xi_t, \xi_t^m = 0$ from (4.10),(4.11) in the second line, and where

$$B_t = \frac{1 + \mu(1 + H_{ct})}{1 + \mu(1 + H_{c,t-1})}$$

Moreover, from (4.13) and $f_{kt} - \delta = r_t$, we have:

$$\frac{\xi_{t-1}}{\xi_t} = 1 + f_{kt} - \delta = 1 + r_t \tag{A.13}$$

Combining (A.12) and (A.13), we get:

$$\frac{u_{ct-1}}{u_{ct}} = \beta B_t \frac{(1+\psi K_{t-1}^d)}{(1+\psi K_t^d)} (1+r_t)$$
(A.14)

Finally, from (3.8), (??), we get:

$$\frac{u_{ct-1}}{u_{ct}} = \beta (1 + (1 - \tau_t^r) r_t) \frac{1 + K_{t-1}^d \psi (1 + \tilde{\tau}_{t-1}^d)}{1 + K_t^d \psi (1 + \tilde{\tau}_t^d)}$$
(A.15)

Combining (A.14), (A.15), and eliminating $\frac{u_{ct-1}}{u_{ct}}$, we get

$$B_t \frac{(1+\psi K_{t-1}^d)}{(1+\psi K_t^d)} (1+r_t) = (1+(1-\tau_t^r)r_t) \frac{1+K_{t-1}^d\psi(1+\tilde{\tau}_{t-1}^d)}{1+K_t^d\psi(1+\tilde{\tau}_t^d)}$$
(A.16)

In the steady state, this reduces to $1 + r_t = 1 + (1 - \tau_t^r)r_t$ which of course, implies $\tau_t^r = 0$ as required. \Box

A.2. Calibration Equations

First, we have the market-clearing conditions for the intermediate good and labour;

$$c + \delta k + g + \psi d = h^{\alpha} k^{1-\alpha} \tag{A.17}$$

$$h = 1 - l - \frac{\gamma(j^*)^{\sigma+1}}{\sigma+1}$$
 (A.18)

where (A.17) follows directly from (3.13). Second, the firm's first-order conditions for labour and capital determine the factor prices:

$$w = \alpha \left(\frac{k}{h}\right)^{1-\alpha} \tag{A.19}$$

$$r = -\delta + (1 - \alpha) \left(\frac{h}{k}\right)^{\alpha} \tag{A.20}$$

To derive the steady-state household budget constraint from (3.5), set all variables independent of t, and set $\psi^m = \tau^r = 0$ from Propositions 1 and 3. This gives:

$$c + m(1 + \pi) + d(1 + \pi) + k^{H} =$$

$$w(1 - \tau^{w})h + m + (1 + \tilde{r})(1 + \pi)d + (1 + r)k^{H}$$
(A.21)

Cancelling terms in (A.21), we get

$$c + m\pi = w(1 - \tau^w)h + \tilde{r}(1 + \pi)d + rk^H$$

But, by definition, $k^H = k - d$, so

$$c + m\pi = w(1 - \tau^w)h + \tilde{r}(1 + \pi)d + r(k - d)$$

Also,
$$\pi = \frac{-r}{1+r}$$
, $\tilde{r} = r - \frac{\psi(1+\tau^d)}{1+\pi}$, so
 $c - \frac{mr}{1+r} = \frac{wh}{(1+\tau^c)} + (r(1+\pi) - \psi(1+\tau^d))d + r(k-d)$

Or,

$$c + (\psi(1+\tau^d) + r) d = w(1-\tau^w)h + \frac{r}{1+r}(m+d) + rk$$
 (A.22)

This is intuitive: the right-hand side says that total household income is income from labour plus income from capital plus a seigniorage subsidy (due to the negative inflation rate). The household first-order conditions (3.8)-(3.10) reduce to:

$$c^{-\theta} = \lambda (1 + \psi (1 + \tau^d) K^d) \tag{A.23}$$

$$Al^{-\eta} = \lambda w / (1 + \tau^c) \tag{A.24}$$

$$w\gamma(j^*)^{\sigma}/(1+\tau^c) = cj^*\psi(1+\tau^d)$$
 (A.25)

Next, the transaction constraints (3.3) reduce to

$$m = c(j^*)^2 \tag{A.26}$$

$$d = c \left(1 - (j^*)^2 \right)$$
 (A.27)

Finally, noting that $K^d = 1 - (j^*)^2$, and using (5.1), the optimal tax rules simplify to

$$\frac{\hat{\tau}^d}{1+\hat{\tau}^d} = \frac{1}{1+\eta h/l} \left(\frac{Bg^{-\phi} - Al^{-\eta}/w}{Bg^{-\phi}}\right)$$
(A.28)

$$\frac{\tau^c + \psi(1 - (j^*)^2)\hat{\tau}^d}{1 + \tau^c + \psi(1 - (j^*)^2)(1 + \hat{\tau}^d)} = \frac{\eta h/l + \theta}{1 + \eta h/l} \left(\frac{Bg^{-\phi} - Al^{-\eta}/w}{Bg^{-\phi}}\right)$$
(A.29)

So, we obtain 12 equations (A.17)-(A.20), (A.22)-(A.29) in 12 unknowns:

 $(c, l, h, k, g, \lambda, w, j^*, m, d, \hat{\tau}^d, \tau^c)$, and the parameters $(A, B, \eta, \theta, \phi, \alpha, \delta, \psi, \sigma, \gamma, r)$.

Oxford University Centre for Business Taxation Working Paper series recent papers

WP 14/22 Chris Sanchirico As American as Apple Inc: International tax and ownership authority

WP 14/19 Jörg Paetzold and Hannes *Taking the High Road? Compliance with commuter tax allowances and the role of evasion spillovers*

WP 14/18 David Gamage *How should governments promote distributive justice?: A framework for analyzing the optimal choice of tax instruments*

WP 14/16 Scott D Dyreng, Jeffrey L Hoopes and Jaron H Wilde *Public pressure and corporate tax behaviour*

WP 14/15 Eric Zwick and James Mahon *Do financial frictions amplify fiscal policy? Evidence from business investment stimulus*

WP 14/14 David Weisbach *The use of neutralities in international tax policy*

WP 14/13 Rita de la Feria Blueprint for reform of VAT rates in Europe

WP 14/12 Miguel Almunia and David Lopez Rodriguez *Heterogeneous responses to effective tax enforcement: evidence from Spanish firms*

WP 14/11 Charles E McLure, Jack Mintz and George R Zodrow *US Supreme Court unanimously chooses substance over form in foreign tax credit*

WP 14/10 David Neumark and Helen Simpson Place-based policies

WP 14/09 Johannes Becker and Ronald B Davies *A negotiation-based model of tax-induced transfer pricing*

WP 14/08 Marko Koethenbuerger and Michael Stimmelmayr *Taxing multinationals in the presence of internal capital markets*

WP 14/07 Michael Devereux and Rita de la Feria *Designing and implementing a destination-based corporate tax*

WP 14/05 John W Diamond and George R Zodrow *The dynamic economic effects of a US corporate income tax rate reduction*

WP 14/04 Claudia Keser, Gerrit Kimpel and Andreas Oesterricher *The CCCTB option – an experimental study*

WP 14/03 Arjan Lejour *The foreign investment effects of tax treaties*

WP 14/02 Ralph-C. Bayer Harald Oberhofer and Hannes Winner *The occurrence of tax amnesties: theory and evidence*

WP14/01 Nils Herger, Steve McCorriston and Christos Kotsogiannisz *Multiple taxes and alternative forms of FDI: evidence from cross-border acquisitions*

WP13/25 Michael Devereux, Niels Johannesen and John Vella *Can taxes tame the banks? Evidence from European bank levies*

WP13/24 Matt Krzepkowski *Debt and tax losses: the effect of tax asymmetries on the cost of capital and capital structure*

WP13/23 Jennifer Blouin, Harry Huizinga, Luc Laeven, Gaëtan Nicodème *Thin capitalization rules and multinational firm capital structure*

WP13/22 Danny Yagan *Capital tax reform and the real economy: the effects of the 2003 dividend tax cut*

WP13/21 Andreas Haufler and Christoph Lülfesmann *Reforming an asymmetric union: on the virtues of dual tier capital taxation*

WP13/20 Michael Blackwell *Do the haves come out ahead in tax litigation? An empirical study of the dynamics of tax appeals in the UK*

WP13/19 Johannes Becker and Ronald B Davies *Learning and international policy diffusion: the case of corporate tax policy*

WP13/18 Reuven S Avi-Yonah *And yet it moves: taxation and labour mobility in the 21st century*

WP13/17 Anne Brockmeyer *The investment effect of taxation: evidence from a corporate tax kink*

WP13/16 Dominika Langenmayr and Rebecca Lesterz Taxation and corporate risk-taking

WP13/15 Martin Ruf and Alfons J Weichenrieder *CFC legislation, passive assets and the impact of the ECJ's Cadbury–Schweppes decision*

WP13/14 Annette Alstadsæter and Martin Jacob *The effect of awareness and incentives on tax evasion*

WP13/13 Jarkko Harju and Tuomos Matikka *The elasticity of taxable income and income-shifting between tax bases: what is "real" and what is not?*

WP13/12 Li Liu and Andrew Harper *Temporary increase in annual investment allowance*

WP13/11 Alan J Auderbach and Michael P Devererux *Consumption and cash-flow taxes in an international setting*

WP13/10 Andreas Haufler and Mohammed Mardan *Cross-border loss offset can fuel tax competition*

WP13/09 Ben Lockwood How should financial intermediation services be taxed?

WP13/08 Dominika Langenmayr, Andreas Haufler and Christian J bauer *Should tax policy favour high or low productivity firms?*

WP13/07 Theresa Lohse and Nadine Riedel *Do transfer pricing laws limit international income shifting? Evidence from European multinationals*

WP13/06 Ruud de Mooij and Jost Heckemeyer *Taxation and corporate debt: are banks any different?*

WP13/05 Rita de la Feria EU VAT rate structure: towards unilateral convergence?

WP13/04 Johannes Becker and Melaine Steinhoff *Conservative accounting yields excessive risk-taking - a note*

WP13/03 Michael P.Devereux, Clemens Fuest, and Ben Lockwood *The Taxation of Foreign Profits: a Unified View*

WP13/02 Giorgia Maffini Corporate tax policy under the Labour government 1997-2010

WP13/01 Christoph Ernst, Katharina Richter and Nadine Riedel *Corporate taxation and the quality of research & development*

WP12/29 Michael P Devereux and Simon Loretz *What do we know about corporate tax competition?*

WP12/28 Rita de la Feria and Richard Krever *Ending VAT Exemptions: Towards A Post-Modern VAT*

WP12/27 Theresa Lohse, Nadine Riedel and Christoph Spengel *The Increasing Importance of Transfer Pricing Regulations – a Worldwide Overview*

WP12/26 Harry Huizinga, Johannes Voget and Wolf Wagner *Capital gains taxation and the cost of capital: evidence from unanticipated cross-border transfers of tax bases*

WP12/25 Harry Huizinga, Johannes Voget and Wolf Wagner *International taxation and cross border banking*

WP12/24 Johannes Becker and Nadine riedel Multinational Firms Mitigate Tax Competition

WP12/23 Michael Devereux, Li Liu and Simon Loretz *The Elasticity of Corporate Taxable Income: New Evidence from UK Tax Records*

WP12/22 Olivier Bargain, Mathias Dolls, Clemens Fuest, Dirk Neumann, Andreas Peichl, Nico Pestel, Sebastian Siegloch

Fiscal Union in Europe? Redistributive and Stabilising Effects of a European Tax-Benefit System and Fiscal Equalisation Mechanism

WP12/21 Peter Egger, Christian Keuschnigg, Valeria Merlo and Georg Wamser *Corporate taxes and internal borrowing within multinational firms*

WP12/20 Jarkko Harju and Tuomos Kosonen *The impact of tax incentives on the economic activity of entrepreneurs*

WP12/19 Laura Kawano and Joel slemrod *The effects of tax rates and tax bases on corporate tax revenues: estimates with new measures of the corporate tax base*

WP12/18 Giacomo Rodano, Nicolas Serrano-Velarde and Emanuele Tarantino *Bankruptcy law and the cost of banking finance*

WP12/17 Xavier Boutin, Giacinta Cestone, Chiara Fumagalli, Giovanni Pica and Nicolas Serrano-Velarde *The Deep pocket effect of internal capital markets*

WP12/16 Clemens Fuest, Andreas Peichl and Sebastian Siegloch *Which workers bear the burden of corporate taxation and which firms can pass it on? Micro evidence from Germany*

WP12/15 Michael P. Devereux Issues in the Design of Taxes on Corporate Profit

WP12/14 Alan Auerbach and Michael P. Devereux *Consumption Taxes In An International Setting*

WP12/13 Wiji Arulampalam, Michael P. Devereux and Federica Liberini *Taxes and the location of targets*

WP12/12 Scott Dyreng, Bradley Lindsey and Jacob Thornock *Exploring the role Delaware* plays as a tax haven

WP12/11 Katarzyna Bilicka and Clemens Fuest *With which countries do tax havens share information?*

WP12/10 Giorgia Maffini *Territoriality, Worldwide Principle, and Competitiveness of Multinationals: A Firm–level Analysis of Tax Burdens*

WP12/09 Daniel Shaviro The rising tax-electivity of US residency

WP12/08 Edward D Kleinbard Stateless Income

WP12/07 Vilen Lipatov and Alfons Weichenrieder *Optimal income taxation with tax competition*

WP12/06 Kevin S Markle *A Comparison of the Tax-motivated* Income Shifting of Multinationals in Territorial and Worldwide Countries

WP12/05 Li Liu *Income Taxation and Business Incorporation: Evidence from the Early Twentieth Century*

WP12/04 Shafik Hebous and Vilen Lipatov A Journey from a Corruption Port to a Tax Haven

WP12/03 Neils Johannesen Strategic line drawing between debt and equity

WP12/02 Chongyang Chen, Zhonglan Dai, Douglas A. Shackelford and Harold H. Zhang, *Does Financial Constraint Affect Shareholder Taxes and the Cost of Equity Capital?*

WP12/01 Stephen R. Bond and Irem Guceri, *Trends in UK BERD after the Introduction of R&D Tax Credits*