

ISSN: 2393-9583 (P)/ 2393-9591 (0)

An International Journal of Research in AYUSH and Allied Systems

Research Article

COMPARATIVE CLINICAL EVALUATION OF THE EFFECT OF *MATRAVASTI* AND *KATIVASTI* WITH *DHANVANTARA TAILA* AND *TILA TAILA* IN THE MANAGEMENT OF *GRIDHRASI VATA* VIS-A-VIS SCIATICA

Sidda Reddy Manasa^{1*}, A. Sankar Babu²

*¹P.G. Scholar, ²Professor and HOD., P.G. Department of Panchakarma, S.V. Ayurvedic College, Tirupati, Andhra Pradesh, India.

KEYWORDS:

Gridhrasi, Sciatica, Matravasti, Kativasti, Dhanvantara taila, Tila taila.

*Address for correspondence Dr Sidda Reddy Manasa

P.G. Scholar,

P.G. Department of Panchakarma, S.V. Ayurvedic College, Tirupati, Andhra Pradesh, India.

Email: manasa41tpt@gmail.com
Phone: +919989854948

.____

INTRODUCTION Gridhrasi is a Vata vyadhi, characterized by (pain), *Toda* (pricking pain), *Stambha* (stiffness), and Muhuspandanam (twitching pain) in waist, hip and back of the thigh, knee, calf and foot in Vataja type whereas Tandra (drowsiness), Gaurava (heaviness) and Arocaka (anorexia) in addition to them in Vata kaphaja type.[1] Sciatic neuralgia is defined as 'pain in the distribution of the sciatic nerve due to pathology of the nerve itself'.[2] In epidemiological studies of different populations, the prevalence of Sciatica symptoms reported, has varies from 1.6% in the general population to 43% in a selected working population.[3] In modern system of medicine there available modalities various management of Sciatica like conservative treatment (analgesics), epidural steroid injection and surgical treatment. All these modalities have their own

ABSTRACT

Many Vata vvadhi are described in Charaka Samhita which are classified into Nanatmaja and Samanyaja group. Gridhrasi is one among 80 Vataja nanatmaja vyadhi. This can be correlated with Sciatica in modern medicine. Panchakarma presents a unique approach of Ayurveda. Among the Panchakarma, Vasti karma is such a Chikitsa that is indicated in all the Vatavyadhi. Gridhrasi is a Vata vyadhi, in which local Samprapti is having quiet major importance. In the procedure of Kativasti, Snehana and Svedana occur simultaneously and locally. So Matravasti and Kativasti have an important role as both come under *Snehana* treatment and have been selected for the study. Dhanvantara taila is indicated in Vata vyadhi and Tila taila is Marutaghnam, so both the Taila are selected for the study. In the present clinical study, 60 patients with Gridhrasi under inclusion criteria are selected and divided into four groups. The treatment is for 14 days. The efficacy of treatment is assessed immediately after treatment and after 15 days of completion of treatment by objective parameters and by adopting scoring methods for the subjective parameters and the results are analyzed statistically by ANOVA test. The results of the study indicate that the 'p' value is highly significant to extremely significant in all the four groups in selected parameters.

limitations and complications. While in most of the Ayurvedic classical texts, principles of treatment and drugs for the management of this condition are described in detail and are proved to be effective on the same in different clinical trials. So the present study entitled "Comparative clinical evaluation of the effect of *Matravasti* and *Kativasti* with *Dhanvantara taila* and *Tila taila* in the management of *Gridhrasi vata* vis-a-vis Sciatica" has been selected. *Dhanvantara taila* is mentioned as *Sarvavata vikarajit* in *Astanga Hridayam Sarirasthana* 2nd chapter^[4] and *Tila taila* is described as *Marutaghnam* in *Charaka Samhita Sutra sthana* 13th chapter.^[5]

Aims and Objectives

To evaluate the effect of *Matravasti* with *Dhanvantara taila* and *Tila taila* in *Gridhrasi*.

- To evaluate the effect of *Kativasti* with *Dhanvantara taila* and *Tila taila* in *Gridhrasi*.
- To compare the effect of *Matravasti* and *Kativasti* with *Dhanvantara taila* and *Tila taila* in *Gridhrasi*.

MATERIALS AND METHODS

The patients who have attended the OPD and IPD of the Pancakarma department of S.V. Ayurvedic Hospital, Tirupati between 20 to 60 years of age having the complaints of low back pain radiating to one or both the lower limbs, are screened. Total patients are randomly allocated into four groups.

Materials used to administer Matravasti

Vastiyantra, Mortar and pestle, Disposable gloves, Oil (*Dhanvantara taila / Tila taila*). Materials used to administer *Kati vasti: Mashapishti*, Oil (*Dhanvantara taila / Tila taila*), Steel ring.

Plan of Study

After diagnosis, total 60 patients of *Gridhrasi* were randomly divided into following four groups.

- 1. Group A: *Matravasti* with *Dhanvantara taila* for 14 days.
- 2. Group B: *Matravasti* with *Tila taila* for 14 days.
- 3. Group C: *Kati vasti* with *Dhanvantara taila* for 14 days.
- 4. Group D: *Kati vasti* with *Tila taila* for 14 days.

	Terr Title Center 101 21 cicly of
Inclusion Criteria	Exclusion Criteria
 Age between 20 to 60 years Presence of clinical features of <i>Gridhrasi</i> like <i>ruk</i>, <i>stambha</i> etc. 	 Psychiatric disorders Pott's spine Post spinal surgical case Space occupying lesions of brain Severe systemic disorders Malignancy

Parameters for Assessment

Objective parameters

- 1. Angle of Straight Leg Raising Test
- 2. Modified Oswestry Low Back Pain Disability Questionnaire (0 -50)
- 3. Roland Morris Low Back Pain and Disability Questionnaire (0 24)
- 4. Walking time average (in seconds)

Subjective parameters

- 1. Sthambha (stiffness) (0 4)
- 2. Ruk (pain) (0 4)
- 3. *Toda* (pricking sensation) (0 4)
- 4. *Grihnati* (tightness) (0 4)
- 5. *Spandana* (twitching) (0 4)
- 6. *Tandra* (drowsiness) (0 3)

- 7. Gaurava (heaviness) (0 3)
- 8. *Aruchi* (anorexia) (0 3)

Assessment was done three times i.e. initially before undergoing medical intervention (0th day), immediately after the completion of treatment (15th day) and after 15 days of completion of treatment (30th day).

OBSERVATIONS

- Among the 60 patients included in the study, 20 patients (33.33%) belong to the age group of 41-50 years, 20 patients (33.33%) belong to the age group of 51-60 years and 14 patients (23.33%) belong to 31-40 age group, 6 patients (10%) represent the age group 20-30 years.
- ➤ 18 (30%) patients are male and remaining 42 (70%) patients are female.
- ➤ Married patients are 53 (88.33%), Unmarried are 4 (6.66%), and Widow 3 (5%).
- ➤ Maximum number of the patients are Hindu, 56 (93.33%). Muslim and Christian patients are 2 (3.33%) in number in either groups.
- Maximum number of patients, 22 (36.66%) in number are primary educated, the number of high school educated patients are 17 (28.33%), Registered graduates are 20 (33.33%), Post graduates are only 1 (1.66%) in number.
- Maximum patients registered in the study are house wives i.e. 32 (53.33%), involved in field work with physical labour are 18 (30%) and least number of patients, 10 (16.66%) are doing field work with intellect.
- ➤ 46 (76.66%) are with mixed dietary habit, 14 (23.33%) are vegetarian.
- ➤ Vata-pitta prakruti are 15 (25%), Vata-kapha are 19 (31.66%) and Pitta-kapha are 10 (16.66%). Vata prakruti are 6 (10%) and Pitta prakruti are 3 (5%) and Kapha are 7 (11.66%).
- ➤ 14 (23.33%) patients are suffering for the last 6 months or less period. 12 (20%) patients are suffering since >6 months to 1 Year. 13 (21.66%) patients developed the symptoms between 1 year to 2 years. 8 (13.33%) patients are having chronicity of 2 to 3 years. 13 (21.66%) patients are suffering from >3 years.
- ➤ In 39 (65%) single lower limb is affected by the radiating pain, in 21 (35%) patients both the lower limbs are affected by the pain.
- ➤ 46 (76.66%) patients have normal gait, 14 (23.33%) patients have abnormal gait.
- ➤ 26 (43.33%) patients have some h/o trauma involving low back followed by development of symptoms. In 34 (56.66%) patients, symptoms were developed without h/o trauma.

All the patients (100%) in the present study have *Ruk* as their main symptom. *Stambha* is symptom found in 52 (86.66%) patients, 47 (78.33%) patients have *Gaurava*, *Toda* is

present in 31 (51.66%), *Grihnati* is present in 38 (63.33%), *Aruchi* is present in 10 (16.66%), 7 (11.66%) patients have *Tandra* and *Spandana* is present in only 2 (3.33%) patients.

RESULTS

Table 1: Effect of *Matravasti* and *Kati vasti* with *Dhanvantara taila* and *Tila taila* on SLRT 15th day

	М	ean ± SD				
Group	0 th day(before treatment)	15 th day(Immediately after treatment)	MD	q	P value	Remark
Group-A	55.33±	72±	16.66	9.865	<0.001	***
Group-A	16.308	9.599	10.00	7.003	~0.001	
Croup P	55.66±	70.66±	15.00	13.161	<0.001	***
Group-B	13.075	10.99	13.00	13.101	<0.001	
Crown C	57.33±	74.66±	17.33	12.942	<0.001	***
Group-C	11.932	7.666	17.33	12.942	<0.001	
Group-D	55.33±	70±	14.667	11.564	< 0.001	***
	14.936	13.093				

Table 2: Effect of Matravasti and Kati vasti with Dhanvantara taila and Tila taila on SLRT 30th day

		Mean ± SD				
Group	0th day(before treatment)	30th day(follow up after 15 days of completion of treatment)	MD	q	P value	Remark
Group-A	55.33± 16.308	74± 12.130	18.66	11.048	<0.001	***
Group-B	55.66± 13.075	73.33± 9.940	17.67	15.501	<0.001	***
Group-C	57.33± 11.932	72± 8.824	14.667	10.951	<0.001	***
Group-D	55.33±	69.33±				
	14.936	13.345	14.00	11.039	< 0.001	***

Table 3: Effect of *Matravasti* and *Kati vasti* with *Dhanvantara taila* and *Tila taila* on Modified Oswestry Low Back Pain Disability Questionnaire on 15th day

Group	M	MD	q	P value	Remark	
	0th day(before treatment)	15th day(Immediately after treatment)				
Group-A	26.8± 7.821	14.53± 5.027	12.267	13.464	<0.001	***
Group-B	25± 5.892	14.2± 4.443	10.80	23.211	<0.001	***
Group-C	26.66± 6.630	15.133± 2.560	11.533	14.284	<0.001	***
Group-D	30.4± 6.022	19.4± 5.642	11	22.710	<0.001	***

Table 4: Effect of *Matravasti* and *Kati vasti* with *Dhanvantara taila* and *Tila taila* on Modified Oswestry Low Back Pain Disability Questionnaire 30th day

		Mean ± SD					
Group	Oth day (before treatment)	30th day(follow up after 15 days of completion of treatment	MD	q	P value	Remark	
Group-A	26.8±	14.53±	12.267	12.464	<0.001	***	
	7.821	4.307	12.207	13.464	<0.001		
Group-B	25±	14.2±	10.80	23.211	<0.001	***	
	5.892	4.931	10.60	23.211	<0.001		
Group-C	26.66±	16.466±	16.466±	12.633	40.001	***	
	6.630	2.875	10.200	12.033	<0.001		
Group-D	30.4±	20.733±	9.733	19.974	<0.001	***	
	6.022	6.319					

Table 5: Effect of *Matravasti* and *Kati vasti* with *Dhanvantara taila* and *Tila taila* on Roland Morris Disability Questionnaire 15th day

		Disability Questionnane	,			
	М	Mean ± SD				
Group	0th day(before treatment)	15th day(Immediately after treatment)	MD	q	P value	Remark
Group-A	13.6± 3.180	6.466± 1.356	7.133	18.223	<0.001	***
Group-B	12.666± 2.554	6.733± 1.580	5.933	18.773	<0.001	***
Group-C	14.73± 3.240	7.8± 1.935	6.933	24.827	<0.001	***
Group-D	16.133± 2.900	9.733± 2.017+DHARA	6.400	26.724	<0.001	***

Table 6: Effect of *Matravasti* and *Kati vasti* with *Dhanvantara taila* and *Tila taila* on Roland Morris Disability Questionnaire 30th day

		Mean ± SD				
Group	0th day(before treatment)	30th day(follow up after 15 days of completion of treatment	MD	q	P value	Remark
Group-A	13.6± 3.180	7.4± 1.805	6.200	15.839	<0.001	***
Group-B	12.666± 2.554	7.733± 2.154	4.933	15.609	<0.001	***
Group-C	14.73± 3.240	9.333± 2.160	5.400	19.336	<0.001	***
Group-D	16.133± 2.900	10.866± 2.295	5.267	21.991	<0.001	***

Table 7: Effect of Matravasti and Kati vasti with Dhanvantara taila and Tila taila on Walking time on 15th day

	Mean ± SD					
Group	0th day (before treatment)	15th day(Immediately after treatment)	MD	q	P value	Remark
Group-A	14± 2.035	10.8± 1.207	3.200	11.225	<0.001	***
Group-B	14± 2.035	11.26± 1.580	2.733	11.259	<0.001	***
Group-C	14± 2.854	11.466± 1.642	2.533	8.869	<0.001	***
Group-D	13.73± 1.710	11.66± 1.877	2.06	10.186	<0.001	***

Table 8: Effect of Matravasti and Kati vasti with Dhanvantara taila and Tila taila on Walking time 30th day

		Mean ± SD				-
Group	0th day(before treatment)	30th day(follow up after 15 days of completion of treatment	MD	q	P value	Remark
Group-A	14± 2.035	11.2± 1.373	2.800	9.822	<0.001	***
Group-B	14± 2.035	11.86± 1.356	2.133	8.787	<0.001	***
Group-C	14± 2.854	12.33± 2.127	1.667	5.835	<0.001	***
	13.73±	12.33±	À			
Group-D	1.710	2.350	1.400	6.900	<0.001	***

Table 9: Effect of Matravasti and Kati vasti with Dhanvantara taila and Tila taila on Ruk on 15th day

	Me	ean ± SD				
Group	0th day (before treatment)	15 th day (Immediately after treatment)	MD	q	P value	Remark
Group-A	3.466± 0.516	1.266± 0.7037	2.200	17.700	<0.001	***
Group-B	3.2± 0.414	1.4± 0.736	1.800	16.461	<0.001	***
Group-C	3.333± 0.488	1.4± 0.9103	1.933	15.397	<0.001	***
Group-D	3.466± 0.516	1.733± 0.7988	1.733	17.567	<0.001	***

Table 10: Effect of Matravasti and Kati vasti with Dhanvantara taila and Tila taila on Ruk on 30th day

Table 10	. Ellect of Muti avasti	anu Kuti vusti with Dhunvuntui u	tunu anu 1	na tana on	NUK UII SU	ui uay
		Mean ± SD				
Group	0th day(before treatment)	30th day(follow up after 15 days of completion of treatment	MD	q	P value	Remark
Group-A	3.466± 0.516	1.8± 0.560	1.66	13.409	<0.001	***
Group-B	3.2± 0.414	1.933± 0.593	1.267	11.583	<0.001	***
Group-C	3.333± 0.488	2± 0.6547	1.333	10.618	<0.001	***
Group-D	3.466± 0.516	2.333± 0.617	1.133	11.486	<0.001	***

Table 11: Effect of Matravasti and Kati vasti with Dhanvantara taila and Tila taila on Stambha on 15th day

	M	ean ± SD				
Group	0th day(before treatment)	15th day(Immediately after treatment)	MD	q	P value	Remark
Group-A	1.733± 1.100	0.466± 0.639	1.262	9.127	<0.001	***
Group-B	1.33± 0.9759	0.266± 0.4577	1.067	9.755	<0.001	***
Group-C	1.466± 0.7432	0.266± 0.4577	1.200	14.815	<0.001	***
Group-D	1.8± 1.082	0.666± 0.816	1.133	9.413	<0.001	***

Table 12: Effect of Matravasti and Kati vasti with Dhanvantara taila and Tila taila on Stambha on 30th day

	Mean ± SD					
Group	0th Day	30th day(follow up after 15 days of completion of treatment	MD	q	P value	Remark
Group-A	1.733± 1.100	0.666± 0.617	1.067	7.686	<0.001	***
Group-B	1.33± 0.9759	0.466± 0.6399	0.8667	7.926	<0.001	***
Group-C	1.466± 0.7432	0.533± 0.6399	0.933	11.523	<0.001	***
Group-D	1.8± 1.082	1.066± 0.9612	0.733	6.091	<0.001	***

Table 13: Effect of Matravasti and Kati vasti with Dhanvantara taila and Tila taila on Gaurava on 15th day

	Me	}				
Group	0th day(before treatment)	15th day(Immediately after treatment)	MD	q	P value	Remark
Group-A	1.066± 0.457	0.066± 0.258	1.00	10.801	<0.001	***
Group-B	0.666± 0.4880	0.133± 0.3519	0.533	5.237	<0.01	**
Group-C	1± 0.7559	0.1	0.9	8.493	<0.001	***
	1.066±	0.4±	20.666			
Group-D	0.798	0.6325		5.662	< 0.01	**

Table 14: Effect of Matravasti and Kati vasti with Dhanvantara taila and Tila taila on Gaurava on 30th day

	Mean ± SD					
Group	0th day (before treatment)	30th day(follow up after 15 days of completion of treatment	MD	q	P value	Remark
Group-A	1.066± 0.457	0.266± 0.457	0.800	8.641	<0.001	***
Group-B	0.666± 0.4880	0.266± 0.4577	0.400	3.928	<0.05	*
Group-C	1± 0.7559	0.466± 0.516	0.533	4.530	<0.01	**
Group-D	1.066± 0.798	0.6± 0.8281	20.4667	3.964	<0.05	*

Table 15: Effect of Matravasti and Kati vasti with Dhanvantara taila and Tila taila on Toda on 15th day

	M			P		
Group	0th day(before treatment)	15th day(Immediately after treatment)	MD	q	value	Remark
Group-A	0.8± 0.861	0.2± 0.414	0.600	5.281	<0.01	**
Group-B	0.333± 0.6172	0.066± 0.2582	0.2667	3.908	<0.05	*
Group-C	0.866± 0.7432	0.2666± 0.4577	0.600	4.878	<0.01	**
	0.933±	0.4±	20.533			
Group-D	1.033	0.632		5.691	< 0.01	**

Table 16: Effect of Matravasti and Kati vasti with Dhanvantara taila and Tila taila on Toda on 30th day

Group	0th day(before treatment)	30th day(follow up after 15 days of completion of treatment	MD	q	P value	Remark
Group-A	0.8± 0.861	0.266± 0.4577	0.5333	4.694	<0.01	**
Group-B	0.333± 0.6172	0.066± 0.2582	0.2667	3.908	<0.05	*
Group-C	0.866± 0.7432	0.4± 0.5071	0.4667	3.794	<0.05	*
Group-D	0.933± 1.033	0.533± 0.743	20.400	4.268	<0.05	*

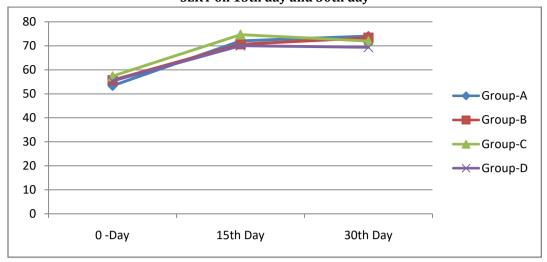
Table 17: Effect of Matravasti and Kati vasti with Dhanvantara taila and Tila taila on Grihnati on 15th day

Group	M	MD	q	P value	Remark	
	Oth day (before treatment)	15th day (Immediately after treatment)				
Group-A	0.933±	0.266±	0.666	5.774	<0.001	***
	0.7037	0.4577				
Group-B	0.733±	0.333±	0.400	4.243	< 0.05	*
	1.033	0.723				
Group-C	0.933±	0.333±	0.600	6.874	<0.001	***
	0.7988	0.4880				
	1.2±	0.666±	20.533			
Group-D	1.082	0.8165		4.877	<0.01	**

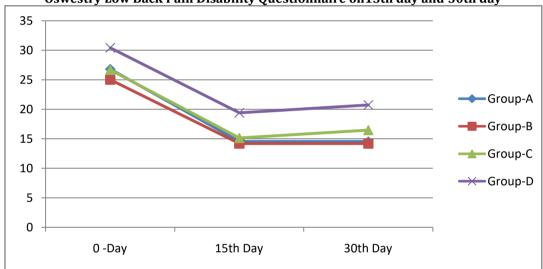
Table 18: Effect of Matravasti and Kati vasti with Dhanvantara taila and Tila taila on Grihnati on 30th day

		Mean ± SD				
Group	Oth day (before treatment)	30th day (follow up after 15 days of completion of treatment	MD	q	P value	Remark
Group-A	0.933± 0.7037	0.4± 0.5071	0.533	4.619	<0.01	**
Group-B	0.733± 1.033	0.333± 0.617	0.400	4.243	<0.05	*
Group-C	0.933± 0.7988	0.533± 0.6399	0.400	4.583	<0.01	**
Group-D	1.2±	0.8±	20.400	3.658	< 0.05	*
	1.082	0.7746				

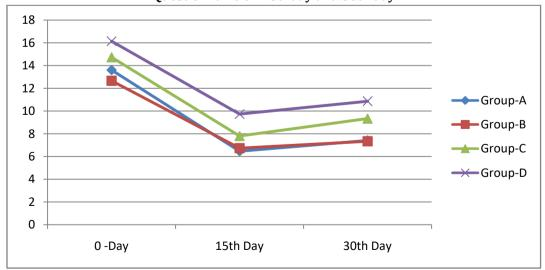
Graph 1: Effect of *Matravasti* and *Kati vasti* with *Dhanvantara taila* and *Tila taila* on SLRT on 15th day and 30th day



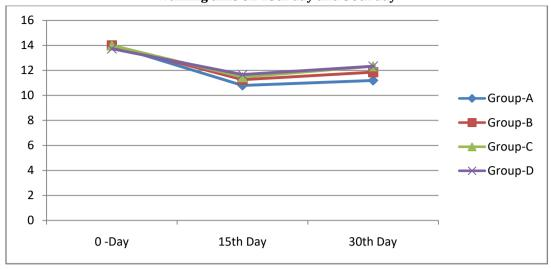
Graph 2: Effect of *Matravasti* and *Kati vasti* with *Dhanvantara taila* and *Tila taila* on Modified Oswestry Low Back Pain Disability Questionnaire on 15th day and 30th day



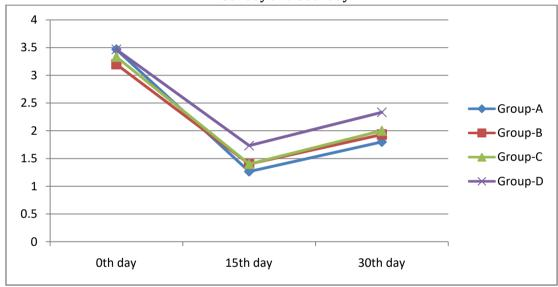
Graph 3: Effect of *Matravasti* and *Kati vasti* with *Dhanvantara taila* and *Tila taila* on Roland Morris Disability Questionnaire on 15thday and 30th day



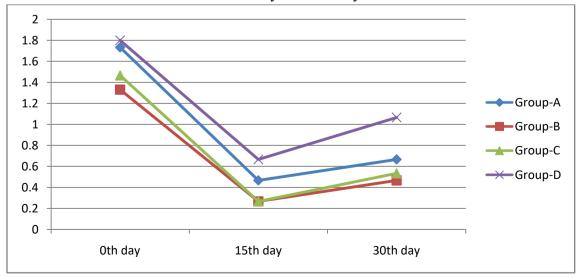
Graph 4: Effect of *Matravasti* and *Kati vasti* with *Dhanvantara taila* and *Tila taila* on Walking time on 15th day and 30th day



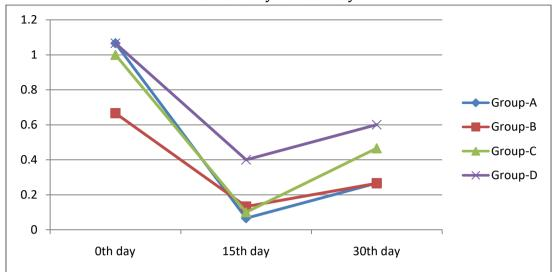
Graph 5: Effect of *Matravasti* and *Kati vasti* with *Dhanvantara taila* and *Tila taila* on *Ruk* on 15th day and 30th day



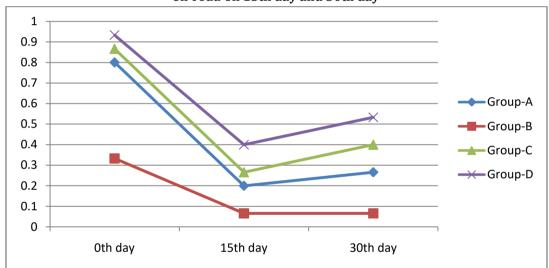
Graph 6: Effect of *Matravasti* and *Kati vasti* with *Dhanvantara taila* and *Tila taila* on *Stambha* on 15th day and 30th day



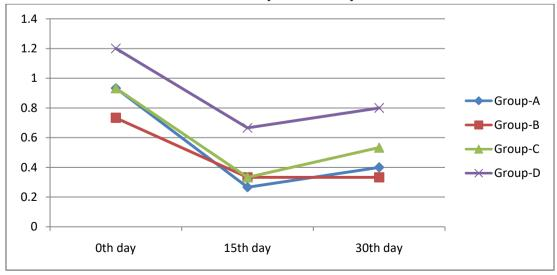
Graph 7: Effect of *Matravasti* and *Kati vasti* with *Dhanvantara taila* and *Tila taila* on *Gaurava* on 15th day and 30th day



Graph 8: Effect of *Matravasti* and *Kati vasti* with *Dhanvantara taila* and *Tila taila* on *Toda* on 15th day and 30th day



Graph 9: Effect of *Matravasti* and *Kati vasti* with *Dhanvantara taila* and *Tila taila* on *Grihnati* on 15th day and 30th day



The effect of *Matravasti* and *Kati vasti* with *Dhanvantara taila* and *Tila taila* on the symptoms *Aruchi, Tandra, Spandana* are statistically insignificant on 15th day and on 30th day with p value > 0.05.

DISCUSSION

Effect on SLRT

> The effect of Matravasti with Dhanvantara taila and with Tila taila on SLRT on 15th day (immediately after treatment) and on 30th day (follow up after 15 days of completion of treatment) is highly significant. On the other hand Kati vasti with Dhanvantara taila and Tila taila 15th day and on 30th day, also shown highly significant improvement. Statistically the results of the comparisons are not significant as results obtained in all four groups are approximately similar. But when mean differences are compared Kati vasti with Dhanvantara taila (Group C) has shown better results than other groups on 15th day on SLRT. On 30th day, Matravasti with Dhanvantara taila (Group A) has shown better results than other groups. Group B (Matravasti with Tila taila) has also shown good result but lesser when compared to Group A on 30th day

Effect on Modified Oswestry Low Back Pain Disability Questionnaire

➤ The effect of Matravasti with Dhanvantara taila and with Tila taila on 15th day and on 30th day has given highly significant improvement. Also Kati vasti with Dhanvantara taila and Tila taila 15th day and on 30th day, shown highly significant improvement. On 15th day and 30th day Group A and Group B are statistically significant when compared to Group D. As results obtained are approximately similar, statistically the other comparisons are not significant on 15th day and 30th day. When mean differences are compared, Matravasti with Dhanvantara taila (Group A) given better results when compared to other groups on 15th day and on30th day. Next to Group A, Group B (Matravasti with Tila taila) has shown better results.

Effect on Roland Morris Disability Ouestionnaire

> The effect of both the procedures Matravastiand Kati vasti with both the Taila i.e., Dhanvantara tailaand Tila taila, on 15th day and on 30th day is highly significant. The effect of Dhanvantara taila Matravasti (Group A) is better than other three groups because mean difference in Group- A patients is more than Group B, Group C and Group D. Group A (Dhanvantara taila Matravasti) and Group B (Tila taila Matravasti) have shown highly significant result when compared to Group D (Tila taila Kati Vasti) on 15th day and on 30th day. Group C is statistically significant when compared to Group D on 15th day. Remaining comparisons are statistically insignificant as their results are approximately similar.

Effect on Walking Time

➤ All the four groups Group A, Group B, Group C and Group D have shown statistically highly significant change in walking time on 15th day and on 30th day Group A has shown better results on 15th day and 30th day when mean differences are compared. Next to group A, Group B has shown good results on 15th day and 30th day. In between the group comparison statistically significant changes are not observed as the results obtained in all four groups are approximately similar in walking time.

CONCLUSION

Gridhrasi has been considered as a major problem to the physicians since time immemorial. It can be equated with Sciatica or Sciatic syndrome in modern parlance. Modern treatment of Sciatica is not very satisfactory and is often associated with serious side effects. Thus Ayurvedic treatment measures need clinical trials to revalidate the efficacy. Matravasti and Kativasti are the two simple procedures which are Antahparimarjanachikitsa and Bahirparimarjana chikitsa respectively. As these two procedures come under the category of Sneha Cikitsa, they can be advised in Vata Vyadhi especially in Gridhrasi vata. Dhanvantara taila and Tila taila are selected for the present study. Both the *Taila* have *Vatahara* property, easily available and cost effective. Therefore the present study was aimed to find out the effect and compare the effect of Matravasti and Kativasti with Dhanvantara taila and Tila taila in the management of Gridhrasi vata. The clinical study was conducted in 60 patients divided into 4 groups. *Matravasti* with *Dhanvantara* taila in group-A, Matravasti with Tila taila in group-B, Kativasti with Dhanvantara taila in group-C and *Kativasti* with *Tila taila* in group D. Assessment was done initially before the medical intervention (0th day), immediately after the completion of treatment (15th day) and after 15 days of completion of treatment (30th day). The results were analyzed statistically and significant improvement after treatment (15th day) and also after 15 days of completion of treatment (30th day) was found in all four groups. When compared in between the groups Kati vasti with Tila taila has better result than Matravasti with Tila taila, Kati vasti with Dhanvantara taila has better result than Kati vasti with Tila taila and Matravasti with Dhanvantara taila has better result than all the other three groups in the management of *Gridhrasi* (Group A > Group C > Group D> Group B).

REFERENCES

- 1. R.K. Sharma and Bhagwan Dash, Agnivesa, Charakan Samhita, text with English translation & critical exposition based on Cakrapanidatta's Ayurveda Dipika; Vol-5, Chikitsa sthana-28, verse no-56, 57; Varanasi, Chaukhamba Sanskrit studies, 2009.p.35.
- 2. British Journal of Anaesthesia 99 (4): 461–73 (2007)doi:10.1093/bja/aem238 Advance Access publication August 17, 2007.
- 3. Konstantinou K, Dunn KM (2008) Sciatica: Review of epidemiological studies and

- Prevalence estimates. Spine (Phila Pa 1976) 33: 2464-2472.
- 4. Pt. Hari Sastri Bhishgacarya, Srimad Vagbhatavirachita, Astanga Hridayam, with Sarvangasundara of Arunadatta and Ayurveda Rasayana of Hemadri commentaries, Sarira sthana-2, verse no.47 to 52; Varanasi, Chaukhamba Krishna Das Academy, 2009. p.383.
- 5. R.K. Sharma and Bhagwan Dash, Agnivesa, Charaka Samhita, text with English translation & critical exposition based on Cakrapanidatta's Ayurveda Dipika; Vol-1, Sutra sthana-13, verse no-15; Varanasi, Chaukhamba Sanskrit studies, 2009. p.248.

Cite this article as:

Sidda Reddy Manasa, A. Sankar Babu. Comparative Clinical Evaluation of the Effect of Matravasti and Kativasti with Dhanvantara Taila and Tila Taila in the Management of Gridhrasi Vata vis-a-vis Sciatica AYUSHDHARA, 2017;4(5):1326-1337.

Disclaimer: AYUSHDHARA is solely owned by Mahadev Publications - A non-profit publications, dedicated to publish quality research, while every effort has been taken to verify the accuracy of the content published in our Journal. AYUSHDHARA cannot accept any responsibility or liability for the articles content which are published. The views expressed in articles by our contributing authors are not necessarily those of AYUSHDHARA editor or editorial board members.

