ACTA RADIOLÓGICA PORTUGUESA January-April 2020 | Vol 32 nº 1 | 15

ARP Case Report nº 19: What is your diagnosis?

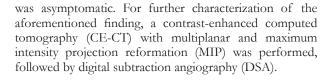
Caso Clínico ARP nº 19: Qual o seu diagnóstico?

Manuel Cruz, João Facas, Paulo Donato

Serviço de Imagem Médica, Centro Hospitalar e Universitário de Coimbra, Coimbra, Portugal

Case Presentation

A 4-year-old male child was referred to our department with an incidental finding reported on an abdominal ultrasound which was performed during the diagnostic workup of an interauricular communication. The patient



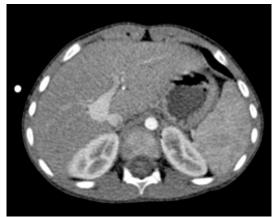


Figure 1



Figure 2



Figure 3

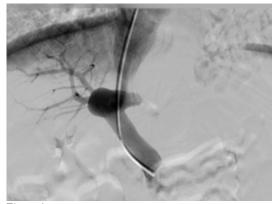


Figure 4

Send your answer containing the diagnosis (s) to the email address <u>actarp.on@gmail.com</u>. The names of the authors of the correct answers will be published in the next issue of the ARP in the case solution.