#### ORIGINAL RESEARCH

# **Indirect Genetic Effects for Growth Rate in Domestic Pigs Alter** Aggressive and Manipulative Biting Behaviour

Irene Camerlink · Winanda W. Ursinus · Piter Bijma · Bas Kemp · J. Elizabeth Bolhuis

Received: 5 March 2014/Accepted: 4 August 2014 © The Author(s) 2014. This article is published with open access at Springerlink.com

**Abstract** Indirect genetic effects (IGEs) are heritable effects of an individual on phenotypic values of others, and may result from social interactions. We determined the behavioural consequences of selection for IGEs for growth (IGEg) in pigs in a  $G \times E$  treatment design. Pigs (n = 480) were selected for high versus low IGEg with a contrast of 14 g average daily gain and were housed in either barren or straw-enriched pens (n = 80). High IGEg pigs showed from 8 to 23 weeks age 40 % less aggressive biting (P = 0.006), 27 % less ear biting (P = 0.03), and 40 % less biting on enrichment material (P = 0.005). High IGEg pigs had a lower tail damage score (high 2.0; low 2.2; P = 0.004), and consumed 30 % less jute sacks (P = 0.002). Selection on high IGEg reduced biting behaviours additive to the, generally much larger, effects of straw-bedding (P < 0.01), with no G  $\times$  E interactions. These results show opportunities to reduce harmful biting behaviours in pigs.

Edited by Stephen Maxson.

I. Camerlink (⋈) · W. W. Ursinus · B. Kemp · J. E. Bolhuis Department of Animal Sciences, Adaptation Physiology Group, Wageningen University, PO Box 338, 6700 AH Wageningen, The Netherlands

e-mail: irene.camerlink@sruc.ac.uk

Published online: 17 September 2014

I. Camerlink · P. Bijma Department of Animal Sciences, Animal Breeding and Genomics Centre, Wageningen University, PO Box 338, 6700 AH Wageningen, The Netherlands

W. W. Ursinus Animal Behaviour and Welfare, Wageningen UR Livestock Research, PO Box 65, 8200 AB Lelystad, The Netherlands

**Keywords** Behaviour · Indirect genetic effects · Genotype-environment interaction · Pig · Tail biting · Response to selection

#### Introduction

Social interactions among individuals may affect a variety of phenotypic traits (e.g. Frank 2007). If these social effects on others are heritable they may affect response to selection, and thereby alter the outcome of both evolutionary processes in natural populations, and artificial selection programs in agriculture (e.g. Griffing 1967; Bijma and Wade 2008; McGlothlin et al. 2010). The impact of social interactions on response to selection can be studied within the framework of indirect genetic effects (IGEs). An indirect genetic effect (IGE), also known as an associative, social-, or competitive genetic effect, or a social breeding value, is a heritable effect of an individual on the trait values of its social partners (Griffing 1967; Moore et al. 1997). For example, an individual may reduce the growth of its social partners because it carries genes making it highly competitive. IGEs are relevant both for the evolution of natural populations, and for response to artificial selection in domestic and agricultural populations, ranging from trees to laboratory animals and livestock (Wolf et al. 1998; Bijma 2011). Theory predicts that IGEs affect the response to selection (Griffing 1967; Moore et al. 1997; Bijma et al. 2007), and there is a growing body of evidence for the existence of IGEs (e.g. Peeters et al. 2012; Alemu et al. 2014). Studies indicate that competitive, aggressive, or injurious behaviours, but also cooperation, may underlie the observed IGEs (Agrawal et al. 2001; Mutic and Wolf 2007; Wilson et al. 2009; Rodenburg et al. 2010; Alemu et al. 2014). The link between IGEs and behaviour is



especially relevant to livestock populations, where behaviour is an important component of animal welfare. First selection experiments in poultry yielded promising results on production and behaviour (e.g. Muir 1996; Rodenburg et al. 2010; Muir et al. 2013), and revealed changes in the neuroendocrine system of laying hens (reviewed in Cheng 2010). Yet, animal scientists are only at the start of discovering mechanisms underlying IGEs, and there is an urge for more empirical research (Wilson 2013).

In domestic pigs (*Sus scrofa*), IGEs affect growth rate (here denoted as IGEg), meaning that pigs differ in the heritable effect they express on the growth rate of their pen mates (e.g. Bergsma et al. 2013). Commercially kept pigs have been selected primarily for growth rate and are kept in barren environments, which both may have increased competitive and aberrant behaviour (Rodenburg and Turner 2012). Aberrant behaviour, such as repeatedly chewing on tails or ears of group mates is in some pig breeds heritable (Breuer et al. 2005), may harm growth and health of the bitten animal, and is considered a severe welfare problem in pig husbandry (e.g. Schrøder-Petersen and Simonsen 2001). Selection on IGEg might contribute to a solution to simultaneously improve both productivity and welfare (Rodenburg et al. 2010).

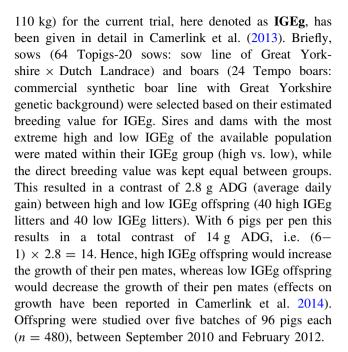
Consequences of selection for IGEg on the behavioural repertoire of pigs are largely unknown, as well as the potential dependency of IGEg on the environment. The genetic disposition for certain behaviours, for example aggression, may be expressed differently depending on the environment (e.g. Barr et al. 2003). It is therefore important to consider genotype-environment interactions ( $G \times E$ ) to assess whether changes due to selection for IGEs are consistent across environments (Danielson-François et al. 2009).

The objective was to study whether selection for IGEs for growth (IGEg) alters the behaviour of pigs, and whether interactions exist between IGEg and the environment regarding behaviour. This was investigated in a one generation selection experiment whereby pigs were divergently selected for IGEg, and housed in contrasting conditions (barren versus straw-enriched) that were expected to yield differences in behaviour. This is one of the first selection experiments on IGEs in a large mammal. The results will provide insight in the mechanisms underlying IGEs for growth, and in the potential of selection on IGEs to improve social interactions between group living animals.

# **Materials and Methods**

Genetic Selection on IGE for Growth (IGEg)

Background information on IGEs, and the estimation of IGEs for growth during the finishing phase (from 25 to



#### Animals and Housing

Piglets were born in conventional farrowing pens with farrowing crates (TOPIGS experimental farm, Beilen, The Netherlands). Tails and teeth were kept intact. Male piglets were castrated (at 3 days of age) because IGEg have currently been estimated on gilts and castrated males. Cross fostering was applied only if litter sizes exceeded 14 piglets, and always within the same IGEg group. At  $\sim 14$  days of age, piglets were subjected to the backtest to assess their coping style (Hessing et al. 1993). Classification of piglets based on their response in the backtest, for which no relationship with IGEg was found (Reimert et al. 2013), was used to standardize group composition with regard to coping style. Piglets were weaned at 26 days of age, whereby maximum eight piglets per sow were selected. Selection was based on good health, sex (1:1), and backtest response (to the ratio of the tested population). Selected piglets (n = 480 in total) were transported to experimental farm De Haar (Wageningen, The Netherlands).

From weaning to slaughter (4–23 week of age), a  $2 \times 2$  experimental arrangement was applied with IGEg (low vs. high) and housing conditions (barren vs. enriched) as factors at the pen level. Pigs were housed with six per pen, leading to 80 pens in total. Group composition was balanced for sex (1:1) and backtest classification (at least two of each classification). Half of the pigs from each IGEg group, and half of the selected piglets from each sow, were allocated to barren pens and the other half to enriched pens. Pens were composed of pigs which were unfamiliar to each other, i.e. no littermates or sibs were kept together.



Barren pens had a floor which was half solid concrete and half slatted. Enriched pens had a solid floor with a bedding of 12 kg of wood shavings and 1.5 kg of straw. Fresh wood shavings (3 kg/pen) and straw (0.25-1.5 kg/pen depending on age) were added to enriched pens daily. Pen dimensions were either  $1.90 \times 3.20 \text{ m}$  or  $2.25 \times 3.25 \text{ m}$   $(1-1.2 \text{ m}^2/\text{m})$ pig), depending on batch, and were within batch equal between barren and enriched pens. All pens had a metal chain with ball attached to the pen wall as toy. Dry pelleted commercial feed was offered ad libitum from a single space feeder. Feed was provided according to commercial practice, with a total of four feed changes whereby on the first day the old and new feed types were mixed to create a gradual transition between feed types. Water was continuously available from a single nipple drinker per pen. Temperature was until 10 days after weaning set at a minimum of 25 °C, and was hereafter set at 22 °C for 3 weeks, followed by 20 °C until slaughter. Lights and a radio were on from 7:00 till 19:00 h. To reduce damaging tail biting behaviour, i.e. chewing on the tail of a conspecific which can lead to injury and in extreme cases even to mortality of the bitten animal, all pens received a handful of wood shavings per day from week 6 onwards and a jute sack was attached to the wall from week 8 onwards. Pigs were housed in these pens from weaning until slaughter. Due to diverse health reasons including tail biting, 18 high IGEg and 11 low IGEg pigs were removed from the experiment.

#### Behavioural Observations

Behaviours of individual pigs were recorded at 4, 5, 8, 12, 16, and 21 weeks of age. Each pig was identified by a spray marked number on the back, which was refreshed before behavioural observations. Behaviour, as described in Table 3 (Appendix), was scored during live observations using 2-min instantaneous scan sampling for 6 h during the active period of the day, consisting of six 1 h blocks from 8:00 to 11.30 h and from 14.00 to 17:30 h with after each hour a 15 min break. This procedure resulted in 180 observations per pig per observation day, with one observation day in each of the weeks mentioned. The Observer 5.0 software package (Noldus Information Technology B.V., Wageningen, The Netherlands) installed on a handheld computer was used for behaviour recordings. Observations were carried out by observers who were unaware of the IGEg of the pigs.

# Tail Damage Scores

Tail damage scores can serve as an indicator for the amount of tail biting behaviour in a pen. Scores were obtained using an adapted procedure from Zonderland et al. (2008).

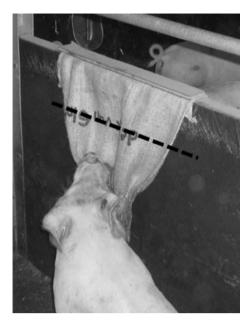


Fig. 1 Jute sack attached to pen wall as distraction material to limit tail biting. The sack was replaced when the sack was 'consumed' till the *dashed line* or further

Scores ranged from 1 to 4, with score 1 being no visible tail damage; score 2 for hair removed from the tail; score 3 for bite marks; and score 4 for a clearly visible wound. Tail damage was scored each week on each individual pig, leading up to 20 observations per pig. When a pig had to be removed from the trial due to being bitten severely its score was set to 4 for the remaining period till slaughter. When a tail biter had to be removed from the pen it kept its last score before being removed from the pen. Scores were obtained by multiple observers who were trained to score in the same way, and who were unaware of the IGEg of the pigs.

#### Interventions to Limit Damage Due to Tail Biting

Oral manipulation amongst pigs is the repeatedly biting on the tail, ear or paw of a group member, and may result in injury, impaired health or mortality of the bitten animal. Oral manipulation such as tail biting may start harmlessly, but when no measures are taken many animals may be severely damaged (Statham et al. 2009). During the trial, measures were taken to reduce tail biting to an acceptable level to prevent the loss of animals and to guarantee a certain level of animal welfare. Tail biting wounds became significant from 6 weeks of age. To reduce the amount of damaging tail biting behaviour, a handful of wood shavings was provided to each pen from week 6 onward and from week 8 a jute sack was attached to the pen wall as material to chew on. The jute sack was a commercially available sack of approximately  $60 \times 105$  cm, which was over the



width attached to the pen wall and was replaced when there was less than 1/3 of the sack left (Fig. 1). When the sack was replaced, the remainders were approximated in cm<sup>2</sup>. The amount of jute sack that was 'consumed' was noted by pen. To reduce tail biting, the tails of bitten pigs were alternating between days covered with the aversive P.B.H. spray (Kommer Biopharm B.V.) or Stockholm tar (Rapide<sup>®</sup>). Pigs were removed from the pen when they had a reduction in tail length, irrespective of the amount of reduction. Six high IGEg pigs and three low IGE pigs, from eight different pens in total, were removed from the trial due to reduced tail length. One tail biter (low IGEg) was removed to limit further tail damage of its five pen mates.

#### Data Analyses

Statistical analyses were performed using SAS (SAS 9.2, Institute Inc.). Data were analysed and presented by production phase as applied in commercial pig farming to facilitate comparison between animal behaviour studies. The nursery phase is from 4 to 8 weeks of age, whereas the finishing phase is generally from 8 weeks of age till slaughter (here at 23 weeks of age).

Behavioural scans were analysed on pen level (n=80) and averaged over production phase (nursery phase: observations weeks 4, 5, and 8; finishing phase: observations weeks 11, 12, 16 and 21). Hereto the behaviours of pigs were averaged by pen (6 pigs/pen). Residuals of the response variables were checked for normality, and if needed, behaviours were arcsine square root transformed. Behaviours by pen and production phase were analysed in a general linear model (GLM procedure), and included IGEg group, housing condition, the interaction between IGEg group and housing condition, and batch as fixed class effects.

The weekly tail damage scores were averaged into two scores per pig, one for the nursery phase (weeks 4–7) and one for the finishing phase (weeks 8–23). Scores were analysed at individual animal level (n=480) in a generalized linear mixed model (MIXED procedure) with IGEg group, housing condition, the interaction between IGEg group and housing condition, sex, and batch as fixed class effects, and as random factor pen nested within IGEg group, housing condition and batch.

The total cm<sup>2</sup> of 'consumed' jute sacks per pen (from weeks 8–23) was analysed at pen level (n = 80) in a general linear model (GLM procedure) with IGE group, housing condition, the interaction between IGE group and housing condition, and batch as fixed class effects. To facilitate the interpretation of consumed bags in cm<sup>2</sup>, results are presented in number of jute sacks consumed [total cm<sup>2</sup>/( $60 \times 105$ )]. The amount of jute sacks per pen

was correlated to the average tail damage scores per pen by Pearson correlation.

In the results, average trait values for the treatments are reported as (untransformed) LSmeans  $\pm$  SEM. P values below 0.05 are considered significant.

#### Results

Nursery Phase

Over the observation moments between weeks 4 and 8 of age, differences in behaviour between the IGEg groups were small, and did not show a systematic pattern. Pigs with high IGEg showed 20 % less nose contact with pen mates (nose-nose and nose-body contact), and tended to show 25 % less aggressive biting (Table 1). In addition, high IGEg pigs tended to spent less time lying inactive and defecate less than low IGEg pigs (Table 1). There was no difference in overall activity (all activity minus lying inactive and sleeping) (P = 0.54), the sum of all explorbehaviours (see Appendix for behaviours) (P = 0.55), or the sum of all aggressive behaviours (P = 0.85). IGEg group interacted with housing condition for drinking and belly nosing, and tended to interact for rooting, nose contact, and head knocks (Table 1). Other behaviours were not significantly affected by IGEg group, or its interaction with housing.

# Finishing Phase

During the finishing phase, when pigs were observed at 12, 16 and 21 weeks of age, high IGEg pigs showed systematically less biting behaviour than low IGEg pigs. Although the frequencies of the observed behaviours are low, of the observed time high IGEg pigs spent 40 % less on aggressive biting of pen mates, and 27 % less on oral manipulation in the form of biting the ears of pen mates than low IGEg pigs did (Table 2). High IGEg pigs were not only biting their pen mates less, but also their environment. They were chewing 40 % less on the distraction materials provided, which were the chain with ball and jute sack (Table 2). High IGEg pigs were 40 % more often observed to perform comfort behaviour, such as scratching the skin (Table 2). Similar to the nursery phase, high IGEg pigs tended to urinate and defecate less than low IGEg pigs (Table 2). There was no difference between the IGEg groups in overall activity (P = 0.31), explorative behaviour (P = 0.46), or aggressive behaviour (P = 0.29). There was a significant interaction between IGEg group and housing condition for lying inactive (P = 0.03) and locomotion (P = 0.04), see Table 2, and there tended to be G × E interactions for comfort behaviour, drinking, pen



**Table 1** Behaviours during the nursery phase (weeks 4–7) in percentage of behavioural scans for each treatment group: high and low IGEg pigs both in barren (B) and enriched (E) pens (n=80 in total), with P values for the difference between IGEg groups (P-IGE), the difference between housing conditions (P-HC), and their interaction (IGE  $\times$  HC)

Behav. nursery	High E	High B	Low E	Low B	SEM	P-IGE	P-HC	IGE × HC
Sleeping	38	47	39	46	1.1	0.94	< 0.001	0.30
Lying inactive	9.6	12.8	10.6	13.2	0.39	0.08	< 0.001	0.44
Standing	2.2	2.9	2.0	2.7	0.2	0.31	< 0.001	0.91
Locomotion	2.5	2.5	2.6	2.7	0.13	0.24	0.89	0.72
Sitting	0.82	0.90	0.78	1.0	0.06	0.60	0.01	0.25
Comfort behav.	0.31	0.24	0.30	0.24	0.03	0.92	0.02	0.87
Eating	7.9	8.2	8.7	8.3	0.2	0.89	0.09	0.56
Drinking	1.5	1.8	1.6	1.5	0.09	0.26	0.22	0.02
Urinate/defecate	0.29	0.45	0.36	0.5	0.03	0.09	< 0.001	0.75
Playing	1.1	0.63	0.96	0.66	0.1	0.66	< 0.001	0.46
Exploration floor	16	11	14	11	0.5	0.14	< 0.001	0.43
Nosing object	1.8	2.5	1.9	2.9	0.14	0.13	< 0.001	0.37
Rooting	5.8	1.6	5.4	2.2	0.4	0.49	< 0.001	0.10
Rooting object	0.07	0.26	0.09	0.31	0.03	0.23	< 0.001	0.59
Chewing	10	3	10	3	0.5	0.73	< 0.001	0.69
Chewing toy	0.28	0.33	0.15	0.37	0.04	0.26	0.0002	0.13
Nosing body	0.60	1.0	0.63	0.96	0.05	0.87	< 0.001	0.55
Nose contact	0.26	0.23	0.27	0.34	0.03	0.03	0.47	0.06
Belly nosing	0.05	0.53	0.11	0.25	0.09	0.20	< 0.001	0.02
Mounting	0.26	0.23	0.19	0.26	0.03	0.53	0.53	0.12
Fighting	0.19	0.18	0.15	0.25	0.03	0.18	0.15	0.15
Head knock	0.16	0.11	0.09	0.13	0.02	0.17	0.07	0.07
Biting	0.08	0.10	0.09	0.14	0.01	0.06	0.005	0.23
Fighting at feeder	0.09	0.11	0.08	0.10	0.01	0.54	0.23	0.99
Tail biting	0.02	0.15	0.02	0.17	0.02	0.80	< 0.001	0.46
Ear biting	0.10	0.40	0.09	0.37	0.03	0.63	< 0.001	0.92
Manip. other	0.11	0.50	0.15	0.50	0.04	0.40	< 0.001	0.30

Values are LSmeans of untransformed data with standard error (SEM)

exploration, and nosing objects (interactions described in Table 2).

# Effect of Housing Condition on Behaviour

Enrichment with straw significantly influenced almost all behaviours during the nursery and finishing phase (Tables 1, 2). Pigs in enriched pens were more active compared to pigs in barren pens, which was seen from less time spent on sleeping, lying inactive and standing. Pigs in enriched pens especially showed less tail biting, ear biting, and belly nosing, and instead spent more time on play, comfort behaviour, and nosing and rooting the pen than pigs in barren pens.

#### Tail Damage Scores

Pigs already showed tail damage from the moment of weaning, with an average tail damage score of 2.2 (Fig. 2). During the nursery phase (weeks 4–7) there was no

difference between the IGEg groups for tail damage (P=0.93), but a clear difference was present between barren and enriched pens (tail damage score nursery: barren  $2.3\pm0.04$ ; enriched  $1.8\pm0.04$ ; P<0.001). During the finishing phase (weeks 8–23) high IGEg pigs had a lower tail damage score (high  $2.0\pm0.05$ ; low  $2.2\pm0.05$ ; P=0.004), and the positive effect of enrichment remained (mean tail damage score finishing: barren  $2.6\pm0.05$ ; enriched  $1.6\pm0.05$ ; P<0.001). This resulted in an additive effect of IGEg group and straw enrichment on tail damage, without interactions between these two factors (P=0.79).

# Consumption of Jute Sacks

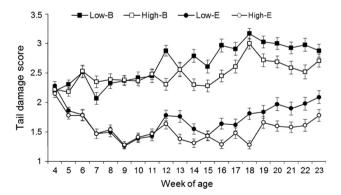
From week 8 onward a jute sack was attached to the wall of each pen to limit tail biting behaviour (Fig. 1). Chewing on a jute sack was indeed related to chewing on a tail, with a positive correlation between the consumption of jute sacks per pen and average tail damage on pen level ( $r_p = 0.34$ ;



**Table 2** Behaviours during the finishing phase (weeks 8–23) in percentage of behavioural scans for each treatment group: high and low IGEg pigs both in barren (B) and enriched (E) pens, with *P* values for the difference between IGEg groups (*P*-IGE), the difference between housing conditions (*P*-HC), and their interaction (IGE × HC)

Behav. finishing	High E	High B	Low E	Low B	SEM	P-IGE	P-HC	IGE × HC
Sleeping	51	55	50	53	1	0.14	0.004	0.54
Lying inactive	14	17	16	17	0.4	0.12	0.002	0.03
Standing	1.1	0.88	0.96	0.95	0.1	0.65	0.12	0.15
Locomotion	0.97	0.79	0.76	0.82	0.1	0.11	0.33	0.04
Sitting	1.9	1.3	2.0	1.4	0.1	0.50	< 0.001	0.80
Comfort behav.	0.13	0.07	0.08	0.05	0.01	0.005	< 0.001	0.06
Eating	7.2	8.0	7.2	8.1	0.2	0.72	< 0.001	0.91
Drinking	2.8	1.9	2.8	2.3	0.1	0.13	< 0.001	0.08
Urinate/defecate	0.26	0.34	0.32	0.36	0.03	0.09	0.02	0.41
Playing	0.08	0.05	0.13	0.11	0.03	0.14	0.28	0.69
Exploration floor	8.0	6.0	7.5	6.8	0.4	0.73	0.004	0.09
Nosing object	1.9	1.4	1.8	1.7	0.1	0.37	0.004	0.08
Rooting	1.8	0.4	1.6	0.45	0.1	0.82	< 0.001	0.40
Rooting object	0.08	0.06	0.08	0.07	0.01	0.99	0.74	0.85
Chewing	5.8	3.5	5.6	3.4	0.2	0.41	< 0.001	0.86
Chewing toy	0.82	1.1	1.1	1.8	0.2	0.005	0.03	0.22
Nosing body	0.75	0.87	0.79	1.0	0.1	0.21	0.02	0.52
Nose contact	0.17	0.17	0.15	0.15	0.02	0.34	0.76	0.95
Belly nosing	0.03	0.13	0.02	0.09	0.03	0.37	0.002	0.40
Mounting	0.03	0.00	0.01	0.01	0.01	0.45	0.18	0.23
Fighting	0.05	0.03	0.03	0.02	0.01	0.25	0.07	0.39
Head knock	0.03	0.04	0.04	0.03	0.01	0.82	0.80	0.92
Biting	0.01	0.04	0.04	0.05	0.01	0.006	0.03	0.30
Fighting at feeder	0.03	0.05	0.05	0.06	0.01	0.30	0.19	0.97
Tail biting	0.05	0.18	0.07	0.17	0.02	0.70	< 0.001	0.51
Ear biting	0.08	0.14	0.11	0.18	0.02	0.03	0.004	0.86
Manip. other	0.17	0.40	0.20	0.40	0.04	0.70	< 0.001	0.73

Values are LSmeans of untransformed data with standard error (SEM)



**Fig. 2** Tail damage score for high IGEg pigs in barren pens, high IGEg pigs in enriched pens, low IGEg pigs in barren pens, and low IGEg pigs in enriched pens. Note that the *y*-axis ranges from 1 to 3.5 while tail damage scores from individual pigs may range from 1 to 4

P=0.003). In pens with high IGEg pigs these sacks had to be replaced 30 % less often than in pens with low IGEg pigs. Over a period of 15 weeks, high IGEg pigs consumed  $2.9 \pm 0.3$  jute sacks per pen, whereas low IGEg pigs consumed  $4.2 \pm 0.3$  sacks per pen (P=0.002). Pigs in

barren pens consumed  $4.3 \pm 0.3$  jute sacks whereas in enriched pens on average  $2.8 \pm 0.3$  jute sacks were consumed (P < 0.001). There was no interaction between IGEg group and housing condition for the consumption of jute sacks (P = 0.84).

#### Discussion

We have investigated the behavioural consequences of a single generation of divergent selection for IGEg in pigs in two housing systems. The divergent IGEg groups showed structural differences in biting behaviours directed towards pen mates and to the physical environment during the finishing phase. This indicates that selection on IGEg may alter a range of behaviours, and even behaviours not related to group members, such as biting on objects in the environment. This suggests that selection on IGEg does not merely alter social interactions, but rather results in changes in an internal state of the animal from which differences in behaviour may arise.



#### Potential Underlying Mechanisms

The origin of biting behaviour may be found in amongst others aggression, frustration, stress, or maintenance of dominance relationships (Scott 1948; Marler 1976; Schrøder-Petersen and Simonsen 2001). Aggression and competition have been associated with IGEs in a wide range of taxa (reviewed by Wilson 2013), for example in laying hens (Cheng and Muir 2007), and were also expected to underlie IGEg in pigs (Rodenburg et al. 2010). Pigs selected for high IGEg did show subtle differences in aggressive behaviour (Camerlink et al. 2013), but most biting behaviour was unrelated to aggression. The expression of aggressive and competitive behaviours might, however, have been tempered by ad libitum feeding (Camerlink et al. 2014). Pigs of high IGEg were suggested to be better in establishing dominance relationships (Rodenburg et al. 2010; Canario et al. 2012; Camerlink et al. 2013), but this does not explain the differences in biting on objects.

The varying biting behaviours seem more to originate from frustration or stress. Pigs have a strong intrinsic need to root and forage, and when this need cannot find an outlet in the physical environment it may be redirected to group members (e.g. Schrøder-Petersen and Simonsen 2001). Tail biting, ear biting, and chewing on distraction material may therefore have a similar motivational background. These behaviours have also been related to frustration, stress, and fearfulness (Taylor et al. 2010; Zupan et al. 2012). Additional behavioural and physiological data suggest that high IGEg pigs may be better capable of handling stressful situations and are less fearful (Camerlink et al. 2013; Reimert et al. 2013, 2014). Similarly, laying hens selected on IGEs for survival, which is directly related to cannibalistic pecking, were less sensitive to stress and were less fearful (reviewed in Rodenburg et al. 2010). Laying hens selected for high productivity and survivability also showed neuroendocrine changes, e.g. higher dopamine and epinephrine and lower serotonin, which may underlie differences in various behaviours amongst which aggression (Cheng and Muir 2007). Tail biting and cannibalistic pecking have similar underlying needs (e.g. urge to forage, feed or explore) and causes (e.g. stress or nutritional deficiencies). Though this concerns different species, and selection for IGEs on different traits, the behavioural responses to selection have remarkable similarities which may suggest a similar mechanism in pigs and laying hens. Together, the various behaviours that are altered through selection on IGEg seem to reflect an internal state rather than solely social interactions.

# The Effect of Selection

In this study, many behaviours have been tested for statistical significance, which increases the risk of false positives due to chance. However, we found a systematic pattern of less biting behaviour in high IGEg pigs, which was supported by small P values that are unlikely to be chance results. We believe that the four significant results all relating to biting behaviour, with an average P value of  $\sim 0.005$  (biting, chewing toy, jute sacks consumed, and tail damage score) indicate a true effect. Behavioural effects may appear after only few generations of selection, as for example seen in laying hens selected based on direct and indirect genetic effects (Bolhuis et al. 2009). We did not observe differences between IGEg groups in tail biting behaviour itself, which might be due to the scan sampling method, whereby infrequent short lasting behaviours are easily missed (Altmann 1974). Tail biting behaviour and the emergence of a small wound on the tail may initially occur unnoticed (Ursinus et al. 2014), and it should be emphasized that tail damage in the current study regarded bite marks rather than wounds. The higher tail damage score in low IGEg pigs indicates that low IGEg pigs did spent more time on tail biting or were biting more fiercely. Biting behaviour, and especially tail biting, is considered an important animal welfare issue and our results seem to confirm the hypothesis that selection on IGEg may contribute to a solution (D'Eath et al. 2014).

The potential effect of IGEg on harmful biting behaviour might have been underestimated in the current trial. The circumstances of the trial were more favourable compared to common (Dutch) intensive farming conditions (more space per animal), and control measures were taken to limit tail biting (daily treatment of wounded tails, provision of wood shavings and jute sacks, and the removal of animals with shortened tails). In particular, part of the disposition to bite may have been redirected to chewing on the jute sack (Fraser et al. 1991; Van de Weerd and Day 2009). This together may have reduced tail biting and may have prevented a severe outbreak (Zonderland et al. 2008; Statham et al. 2009). Interference in possible underlying mechanisms of IGEs, for example changing resource availability, might alter the effect of selection (Arango et al. 2005; Wilson 2013). With no interference in the cannibalistic pecking of laying hens, clear differences between high and low IGE selection lines were found (reviewed in Rodenburg et al. 2010). From a scientific perspective, measures to limit tail biting would ideally have been omitted, but this would go against ethical regulations of animal experiments. If biting behaviour would be one of the mechanisms underlying IGEg in pigs, then control measures may have reduced the expression and effect of selection.

It was also suggested that selection on behaviour or IGEg might alter activity (D'Eath et al. 2010; Rodenburg et al. 2010), whereby the positive effect on the growth rate of others would occur due to apathy of the animal, resulting



in a reduced number of social interactions, and thus also a reduced negative impact on the growth rate of others. The activity level of high and low IGEg pigs did not differ in the current study, which suggests no such response to selection.

# Considerations for Implementation

Previously, behavioural changes were suggested in a small experiment applying selection on IGEg in pigs (Rodenburg et al. 2010). Behavioural differences were also noted in a multiple-generation selection experiment based on the performance of groups of half sibs, thus including direct and indirect genetic effects (Gunsett 2005). The current study is, however, the first large scale experiment evaluating the behavioural consequences of selection on IGEg in a large mammal. Knowledge on the mechanisms behind IGEg in pigs may contribute to the optimization of pig breeding and farming. For example, insight in which inherited behaviours affect growth rate of group mates may outline the potential possibilities, and potential profitability, of reducing or enhancing specific (social) interactions. Tail biting may hereby be a factor, as tail biting has found to be heritable in some breeds (Breuer et al. 2005) and victims of tail biting may show a reduced growth rate (e.g. Sinisalo et al. 2012). Follow-up research under commercial conditions, and selection over multiple generations, would be essential to gain further insight in the magnitude and potential variability of the behavioural and physiological changes on the long term. If selection on high IGEg causes pigs to show less harmful biting behaviour, then over generations, other behaviours might emerge in relation to IGEg.

### Benefits from Both Genetics and Environment

 $G \times E$  interactions exist for pig production traits (Schinckel et al. 1999), but are to date not shown for behaviour in finishing pigs (e.g. Guy et al. 2002). Little  $G \times E$  interactions for pig behaviour were found in the current study, and it is therefore not expected that genetic selection on IGEg would alter behaviour differently in different housing conditions. Provision of straw resulted in more behaviour directed towards the environment, which is in accordance with literature (e.g. Fraser et al. 1991). The reduction in damaging behaviour and the lower tail damage scores of pigs on straw clearly point out the potential of substrate to improve pig health and welfare. Tail damage was further reduced in pigs selected for high IGEg, which suggests that differences in the genetic disposition to perform tail biting remain present also when suitable substrate

is provided. This shows that biting behaviour can be reduced from two approaches, namely by redirecting the biting behaviour towards the environment instead of conspecifics through the provision of suitable substrate, and by reducing the motivation to bite through selection on IGEg. Straw is often regarded the most suitable substrate to reduce tail biting (Zonderland et al. 2008; Van de Weerd and Day 2009), but selection on IGEg may give an additional reduction that is cumulative over generations, leading to a further increase in animal welfare.

#### Conclusion

Selection on high IGE for growth in pigs reduced biting behaviour, which was expressed in lower occurrences of aggressive biting, ear biting, biting on materials provided for chewing (including jute sacks), and less tail damage due to tail biting. The availability of straw in the pen reduced the expression of pen-mate directed behaviours. Hereby straw may redirect the biting behaviour to the environment, whereas selection for IGEg may reduce the disposition to bite. Both may therefore lead to improvements in animal welfare. We outlined some aspects for further research and would like to emphasize that the impact of selection for IGEs for production traits may reach further than solely social interactions.

**Acknowledgments** This research was part of the project 'Seeking Sociable Swine', which was financially supported by The Netherlands Organisation for Scientific Research (NWO) and the Dutch Ministry of Economic Affairs. We would like to thank the colleagues and students from the Adaptation Physiology Group of Wageningen University who helped during the experiment.

**Conflict of Interest** The authors declare that they have no conflict of interest.

**Human and Animal Rights and informed consent** All institutional and national guidelines for the care and use of laboratory animals were followed. The Animal Care and Use Committee of Wageningen University approved the experiment (Protocol Number: 2010055f).

**Open Access** This article is distributed under the terms of the Creative Commons Attribution License which permits any use, distribution, and reproduction in any medium, provided the original author(s) and the source are credited.

#### **Appendix**

Refer Table 3.



d
d
ibed
other
ther
(part
aw
ept
g: ntly
wn
s on
hout or
n
n
of a

#### References

- Agrawal AF, Brodie III ED, Wade MJ (2001) On indirect genetic effects in structured populations. Am Nat 158:308-323
- Alemu SW, Bijma P, Møller SH, Janss L, Berg P (2014) Indirect genetic effects contribute substantially to heritable variation in aggression-related traits in group-housed mink (*Neovison vison*). Genet Sel Evol 46:30
- Altmann J (1974) Observational study of behavior: sampling methods. Behaviour 49:227–267
- Arango J, Misztal I, Tsuruta S, Culbertson M, Herring W (2005) Estimation of variance components including competitive effects of Large White growing gilts. J Anim Sci 83:1241–1246
- Barr CS, Newman TK, Becker ML, Parker CC, Champoux M, Lesch KP et al (2003) The utility of the non-human primate model for studying gene by environment interactions in behavioral research. Genes Brain Behav 2:336–340
- Bergsma R, Mathur PK, Kanis E, Verstegen MWA, Knol EF, Van Arendonk JAM (2013) Genetic correlations between lactation performance and growing-finishing traits in pigs. J Anim Sci 91:3601–3611
- Bijma P (2011) Breeding for social interaction, for animal welfare. In: Meyers RA (ed) Encyclopedia of sustainability science and technology. Springer Science and Business Media LLC, New York
- Bijma P, Wade MJ (2008) The joint effects of kin, multilevel selection and indirect genetic effects on response to genetic selection. J Evol Biol 21:1175–1188
- Bijma P, Muir WM, Van Arendonk JAM (2007) Multilevel selection 1: quantitative genetics of inheritance and response to selection. Genetics 175:277–288
- Bolhuis JE, Ellen ED, Van Reenen CG, De Groot J, Napel JT, Koopmanschap RE, Rodenburg TB (2009) Effects of genetic group selection against mortality on behavior and peripheral serotonin in domestic laying hens with trimmed and intact beaks. Physiol Behav 97:470–475
- Breuer K, Sutcliffe MEM, Mercer JT, Rance KA, O'Connell NE, Sneddon IA, Edwards SA (2005) Heritability of clinical tail-biting and its relation to performance traits. Livest Prod Sci 93:87–94
- Camerlink I, Turner SP, Bijma P, Bolhuis JE (2013) Indirect genetic effects and housing conditions in relation to aggressive behaviour in pigs. PLoS ONE 8:e65136
- Camerlink I, Bolhuis JE, Duijvesteijn N, Van Arendonk JAM, Bijma P (2014) Growth performance and carcass traits in pigs selected for indirect genetic effects on growth rate in two environments. J Anim Sci 92:2612–2619
- Canario L, Turner SP, Roehe R, Lundeheim N, D'Eath RB, Lawrence AB, Knol EF, Bergsma R, Rydhmer L (2012) Genetic associations between behavioral traits and direct-social effects of growth rate in pigs. J Anim Sci 90:4706–4715
- Cheng HW (2010) Breeding of tomorrow's chickens to improve well-being. Poult Sci 89:805–813
- Cheng HW, Muir WM (2007) Mechanisms of aggression and production in chickens: genetic variations in the functions of serotonin, catecholamine, and corticosterone. World Poult Sci J 63:233–254
- Danielson-François AM, Zhou Y, Greenfield MD (2009) Indirect genetic effects and the lek paradox: inter-genotypic competition may strengthen genotype × environment interactions and conserve genetic variance. Genetica 136:27–36
- D'Eath RB, Conington J, Lawrence AB, Olsson IAS, Sandøe P (2010) Breeding for behavioural change in farm animals: practical, economic and ethical considerations. Anim Welf 19:17–27
- D'Eath RB, Arnott G, Turner SP, Jensen T, Lahrmann HP, Busch ME, and Sandøe P (2014) Injurious tail biting in pigs: how can it



- be controlled in existing systems without tail docking? 8:1479–1497
- Frank SA (2007) All of life is social. Curr Biol 17:R648-R650
- Fraser D, Phillips PA, Thompson BK, Tennessen T (1991) Effect of straw on the behaviour of growing pigs. Appl Anim Behav Sci 30:307–318
- Griffing B (1967) Selection in reference to biological groups.
  I. Individual and group selection applied to populations of unordered groups. Aust J Biol Sci 10:127–139
- Gunsett FC (2005). Group selection in swine—a case study. Proceedings National Swine Improvement Federation Conference and Annual Meeting, December 1–2, 2005, Ottawa, Canada. Retrieved from http://www.nsif.com/Conferences/2005/contents.html
- Guy JH, Rowlinson P, Chadwick JP, Ellis M (2002) Behaviour of two genotypes of growing-finishing pig in three different housing systems. Appl Anim Behav Sci 75:193–206
- Hessing MJ, Hagelsø AM, Van Beek JAM, Wiepkema RP, Schouten WGP, Krukow R (1993) Individual behavioural characteristics in pigs. Appl Anim Behav Sci 37:285–295
- Marler P (1976) On animal aggression: the roles of strangeness and familiarity. Am Psychol 31:239
- McGlothlin JW, Moore AJ, Wolf JB, Brodie III ED (2010) Interacting phenotypes and the evolutionary process III. Social evolution. Evolution 64:2558–2574
- Moore AJ, Brodie III ED, Wolf JB (1997) Interacting phenotypes and the evolutionary process: I. Direct and indirect genetic effects of social interactions. Evolution 51:1352–1362
- Muir WM (1996) Group selection for adaptation to multiple-hen cages: selection program and direct responses. Poult Sci 75:447–458
- Muir WM, Bijma P, Schinckel A (2013) Multilevel selection with kin and non-kin groups, experimental results with Japanese quail (Coturnix japonica). Evolution 67:1598–1606
- Mutic JJ, Wolf JB (2007) Indirect genetic effects from ecological interactions in *Arabidopsis thaliana*. Mol Ecol 16:2371–2381
- Peeters K, Eppink TT, Ellen ED, Visscher J, Bijma P (2012) Indirect genetic effects for survival in domestic chickens (Gallus gallus) are magnified in crossbred genotypes and show a parent-oforigin effect. Genetics 192:705–713
- Reimert I, Rodenburg TB, Ursinus WW, Duijvesteijn N, Camerlink I, Kemp B, Bolhuis JE (2013) Backtest and novelty behavior of female and castrated male piglets, with diverging social breeding values for growth. J Anim Sci 91:4589–4597
- Reimert I, Rodenburg TB, Ursinus WW, Kemp B, Bolhuis JE (2014) Behavioral and cortisol responses to novel situations of female and castrated male pigs with divergent social breeding values

- and different backtest classifications in barren and strawenriched housing. Appl Anim Behav Sci 151:24–35
- Rodenburg TB, Turner SP (2012) The role of breeding and genetics in the welfare of farm animals. Anim Front 2:16–21
- Rodenburg TB, Bijma P, Ellen ED, Bergsma R, De Vries S, Bolhuis JE et al (2010) Breeding amiable animals? Improving farm animal welfare by including social effects in breeding programmes. Anim Welf 19:77–82
- Schinckel AP, Richert BT, Frank JW, Kendall DC (1999) Genetic by environmental interactions for pig growth. Purdue University Swine Day Reports, Purdue University, West Lafayette, pp 93–104
- Scott JP (1948) Dominance and the frustration-aggression hypothesis. Physiol Zool 21:31–39
- Sinisalo A, Niemi JK, Heinonen M, Valros A (2012) Tail biting and production performance in fattening pigs. Livest Sci 143:220–225
- Statham P, Green L, Bichard M, Mendl M (2009) Predicting tailbiting from behaviour of pigs prior to outbreaks. Appl Anim Behav Sci 121:157–164
- Taylor NR, Main DC, Mendl M, Edwards SA (2010) Tail-biting: a new perspective. Vet J 186:137–147
- Ursinus WW, Van Reenen CG, Kemp B, Bolhuis JE (2014) Tail biting behaviour and tail damage in pigs and the relationship with general behaviour: predicting the inevitable? Appl Anim Behav Sci 156:22–36
- Van de Weerd HA, Day JE (2009) A review of environmental enrichment for pigs housed in intensive housing systems. Appl Anim Behav Sci 116:1–20
- Wilson AJ (2013) Competition as a source of constraint on life history evolution in natural populations. Heredity 112:70–78
- Wilson AJ, Gelin U, Perron MC, Réale D (2009) Indirect genetic effects and the evolution of aggression in a vertebrate system. Proc R Soc B 276:533-541
- Wolf JB, Brodie III ED, Cheverud JM, Moore AJ, Wade MJ (1998) Evolutionary consequences of indirect genetic effects. TREE 13:64–69
- Zonderland JJ, Wolthuis-Fillerup M, Van Reenen CG, Bracke M, Kemp B, Hartog LAD et al (2008) Prevention and treatment of tail biting in weaned piglets. Appl Anim Behav Sci 110:269–281
- Zupan M, Janczak AM, Framstad T, Zanella AJ (2012) The effect of biting tails and having tails bitten in pigs. Physiol Behav 106:638-644

