### Ageing Research Reviews 54 (2019) 100919

ELSEVIER

Contents lists available at ScienceDirect

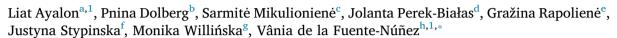
# Ageing Research Reviews

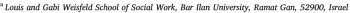
journal homepage: www.elsevier.com/locate/arr



### Review

# A systematic review of existing ageism scales





<sup>&</sup>lt;sup>b</sup> Ruppin Academic Center, Emek Hefer, 4025000, Israel

#### ARTICLE INFO

# Keywords: Ageism Scale Discrimination Stereotype Prejudice Systematic review

#### ABSTRACT

Ageism has been shown to have a negative impact on older people's health and wellbeing. Though multiple scales are currently being used to measure this increasingly important issue, syntheses of the psychometric properties of these scales are unavailable. This means that existing estimates of ageism prevalence may not be accurate. We conducted a systematic review aimed at identifying available ageism scales and evaluating their scope and psychometric properties. A comprehensive search strategy was used across fourteen different databases, including PubMed and CINAHL. Independent reviewers extracted data and appraised risk of bias following the COnsensus-based Standards for the selection of health Measurement INstruments (COSMIN) guidelines. Of the 29,664 records identified, 106 studies, assessing 11 explicit scales of ageism, were eligible for inclusion. Only one scale, the 'Expectations Regarding Aging' met minimum requirements for psychometric validation (i.e., adequate content validity, structural validity and internal consistency). Still, this scale only assesses the 'stereotype' dimension of ageism, thus failing to evaluate the other two ageism dimensions (prejudice and discrimination). This paper highlights the need to develop and validate a scale that accounts for the multi-dimensional nature of ageism. Having a scale that can accurately measure ageism prevalence is key in a time of increasing and rapid population ageing, where the magnitude of this phenomenon may be increasing.

# 1. Introduction

Ageism is increasingly recognized as a public health issue and as one of the most prevalent forms of stereotyping, prejudice and discrimination (World Health Organization, 2015). Although ageism can affect any age group, existing evidence suggests that older people are at higher risk of suffering from its negative consequences. Indeed, ageist beliefs and attitudes have been shown to impair older people's cognitive and functional performance (Lamont et al., 2015), result in poorer mental health (Wurm and Benyamini, 2014), increased morbidity (Allen, 2015) and poorer recovery from disability (Levy et al., 2012). Ageism is also associated with a shorter lifespan (Levy et al., 2002) and feelings of distress and loneliness (McHugh, 2003), and can result in the marginalization of older adults (Vitman et al., 2013) as well as their

exclusion from meaningful roles in society (Wethington et al., 2016). In a time of increasing and rapid population ageing, it is possible that the prevalence of ageism against older adults is increasing. However, existing knowledge about the measures used to estimate its magnitude and prevalence is rather limited (Officer and de la Fuente-Núñez, 2018; Wilson et al., 2019). Hence, existing estimates of ageism prevalence may not be accurate.

Ageism is considered to include three dimensions: stereotypes (cognitive component - e.g., I *think* older adults are a burden to society); prejudice (emotional component - e.g., I do not *enjoy* conversations with older adults); and discrimination (behavioral component - e.g., I try not to *interact* with older adults) (Iversen et al., 2009). It can be directed towards others (e.g., I enjoy telling jokes *about older adults*) or towards oneself (e.g., I am concerned about *my own aging*) (Ayalon and

E-mail address: delafuentenunezv@who.int (V. de la Fuente-Núñez).

<sup>&</sup>lt;sup>c</sup> Institute of Sociology, Lithuanian Social Research Centre, Vilnius, LT-01108, Lithuania

d Institute of Sociology and Center of Evaluation and Public Policy Analysis, Jagiellonian University in Cracow, Cracow, 31-004, Poland

e Institute of Sociology, Lithuanian Social Research Centre, Vilnius, LT-01108, Lithuania

<sup>&</sup>lt;sup>f</sup> Free University Berlin, Institute for East European Studies, Department of Sociology, Berlin, 14195, Germany

<sup>&</sup>lt;sup>8</sup> School of Health and Welfare, Jönköping University, 551 11, Jönköping, Sweden

h Department on Ageing and Life Course, World Health Organization, 20 Avenue Appia, Geneva, 1221, Switzerland

<sup>\*</sup> Corresponding author.

 $<sup>^{1}</sup>$  Contributed equally to this work.

Tesch-Römer, 2017), it can be positive (e.g. the stereotype that older adults are wise) or negative (e.g. the stereotype that older adults are slow), and it can be explicit (conscious) or implicit (unconscious) (Levy and Banaji, 2002). The extent to which these various dimensions and facets of ageism are reflected in existing ageism scales is not known. Our understanding of what existing ageism scales measure is further compounded by the lack of standard and operational definitions in the field, especially around the concept of "older person". For example, ageism scales often include terms like "old people" (e.g. "I enjoy being around old people") without providing clear indications as to what this term refers to. The use of age cut-offs to define different age groups could be an option to resolve this challenge though it comes with its own issues. Age categories or groups are socially defined, so selecting one age cut-off over another is inevitably arbitrary and may not be equally relevant across different contexts. We also lack systematic knowledge about the psychometric properties of available scales. Thus, it is currently unclear what existing ageism scales measure and what psychometric quality they have.

To address these gaps, we conducted the first ever systematic review aimed at identifying available scales of ageism against older adults and evaluating their scope and psychometric properties. This knowledge is essential for the identification of comprehensive and psychometrically valid scales that can be efficiently used to map out different aspects of ageism and its prevalence. It can also serve as an important reference point when assessing if and how available strategies developed to reduce or prevent ageism work.

# 2. Methods

### 2.1. Search strategy and selection criteria

We conducted a systematic review in accordance with the Preferred Reporting Items for Systematic Reviews and Meta-Analyses (PRISMA) guidelines and following a protocol that was registered in PROSPERO (ID: CRD42018087371). The results of all searches were entered into the Covidence software programme for systematic reviews (Covidence, 2017). A comprehensive search string on 'ageism' was developed for PubMed and subsequently 'translated' for searches in 13 additional electronic databases up until December 2017 (see Appendix A). Following an initial phase of removing duplicates and completely irrelevant records, titles/abstracts were screened to determine inclusion by at least two independent raters among the authors. Records were divided randomly across reviewers, and disagreements were resolved through consensus with a third reviewer.

A snowball search was conducted to identify additional records for full-text review by using Google Scholar's "related to" and "cited by" functions for each of the articles included in the original search (Atkinson and Cipriani, 2018). To ensure comprehensiveness, a *specific search* of articles mentioning the scales identified in the initial round was also conducted in selected databases (EMBASE, Web of Science, EBSCO). The bibliographies of the final set of records were also reviewed for the identification of additional articles. Full-text review was performed independently by at least two raters, who resolved disagreements through consensus with a third reviewer (among LA, VFN, MW, JPB).

Eligible studies met the following inclusion criteria: a) available in English, Spanish or French; b) published between 1970 (as the term 'ageism' was coined in 1969) and 2017; c) aimed to develop/evaluate measurement properties of a quantitative scale of ageism against older adults; d) presented original research; e) assessed an ageism scale that was evaluated by at least two additional independent research groups. The rationale for this last criterion is that a minimum number of independent studies are needed for the psychometric validation of a scale. This criterion was also applied to cases where significantly different scales used the same reference name (e.g. the implicit association test, which covers a wide range of methodologies and content). In addition,

studies that assessed a subscale of ageism, rather than a whole scale, were excluded.

#### 2.2. Data extraction and quality assessment

The data extraction and risk of bias tool was adapted from the COnsensus-based Standards for the selection of health Measurement INstruments (COSMIN) guidelines (Mokkink et al., 2018; Terwee et al., 2018), piloted and refined before extraction. Four main categories of data were extracted: study characteristics, scale characteristics, quality of measurement properties and methodological quality of measurement properties per study. Nine psychometric properties were assessed for each scale: content validity, structural validity, internal consistency, cross-cultural validity, reliability, measurement error, criterion validity, construct validity, responsiveness (details provided in Supplementary Appendix A). The COSMIN guidelines were used to evaluate both the measurement properties of each scale (adequate (+), inadequate (-) or indeterminate (?)), and the methodological quality of each measurement property per study (Very good, Adequate, Doubtful, Inadequate) (COSMIN criteria provided in Supplementary Appendix B).

Two independent, randomly assigned raters among the authors extracted data from each included record and appraised risk of bias for each psychometric property per study. Disagreements were resolved through consensus with a third reviewer (LA or VFN).

#### 2.3. Data analysis

Two independent raters (LA, VFN) appraised the overall rating for each psychometric property and the overall quality of the body of evidence for each measurement property of a given scale, following the COSMIN guidelines (Mokkink et al., 2018; Terwee et al., 2018). The overall rating of each psychometric property per scale could be either sufficient (+), insufficient (-), indeterminate (?) or inconsistent ( $\pm$ ) and would depend on the scores obtained across individual studies. For example, if a given measurement property was graded as insufficient in most of the individual studies, then the overall rating would be insufficient. Indeterminate (?) ratings given for individual studies were disregarded when determining the overall quality of a measurement property of a scale unless the measurement property had no 'sufficient' or 'insufficient' ratings across individual studies. As COSMIN guidelines require reviewers to conduct their own assessment of the content validity of each scale, indeterminate (?) overall ratings for content validity are never possible. To evaluate the overall rating for content validity, we independently assessed the face validity of each scale (LA, VFN). This evaluation was conducted based on the first published version and the first proposed division into factors or subscales. To form our judgement, we examined whether the items included in the scale were relevant to the concept of ageism, whether the items included under each subscale fell into a cohesive domain, and whether the phrasing of the items and the instructions were easy to understand (Terwee et al., 2018).

The overall quality of the body of evidence per psychometric property was downgraded on three accounts: risk of bias, inconsistency of findings across individual studies and imprecision (see Supplementary Appendix C). A fourth factor, indirectness, was not considered relevant in this review because the ageism scales included in the study did not have a clearly defined target population. For structural validity and internal consistency, we also downgraded the overall quality of the evidence if substantial variations in the number of items and factors used for the same scale were evident across studies, as we considered this part of inconsistency.

In interpreting the findings, the presence of adequate content validity, structural validity and internal validity were considered as minimal criteria to support the psychometric validation of a scale (Mokkink et al., 2018).

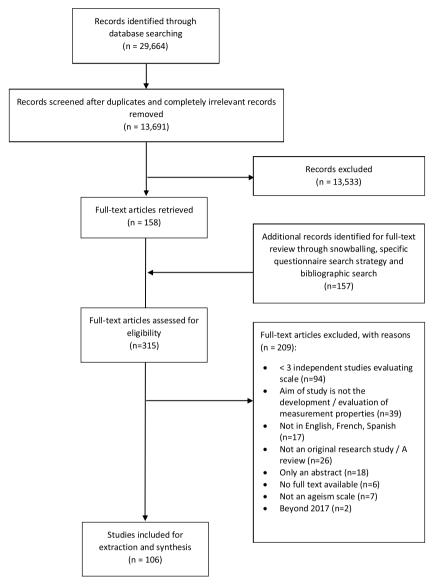


Fig. 1. Study selection.

# 3. Results

A total of 29,664 records were retrieved based on the original search. Of these, 158 were identified for full-text review following removal of duplicates and irrelevant records. An additional 157 records were identified for full-text review via snowballing, the specific search strategy and bibliographic searches. Of these 315 records, 209 were excluded (See Fig. 1). This resulted in 106 records included in this systematic review, which assessed 11 scales aimed at measuring explicit ageism. Table 1 reports the number of studies looking into each individual scale. Details on the characteristics of the different studies included in the review, and the characteristics of the 11 scales are provided in Supplementary Table 1 and Supplementary Table 2, respectively. It is worth highlighting that most studies were conducted in English speaking, high-income countries, including Australia, Canada and the United States of America, and that no studies were conducted in low and lower-middle income countries. It is also worth noting that participants in these studies were mainly older adults or university students. Information on the psychometric properties of each scale per individual study and on the quality of the evidence for each psychometric property per individual study is available upon request.

Table 2 reports the aggregated rating of the psychometric properties

of each scale, as well as the overall quality of the evidence for each measurement property across studies. Of the included scales, only one, the Expectations Regarding Aging Questionnaire, had adequate ratings on the three psychometric properties that are considered indispensable for psychometric validation (content validity, structural validity, internal consistency). This scale was assessed in six studies. Its longer version consists of 38 items and two subscales (Sarkisian et al., 2002) whereas the shorter version consists of 12 items along three subscales (Sarkisian et al., 2005). The scale examines stereotypes towards old age in general ("When people get older, they need to lower their expectations of how healthy they can be") and towards oneself ("I expect that as I get older, I will get tired more quickly"). The response scale offers four options (1-definitely true, 4-definitely false).

Content validity was judged as adequate as included items were easy to understand and were adequately distributed into two subscales, one measuring self-expectations and the other measuring general expectations regarding ageing. Structural validity, internal consistency, reliability, and construct validity (known groups, convergent) were also judged as adequate. The quality of the evidence ranged between moderate (content validity, structural validity, reliability, convergent validity), low (internal consistency, known groups), and very low (cross cultural validity).

**Table 1**Number of studies per scale.

Scale name	Dimension(s) of ageism assessed	No. of articles	References
Aging perceptions questionnaire	Explicit: Stereotypes, prejudice, discrimination	7	(Barker et al., 2007; Ingrand et al., 2012; Sexton et al., 2014; Slotman et al., 2015; Chen et al., 2016; Moghadam et al., 2016; Slotman et al., 2017)
Aging semantic differential	Explicit: Stereotypes	15	(Rosencranz and McNevin, 1969; Underwood et al., 1985; Gekoski et al., 1991; O'Hanlon et al., 1993; Intrieri et al., 1995; Villar Posada, 1997; Polizzi and Millikin, 2002; Polizzi, 2003; Stewart et al., 2007; Iwasaki and Jones, 2008; Boudjemad and Gana, 2009; Gluth et al., 2010; Gonzales et al., 2010; Carlson, 2015; Gonzales et al., 2017)
Anxiety about ageing questionnaire	Explicit: Stereotypes, prejudice, discrimination	6	(Lasher, 1987; Watkins et al., 1998; Rivera-Ledesma et al., 2007; Gao, 2012; Koukouli et al., 2013; Sargent-Cox et al., 2014)
Attitudes to aging questionnaire	Explicit: Stereotypes, prejudice, discrimination	9	(Laidlaw et al., 2007; Chachamovich et al., 2008; Kalfoss et al., 2010; Lucas-Carrasco et al., 2013; Shenkin et al., 2014; Brown et al., 2015; Helmes and Pachana, 2016; Marquet et al., 2016; Rejeh et al., 2017)
Expectations Regarding Aging	Explicit: Stereotypes	6	(Sarkisian et al., 2001, 2002; Sarkisian et al., 2005; Joshi et al., 2010; Beser et al., 2012; Sparks et al., 2013)
Facts on aging quiz	Explicit: Stereotypes	35	(Palmore, 1977; Klemmack, 1978; Holtzman and Beck, 1979; Miller and Dodder, 1980; Laner, 1981; Luszcz, 1982; Romeis and Sussman, 1982; Matthews et al., 1984; Miller and Dodder, 1984; Courtenay and Weidemann, 1985; Dail and Johnson, 1983, 1986; McCutcheon, 1986; Donnelly et al., 1987; Norris et al., 1987; Kline et al., 1990; Kline and Kline, 1991a, b; O'Hanlon et al., 1993; Lusk et al., 1995; Harris and Changas, 1994; Harris et al., 1996; Kramer et al., 2001; Pennington et al., 2001; Obiekwe, 2001; Seufert and Carrozza, 2002; Cowan et al., 2004; Runkawatt, 2007; Unwin et al., 2008; Wang et al., 2010; Nakao et al., 2013; Pachana et al., 2013; Van der Elst et al., 2014; Helmes, 2016; Helmes and Pachana, 2016; Shiovitz-Ezra et al., 2016)
Fraboni scale of ageism	Explicit: Stereotypes, prejudice, discrimination	8	(Fraboni et al., 1990; Rupp et al., 2005; Bodner and Lazar, 2008; Boudjemad and Gana, 2009; Lin et al., 2010; Kutlu et al., 2012; Helmes and Pachana, 2016; Shiovitz-Ezra et al., 2016)
Image of aging scale	Explicit: Stereotypes	3	(Levy et al., 2004; Bai et al., 2012; Fernández-Ballesteros et al., 2017)
Kogan's attitudes towards older people scale	Explicit: Stereotypes, prejudice	17	(Kogan, 1961; Hicks et al., 1976; Wingard, 1980; Hilt, 1997; Söderhamn et al., 2000; Lambrinou et al., 2005; Ogiwara et al., 2007; Runkawatt, 2007; Iwasaki and Jones, 2008; Helmes and Campbell, 2009; Yen et al., 2009; Erdemir et al., 2011; Küçükgüçlü et al., 2011; Kiliç and Adibelli, 2011; Rejeh et al., 2012; Matarese et al., 2013; Vitman-Schorr et al., 2014)
Reactions to aging questionnaire	Explicit: Stereotypes, prejudice	5	(Gething, 1994; Netz et al., 2001; Getting et al., 2002; Gething et al., 2004; Helmes and Pachana, 2016)
Tuckman and Lorge questionnaire	Explicit: Stereotypes	6	(Tuckman and Lorge, 1954; Axelrod and Eisdorfer, 1961; Eisdorfer, 1966; Hicks et al., 1976; Wingard, 1980; Helmes and Campbell, 2009)

Note: Some articles evaluated more than one scale.

Two additional scales met two of the three minimum criteria for psychometric validation (structural validity and internal consistency) and may benefit from further modifications to resolve the current inconsistent rating ( $\pm$ ) for content validity. The first is the Attitudes to Aging Questionnaire, which was assessed by nine different studies (with some studies conducted by the same group and possibly using overlapping data (Laidlaw et al., 2018, 2007; Lucas-Carrasco et al., 2013; Shenkin et al., 2014)). It consists of 24 statements about old age divided into three subscales, and ranked on a 5-point Likert scale (Laidlaw et al., 2007). The scale examines stereotypes, prejudice and discrimination towards others and towards oneself. Content validity was judged as inconsistent ( ± ) because the proposed factor structure included, under the same factor, items that assess both stereotypes towards others ("old age is a time of loneliness") and towards oneself ("I am losing my physical independence as I get older"). Some items seemed ambiguous with regards to the age group concerned (e.g. "I feel excluded from things because of my age"), and others seemed to be only appropriate for people over a certain age (e.g. "I don't feel involved in society now that I'm older"). The quality of the evidence for this property was moderate. Structural validity, internal consistency, and construct validity (convergent and known-groups validity) were judged as adequate, with the quality of the evidence being rated as low across all measurement properties, except for known-groups validity, which was rated as moderate. Reliability was indeterminate and cross-cultural validity was inadequate with the quality of the evidence being rated as moderate for both properties.

The second scale that met two of the three minimum criteria for psychometric validation was the Kogan's Attitudes towards Old People

Scale, which was evaluated by 17 different studies (with two of the studies being based on the same data (Hicks et al., 1976; Wingard, 1980)). This is a 34-item scale, composed of a positive subscale including 17 items (e.g., "it is evident that most old people are very different from one another") and a negative subscale including 17 items (e.g., "old people have too much power in business and politics"). The scale assesses explicit prejudice and stereotypes towards older people using a 7-point Likert response scale. The content validity of this scale was rated as inconsistent (  $\pm$  ) because the proposed factor structure fails to consider the two dimensions of ageism that are being assessed prejudice and stereotypes. For example, an item assessing prejudice ("If old people expect to be liked, their first step is to try to get rid of their irritating faults") is included under the same factor as an item assessing stereotypes ("Most old people are constantly complaining about the behavior of the younger generation"). Also, though the two proposed factors are supposed to include identical items phrased either positively or negatively, this is not always the case. For example, the negative factor includes the item "If old people expect to be liked, their first step is to try to get rid of their irritating faults" in opposition to the item "When you think about it, old people have the same faults as anybody else." Some items are also difficult to understand (e.g. "...it's hard to figure out what makes them tick"). The overall quality of the evidence for this property was moderate. Structural validity, internal consistency, reliability and known groups validity were rated as adequate and their evidence base was rated as low, except for reliability which was rated as moderate. Convergent validity was rated as inconsistent and criterion validity as indeterminate (?) with the quality of evidence being low and very low, respectively.

Overall rating of each measurement property per scale and grading of the quality of evidence per measurement property per scale across all studies. Table 2

)												
		Aging perceptions questionnaire	Aging semantic differential	Anxiety about ageing questionnaire	Attitudes to aging questionnaire	Expectations Regarding Aging	Facts on aging quiz	Fraboni scale of ageism	Image of aging scale	Kogan's attitudes towards older people scale	Reactions to aging questionnaire	Tuckman & Lorge Questionnaire
Content validity	Overall	-/+	+	-/+	-/+	+	-/+	-/+	+	-/+	-/+	-/+
	rating Quality of	Moderate	Moderate	Low	Moderate	Moderate	Moderate	Moderate	Moderate	Moderate	Moderate	Very low
Structural validity	Overall	+	ı	+	+	+	+	+	-/+	+	خ -	ئ
	rating Quality of	Low	Low	Moderate	Low	Moderate	Moderate	Moderate	Low	Low	Moderate	Very low
Internal	Overall	I	+	I	+	+	٠.	ı	-/+	+	1	٠.
CONSTRUCTOR	Quality of	Low	Low	Low	Low	Low	Low	Low	Low	Low	Moderate	Low
Cross cultural	evidence Overall	ı	+		ı	c	۰	+	ı		ı	
validity/	rating	I	÷	I	I			F	I		I	
measurement invariance	Quality of	Low	Moderate	Low	Moderate	Very low	Moderate	Low	Moderate		Very low	
Reliability	evidence Overall	+	+		-/+	+	I	+	+	+		I
	rating Quality of	Moderate	Moderate		Moderate	Moderate	Moderate	Very low	Moderate	Moderate		Moderate
	evidence											
Measurement error							<i>د</i> ٠					
	rating Quality of						Very low					
	evidence											
Criterion validity	Overall	+				<i>د</i> ٠				۲-		
	rating Quality of	High				Moderate				Very low		
1. 1. 1. 1. 1. 1. 1. 1. 1. 1. 1. 1. 1. 1	evidence	-		(+=====================================	+	-	(+=0==0	_	-	(+=====================================	6 (+====================================	(+=====================================
Construct Vandity	rating	+ (convergent & known groups)	+/convergent) +/- (known groups)	+ (convergent) - (known groups)	+ (convergent & known groups)	+ (convergent & known groups)	-(convergent), + (known groups)	(convergent & known	+ (convergent & known groups)	+/-(convergent), + (known groups)	+/-(convergent),? (known groups)	(known groups)
	Quality of evidence	High (convergent), Moderate	Low (convergent & known groups)	Moderate (convergent & known groups)	Low (convergent), Moderate	Moderate (convergent), Low (known	Low (convergent & known groups)	Moderate (convergent & known	High (convergent), Low (known	Low (convergent & known groups)	Low (convergent), Moderate (known groups)	Very low (convergent), Moderate (known
		(known groups)			(known groups)	groups)		groups)	groups)			groups)
Responsiveness	Overall		٠,				+					٠.
	rating		Vory low				Vory low					Vory low
	Quanty of		very 10w				very 10w					very 10 w
	evidence											

Overall rating of psychometric property: + (sufficient), + /- (insufficient), + /- (inconsistent),? (indeterminate). Overall quality of the evidence: High (very confident that the true measurement lies close to the estimate). Moderate (moderately confident in the measurement property estimate).

#### 4. Discussion

Identifying a comprehensive scale with adequate psychometric properties is a necessary step in tackling ageism. As past research in the field of ageism has largely relied on scales that have not been comprehensively evaluated for psychometrics properties (Ayalon and Gum, 2011; Palmore, 2001), interpretations about prevalence of ageism are questionable. This is the first study to systematically evaluate existing ageism scales. The 106 records included in this study assessed the psychometric properties of 11 scales. All scales evaluated in this review explicitly assess ageism. An explicit assessment of ageism enquires about people's thoughts, feelings or behaviors towards older adults because of their age (Palmore, 2001), whereas an implicit assessment does not reveal that the focus of the assessment concerns age. Hence, there is no possible control over the responses given to implicit tests, which are thought to be free of social demand characteristics (Cherry et al., 2015; Greenwald et al., 2002).

Despite the number of scales available to explicitly measure ageism, only the Expectations Regarding Aging has adequate content validity, structural validity and internal consistency. Further studies are however required to get a clearer understanding of the cross-cultural validity, measurement error, criterion validity, and responsiveness of this scale. Moreover, the fact that this is an explicit scale that only assesses stereotypes precludes its use as a comprehensive ageism scale. The remaining ten scales included in this review need further psychometric evaluation and refinement. It is worth noting that two of the scales reviewed, the Attitudes to Aging Questionnaire and the Kogan's Attitudes towards Older People Scale, which had adequate structural validity and internal consistency, may benefit from revisions to improve their content validity. Indeed, one important finding from this study is that the dimension(s) of ageism assessed by existing scales is not always clear. The concept 'attitudes' is often used to refer to several dimensions of ageism (e.g. stereotypes and prejudice) without clear indications of the intended meaning. Given the multi-dimensional nature of ageism, it is desired to have scales, which clearly address all three dimensions. The reference populations used across scales also varied with some scales including multiple references. Research has shown that older adults seem to distinguish between their own ageing and the ageing of others (Gething, 1994; Helmes and Pachana, 2016), so including multiple reference populations in a single scale may be beneficial.

In reviewing the findings, it is important to note the study's limitations. Despite ongoing consultations with information specialists, the use of snowballing, and the conduct of specific bibliographic searches, it is possible that relevant articles were missed. In addition, the COSMIN guidelines do not yet offer an easy-to-use-format for data extraction and quality assessment. As a result, it is possible that errors were inadvertently made when extracting data, assessing properties and quality of the evidence. To overcome this limitation, two independent raters conducted the initial extraction and assessment, with at least a third rater checking and confirming the results.

### 5. Conclusions

This systematic review reveals a gap in the ageism field. Of all available ageism scales, only one met minimum requirements for psychometric validation but still failed to cover all dimensions of ageism. This review also revealed that there is a general lack of psychometric assessments of existing ageism scales with many having less than three independent studies as their evidence base. For those scales that do have assessments by three or more independent studies, evidence is often of low quality and /or provided on only a handful of psychometric properties. Moreover, studies often yield indeterminate or inconsistent results on the measurement properties assessed.

Without comprehensive and psychometrically valid ageism scales we may not be able to accurately assess the prevalence of ageism and evaluate if available strategies to reduce or prevent it work, which can result in poor investments and hinder global and national efforts to tackle ageism. This study signals a need to further study scales that evaluate explicit aspects, with a specific focus on those scales that measure the three dimensions of ageism. It also highlights the need to identify scales that evaluate implicit aspects of ageism. Even though it is possible that such scales exist, they have not been examined by independent research groups and are therefore still lacking psychometric support. Our findings also highlight the need for research in a more diverse group of countries, and the inclusion of a more diverse pool of participants. The development and validation of a new ageism scale that covers all dimensions of ageism, includes different reference targets (i.e. self and others), and accounts for both positive and negative ageism, and explicit and implicit manifestations of this phenomenon is desirable.

#### Contributors

LA and VFN contributed equally to this work, and were involved in study conceptualization and design, data collection and screening, data extraction and synthesis, results interpretation and manuscript writing. PD, SM, JPB, GR, JS, MW contributed to data screening, data extraction and final drafting of the paper.

The Corresponding Author (VFN) had full access to all the data in the study and had final responsibility for the decision to submit for publication.

## Transparency declaration

The lead authors (LA, VFN) affirm that this manuscript is an honest, accurate, and transparent account of the study being reported; that no important aspects of the study have been omitted; and that any discrepancies from the study as planned (and, if relevant, registered) have been explained.

# Ethics approval

Not required for this study.

Declaration of Competing Interest

The authors have no conflict of interest to report.

# **Funding**

This research did not receive any specific grant from funding agencies in the public, commercial, or not-for-profit sectors.

#### Acknowledgements

This article was developed thanks to partnerships created through COST Action IS1402 Ageism - a multi-national, interdisciplinary perspective, supported by COST (European Cooperation in Science and Technology). We thank Kavita Kothari and Tomas Allen for their support in developing the search strategy. We also thank Chantal Barber, Joana Mendonça and João Mariano for their assistance in the removal of completely irrelevant records, as well as Karl Pillemer for supporting access to Covidence software. Special thanks are also extended to Eva Evertsson and Elisabeth Nylander from Jönköping University Library for their help in sourcing out the relevant literature. The authors alone are responsible for the views expressed in this article and they do not necessarily represent the views, decisions or policies of the institutions in which they are affiliated.

#### Appendix A. "Ageism" Search terms for PubMed & Electronic databases

#### PubMed search strategy

Filter applied: published after 1970

#### F Search string

- 1 ("Ageism"[MeSH] OR ageism[TiAb] OR ageism[TiAb] OR ageist[TiAb] OR ageist[TiAb] OR "age discrimination"[TiAb] OR "age prejudice"[TiAb] OR "age stereotype"[TiAb] OR "self perceptions of ageing"[TiAB] OR "self perceptions of ageing"[TiAB] OR "age identity"[Tiab])
- 2 (("Aged"[Mesh] OR "Aged, 80 and over"[MeSH] OR "Frail Elderly"[MeSH] OR elder\*[TiAb] OR "seniors"[TiAb] OR "older adult"[TiAb] OR "older person"[TiAb] OR "aging"[MeSH] OR "ageing"[TiAb] OR "aging"[TiAb] OR "old age"[Ti]) AND ("Social Exclusion"[Tiab] OR "social Perception"[Tiab] OR "social Perception"[Tiab] OR "seriotyped behavior"[Mesh] OR "social perception"[Ti] OR "age identification"[ti] OR "self-perceptions"[tiAb] OR "Prejudice"[MeSH] OR "prejudice"[TiAb] OR stereotyped "ITAb] OR "Stereotyping"[MeSH] OR "Social Discrimination"[Mesh] OR "Intergenerational Relations"[Mesh]))
- 3 ("Animals" NOT ("Animals" [Mesh] AND "Humans" [Mesh]))
- 4 Plants[Mesh]
- 5 Step 1 OR Step 2 NOT Step 3 NOT Step 4

#### Electronic databases searched

PubMed, PsychInfo, Ageline, CINAHL, EBSCO, EMBASE, Cochrane Database of Systematic Reviews, Global Index Medius, Campbell Collaboration, Prospero, Epistemonikos, DARE, Open Grey and Greynet.

### Appendix B. Supplementary data

Supplementary material related to this article can be found, in the online version, at doi:https://doi.org/10.1016/j.arr.2019.100919.

#### References

- Allen, J.O., 2015. Ageism as a risk factor for chronic disease. Gerontologist 56, 610–614.
  Atkinson, L., Cipriani, A., 2018. How to carry out a literature search for a systematic review: a practical guide. Bipsych Adv. 24.
- Axelrod, S., Eisdorfer, C., 1961. Attitudes toward old people: an empirical analysis of the stimulus-group validity of the Tuckman-Lorge questionnaire. J. Gerontol.
- Ayalon, L., Gum, A.M., 2011. The relationships between major lifetime discrimination, everyday discrimination, and mental health in three racial and ethnic groups of older adults. Aging Ment. Health 15, 587–594.
- Ayalon, L., Tesch-Römer, C., 2017. Taking a Closer Look at Ageism: Self-and Other-directed Ageist Attitudes and Discrimination. Springer.
- Bai, X., Chan, K., Chow, N., 2012. Validation of self-image of aging scale for Chinese elders. Int. J. Aging Hum. Dev. 74, 67–86.
- Barker, M., O'Hanlon, A., McGee, H.M., Hickey, A., Conroy, R.M., 2007. Cross-sectional validation of the Aging Perceptions Questionnaire: a multidimensional instrument for assessing self-perceptions of aging. BMC Geriatr. 7, 9.
- Beser, A., Kucukguclu, O., Bahar, Z., Akpinar, B., 2012. Study of validity and reliability of the scale regarding the expectations about aging. Health Med. J. 6, 3107–3112.
- Bodner, E., Lazar, A., 2008. Ageism among Israeli students: structure and demographic influences. Int. Psychogeriatr. 20, 1046–1058.
- Boudjemad, V., Gana, K., 2009. Ageism: adaptation of the Fraboni of Ageism Scale-Revised to the French language and testing the effects of empathy, social dominance orientation and dogmatism on ageism. Can. J. Aging. La revue canadienne du vieillissement 28, 371–389.
- Brown, L., Bowden, S., Bryant, C., Brown, V., Bei, B., Gilson, K.-M., Komiti, A., Judd, F., 2015. Validation and utility of the Attitudes to Ageing Questionnaire: links to menopause and well-being trajectories. Maturitas 82, 190–196.
- Carlson, K.J., 2015. Individual perceptions of older adults. The University of Nebraska-Lincoln.
- Chachamovich, E., Fleck, M.P., Trentini, C.M., Laidlaw, K., Power, M.J., 2008.

  Development and validation of the Brazilian version of the Attitudes to Aging
  Questionnaire (AAQ): an example of merging classical psychometric theory and the
  Rasch measurement model. Health Qual. Life Outcomes 6, 5.
- Chen, X., Hu, Y., Zhu, D., Li, J., Zhou, L., 2016. Chinese version of the Aging Perceptions Questionnaire (C-APQ): assessment of reliability and validity. Aging Ment. Health 20, 567–574.
- Cherry, K.E., Allen, P.D., Denver, J.Y., Holland, K.R., 2015. Contributions of social desirability to self-reported ageism. J. Appl. Gerontol. 34, 712–733.
- Courtenay, B.C., Weidemann, C., 1985. The effects of a "don't know" response on Palmore's facts on aging quizzes. Gerontologist 25, 177–181.
- Covidence systematic review software, 2017. Veritas Health Innovation. Available at. Veritas Health Innovation, Melbourne, Australia. <a href="https://www.covidence.org">www.covidence.org</a>.
- Cowan, D.T., Fitzpatrick, J.M., Roberts, J.D., While, A.E., 2004. Measuring the knowledge and attitudes of health care staff toward older people: sensitivity of measurement instruments. Educ. Gerontol. 30, 237–254.
- Dail, P.W., Johnson, J.E., 1983. Measuring Change in Undergraduate Student's Perceptions About Aging Using the Palmore Facts on Aging Quiz.

- Dail, P.W., Johnson, J.E., 1986. Measuring change in undergraduate students' perceptions about aging using the Palmore Facts on Aging Quiz. Gerontol. Geriatr. Educ. 5, 61–67
- Donnelly, M.B., Duthie Jr., E.H., Kirsling, R.A., Gambert, S.R., 1987. The use of the combined Palmore and Dye and Sassenrath aging quizzes to assess gerontological knowledge in medical education. Gerontol. Geriatr. Educ. 6, 11–24.
- Eisdorfer, C., 1966. Attitudes toward old people: a re-analysis of the item-validity of the stereotype scale. Young 115, 112.
- Erdemir, F., Kav, S., Citak, E.A., Hanoglu, Z., Karahan, A., 2011. A Turkish version of Kogan's attitude toward older people (KAOP) scale: reliability and validity assessment. Arch. Gerontol. Geriatr. 52, e162–e165.
- Fernández-Ballesteros, R., Olmos, R., Santacreu, M., Bustillos, A., Schettin, R., Huici, C., Rivera, J.M., 2017. Assessing aging stereotypes: personal stereotypes, self-stereotypes and self-perception of aging. Psicothema 29.
- Fraboni, M., Saltstone, R., Hughes, S., 1990. The Fraboni Scale of Ageism (FSA): an attempt at a more precise measure of ageism. Can. J. Aging /La revue canadienne du vieillissement 9, 56–66.
- Gao, Y.-J., 2012. Measurement of aging anxiety in Taiwan: an application of a multidimensional item response model. Soc. Behav. Personal. Int. J. 40, 557–566.
- Gekoski, W.L., Knox, V.J., Kelly, L.E., 1991. The factor structure of the aging semantic differential: a failure to replicate Rosencranz and McNevin. J. Soc. Psychol. 131, 593–595.
- Gething, L., 1994. Health professional attitudes towards ageing and older people: preliminary report of the Reactions to Ageing Questionnaire. Aust. J. Ageing 13, 77–81.
- Gething, L., Fethney, J., McKee, K., Persson, L.O., Goff, M., Churchward, M., Matthews, S., Halvarsson, M., Johannsson, I., 2004. Validation of the reactions to ageing questionnaire: assessing similarities across several countries. J. Gerontol. Nurs. 30, 47–54.
- Getting, L., Fethney, J., McKee, K., Churchward, M., Goff, M., Matthews, S., 2002.
  Knowledge, stereotyping and attitudes towards self ageing. Australas. J. Ageing 21, 74–79.
- Gluth, S., Ebner, N.C., Schmiedek, F., 2010. Attitudes toward younger and older adults: the German aging semantic differential. Int. J. Behav. Dev. 34, 147–158.
- Gonzales, E., Marchiondo, L.A., Tan, J., Wang, Y., Chen, H., 2017. The aging semantic differential in mandarin chinese: measuring attitudes toward older adults in China. J. Gerontol. Soc. Work 60, 245–254.
- Gonzales, E., Tan, J., Morrow-Howell, N., 2010. Assessment of the refined aging semantic differential: recommendations for enhancing validity. J. Gerontol. Soc. Work 53, 304–318.
- Greenwald, A.G., Banaji, M.R., Rudman, L.A., Farnham, S.D., Nosek, B.A., Mellott, D.S., 2002. A unified theory of implicit attitudes, stereotypes, self-esteem, and self-concept. Psychol. Rev. 109, 3.
- Harris, D.K., Changas, P.S., 1994. Revision of Palmore's Second Facts on Aging Quiz From a True-false to a Multiple-choice Format.
- Harris, D.K., Changas, P.S., Palmore, E.B., 1996. Palmore's first Facts on Aging Quiz in a multiple-choice format. Educational Gerontology: An International Quarterly 22, 575–589.
- Helmes, E., 2016. Development of a canadian adaptation of the facts on aging quiz. Adv. Aging Res. 5, 71.

- Helmes, E., Campbell, A., 2009. Differential sensitivity to administration format of measures of attitudes toward older adults. Gerontologist 50, 60–65.
- Helmes, E., Pachana, N.A., 2016. Dimensions of stereotypical attitudes among older adults: analysis of two countries. Geriatr. Gerontol. Int. 16, 1226–1230.
- Hicks, D.A., Rogers, C.J., Shemberg, K., 1976. "Attitudes" toward the elderly: a comparison of measures. Exp. Aging Res. 2, 119–124.
- Hilt, M.L., 1997. The Kogan attitudes toward old people scale: is it time for a revision? Psychol. Rep. 80, 1372–1374.
- Holtzman, J.M., Beck, J.D., 1979. Palmore's facts on aging quiz: a reappraisal. Gerontologist 19, 116–120.
- Ingrand, I., Houeto, J.L., Gil, R., Mc Gee, H., Ingrand, P., Paccalin, M., 2012. The validation of a French-language version of the Aging Perceptions Questionnaire (APQ) and its extension to a population aged 55 and over. BMC Geriatr. 12, 17.
- Intrieri, R.C., von Eye, A., Kelly, J.A., 1995. The aging semantic differential: a confirmatory factor analysis. Gerontologist 35, 616–621.
- Iversen, T.N., Larsen, L., Solem, P.E., 2009. A conceptual analysis of ageism. Nord. Psychol. 61, 4.
- Iwasaki, M., Jones, J.A., 2008. Attitudes toward older adults: a reexamination of two major scales. Gerontol. Geriatr. Educ. 29, 139–157.
- Joshi, V.D., Malhotra, R., Lim, J.F., Ostbye, T., Wong, M., 2010. Validity and reliability of the expectations regarding aging (ERA-12) instrument among middle-aged Singaporeans. Ann. Acad. Med. Singapore 39, 394–398.
- Kalfoss, M.H., Low, G., Molzahn, A.E., 2010. Reliability and validity of the attitudes to ageing questionnaire for Canadian and Norwegian older adults. Scand. J. Caring Sci. 24, 75–85.
- Kiliç, D., Adibelli, D., 2011. The validity and reliability of Kogan's attitude towards old people scale in the Turkish society. Health 3, 602.
- Klemmack, D.L., 1978. An examination of Palmore's facts on aging quiz. Gerontologist 18, 403–406.
- Kline, D.W., Scialfa, C.T., Stier, D., Babbitt, T.J., 1990. Effects of bias and educational experience on two knowledge of aging questionnaires. Educ. Gerontol. Int. Quart. 16, 297–310.
- Kline, T.J., Kline, D.W., 1991a. The association between education, experience, and performance on two knowledge of aging and elderly questionnaires. Educ. Gerontol. Int. Quart. 17, 355–361.
- Kline, T.J., Kline, D.W., 1991b. Identification of response Bias on two knowledge of aging questionnaires by use of radomization tests. Gerontol. Geriatr. Educ. 11. 67–76.
- Kogan, N., 1961. Attitudes toward old people: the development of a scale and an examination of correlates. J. Abnorm. Soc. Psychol. 62, 44.
- Koukouli, S., Pattakou-Parasyri, V., Kalaitzaki, A.E., 2013. Self-reported aging anxiety in Greek students, health care professionals, and community residents: a comparative study. Gerontologist 54, 201–210.
- Kramer, B.J., Damron-Rodriguez, J., Lee, M., Wong, M.M., 2001. Medical house staff performance on the facts of aging quiz: a comparison of test formats. Gerontol. Geriatr. Educ. 21, 41–51.
- Küçükgüçlü, Ö., Mert, H., Akpınar, B., 2011. Reliability and validity of Turkish version of attitudes toward old people scale. J. Clin. Nurs. 20, 3196–3203.
- Kutlu, Y., Kucuk, L., Yildiz Findik, U., 2012. Psychometric properties of the turkish version of the fraboni scale of ageism. Nurs. Health Sci. 14, 464–471.
- Laidlaw, K., Kishita, N., Shenkin, S.D., Power, M.J., 2018. Development of a short form of the Attitudes to Ageing Questionnaire (AAQ). Int. J. Geriatr. Psychiatry 33, 113–121. Laidlaw, K., Power, M., Schmidt, S., 2007. The Attitudes to Ageing Questionnaire (AAQ):
- Laidlaw, K., Power, M., Schmidt, S., 2007. The Attitudes to Ageing Questionnaire (AAQ): development and psychometric properties. Int. J. Geriatr. Psychiatry 22, 367–379.
- Lambrinou, E., Sourtzi, P., Kalokerinou, A., Lemonidou, C., 2005. Reliability and validity of the greek version of Kogan's old people scale. J. Clin. Nurs. 14, 1241–1247.
- Lamont, R.A., Swift, H.J., Abrams, D., 2015. A review and meta-analysis of age-based stereotype threat: negative stereotypes, not facts, do the damage. Psychol. Aging 30, 180.
- Laner, M.R., 1981. Palmore's facts on aging quiz: does it measure learning? Gerontol. Geriatr. Educ. 2, 3–8.
- Lasher, K.P., 1987. Development and Initial Validation of the Anxiety About Aging Scale. Levy, B.R., Banaji, M.R., 2002. Implicit ageism. Ageism: Stereotyping and Prejudice Against Older Persons. pp. 49–75.
- Levy, B.R., Kasl, S.V., Gill, T.M., 2004. Image of aging scale. Percept. Mot. Skills 99, 208-210.
- Levy, B.R., Slade, M.D., Kunkel, S.R., Kasl, S.V., 2002. Longevity increased by positive self-perceptions of aging. J. Pers. Soc. Psychol. 83, 261.
- Levy, B.R., Slade, M.D., Murphy, T.E., Gill, T.M., 2012. Association between positive age stereotypes and recovery from disability in older persons. JAMA 308, 1972–1973.
- Lin, X., Bryant, C., Boldero, J., 2010. Measures for assessing student attitudes toward older people. Educ. Gerontol. 37, 12–26.
- Lucas-Carrasco, R., Laidlaw, K., Gómez-Benito, J., Power, M.J., 2013. Reliability and validity of the Attitudes to Ageing Questionnaire (AAQ) in older people in Spain. Int. Psychogeriatr. 25, 490–499.
- Lusk, S.L., Williams, R.A., Hsuing, S., 1995. Evaluation of the facts on aging quizzes I & II.
  J. Nurs. Educ. 34, 317–324.
- Luszcz, M.A., 1982. Facts on aging: an Australian validation. Gerontologist 22, 369–372.
  Marquet, M., Missotten, P., Schroyen, S., van Sambeek, I., van den Akker, M., Van Den Broeke, C., Buntinx, F., Adam, S., 2016. A validation of the French version of the Attitudes to Aging Questionnaire (AAQ): factor structure, reliability and validity. Psychol. Belg. 56, 80–100.
- Matarese, M., Lommi, M., Pedone, C., Alvaro, R., De Marinis, M.G., 2013. Nursing student attitudes towards older people: validity and reliability of the Italian version of the Kogan Attitudes towards older People scale. J. Adv. Nurs. 69, 175–184.
- Matthews, A.M., Tindale, J.A., Norris, J.E., 1984. The facts on aging quiz: a Canadian validation and cross-cultural comparison. Can. J. Aging/La Revue Canadienne du

- Vieillissement 3, 165-174.
- McCutcheon, L.E., 1986. Development of the psychological facts on aging quiz. Community/Junior Coll. Quart. 10, 123–129.
- McHugh, K.E., 2003. Three faces of ageism: society, image and place. Ageing Soc. 23, 165–185.
- Miller, R.B., Dodder, R.A., 1980. A revision of Palmore's facts on aging quiz. Gerontologist 20, 673–679.
- Miller, R.B., Dodder, R.A., 1984. An empirical analysis of Palmore's facts on aging quiz and the miller-dodder revision. Sociol. Spectr. 4, 53–69.
- Moghadam, L.S., Foroughan, M., Shahboulaghi, F.M., Ahmadi, F., Sajjadi, M., Farhadi, A., 2016. Validity and reliability of the Persian version of the Brief Aging Perceptions Questionnaire in Iranian older adults. Clin. Interv. Aging 11, 507.
- Mokkink, L.B., Prinsen, C., Patrick, D.L., Alonso, J., Bouter, L.M., de Vet, H.C., Terwee, C.B., Mokkink, L., 2018. COSMIN Methodology for Systematic Reviews of Patient-reported Outcome Measures (PROMs). User Manual 78. pp. 1.
- Nakao, K.C., Damron-Rodriguez, J., Lawrance, F.P., Volland, P.J., 2013. Examination of the psychometric properties of the knowledge of aging for social work quiz. Educ. Gerontol. 39, 761–771.
- Netz, Y., Guthrie, J., Garamszegi, C., Dennerstein, L., 2001. Attitudes of middle-aged women to aging: contribution of the Reactions to Aging Questionnaire. Climacteric 4, 306–313.
- Norris, J.E., Tindale, J.A., Matthews, A.M., 1987. The factor structure of the Facts on Aging Quiz. Gerontologist 27, 673–676.
- O'Hanlon, A.M., Camp, C.J., Osofsky, H.J., 1993. Knowledge of and attitudes toward aging in young, middle-aged, and older college students: a comparison of two measures of knowledge of aging, Educ. Gerontol. Int. Quart. 19, 753–766.
- Obiekwe, J.C., 2001. An Item Response Theory Analysis of Palmore's Facts on Aging Quiz (FAQ) Using the Three Parameter Model.

  Officer, A., de la Fuente-Núñez, V., 2018. A global campaign to combat ageism. Bull.
- Officer, A., de la Fuente-Núñez, V., 2018. A global campaign to combat ageism. Bull. World Health Organ. 96, 295.
- Ogiwara, S., Inoue, K., Koshimizu, S., 2007. Reliability and validity of a japanese version of Attitudes towards the Elderly'Scale. J. Phys. Ther. Sci. 19, 27–32.
- Pachana, N.A., Helmes, E., Gudgeon, S., 2013. An A ustralian facts on ageing quiz. Australas. J. Ageing 32, 117–121.
- Palmore, E., 1977. Facts on aging: a short quiz. Gerontologist 17, 315-320.
- Palmore, E., 2001. The ageism survey: first findings. Gerontologist 41, 572-575.
- Pennington, N.A.P., Coyle, Sarah L., Helen, 2001. Use of the facts on aging quiz in New Zealand: validation of questions, performance of a student sample, and effects of a don't know option. Educ. Gerontol. 27, 409–416.
- Polizzi, K.G., 2003. Assessing attitudes toward the elderly: polizzi's refined version of the aging semantic differential. Educ. Gerontol. 29, 197–216.
- Polizzi, K.G., Millikin, R.J., 2002. Attitudes toward the elderly: identifying problematic usage of ageist and overextended terminology in research instructions. Educ. Gerontol. 28, 367–377.
- Rejeh, N., Heravi-Karimooi, M., Vaismoradi, M., Griffiths, P., Nikkhah, M., Bahrami, T., 2017. Psychometric properties of the Farsi version of Attitudes to Aging Questionnaire in Iranian older adults. Clin. Interv. Aging 12, 1531.
- Rejeh, N., HERAVI-KARIMOOI, M., Montazeri, A., Foroughan, M., Vaismoradi, M., 2012. Psychometric properties of the Iranian version of the Kogan's attitudes toward older people scale. Jpn. J. Nurs. Sci. 9, 216–222.
- Rivera-Ledesma, A., Montero-Lopez Lena, M., Gonzalez-Celis Rangel, A.L., Sanchez-Sosa, J.J., 2007. Lasher and Faulkender. Anxiety about ageing scale: Psychometric properties on Mexican elderly. Salud Mental 30, 55–61.
- Romeis, J.C., Sussman, M.B., 1982. Cross cultural differences on the Facts on Ageing Quiz: additional comments on age bias. Ageing Soc. 2, 357–370.
- Rosencranz, H.A., McNevin, T.E., 1969. A factor analysis of attitudes toward the aged. Gerontologist.
- Runkawatt, V., 2007. Evaluation of the Psychometric Properties of the Thai Versions of Palmore's Facts on Aging Quiz and Kogan's Attitude Toward Old People in Thai Adolescents. State University of New York at Buffalo.
- Rupp, D.E., Vodanovich, S.J., Credé, M., 2005. The multidimensional nature of ageism: construct validity and group differences. J. Soc. Psychol. 145, 335–362.
- Sargent-Cox, K.A., Rippon, M., Burns, R.A., 2014. Measuring anxiety about aging across the adult lifespan. Int. Psychogeriatr. 26, 135–145.
- Sarkisian, C.A., Hays, R.D., Berry, S., Mangione, C.M., 2002. Development, reliability, and validity of the expectations regarding aging (ERA-38) survey. Gerontologist 42, 534–542.
- Sarkisian, C.A., Hays, R.D., Berry, S.H., Mangione, C.M., 2001. Expectations regarding aging among older adults and physicians who care for older adults. Med. Care 1025–1036.
- Sarkisian, C.A., Steers, W.N., Hays, R.D., Mangione, C.M., 2005. Development of the 12item expectations regarding aging survey. Gerontologist 45, 240–248.
- Seufert, R.L., Carrozza, M.A., 2002. A test of Palmore's Facts on Aging Quizzes as alternate measures. J. Aging Stud. 16, 279–294.
- Sexton, E., King-Kallimanis, B.L., Morgan, K., McGee, H., 2014. Development of the Brief Ageing Perceptions Questionnaire (B-APQ): a confirmatory factor analysis approach to item reduction. BMC Geriatr. 14, 44.
- Shenkin, S.D., Watson, R., Laidlaw, K., Starr, J.M., Deary, I.J., 2014. The attitudes to ageing questionnaire: mokken scaling analysis. PLoS One 9, e99100.
- Shiovitz-Ezra, S., Ayalon, L., Brodsky, J., Doron, I.I., 2016. Measuring ageism based on knowledge, attitudes and behavior: findings from an Israeli pilot study. Ageing Int. 41, 298–310.
- Slotman, A., Cramm, J.M., Nieboer, A.P., 2015. Validation of the Dutch Aging Perceptions
  Questionnaire and development of a short version. Health Qual. Life Outcomes
- Slotman, A., Cramm, J.M., Nieboer, A.P., 2017, Validation of the Aging Perceptions

- Questionnaire Short on a sample of community-dwelling Turkish elderly migrants. Health Qual. Life Outcomes 15, 42.
- Söderhamn, O., Gustavsson, S.M., Lindencrona, C., 2000. Reliability and validity of a swedish version of Kogan's old people scale. Scand. J. Caring Sci. 14, 211–215.
- Sparks, C.R., Meisner, B.A., Young, B.W., 2013. Investigating general and self-expectations regarding aging in a physical activity context. Int. J. Sport Psychol. 44, 17–36.
- Stewart, T.J., Eleazer, G.P., Boland, R., Wieland, G.D., 2007. The middle of the road: results from the aging semantic differential with four cohorts of medical students. J. Am. Geriatr. Soc. 55, 1275–1280.
- Terwee, C.B., Prinsen, C., Chiarotto, A., de Vet, H., Bouter, L.M., Alonso, J., Westerman, M.J., Patrick, D.L., Mokkink, L.B., 2018. COSMIN Methodology for Assessing the Content Validity of PROMs-user Manual.
- Tuckman, J., Lorge, I., 1954. The influence of changed directions on stereotypes about ageing; before and after instruction. Educ. Psychol. Meas. 14, 128–132.
- Underwood, D.G., Eklund, S.J., Whisler, S., 1985. A Reexamination of the Factor Structure of the Aging Semantic Differential Using a Generalized Social Object.
- Unwin, B.K., Unwin, C.G., Olsen, C., Wilson, C., 2008. A new look at an old quiz: palmore's facts on aging quiz turns 30. J. Am. Geriatr. Soc. 56, 2162–2164.
- Van der Elst, E., Deschodt, M., Welsch, M., Milisen, K., de Casterlé, B.D., 2014. Internal consistency and construct validity assessment of a revised Facts on Aging Quiz for Flemish nursing students: an exploratory study. BMC Geriatr. 14, 128.
- Villar Posada, F., 1997. Construcción y evaluación en diferentes cohortes del DSE (Diferencial Semántico del envejecimiento). Anales de psicología 13.
- Vitman-Schorr, A., Iecovich, E., Alfasi, N., 2014. Reliability and validity of a Hebrew

- version of the Kogan's attitudes toward old people scale. Educ. Gerontol. 40, 315–326
- Vitman, A., Iecovich, E., Alfasi, N., 2013. Ageism and social integration of older adults in their neighborhoods in Israel. Gerontologist 54, 177–189.
- Wang, C.-C., Liao, W.-C., Kuo, P.-C., Yuan, S.-C., Chuang, H.-L., Lo, H.-C., Liao, H.-Y., Elaine, M., Lee, M.-C., Yen, C.-H., 2010. The Chinese version of the facts on aging quiz scale: reliability and validity assessment. Int. J. Nurs. Stud. 47, 742–752.
- Watkins, R.E., Coates, R., Ferroni, P., 1998. Measurement of aging anxiety in an elderly Australian population. Int. J. Aging Hum. Dev. 46, 319–332.
- Wethington, E., Pillemer, K., Principi, A., 2016. Research in Social Gerontology: Social Exclusion of Aging Adults, Social Exclusion. Springer, pp. 177–195.
- Wilson, D.M., Errasti-Ibarrondo, B., Low, G., 2019. Where are we now in relation to determining the prevalence of ageism in this era of escalating population ageing? Ageing Res. Rev. 51, 78–84.
- Wingard, J.A., 1980. Measures of attitudes toward the elderly: a statistical re-evaluation of comparability. Exp. Aging Res. 6, 299–313.
- World Health Organization, 2015. World Report on Ageing and Health. World Health Organization.
- Wurm, S., Benyamini, Y., 2014. Optimism buffers the detrimental effect of negative self-perceptions of ageing on physical and mental health. Psychol. Health 29, 832–848.
- Yen, C.-H., Liao, W.-C., Chen, Y.-R., Kao, M.-C., Lee, M.-C., Wang, C.-C., 2009. A Chinese version of Kogan's attitude toward older people scale: reliability and validity assessment. Int. J. Nurs. Stud. 46, 38–44.