



Cronfa - Swansea University Open Access Repository

This is an author produced version of a paper published in: *International Maritime Health*

Cronfa URL for this paper: http://cronfa.swan.ac.uk/Record/cronfa49140

Paper:

Carter, T., Williams, J. & Roberts, S. (2019). Crew and passenger deaths from vessel accidents in United Kingdom passenger ships since 1900. *International Maritime Health, 70*(1), 1-10. http://dx.doi.org/10.5603/IMH.2019.0001

Released under the terms of a Creative Common Attribution-Non Commercial-No Derivatives 4.0 International License (CC-BY-NC-ND).

This item is brought to you by Swansea University. Any person downloading material is agreeing to abide by the terms of the repository licence. Copies of full text items may be used or reproduced in any format or medium, without prior permission for personal research or study, educational or non-commercial purposes only. The copyright for any work remains with the original author unless otherwise specified. The full-text must not be sold in any format or medium without the formal permission of the copyright holder.

Permission for multiple reproductions should be obtained from the original author.

Authors are personally responsible for adhering to copyright and publisher restrictions when uploading content to the repository.

http://www.swansea.ac.uk/library/researchsupport/ris-support/

Crew and passenger deaths from vessel accidents in United Kingdom passenger ships since 1900

Tim Carter¹, John G. Williams², Stephen E. Roberts²

¹Norwegian Centre for Maritime and Diving Medicine, Haukeland University Hospital, Norway ²Medical School, Swansea University, Swansea, United Kingdom

ABSTRACT

Background: There is very limited systematic analysis of the causes and consequences of maritime accidents across the whole passenger sector during the twentieth century either in United Kingdom (UK) or in other maritime nations, but some of the larger events have been the subject of detailed investigations that led to improved safety measures. In recent years, there has been increased attention to the analysis of passenger ship accidents, especially in relation to the two now dominant markets: vehicle/passenger ferries and cruise ships. *Materials and methods:* Long-term trends since 1900 in passenger and crew deaths on UK seagoing passenger ships that have sustained a maritime accident, as defined by Lloyds Register, have been collated and analysed.

Results: Over the course of the 20th century, there has been a continuous fall in the number of incidents and in their severity. This may be a reflection of improved vessel safety, however the scale and nature of UK passenger shipping has also changed markedly over the period.

Conclusions: In addition to the reducing frequency of deaths it is apparent that the majority of fatalities in both crew and passengers came from a very small number of major events during the study period. Although there has been no major disaster involving a UK passenger ship in the last 30 years, major casualties with heavy loss of life continue in the world passenger fleet, in recent years involving flags such as Greece, Indonesia, Italy, Panama and The Philippines.

(Int Marit Health 2019; 70, 1: 1-10)

Key words: passenger ships, deaths, United Kingdom, maritime casualties, fire, collision, foundering, grounding

INTRODUCTION

Major incidents involving United Kingdom (UK) passenger ships and resulting in deaths of crew members and passengers are now rare. When they occur, as with the *Herald of Free Enterprise* in 1987, they are a cause of great public concern. The loss of *R.M.S. Titanic* in 1912 was a major international news story at the time and remains a source of fascination to this day. This investigation will look in more depth at UK passenger ship incidents resulting in deaths since 1900. Fortunately, there have been none since 2000, but this is in part a consequence of the modest decline in the number of passenger ships registered in the UK as well as improvements in ship design and aids to navigation. Case notes on all UK passenger ships involved in incidents that led to deaths among crew and/or passengers have been collated. These indicate that, in peacetime, the main causes of such incidents are foundering (including capsize and disappearance), wrecking and stranding, collisions and fires or explosions. The toll of casualties from these causes is examined and time trends evaluated.

The war years 1915–1918 and 1939–1945 are excluded from this analysis because of the very different pattern of ship loss during these periods. However, at least one major incident after 1945 has been attributed to uncleared mines and one to terrorist action.

Four study periods have been used: 1910-1914, 1919-1939, 1946-1969, 1970-1999. The first two have

Dr. Tim Carter, Norwegian Centre for Maritime and Diving Medicine, Haukeland University Hospital, Norway, e-mail: tim.sea@doctors.org.uk

been selected to cover peacetime before the first war and then the inter-war years. The break at 1970 enables the last years when ships dominated passenger transport to be separated from the more recent period when relatively few people used sea transport as a necessity, beyond short sea ferry routes, and the majority of passengers were aboard cruise ships.

This study analyses a long run of data collected in a systematic way about a single country's fleet. Thus it bridges the gap between reports on individual incidents, popular texts about passenger ship disasters and a number of more rigorous investigations of risks to life aboard passenger ships that have been published in this century. Insights from these sources will be reviewed in the discussion section of this article. The authors have published two previous studies on other maritime sectors and time periods that use similar search strategies and analyses [1, 2].

MATERIALS AND METHODS

A database of major passenger ship incidents resulting in fatalities was created as a sub-file of a wide collection of information on such incidents in all maritime sectors. The records relate to vessels designated as seagoing passenger ships registered in the UK. Coastal passenger ships and commercial river craft are excluded. The sources of information used were firstly reports from marine accident investigations, conducted by the Marine Accident Investigation Branch since 1989 and in previous years variously by the Board of Trade, the Ministry of Transport, the Department of Trade and Industry etc. [3]. Other information sources used were annual Lloyd's Register quarterly and annual casualty reports and data [4, 5], Lloyd's Maritime Information Services casualty information [6]. Extensive searches of the British Newspapers Archive [7], Welsh Newspapers Online [8], the wrecksite.eu website [9], and the Ships Nostalgia website [10], death enquiry and death registration files held at the Registry of Shipping and Seamen and various other searches.

A total of 90 incidents were identified in the study period. The following information was obtained from the information sources; the date of the incident, the ship name, ship type, its gross tonnage and age. The following information was sought on the fatal incident: crew and passenger numbers lost, nature and circumstances of incident, location, routing, type of cargo, weather conditions, numbers of passengers and crew saved. Not all of this information was available for every incident.

RESULTS

Figure 1 shows total fatalities (passengers and crew) by year. It can be seen that the pattern is erratic as some years are dominated by a single major incident, while for others

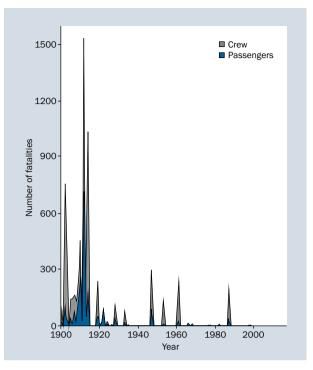


Figure 1. Trends in fatalities among crew and passengers that arose from ship accidents in United Kingdom passenger shipping since 1900

there were no reported events. Predictably large numbers of both passenger and crew deaths occur in years when a major incident(s) has occurred. A long run reduction in incidents and fatalities can be seen. The reasons for this will be discussed later after an analysis of the causes of incidents and their consequences.

Table 1 summarises information on incidents by time period and primary cause, as reported. A major decline in the frequency of events can be seen between the 1900–1914 period and 1919–1939. Fires and explosions featured in a greater proportion of events in the periods after 1919, while collisions, wrecks/strandings and founderings all became rare after 1946. This may be a consequence of improvements in navigational aids with the widespread use of radar and location beacons.

Adverse weather conditions were recorded in 34 of the incidents that did not involve fires or explosions, although weather conditions could not be established from the information sources in a few cases. Fog was particularly linked to collisions and close to shore wrecks and strandings. Storms or gales were commonly linked to founderings.

Fires and explosions resulted in 174 crew deaths, and at least 408 passenger fatalities. Since 1946 few of these incidents have led to passenger fatalities as they arose mainly in engine rooms and other crew spaces and were contained without impairing the seaworthiness of the ship (Table 2).

	Years	All incidents	Fire/explosion	Foundering/lost	Collision	Wreck/stranding	Other
All years	90	90 (1 p.a.)	24 (26%)	17 (18%)	17 (18%)	26 (28%)	6 (6%)
1900-1914	15	51 (3.6 p.a.)	8 (15%)	11 (21%)	9 (17%)	20 (39%)	3 (6%)
1919-1939	21	26 (1.5 p.a.)	9 (34%)	3 (11%)	7 (27%)	5 (19%)	2 (7%)
1946-1969	24	9 (0.4 p.a.)	6 (66%)	1	0	1	1
1970-1999	30	4 (0.1 p.a.)	1	2	1	0	0

Table 1. Reported major incidents involving United Kingdom seagoing passenger ships that resulted in loss of life

One incident in the period 1946–1969 was attributed to uncleared or drifting mines that were a legacy from the Second World War, while for one terrorist action was suspected. 'Other' includes severe storm damage; p.a. – per annum

Table 2. Deaths resulting from	maior incidents involving	g United Kingdom sea	agoing passenger vessels
			agoing passenger ressers

	All deaths: numbers of total in crew, rati	•••••	Fire/explo- sion number of deaths	Foundering/ /lost number of deaths	Collision number of deaths	Wreck/ /stranding num- ber of deaths	Other causes
All years	Crew	2125 (33%)	174 (29%)	718 (30%)	980 (36%)	242 (35%)	11
(90)	Passengers	4208+	408+	1675+	1686	436+	3
	Total	6333+	582+	2393+	2666	678+	
	Deaths per incident	70+	24+	140+	156	26+	
	Deaths per year	70+	6+	27+	30	8+	
1900-1914	Crew	1700 (34%)	64 (24%)	557 (32%)	876 (34%)	197 (21%)	6
(15)	Passengers	3290+	195+	1187+	1658	250+	0
	Total	4990+	259+	1744+	2534	447+	
	Deaths per incident	97+	32+	158+	282	22+	
	Deaths per year	332+	17+	116+	168	30+	
1919-1939	Crew	221 (38%)	26 (64%)	58 (31%)	100 (79%)	32 (14%)	5
(21)	Passengers	356	16	128	26	186	0
	Total	577	42	186	126	218	5
	Deaths per incident	22	5	62	18	44	
	Deaths per year	26	2	9	6	10	
1946-1969	Crew	145 (25%)	68 (24%)	64 (23%)	0	13 (100%)	0
(24)	Passengers	421	213	205	0	0	3
	Total	566	281	269	0	13	3
	Deaths per incident	62	46	269	0	13	
	Deaths per year	23	12	11	0	0.5	
1970–1999 (30)	Crew	43 (22%)	0	39 (20%)	4	0	0
	Passengers	157	0	155	2		
	Total	200	0	194	6		
	Deaths per incident	25		77			
	Deaths per year	7		6			

Foundering and collisions caused the largest number of fatalities. A few events with large numbers of fatalities in the years 1900–1914 dominated this category, notably the *Titanic* in 1912 and *The Empress of Ireland* in 1914 accounted for 2526 deaths, almost 40% of all fatalities in

the whole study period. More recently *The Herald of Free Enterprise* disaster accounted for 193 of the 200 deaths between 1970 and 1999.

The number of survivors after an incident varies greatly, but is not always reliably recorded. Table 3 presents the

 Table 3. Details of ship accidents that led to 6 or more crew or passenger fatalities in United Kingdom passenger ships: ordered chronologically

Ye	ar	Name of ship	Type of ship	Gross tonnage, age of ship	Seafarers (and passengers) lost	Details of the maritime casualty
19	87	Herald of Free Enterprise	MV Passenger ferry	7951, 6	38 (155)	Capsized soon after departing Zeebrugge, Belgium for Dover with the bow doors left open. 41 crew and 326 passengers rescued.
19	82	European Gateway	MV Passenger ferry	4263, 6	4 (2)	Collided with the Bermudan registered passenger ferry MV Speedlink Vanguard and capsized in heavy weather in the North Sea, from Felixstowe for Rotterdam.
19	68	Gothic	SS Passenger cargo liner	15 902, 20	3 (4)	Fire in the officers' smoking room which spread to passenger cabins, South Pacific Ocean after departing New Zealand for Liverpool.
19	66	Anzio I	MV Passenger ship	216, 57	13 (0)	Stranded and wrecked during a gale and sleet in the North Sea off Lincolnshire, on passage from Tilbury to Inverness. No survivors.
19	61	Dara	MV Passenger liner	5029, 13	25 (213)	Severe explosion amidships during unloading at Dubai, having arrived from Bombay. Thought to have been caused by a planted land mine.
19	60	Capetown Castle	MV Passenger liner	27 002, 21	7 (0)	Explosion in the engine room in the North Atlantic, from Cape Town to Las Palmas.
19	53	Princess Victoria	SS Passenger ferry	2694, 6	9 (124)	Capsized after the vehicles deck flooded during a severe storm, when crossing the Irish Sea from Stranraer to Larne. 43 rescued.
19	47	Reina Del Pacifico	SS Passenger liner	17702, 16	28 (0)	Explosion in the engine room when undergoing sea trials in the Irish Sea off Belfast.
19	47	Sir Harvey Adamson	SS Passenger cargo ship	1030, 32	64 (128)	Disappeared during a gale in the Bay of Bengal after departing Rangoon for Tavoy. Thought to have been caused by an uncleared mine.
19	35	Laurentic	SS Passenger liner	18 724, 0	6 (0)	Collision in fog in the English Channel with the British liner SS Napier Star, crew accommodation damaged, having departed Plymouth for Antwerp.
19	33	Antung	SS Passenger cargo ship	3508, 6	70*	Foundered during a storm in the South China Sea, from Swatow, China for Singapore. 265 rescued.
19	28	Vestris	SS Passenger cargo liner	10 494, 0	43 (68)	Foundered following a cargo shift during a severe storm in the North Atlantic, on voyage from New York to Buenos Aries. 215 rescued.
19	24	Cigale	SS Passenger cargo ship	310, 16	7 (16)	Fire and explosions in a hold that contained spirits in the Indian Ocean off Mauritius. 36 saved.
19	22	Egypt	SS Passenger liner	7912, 24	71 (16)	Foundered after colliding with a French steamship Seine amid fog in the English Channel, from Tilbury to Bombay with a cargo of gold bullion. 251 survivors.
19	21	Rowan	SS Passenger ship	1493, 11	11 (11)	Collision in fog with an America steamship West Camak in the Irish Sea, from Glasgow to Belfast. 75 rescued.
19	20	Bohemian	SS Passenger cargo ship	8555, 19	6 (0)	Stranded during a storm off Sandro Island, Nova Scotia, from Boston, USA, for Liverpool. 174 rescued.
19	19	lolaire	Sail and steam yacht	634, 17	20 (185)	Wrecked during a cyclone off the Hebrides, carrying armed forces, returning from World War One. 75 saved.
19	14	Belgian King	SS Passenger ship	3393, 32	0 (22)	Foundered after the cargo of cattle shifted, from Trebizonde for Constantinople in the Black Sea.
19	14	Empress of Ireland	RMS Passenger liner	14 191, 8	172 (840)	Collision in dense fog with a Norwegian collier ship SS Storstad in the St. Lawrence River, from Quebec for Liverpool. Foundered, 238 crew and 317 passengers saved.
19	13	Alum Chine	SS Passenger cargo	1767, 7	11 (9)	Explosions and fire on deck when loading a cargo including dynamite at Baltimore.

 Table 3 (cont.). Details of ship accidents that led to 6 or more crew or passenger fatalities in United Kingdom passenger ships:

 ordered chronologically

			tonnage, age of ship	passengers) lost	Details of the maritime casualty
1913	Veronese	SS Passenger liner	7063, 6	5 (33)	Stranded during a gale and fog off Porto, Portugal, from Liverpool for Brazil and Argentina. 337 survived.
1913	Volturno	SS Passenger liner	3602, 6	30 (106)	Fire in a hold spread through the ship during a North Atlantic gale, from Rotterdam to New York with a general cargo, 521 rescued. Ship later scuttled.
1912	Oceana	SS Passenger liner	6610, 23	2 (7)	Collision with a German barque Pisagua in the English Channel off Newhaven, from Tilbury to Bombay with a cargo of gold and silver ingots. 241 rescued.
1912	Titanic	RMS Passenger liner	46 328, 0	696 (818)	Foundered after striking an iceberg in the North Atlantic, on her maiden voyage from Southampton to New York. 212 crew and 498 passengers survived.
1911	Fifeshire	SS Passenger liner	5812, 12	14 (10)	Wrecked during a gale in the Gulf of Aden, on voyage from Melbourne to London.
1910	Loodiana	SS Passenger cargo ship	3264, 24	93 (83)	Disappeared during a cyclone in the Indian Ocean when travelling from Mauritius to Colombo.
1910	Abbona	SS Passenger liner	4066, 0	129 (101)	Foundered with all on board in during a severe storm in the Bay of Biscay, on her maiden voyage from Glasgow to Colombo.
1910	Axim	SS Passenger liner	2804, 15	32 (4)	Disappeared in a storm in the Bay of Biscay, from London for the Canary Islands. All on board lost.
1910	Lima	SS Passenger cargo ship	4943, 2	6 (0)	Wrecked in fog off Guamblin Island, Chile, from Liverpool on voyage to Callao.
1909	Ellan Vannin	PS Passenger ship	339, 48	21 (15)	Foundered with all on board during a severe storm in the River Mersey estuary, having departed Ramsey, Isle of Man, for Liverpool.
1909	Republic	RMS Passenger liner	15 378, 5	3 (3)	Collision in fog with the American ship SS Florida off Massachusetts, New York for Genoa. Sank next day. > 1500 rescued.
1909	Umhlali	SS Passenger ship	3388, 3	0 (11)	Wrecked off Las Palmas, Canary Islands, in dense fog when bound from London for Natal. 109 rescued.
1909	Waratah	SS Passenger liner	9339, 0	119 (92)	Disappeared on her second voyage during a gale in the Cape of Good Hope, bound from Australia to London. Wreckage found later.
1909	Powan	SS Passenger ferry	15, 9	0 (26)	Wrecked during a storm in the South China Sea off Hong Kong, on voyage from Canton for Hong Kong.
1908	Sardinia	SS Passenger cargo ship	2474, 19	16 (83)	Fire in a hold containing nitrate in the Mediterranean Sea, from Malta for Alexandria. 104 survivors.
1907	Berlin	SS Passenger ship	1745, 12	48 (85)	Wrecked during a storm off the Hook of Holland, from Harwich. 4 crew and 11 passengers rescued.
1906	Courier II	SS Passenger cargo ship	152, 22	0 (10)	Wrecked off Jethou, Guernsey, after departing Sark for Guernsey. 29 rescued.
1906	Hankow	PS Passenger ship	3073, 32	8 (122)	Gutted by a fire from a deck cargo of straw, when berthed in Hong Kong harbour (estimate on pro-rata basis: declared total 130).
1905	Damara	SS Passenger ship	1779, 21	15 (0)	Wrecked in a snow blizzard off Sable Island, Nova Scotia, London to Halifax, Nova Scotia. 19 saved.
1905	Hilda	SS Passenger	848, 22	27 (98)	Wrecked amid dense fog in the English Channel off Pierres des Portes, from Southampton for St Malo. One crew member and 5 passengers rescued.
1904	Secundra	SS Passenger cargo ship	2160, 19	7 (0)	Wrecked soon after departing Galle, Sri Lanka for New York. 142 rescued.

Year	Name of ship	Type of ship	Gross tonnage, age of ship	Seafarers (and passengers) lost	Details of the maritime casualty
1903	Arequipa	SS Passenger cargo ship	2953, 13	11 (52)	Foundered during a severe gale when loading cargo including gold at Valparaiso. 32 rescued.
1903	Orion	SS Passenger cargo ship	684, 28	3 (3)	Gutted by a fire from the passengers' saloon in the Barents Sea off Makkaur, Norway.
1903	Upupa	SS Passenger cargo ship	948, 31	21 (2)	Disappeared during a gale in the Irish Sea off Ballycotton after departing Cardiff for Cork.
1902	Camorta	Sail and steam passenger	2119, 20	89 (650)	Foundered during a cyclone in the Bay of Bengal, after departing Madras for Rangoon. No survivors.
1900	Charkieh	SS Passenger cargo ship	1533, 34	21 (18)	Wrecked in a gale in Karystos Bay, Greece, on route for Piraeus from Alexandria. 60 rescued.
1900	City of Monticello	PS Passenger cargo ship	1034, 33	28 (35)	Sank during a storm in the Bay of Fundy, St. John's, Newfoundland to Yarmouth, Nova Scotia. 3 saved.
1900	Rossgull	SS Passenger cargo ship	238, 15	10 (0)	Wrecked during a storm off Jersey, having arrived from Plymouth. 3 crew and 8 passengers rescued.

Table 3 (cont.). Details of ship accidents that led to 6 or more crew or passenger fatalities in United Kingdom passenger ships: ordered chronologically

*Total fatalities among crew and passengers aggregated; SS – steamship; PS – paddle steamer; RMS – Royal Mail ship; MV – motor vessel; RMMV – Royal Mail motor vessel; RoRo – roll on roll off

available information on all of those incidents where there are 6 or more fatalities. The number of survivors is noted on the table when it has been recorded. Some incidents, such as deep-sea founderings, have few if any survivors. For wrecks and collisions near to the coast the number of survivors is usually greater. The incidents that are reported include fires, where there is a threat to the integrity of the vessel but in many situations the fire is contained. Here evacuation is unlikely and numbers of fatalities are often small.

There have been few incidents involving loss of life in the most recent decades. Since 1980, the only cases refer to a collision involving a Harwich passenger ferry in the North Sea in 1982 (4 crew and passenger lost), the capsize of the Dover ferry *Herald of Free Enterprise* off Zeebrugge in 1987 (38 and 155 lost) and an explosion in the engine room of a Portsmouth ferry in 1998 (one crew fatality) (Fig. 2).

DISCUSSION


Like any other case series collected over a long period, there will be underlying trends that are not included in the data set, but which influence the findings. The British merchant marine and especially passenger shipping changed greatly over the 20th century. Between 1900 and 1914 the UK fleet was dominant in world trade, including passenger transport. Between 1919 and 1939 this dominance declined, but passenger liners owned and crewed in UK provided a large proportion of services worldwide. Passenger shipping on major routes became increasingly separated from freight transport. In the years 1946–1969 there was a decline in the tonnage of passenger shipping, especially towards the end of the period when aircraft became the main means of intercontinental passenger transport. After 1970, UK shipping continued to provide ferry services and most deep sea passenger ships moved to the leisure market of cruising. Some of the reductions in incidents and fatalities is likely to be a consequence of these changes.

The greatest decline in fatalities took place between the period 1900–1914 and 1919–1939. This cannot be explained by changes in passenger transport as this came later. The reforms in passenger ship safety that followed the loss of *Titanic*, such as increases in the number of lifeboats and rafts may have increased the proportion of survivors, in addition to progressive improvements in ship design. Maritime radio communications became widely available and this may have contributed both by the provision of weather forecasting and by improving ship to ship communications, thus reducing collision risks and hastening the response to any serious incident on board. The introduction of radar and other electronic navigation aids from the 1940s onwards almost certainly contributed to improvements in safety during this period.

Systematic studies of world passenger shipping risks or of those in national fleets for the twentieth century are rare. This is different from the nineteenth century, at least in the UK, where state enquiries into loss of life at sea were regularly undertaken because of public and political concern about crew and passenger deaths [11]. There are a number of publications that describe some of the more sensational ship losses but do not routinely include detailed information on fatalities [12–14]. Major disasters are, however, the subject of detailed individual reports commissioned by governments or within the maritime sector.




MV Herald of Free Enterprise (1987; 7951 tons)



MV Capetown Castle (1960; 27,002 tons)



SS Princess Victoria (1953; 2694 tons)




SS Vestris (1928; 10,494 tons)




SS Egypt (1921; 7921 tons)



SS Volturno (1913; 3586 tons)



RMS Empress of Ireland (1914; 14,191 tons)



RMS Titanic (1912; 46,238 tons)

~

Figure 2. Photographs of United Kingdom passenger ships that were lost or had fatal (> 6 crew or passenger fatalities) ship accidents, ordered chronologically (with year of casualty and gross tonnage in brackets)



RMS Republic (1909; 15,378 tons)



PS Ellan Vannin (1909; 339 tons)




SS Waratah (1909; 9339 tons)



SS Berlin (1907; 1745 tons)



PS Hankow (1906; 3073 tons)



SS Camorta (1902; 2119 tons)

Figure 2 (cont.). Photographs of United Kingdom passenger ships that were lost or had fatal (> 6 crew or passenger fatalities) ship accidents, ordered chronologically (with year of casualty and gross tonnage in brackets)

Watson [12] provides some summary information on the international passenger ship losses that he describes for the period 1900–1986, his is a selective list of the largest vessels lost, not all of which result in fatalities. Notable findings are the high proportion of losses that are to UK ships, 68 out of his total of 199, with the next countries being France at 23 and Italy at 17. This reflects the relative size of the three countries' passenger fleets in this period [15]. The trend information he presents broadly aligns with our study, but uses different time periods.

One of the notable features of our casualty data is the predominance of a few major incidents as the major causes of loss of life during each of the periods studied. The effect of this on the frequency of fatalities can be seen in Figure 1. Such major incidents have featured prominently in the public perceptions of risk at sea and have continued to do so following more recent incidents affecting ships of other flags such as the foundering of the Estonian Ro-Ro ferry *Estonia* during a crossing of the Baltic Sea in 1994, which led to over 800 deaths. The grounding of the cruise ship *Costa Concordia* in 2012, with 32 deaths led to even greater public interest as it was visible to all, had overtones of navigational failure and affected the sort of cruise liner that many people had holidayed on.

While there have been no major disasters involving UK passenger ships over the last 30 years, other major casu-

alties with heavy loss of life have continued in the world passenger fleet [4, 5, 7]. These also include the Greek ferry *Express Samina* which struck a rock off Paros Island in the Aegean Sea in 2000 with 81 deaths and the Panamanian RoRo ferry *Al-Salam Boccaccio* 98 which foundered in the Red Sea with more than 1000 lives lost in 2006. Additionally, since 2000, casualties involving 4 Philippine (*Maria Carmela, Princess of the Stars, Superferry* 14 and *St. Thomas Aquinas*) and 4 Indonesian passenger ships (*Digul, Dumai Express* 10, *Senopati Nusantara* and *Tristar* 1) alone have led to more than 1700 fatalities, while another 1863 crew and passengers were lost through the foundering of the Senegal ferry *Le Joola* during storms off Dakar in 2002.

To cover the long time period studied we have used the standard classification of maritime disasters that has long been used by Lloyds Register [4]. This attempts to define a single, usually proximate, cause for an incident. In recent years there has been a growing literature that has looked in more detail at risk assessment and risk management of vessels, including those carrying passengers [16-18]. Such analysis has the potential to provide more detailed insights about causation, in particular the contributions of human factors [19, 20], and technical aspects of ship design [21]. Risk management and risk mitigation are usually analysed separately, with a particular focus on passenger evacuation procedures as a major contributor to survival after an incident [22]. A number of recent publications use historic data as the basis for predictive models and these can be a valuable source of more detailed information on incidents and on the realities of risk management and mitigation in passenger shipping [23-25].

Maritime incidents are only one contributor to death and morbidity in passenger shipping [25, 27]. Both passengers and crew members can sustain injuries and, in the case of crew these are frequently work-related [28–30]. Both groups can develop illness while at sea. Such risks can be reduced by good safety practices, fitness criteria for crewmembers and sometimes for passengers and the provision of facilities for medical care on board. There is conflicting evidence about changes in the relative importance of major incidents, occupational and other accidents and illness to deaths and morbidity at sea [31].

Passenger travel by sea has become far safer than it was in 1900. It is not, however, possible to analyse the causation of incidents in the same detail for most historic events as can be done in the immediate aftermath of major incidents, although this has been attempted for some of the best documented major incidents, for instance by comparing the loss of *RMS Titanic* with that of *Costa Concordia* [32, 33].

Because of their drama, visibility and issues such as liability and potential for multiple fatalities among passengers, it is the major incidents that have commanded most attention and concern. This has not abated, despite the long term reductions in risk. As the numbers of passengers and crewmembers on a single vessel increases so does the worst case scenario of total loss with few or no survivors. The very low probability of such an incident does little to downgrade the levels of concern and even sensationalism.

The expectations of travellers have more than kept pace with improvements in safety, as well as being influenced by comparisons of the safety cultures and their effects on risk in different modes of passenger transport, such as rail, road and air. The change from shipping as a necessity, because it was the sole means of intercontinental travel, to a luxury as a capital intensive part of the leisure sector has also influenced attitudes and led to new approaches to risk assessment and mitigation.

The relative level of concern about passenger risk compared with that of crewmembers has been one of the drivers for higher standards in passenger shipping than in cargo transport [34–36]. It does have to be remembered that passenger and crew fatalities correlate with each other [37]. Some 30% of fatalities throughout the period studied have been in crew members and, given their greater exposure to risk of personal accidents as well as accidents to their ship throughout the whole of their careers, rather than just when on an occasional voyage, their lifetime risk remains far higher than the passengers they transport, even if it has a lower public and political profile.

ACKNOWLEDGEMENTS

The authors thank Cathy Pennock, Audrey Hodges and the Marine Accident Investigation Branch for helpful advice and provision of marine accident investigation files, Vaughan Pomeroy and John Crilley for help with Lloyd's Register casualty returns and data, and the Registry of Shipping and Seamen for providing access to death enquiry files and death registers.

REFERENCES

- Roberts SE, Carter T. Mortality from accidents, disease, suicide and homicide in the British fishing industry from 1900 to 2010. Int Marit Health. 2015; 66(4): 211–219, doi: 10.5603/IMH.2015.0042, indexed in Pubmed: 26726892.
- Roberts SE, Carter T. Causes and circumstances of maritime casualties and crew fatalities in British merchant shipping since 1925. Int Marit Health. 2018; 69(2): 99–109, doi: 10.5603/ IMH.2018.0015, indexed in Pubmed: 29939386.
- Official marine accident investigation reports (conducted variously by the Marine Accident Investigation Branch, the Board of Trade, Ministry of Transport, Department of Trade and Industry, Department of Industry, Department of Trade/Department of Transport.
- 4. Lloyd's Register of Shipping. Casualty returns, 1900-2010. London: Lloyd's Register of Shipping. 1901-2011.
- Lloyd's Register of Shipping. Casualty data, 1980-2005 (casualty data from Lloyd's).

- Hooke N. Maritime Casualties 1963-1996. Lloyd's Maritime Information Services, London 1997.
- 7. Wrecksite EU. www.wrecksite.eu (1st March 2018).
- 8. British Newspapers Archive. www.britishnewspaperarchive. co.uk (1st March 2018).
- Welsh Newspapers Online. https://newspapers.library.wales/ (1st March 2018).
- 10. Ships Nostalgia. www.shipsnostalgia.com/ (1st March 2018).
- Royal Commission on Loss of Life at Sea. First report of the Royal Commission on Loss of Life at Sea with minutes of evidence. London: Eyre and Spottiswoode. 1885.
- 12. Watson MH. Disasters at Sea. Patrick Stephens, Wellingborough 1987.
- List of Maritime Disasters (Wikipedia). https://en.wikipedia.org(1st March 2018).
- The world's worst cruise ship disasters. https://www.ship-technology.com/features/featurethe-worlds-deadliest-cruise-shipdisasters-4181089/ (20 February 2014).
- 15. Watson MH. Disasters at Sea. Patrick Stephens, Wellingborough 1987: 185–186.
- Kristiansen S. Maritime transportation: safety management and risk analysis. London, Routledge. 2013.
- 17. Fowler T, Sorgard E. Modeling ship transportation risk. Risk Analysis. 2002; 20(2): 225–244, doi: 10.1111/0272-4332.202022.
- Vanem E, Skjong R. Collision and Grounding of Passenger Ships

 risk assessment and emergency evacuations. DNV Research.
- Chauvin C, Lardjane S, Morel G, et al. Human and organisational factors in maritime accidents: analysis of collisions at sea using the HFACS. Accid Anal Prev. 2013; 59: 26–37, doi: 10.1016/j. aap.2013.05.006, indexed in Pubmed: 23764875.
- Hetherington C, Flin R, Mearns K. Safety in shipping: the human element. J Safety Res. 2006; 37(4): 401–411, doi: 10.1016/j. jsr.2006.04.007, indexed in Pubmed: 17046789.
- Vassalos D. Damage stability and survivability 'nailing' passenger ship safety problems. Ships and Offshore Structures. 2013; 9(3): 237–256, doi:10.1080/17445302.2013.780397.
- Lee D, Kim H, Park JH, et al. The current status and future issues in human evacuation from ships. Safety Science. 2003; 41(10): 861–876, doi:10.1016/s0925-7535(02)00046-2.
- Eleftheria E, Apostolos P, Markos V. Statistical analysis of ship accidents and review of safety level. Safety Science. 2016; 85: 282–292.

- 24. Soares C, Teixeira AP. Risk assessment in maritime transportation. Reliability Engineering & System Safety. 2001; 74(3): 299–309, doi:10.1016/s0951-8320(01)00104-1.
- Łozowicka D, Kaup M. Analysis of the cause and effect of passenger ship accidents in the Baltic Sea. Scien J Marit University of Szczecin. 2015; 44: 68–73.
- Roberts SE, Marlow PB. Traumatic work related mortality among seafarers employed in British merchant shipping, 1976-2002. Occup Environ Med. 2005; 62(3): 172–180, doi: 10.1136/ oem.2003.012377, indexed in Pubmed: 15723882.
- Roberts SE, Nielsen D, Kotłowski A, et al. Fatal accidents and injuries among merchant seafarers worldwide. Occupational Medicine. 2014; 64(4): 259–266, doi: 10.1093/occmed/kqu017.
- Dahl E. Passenger accidents and injuries reported during 3 years on a cruise ship. Int Marit Health. 2010; 61(1): 1–8, indexed in Pubmed: 20496320.
- Hansen HL, Nielsen D, Frydenberg M. Occupational accidents aboard merchant ships. Occup Environ Med. 2002; 59(2): 85–91, indexed in Pubmed:11850550.
- Roberts SE, Hansen HL. An analysis of the causes of mortality among seafarers in the British merchant fleet (1986-1995) and recommendations for their reduction. Occup Med (Lond). 2002; 52(4): 195-202, indexed in Pubmed: 12091585.
- Størkersen K, Antonsen S, Kongsvik T. One size fits all? Safety management regulation of ship accidents and personal injuries. J Risk Res. 2017; 20(9): 1154–1172, doi: 10.1080/13669877.2016.1147487.
- Hollinagel E, Baldau M. From Titanic to Costa Concordia a century of lessons not learned. WMU Journal of Maritime Affairs. 2012; 11: 151–167.
- Anon. Safety and Shipping 1912-2012: from Titanic to Costa Concordia. Allianz Insurance, 2012.https://www.agcs.allianz.com/ assets/PDFs/Reports/AGCS_Safety_and_Shipping_Executive_Summary.pdf (1st March 2018).
- Brown DK. Maritime Disasters and the Law. In: Inkster I, Editor. History of Technology. Continuum , London 2005: 89–96.
- Lois P, Wang J, Wall A, et al. Formal safety assessment of cruise ships. Tourism Management. 2004; 25(1): 93–109, doi: 10.1016/ s0261-5177(03)00066-9.
- Ventikos N. Exploring Fire Incidents/Accidents Onboard Cruise and Passenger Ships. SPOUDAI J Econ Busin. 2013; 63: 146–157.
- Yip TL, Jin Di, Talley WK. Determinants of injuries in passenger vessel accidents. Accid Anal Prev. 2015; 82: 112–117, doi: 10.1016/j. aap.2015.05.025, indexed in Pubmed: 26070017.