brought to you by I CORE

Technical University of Denmark



Experimental and computational studies on structural transitions in the LiBH4-Lil pseudobinary system

Oguchi, H.; Matsuo, M.; Hummelshøj, Jens Strabo; Vegge, Tejs; Nørskov, Jens Kehlet; Sato, T.; Miura, Y.; Takamura, H.; Maekawa, H.; Orimo, S.

Published in: **Applied Physics Letters**

Link to article, DOI: 10.1063/1.3117227

Publication date: 2009

Document Version Publisher's PDF, also known as Version of record

Link back to DTU Orbit

Citation (APA):

Oguchi, H., Matsuo, M., Hummelshøj, J. S., Vegge, T., Nørskov, J. K., Sato, T., ... Orimo, S. (2009). Experimental and computational studies on structural transitions in the LiBH4-Lil pseudobinary system. Applied Physics Letters, 94(14), 141912. DOI: 10.1063/1.3117227

DTU Library

Technical Information Center of Denmark

General rights

Copyright and moral rights for the publications made accessible in the public portal are retained by the authors and/or other copyright owners and it is a condition of accessing publications that users recognise and abide by the legal requirements associated with these rights.

- Users may download and print one copy of any publication from the public portal for the purpose of private study or research.
- You may not further distribute the material or use it for any profit-making activity or commercial gain
- You may freely distribute the URL identifying the publication in the public portal

If you believe that this document breaches copyright please contact us providing details, and we will remove access to the work immediately and investigate your claim.

Experimental and computational studies on structural transitions in the LiBH₄-Lil pseudobinary system

H. Oguchi, ^{1,2} M. Matsuo, ¹ J. S. Hummelshøj, ^{3,4} T. Vegge, ³ J. K. Nørskov, ⁴ T. Sato, ¹ Y. Miura, ¹ H. Takamura, ² H. Maekawa, ² and S. Orimo ^{1,a)}
¹Institute for Materials Research, Tohoku University, Sendai 980-8577, Japan ²Graduate School of Engineering, Tohoku University, Sendai 980-8579, Japan ³Materials Research Division, Risø National Laboratory for Sustainable Energy, Technical University of Denmark, DK-4000 Roskilde, Denmark ⁴Center for Atomic-scale Materials Design, Department of Physics, Technical University of Denmark, DK-2800 Kgs. Lyngby, Denmark

(Received 4 March 2009; accepted 19 March 2009; published online 10 April 2009)

Structural transition properties of the LiBH₄+xLiI (x=0-1.00) pseudobinary system were examined by powder x-ray diffraction and differential scanning calorimetry combined with periodic density functional theory calculations. We experimentally and computationally confirmed the stabilization of the high-temperature [hexagonal, lithium super(fast-)ionic conduction] phase of LiBH₄ with x=0.33 and 1.00, and the results also imply the existence of intermediate phases with x=0.07-0.20. The studies are of importance for further development of LiBH₄ and the derived hydrides as solid-state electrolytes. © 2009 American Institute of Physics.

[DOI: 10.1063/1.3117227]

Lithium borohydride (LiBH₄) exhibits lithium super(fast-)ionic conductivity accompanied by a structural transition from low-temperature (LT, orthorhombic) to high-temperature (HT, hexagonal) phases by heating to approximately 390 K. Since the structural transition is reversible, the HT phase with super(fast-)ionic conductivity transforms into the LT phase with lower conductivity by cooling to around 380 K. It would thus be highly desirable to stabilize the HT phase (or to prohibit the formation of the LT phase by cooling in) of LiBH₄ as a potential candidate of solid-state electrolytes at room temperature (RT).

It was recently suggested that the addition of lithium halides, $^{2-4}$ especially LiI, 3 stabilizes the HT phase of LiBH₄ below 380 K. For example, judging from the conductivity measurements, the hydride with a nominal composition of LiBH₄+0.33LiI showed no obvious structural transition from the HT to LT phases by cooling from 420 K down to RT. Accordingly, the value of the conductivity at RT increases from the order of 10^{-8} S/cm for LiBH₄ to that of 10^{-5} S/cm for LiBH₄+0.33LiI. Systematic studies about the structural transition of LiBH₄ with and without LiI are highly required for further developments of LiBH₄ and the derived hydrides as solid-state electrolytes.

The purpose of the present study is, therefore, to experimentally and computationally examine the LiI-composition dependence of the structural and thermodynamical properties of the LiBH₄+xLiI (x=0-1.00) pseudobinary system.

The samples examined were synthesized from the powders of LiBH₄ and LiI (both from Aldrich Co. Ltd.). Approximately 500 mg of the powder mixture with nominal compositions of LiBH₄+xLiI (x=0, 0.07, 0.14, 0.20, 0.33, and 1.00) were mechanically milled for 5 h under Ar atmosphere. Then the samples were examined by powder x-ray diffraction (XRD, Cu $K\alpha$ radiation, at RT) and differential scanning calorimetry (DSC, 5 K/min, under He atmosphere).

The samples were always handled in a glove box filled with purified Ar/He.

Periodic density functional theory (DFT) calculations were performed using the DACAPO planewave pseudopotential code⁵ and the atomic simulation environment implementation⁶ to investigate the relative ground state stabilities of the LT and HT phases in LiBH₄+*x*LiI. Ultrasoft pseudopotential are used to model the ionic cores and the exchange and correlation effects are described by the Perdew–Burke–Ernzerhof functional.⁵ The Kohn–Sham wave functions are expanded in a plane wave basis with a cutoff energy of 350 eV, and the first Brillouin zone is sampled on a *k*-point grid with a spacing of approximately 0.05 Å⁻¹ in all directions. Super cells containing 2–8 formula units (Li atoms) are used to describe the systems.

Figure 1 shows the powder XRD profiles of LiBH₄ +xLiI. The diffraction peak intensities of the LT phase of LiBH₄ (x=0) drastically decrease with x=0.07. Only the peaks corresponding to the HT phase can be detected with x=0.33 and 1.00. The tendencies are consistent with the results on the conductivity³ and the addition of LiI stabilizes the HT phase of LiBH₄ at RT. The LiBH₄+xLiI pseudobinary system probably forms Li(BH₄-I) solid solutions, similar to Li(Br-I) in the LiBr+xLiI system. The lattice constants of the HT phase⁹ (x=0, 0.33, and 1.00) summarized in Table I are found to increase with increasing x, as is well comparable with the previous estimation of the unit cell volumes. The lattice of LiBH₄ are found to increase with increasing x and x are found to increase with increasing x and x are found to increase with increasing x and x are found to increase with increasing x and x are found to increase with increasing x and x are found to increase with increasing x and x are found to increase with increasing x and x are found to increase with increasing x and x are found to increase with increasing x and x are found to increase with increasing x and x are found to increase with increasing x and x are found to increase with increasing x and x are found to increase with increasing x and x are found x are found x and x are found x are found x and x are found x are found x are found x and x are found x are found x and x are found x are found x are found x and x are found x are found x are found x and x are found x are found x are found x and x are found x are found x are found x and x are fou

The thermodynamical properties of LiBH₄+xLiI were examined by DSC and the results of the second heating process are shown in Fig. 2. The endothermic peaks directly indicate the structural transition. (The single peak in each sample might prove its compositional homogeneity.) Both the peak temperatures (onset) and enthalpy changes (areas 11) decrease by up to x=0.20, and the values are summarized in Table I. No endothermic peak was detected over x=0.33, indicating the HT phase is stabilized at RT. It should be

^{a)}Electronic mail: orimo@imr.tohoku.ac.jp.

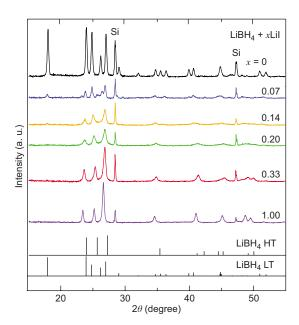


FIG. 1. (Color online) Powder XRD profiles of $LiBH_4+xLiI$ (x=0-1.00). The diffraction peaks are calibrated by Si internal standard. The standard diffraction peaks of the LT (orthorhombic) and HT (hexagonal) phases of $LiBH_4$ are shown for reference (Ref. 7).

noted that no change was observed in the DSC profiles for x=0.33 even after 10 and 20 heating/cooling cycles (heating up to 423 K and cooling down to RT), as shown in Fig. 2; the cyclic property is preferable for solid-state electrolytes.

The structural transition temperatures obtained from Fig. 2 and summarized in Table I were plotted as a function of x (top axis) and of "LiI mol%" (bottom axis), as shown in Fig. 3. We can confirm the stabilization feature of the HT phase in the LiBH₄+xLiI pseudobinary system. Near-linear decrease of the structural transition temperatures might be due to increased neighboring [BH₄]⁻ distance¹² and to induced lattice anharmonicity ^{9,13,14} by I⁻ substitution [ionic radius of I⁻ (0.211 nm)>[BH₄]⁻ (0.205 nm)]. ¹⁵

The enthalpy changes of the structural transition from the LT to HT phases were also determined by periodic DFT calculations and summarized in Table I. Tendencies of both the computational and experimental (from DSC) values show good agreement, that is, a monotonous decrease with increasing x. However, the decrease in the computational values up to x=0.33 is not as pronounced as in the experiments.

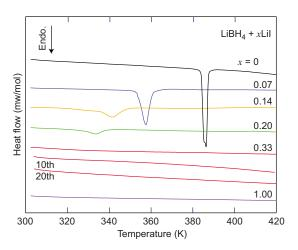


FIG. 2. (Color online) DSC profiles of LiBH₄+xLiI. The intensities are normalized to show the heat flow per mole of the formula unit of LiBH₄+xLiI. The area of the endothermic peak of each profile gives the experimental value of the enthalpy change ($\Delta H_{\rm exp}$), e.g., 4.18 kJ/mol with x=0.

So far, a number of the crystalline structures of LiBH₄ have been proposed and studied. $^{7,16-23}$ In the LiBH₄+xLiI pseudobinary system, possible intermediate (IM) phases are predicted to be stable at low x-values and a crystalline structure of the IM phase with x=0.14 is shown in Fig. 4. The corresponding enthalpy change from the IM to HT phases, 2.3 kJ/mol, as in Table I, shows better agreement with the experiment. The powder XRD profiles were indexed (using indexing programs TREOR90²⁴ and PIRUM²⁵) by orthorhombic unit cell for x=0 and by hexagonal one for x=0.33 and 1.00, but both unit cells lead to significant errors for x=0.07-0.20.²⁶ The indexing results imply the existence of the IM phases, as was predicted by the DFT calculations. The details of the structural and thermodynamical properties of the IM phases are under investigation.

In summary, the powder XRD and DSC combined with the periodic DFT calculations revealed the structural and thermodynamical properties of the LiBH₄+xLiI (x =0-1.00) pseudobinary system. The HT [hexagonal, lithium super(fast-)ionic conduction] phase of LiBH₄ can be stabilized with x=0.33 and 1.00. Also, no significant change was observed in the DSC profiles for x=0.33 even after 10 and 20 heating/cooling cycles. The experimental and computational results imply the existence of IM phases with x=0.07-0.20.

TABLE I. Lattice constants, a and c, of the HT [hexagonal, lithium super(fast-)ionic conduction] phase for x=0, 0.33, and 1.00; structural transition temperature T_s ; and experimental and computational values of enthalpy change, $\Delta H_{\rm exp.}$ and $\Delta H_{\rm theo.}$ (calculated for the transition from the LT to HT phases); for LiBH₄+xLiI, value of $\Delta H_{\rm theo.}$ in square bracket was calculated for the transition from the IM to HT phases using a possible IM phase of LiBH₄+0.14LiI (shown in Fig. 4). Lattice constants for x=0.07, 0.14, and 0.20 are left blank as none of them are indexed by orthorhombic and hexagonal unit cells. Lattice constants of (hexagonal-)LiI are also added for reference.

x in LiBH ₄ +xLiI	a (Å)	c (Å)	T_s (K)	$\Delta H_{\mathrm{exp.}}$ (kJ/mol)	$\Delta H_{ m theo.}$ (kJ/mol)
0	4.24 ± 0.02^{a}	6.87 ± 0.03^{a}	384±3	4.18 ^b	7.7
0.07	• • •	• • •	354 ± 3	3.5 ± 0.3	
.14	• • •	• • •	334 ± 3	2.6 ± 0.1	6.3 [2.3]
.20	• • •	• • •	326 ± 3	1.0 ± 0.3	
33	4.354 ± 0.002	7.035 ± 0.005	•••	• • •	6.2
.00	4.389 ± 0.001	7.073 ± 0.003	• • •	• • • •	0.0
iI	$4.514 \pm 0.001^{\circ}$	7.311 ± 0.002^{c}	• • •	•••	•••

^aReference 9.

^bReference 11.

^cReference 10.

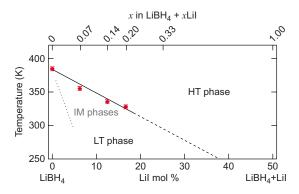


FIG. 3. (Color online) Structural transition temperatures of LiBH₄+xLiI as a function of value x (top axis) and LiI mol% (bottom axis). The IM phases are predicted with x=0.07-0.20.

We are grateful to Professor Hiroki Kuwano for valuable discussion. This work was partially supported by KAKENHI the Creative Scientific Research Program (Grant No. 18GS0203: Study of nanoenergy system creation), the Global-COE Program "Materials Integration (Tohoku University)," the Integrated Project of ICC-IMR, European Commission DG Research (Grant No. SES6-2006-51827/ NESSHy), and Danish Center for Scientific Computing (DCSC) the Lundbeck Foundation.

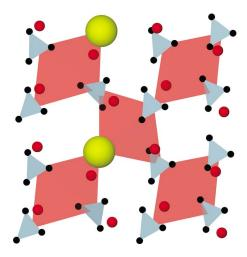


FIG. 4. (Color online) Crystalline structure of a possible IM phase of LiBH₄+0.14 LiI (in LiI space group P4₂/mnm). Red, yellow, and black circles correspond to Li, I, and H sites, respectively. B atoms are embedded in blue [BH₄]⁻ tetrahedron.

- ¹M. Matsuo, Y. Nakamori, S. Orimo, H. Maekawa, and H. Takamura, Appl. Phys. Lett. 91, 224103 (2007).
- ²L. Mosegaard, B. Møller, J. E. Jørgensen, Y. Filinchuk, Y. Cerenius, J. C. Hanson, E. Dimasi, F. Besenbacher, and T. R. Jensen, J. Phys. Chem. C 112, 1299 (2008).
- ³H. Maekawa, M. Matsuo, H. Takamura, M. Ando, Y. Noda, T. Karahashi, and S. Orimo, J. Am. Chem. Soc. 131, 894 (2009).
- ⁴M. Matsuo, H. Takamura, H. Maekawa, H.-W. Li, and S. Orimo, Appl. Phys. Lett. **94**, 084103 (2009).
- ⁵B. Hammer, L. B. Hansen, and J. K. Nørskov, Phys. Rev. B **59**, 7413
- ⁶S. R. Bahn and K. W. Jacobsen, Comput. Sci. Eng. 4, 56 (2002).
- ⁷J.-Ph. Soulié, G. Renaudin, R. Černý, and K. Yvon, J. Alloys Compd. 346,
- ⁸J. Sangster and A. D. Pelton, J. Phys. Chem. Ref. Data **16**, 509 (1987). ⁹The values of the lattice constants for x=0 (300 K) are extrapolated ones of the HT (hexagonal) phase of LiBH₄ at 381–500 K in Y. Filinchuk, D. Chernyshov, and R. Černý, J. Phys. Chem. C 112, 10579 (2008).
- ¹⁰D. Fischer, A. Müller, and M. Jansen, Z. Anorg. Allg. Chem. 630, 2697 (2004).
- 11 Experimental values of enthalpy change for the structural transition are normalized by the one reported for x=0 (4.18 kJ/mol); A. Züttel, A. Borgschulte, and S. Orimo, Scr. Mater. 56, 823 (2007); S. Orimo, Y. Nakamori, J. R. Eliseo, A. Züttel, and C. M. Jensen, Chem. Rev. (Washington, D.C.) 107, 4111 (2007).
- ¹²C. C. Stephenson, D. W. Rice, and W. H. Stockmayer, J. Chem. Phys. 23, 1960 (1955).
- ¹³F. Buchter, Z. Łodziana, Ph. Mauron, A. Remhof, O. Friedrichs, A. Borgschulte, A. Züttel, D. Sheptyakov, Th. Strässle, and A. J. Ramirez-Cuesta, Phys. Rev. B 78, 094302 (2008).
- ¹⁴A.-M. Racu, J. Schoenes, Z. Łodziana, A. Borgschulte, A. Züttel, and J. Phys, Chem. Anal. 112, 9716 (2008).
- ¹⁵CRC Handbook of Chemistry and Physics, 88th ed., edited by D. R. Lide (CRC, Boca Raton, 2007), pp. 12-27.
- ¹⁶Z. Łodziana and T. Vegge, Phys. Rev. Lett. **93**, 145501 (2004).
- ¹⁷Z. Łodziana and T. Vegge, Phys. Rev. Lett. **97**, 119602 (2006).
- ¹⁸K. Miwa, N. Ohba, S. Towata, Y. Nakamori, and S. Orimo, Phys. Rev. B 69, 245120 (2004).
- ¹⁹T. J. Frankcombe, G. J. Kroes, and A. Züttel, Chem. Phys. Lett. 405, 73 (2005).
- ²⁰M. R. Hartman, J. J. Rush, T. J. Udovic, R. C. Bowman, Jr., and S.-J. Hwang, J. Solid State Chem. 180, 1298 (2007).
- ²¹L. Mosegaard, B. Møller, J. E. Jørgensen, U. Bösenberg, M. Dornheim, J. C. Hanson, Y. Cerenius, G. Walker, H. J. Jakobsen, F. Besenbacher, and T. R. Jensen, J. Alloys Compd. 446, 301 (2007).
- ²²N. A. Zarkevich and D. D. Johnson, Phys. Rev. Lett. **100**, 040602 (2008). ²³V. Dmitriev, Y. Filinchuk, D. Chernyshov, A. V. Talyzin, A. Dzwilewski, O. Andersson, B. Sundqvist, and A. Kurnosov, Phys. Rev. B 77, 174112
- ²⁴P.-E. Werner, L. Eriksson, and M. Westdahl, J. Appl. Crystallogr. 18, 367 (1985).
- ²⁵P.-E. Werner, Ark. Kemi **31**, 513 (1969).
- 26 For example, assuming the hexagonal phase, averaged deviation in 2θ is 0.14 for x=0.14, which is significantly larger than 0.02 for x=0 with orthorhombic one.