Using Micro Rovers as Space Explorers



Dr. Robert O. Ambrose

NASA JSC

February 2012

National Robotics Initiative (NRI) NSF, NASA, NIH, USDA



President Obama, June 2011

Recent NASA Robots

Mars Science Lab

• ATHLETE

Centaur

Robonaut







Exploration Strategy

Explore

- To investigate systematically
- To search or travel into for discovery

• Strategy:

- Selecting the best tactics for victory
- Using all the forces of a nation to execute an approved plan

Space Explorations Tactics


Look through a telescope



Land robots on a body

Go there










Tactics for Landing and Exploring


- Land with an Arm
 - Surveyor
 - Viking
 - Phoenix



- Land with a Rover
 - Lunokhod
 - Sojourner
 - Spirit & Opportunity



Hybrids: Rovers with Arms



What Are Some Other Tactics?

Land with an Arm

Land with a Rover

Land with a Free Flyer

Land with Micro Rovers

Land and Launch Rovers

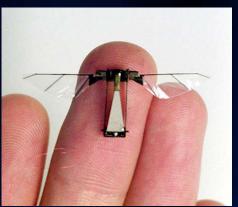
Free Flyer Tactics

Provide Bird's Eye View

- Project Comm for Rovers
- Deploy Sensors/Instruments

Collect Samples







Micro Rover Tactics

- Deploy from Lander/Rover
- Descend into Craters

- Rappel down cliffs
- Use tether for retrieval





Launcher Tactics

Launch from Lander/Rover

- Film during fly over
- Position comm or beacons

Fire sensors/instruments








NASA Prototyping

- Free Flyer
 - Working with the Army
 - Launch and Recapture



- AXLE
 - Deployed from ATHLETE
 - Tethered for Retreieval



ROBO Cannon

Cannon Performance Goals

- Launcher Range
 - 100m (Earth)
 - 1km (Moon)
 - Escape (Asteroid)

- Shell Specs
 - 1 Kg
 - 90mm Diameter
 - 280mm Length

Shell Design Contest

- Contest Plans
 - Announcement in Summer of 2012
 - Students test shells summer of 2013
- Shell Options
 - Small robots
 - Sensors and instruments
 - Communication devices

You bring it, we'll fling it

Questions?

