NASA/TM-2009-215622



Carbothermal Processing of Lunar Regolith Using Methane

R. Balasubramaniam and U. Hegde National Center for Space Exploration Research, Glenn Research Center, Cleveland, Ohio

S. Gokoglu Glenn Research Center, Cleveland, Ohio

NASA STI Program . . . in Profile

Since its founding, NASA has been dedicated to the advancement of aeronautics and space science. The NASA Scientific and Technical Information (STI) program plays a key part in helping NASA maintain this important role.

The NASA STI Program operates under the auspices of the Agency Chief Information Officer. It collects, organizes, provides for archiving, and disseminates NASA's STI. The NASA STI program provides access to the NASA Aeronautics and Space Database and its public interface, the NASA Technical Reports Server, thus providing one of the largest collections of aeronautical and space science STI in the world. Results are published in both non-NASA channels and by NASA in the NASA STI Report Series, which includes the following report types:

- TECHNICAL PUBLICATION. Reports of completed research or a major significant phase of research that present the results of NASA programs and include extensive data or theoretical analysis. Includes compilations of significant scientific and technical data and information deemed to be of continuing reference value. NASA counterpart of peer-reviewed formal professional papers but has less stringent limitations on manuscript length and extent of graphic presentations.
- TECHNICAL MEMORANDUM. Scientific and technical findings that are preliminary or of specialized interest, e.g., quick release reports, working papers, and bibliographies that contain minimal annotation. Does not contain extensive analysis.
- CONTRACTOR REPORT. Scientific and technical findings by NASA-sponsored contractors and grantees.

- CONFERENCE PUBLICATION. Collected papers from scientific and technical conferences, symposia, seminars, or other meetings sponsored or cosponsored by NASA.
- SPECIAL PUBLICATION. Scientific, technical, or historical information from NASA programs, projects, and missions, often concerned with subjects having substantial public interest.
- TECHNICAL TRANSLATION. Englishlanguage translations of foreign scientific and technical material pertinent to NASA's mission.

Specialized services also include creating custom thesauri, building customized databases, organizing and publishing research results.

For more information about the NASA STI program, see the following:

- Access the NASA STI program home page at http://www.sti.nasa.gov
- E-mail your question via the Internet to help@ sti.nasa.gov
- Fax your question to the NASA STI Help Desk at 443–757–5803
- Telephone the NASA STI Help Desk at 443–757–5802
- Write to: NASA Center for AeroSpace Information (CASI) 7115 Standard Drive Hanover, MD 21076–1320



Carbothermal Processing of Lunar Regolith Using Methane

R. Balasubramaniam and U. Hegde National Center for Space Exploration Research, Glenn Research Center, Cleveland, Ohio

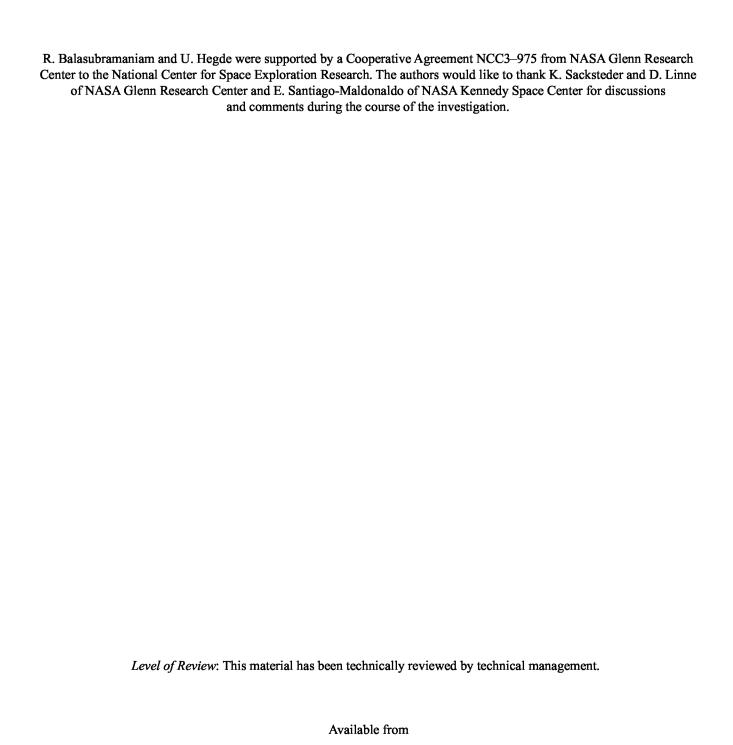
S. Gokoglu Glenn Research Center, Cleveland, Ohio

Prepared for the Space Technology and Applications International Forum (STAIF–2008) sponsored by the Institute for Space and Nuclear Power Studies at the University of New Mexico Albuquerque, New Mexico, February 10–14, 2008

National Aeronautics and Space Administration

Glenn Research Center Cleveland, Ohio 44135

Acknowledgments



Available electronically at http://gltrs.grc.nasa.gov

National Technical Information Service

5285 Port Royal Road Springfield, VA 22161

NASA Center for Aerospace Information

7115 Standard Drive

Hanover, MD 21076-1320

Carbothermal Processing of Lunar Regolith Using Methane

R. Balasubramaniam and U. Hegde National Center for Space Exploration Research Glenn Research Center Cleveland, Ohio 44135

S. Gokoglu
National Aeronautics and Space Administration
Glenn Research Center
Cleveland, Ohio 44135

Abstract. The processing of lunar regolith for the production of oxygen is a key component of the In-Situ Resource Utilization plans currently being developed by NASA. Among various candidate processes, the modeling of oxygen production by hydrogen reduction, molten salt electrolysis, and carbothermal processing are presently being pursued. In the carbothermal process, a portion of the surface of the regolith in a container is heated by exposure to a heat source such as a laser beam or a concentrated solar heat flux, so that a small zone of molten regolith is established. The molten zone is surrounded by solid regolith particles that are poor conductors of heat. A continuous flow of methane is maintained over the molten regolith zone. Our model is based on a mechanism where methane pyrolyzes when it comes in contact with the surface of the hot molten regolith to form solid carbon and hydrogen gas. Carbon is deposited on the surface of the melt, and hydrogen is released into the gas stream above the melt surface. We assume that the deposited carbon mixes in the molten regolith and reacts with metal oxides in a reduction reaction by which gaseous carbon monoxide is liberated. Carbon monoxide bubbles through the melt and is released into the gas stream. Oxygen is produced subsequently by (catalytically) processing the carbon monoxide downstream. In this paper, we discuss the development of a chemical conversion model of the carbothermal process to predict the rate of production of carbon monoxide.

INTRODUCTION

NASA's plans to return to the Moon involves the production of oxygen via In-Situ Resource Utilization, for life support as well as use as a propellant. Oxygen is available in the lunar regolith as oxides of various materials. The extraction of gaseous oxygen from the oxides by reduction using hydrogen (Taylor and Carrier, 1992), molten salt electrolysis (Tripuraneni-Kilby et al., 2006) and carbothermal processing of regolith (ORBITEC, 2006) are currently being pursued by NASA (Sanders, Larson and Sacksteder, 2007).

Carbothermal processing refers to the use of carbon in some form, together with high processing temperature, to reduce the oxides. Examples of carbothermal processes on Earth are the production of silicon from silica using wood, charcoal and coal (a standard process), and the production of titanium-rich materials by refining low-grade ilmenites using graphite (Wang and Yuan, 2006).

The carbothermal processing of lunar regolith using methane as the source for carbon was first performed by Rosenberg and co-workers at Aerojet in the 1960's (Rosenberg et al., 1991). It has been revisited by researchers at Orbital Technologies Corporation (ORBITEC) since the early 1990's. An excellent reference and resource for the application of the carbothermal process for the conversion of lunar regolith to ultimately produce oxygen is the Phase 1 final report by ORBITEC (ORBITEC, 2006). ORBITEC's objective was to provide proof of concept hardware for the transport of regolith into and out of the reactor, to determine reaction time for oxygen extraction and carbon recovery rates, and to perform low-pressure carbothermal reduction experiments.

Our objective is to model the production of carbon monoxide in the carbothermal reactor, and predict the rate at which CO is liberated as a function of the various physicochemical parameters of the system. We consider the conversion of

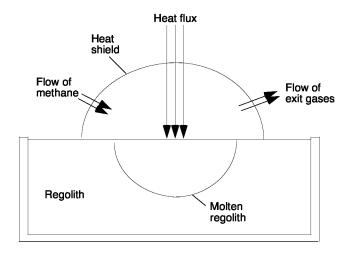


FIGURE1: Sketch of the Carbothermal Reduction of Lunar Regolith.

lunar regolith in a carbothermal reactor through which methane flows continuously. Figure 1 shows a schematic sketch of the carbothermal reactor. Lunar regolith is contained in a suitable container. A portion of the surface of the regolith is heated by exposure to a heat source such as a laser beam or a concentrated solar heat flux, so that a small zone of molten regolith is established within the container. A heat shield is used above the molten zone to minimize radiative heat loss. A continuous flow of methane is maintained over the molten regolith zone. Since the molten regolith is very hot (temperature will exceed $1650^{\circ}C$), methane will pyrolyze when it contacts the molten zone. Carbon is deposited on the surface of the melt, and hydrogen is released into the gas phase above the melt surface. The deposited carbon reacts with metal oxides (chiefly SiO_2) in the molten regolith in a reduction reaction in which carbon monoxide is liberated. CO bubbles through the melt and is released in the gas phase above the melt. It is processed in a catalytic reactor downstream at a lower temperature, where it combines with hydrogen to form water and methane. Methane is recycled, and the water is electrolyzed further downstream to yield oxygen and hydrogen. Oxygen is liquified and stored for use as a propellant and for life support, and the hydrogen is recycled to the catalytic reactor.

MODEL FORMULATION AND ASSUMPTIONS

We assume that carbon deposition occurs on the hot molten surface via a surface reaction. This surface reaction is regarded as first order with respect to a gaseous carbon-containing species and produces solid carbon and gaseous hydrogen. This carbon-containing species need not necessarily be methane; it can be some other carboneous species which may be produced by the gas-phase pyrolysis of methane. In reality, depending on the operating pressure, flow conditions and temperature profiles above the hot molten surface, there would be a distribution of carbon-containing species (e.g., methane, ethylene, acetylene, methyl radical, etc.,) and each of them would react on the surface to deposit carbon at their own rates. Our model, however, "lumps" all of these possibilities into a "single" species and describes the deposition process by a first-order surface reaction of this "predominant" species. For sake of simplicity, we call this "lumped" species methane throughout the paper. Thus the flux of carbon deposited on the surface of the melt is assumed to be proportional to the concentration of methane in the gas phase above the melt. The proportionality constant needs to be determined by comparison of the model predictions with experimental data. The concentration of methane above the melt is assumed constant by its continuous flow in the gas phase.

The deposited carbon is assumed to undergo a single step, first order chemical reaction with the metal oxide present in the molten regolith. This reaction rate constant also needs to be determined by comparison of the model predictions with experimental data. Our simplified model does not account for spatial gradients of the concentration of carbon or the metal oxide within the melt; the zone is regarded as 'well-mixed.' This would be the case when the zone is

sufficiently small that diffusion of carbon within the melt is rapid, or more likely, when there is flow within the melt caused by the evolution of bubbles, natural convection, and thermocapillary forces.

We assume that the molten zone is established and maintained by heating the regolith by suitable means. The heat transfer aspects of the problem are not analyzed here. The processes of chemical conversion and heat transfer within the molten regolith are assumed to be uncoupled.

Let α^* and β^* denote the molar concentration (moles/m³) of carbon and metal oxide, respectively, within the melt. At time $t^* = 0$, the initial concentrations are $\alpha^* = 0$ and $\beta^* = \beta_0$. Let V and A denote the volume and the surface area of the molten zone of regolith. They are assumed to be constant and independent of time during the chemical conversion process. The chemical reaction between carbon and the metal oxide in the regolith is

$$a MO_x + C \Leftrightarrow CO + a M. \tag{1}$$

The stoichiometric coefficient of the oxide term in the above reaction is a=1/x. We assume that the chemical reaction is first order with respect to carbon and the metal oxide, with a rate constant $k \pmod{m^3/(\text{moles s})}$. The flux of carbon due to pyrolysis of methane is denoted by r_p , and is assumed to be linearly proportional to the molar concentration of methane C_m in the gas phase adjacent to the melt surface, with the constant of proportionality denoted by $\gamma \pmod{s}$. The equations for the evolution of α^* and β^* in the melt can be obtained from mass conservation to be:

$$\frac{d\alpha^*}{dt^*} = \frac{A}{V}r_p - k\alpha^*\beta^* = \frac{A\gamma C_m}{V} - k\alpha^*\beta^*, \tag{2}$$

$$\frac{d\beta^*}{dt^*} = -a \ k \ \alpha^* \ \beta^*. \tag{3}$$

Dimensionless variables are defined as follows.

$$\alpha = \frac{\alpha^*}{\beta_0/a} \qquad \beta = \frac{\beta^*}{\beta_0} \qquad t = \frac{t^*}{1/(k\beta_0)}. \tag{4}$$

A dimensionless parameter that appears in the equations when they are cast in terms of these dimensionless quantities is $\lambda = \frac{aA\gamma C_m}{kV\beta_0^2}$. The instantaneous rate of production of carbon monoxide is

$$\frac{dX_{CO}}{dt^*} = -\frac{V}{a}\frac{d\beta^*}{dt^*} = \frac{Vk\beta_0^2}{a} \alpha \beta.$$
 (5)

RESULTS

Plots of the scaled concentrations of carbon (α) and metal oxide (β) , and the scaled rate of production of carbon monoxide (which is proportional to the product α β , see Equation 5) that are obtained by solution of the scaled form of Equations (2) and (3) subject to the initial conditions given above are shown in Figure 2 for various values of λ . It is worthy of note that in the simplified model that we have developed, the only parameter that determines the behavior of the reactor is λ . This parameter captures the effects of melt size relative to its surface area, reaction rate constant, pyrolysis rate constant, and the concentrations of methane and metal oxide on the rate at which chemical conversion takes place in the reactor.

Figure 2 shows that the metal oxide concentration in the melt decreases monotonically with time, and the amount of carbon deposited on the melt increases with time. The rate of production of carbon monoxide produced is initially zero and increases with time as the reaction between the deposited carbon and the metal oxide progresses. As the metal oxide is depleted, the reaction finally slows down and stops. Figure 2 shows that the rate of production of CO attains a maximum before it eventually decreases to zero. The exact shape of the curves, especially that for the the rate of production of CO, is sensitive to the value of λ . λ is a measure of the relative importance of the rate of production of carbon by the surface pyrolysis of methane to its rate of consumption by reaction with the metal oxide. The former rate is constant for typical operating conditions of fixed temperature, pressure, and sufficient flow rate to maintain a

constant methane concentration. The latter rate varies depending on the accumulation or depletion of carbon and the availability of the metal oxide in the melt. So, the magnitude of λ indicates the relative dominance of the two rates in a competitive process; i.e., small lambda means relatively small carbon deposition rates, and vice versa.

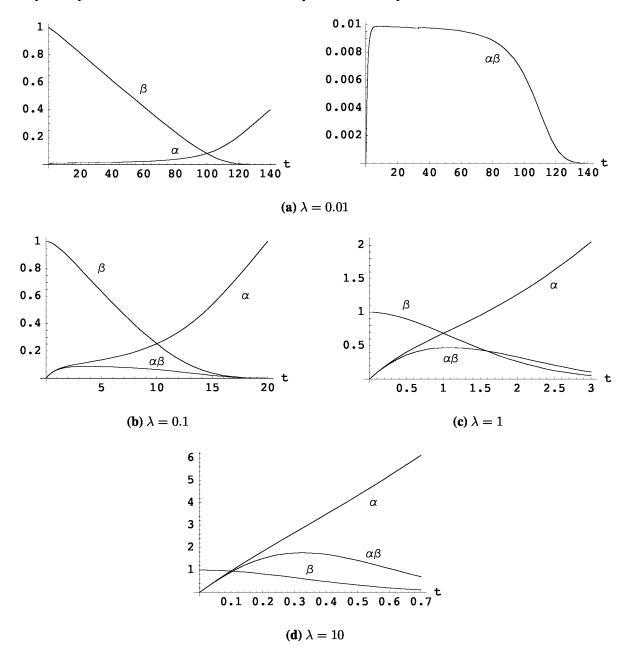


FIGURE 2: Plot of the scaled concentrations of carbon (α) and metal oxide (β) in the melt and the scaled rate of production of carbon monoxide $(\alpha\beta)$ versus scaled time (t) for various values of λ .

Since the amount of carbon in the melt increases with time, there is unreacted carbon that is left behind in the melt after the reaction is completed. As the spent regolith is dumped out of the reactor, the unreacted carbon is a wastage of precious resources since carbon is a scarce quantity on the moon. A useful strategy to minimize the amount of unreacted carbon is to turn the supply of methane off at an appropriate time before the reaction is completed, such that the residual amount of carbon present in the melt at that time is sufficient to react with the remaining amount of the metal oxide. After methane is turned off, the product gases must be recovered by suitable means, such as by using sweep gases.

CONCLUSION

We have developed a model which describes the chemical conversion of lunar regolith in a carbothermal reactor to produce carbon monoxide, and eventually oxygen. Methane flows over a molten regolith zone in the reactor continuously at a fixed temperature and pressure to maintain its concentration. Our model assumes a two-step process for the chemical conversion. First, methane is pyrolyzed as it comes in contact with the hot, molten regolith surface. The solid carbon formed after pyrolysis is deposited on the melt, and mixes with it uniformly. The second step is the reaction which takes place between carbon and the metal oxide in the melt to yield carbon monoxide that bubbles out of the melt. Our model shows that a single parameter captures the effects of melt size relative to its surface area, reaction rate constant, pyrolysis rate constant, and the concentrations of methane and metal oxide on the rate at which chemical conversion takes place in the reactor. Validation of the model predictions with experimental results are being performed.

NOMENCLATURE

a	stoichiometric coefficient in chemical reaction in Eq (1)
Α	melt surface area
\mathbf{C}_m	concentration of methane (mole/m ³)
k	reaction rate constant $(m^3/(mole s))$
$\mathbf{r}_{m{p}}$	flux of carbon from pyrolysis $(\text{mole}/(\text{m}^2\text{s}))$
t*	time (s)
V	melt volume (m ³)
X_{CO}	number of moles of carbon monoxide (mole)
α, α^*	concentration of carbon in the melt, scaled (α) and physical (α^* , mole/m ³)
β , β *	concentration of metal oxide in the melt, scaled (β) and physical (β^* , mole/m ³)
eta_0	initial concentration of metal oxide in the melt (mole/m ³)
γ	proportionality constant in the expression for rate of pyrolysis of methane

REFERENCES

- ORBITEC, "Carbothermal Reduction of Lunar Regolith," Phase 1 Final Report OTC-GS0167-FR-06-1, Orbital Technologies Corporation (ORBITEC), Madison, Wisconsin, USA, 29 September 2006.
- Rosenberg, S.D., Beegle, R.L., Jr, Guter, G.A., Miller, F.E., Rothenberg, M., "The onsite manufacture of propellant oxygen from lunar resources," *In NASA. Johnson Space Center, Space Resources*, Volume 3: Materials, 162-185, 1991 (SEE N93-16875 05-91).
- Sanders, G.B., Larson, W.E., and Sacksteder, K.R., "NASA Overview of In-Situ Resource Utilization (ISRU) Architecture." *National Academy of Sciences Workshop on Research Enabled by the Lunar Environment*, June 14, 2007, http://www7.nationalacademies.org/ssb/1LunarWorkshop_Sanders.pdf, accessed September 19, 2007.
- Taylor, L.A. and Carrier, W.D. III, "Production of Oxygen on the Moon: Which Processes are Best and Why," *AIAA Journal*, **30**(12), 2858-2863 (1992).
- Tripuraneni-Kilby, K.C., Centeno, L., Doughty, G., Mucklejohn, S., and Fray, D.J., "The Electrochemical Production of Oxygen and Metal via the FFC-Cambridge Process," http://www.lpi.usra.edu/meetings/roundtable 2006/pdf/tripuraneni.pdf, accessed September 17, 2007.
- Wang, Y. and Yuan, Z., "Reductive kinetics of the reaction between a natural ilmenite and carbon," *Int. J. Miner. Process.* 81, 133-140 (2006).

REPORT DOCUMENTATION PAGE					Form Approved OMB No. 0704-0188		
The public reporting burden for this collection of information is estimated to average 1 hour per response, including the time for reviewing instructions, searching existing data sources, gathering and maintaining tidata needed, and completing and reviewing the collection of information. Send comments regarding this burden estimate or any other aspect of this collection of information, including suggestions for reducing this burden, to Department of Defense, Weshington Headquarters Services, Directorate for information Operations and Reports (0704-0188), 1215, Jefferson Davis Highway, Suite 1204, Arlington, VA 22202-4302. Respondents should be aware that notwithstanding any other provision of law, no person shall be subject to any penalty for failing to comply with a collection of information if it does not display a currently valid Ol control number. PLEASE DO NOT RETURN YOUR FORM TO THE ABOVE ADDRESS.							
1. REPORT DATE		2. REPORT TY			3. DATES COVERED (From - To)		
01-07-2009 Technical Me 4. TITLE AND SUBTITLE Carbothermal Processing of Lunar Regolith Using					5a. CONTRACT NUMBER		
					5b. GRANT NUMBER		
					5c. PROGRAM ELEMENT NUMBER		
6. AUTHOR(S) Balasubramania	m, R.; Hegde, U.; G	okoglu, S.			5d. PROJECT NUMBER		
					5e. TASK NUMBER		
					5f. WORK UNIT NUMBER WBS 387498.04.01.04.03		
7. PERFORMING ORGANIZATION NAME(S) AND ADDRESS(ES) National Aeronautics and Space Administration John H. Glenn Research Center at Lewis Field Cleveland, Ohio 44135-3191					8. PERFORMING ORGANIZATION REPORT NUMBER E-16616-1		
9. SPONSORING	MONITORING AGEN	CY NAME(S) AN	ID ADDRESS(ES)		10. SPONSORING/MONITOR'S		
9. SPONSORING/MONITORING AGENCY NAME(S) AND National Aeronautics and Space Administration Washington, DC 20546-0001					ACRONYM(S) NASA		
					11. SPONSORING/MONITORING REPORT NUMBER NASA/TM-2009-215622		
12. DISTRIBUTION/AVAILABILITY STATEMENT Unclassified-Unlimited Subject Category: 31 Available electronically at http://gltrs.grc.nasa.gov This publication is available from the NASA Center for AeroSpace Information, 433-757-5802							
13. SUPPLEMENTARY NOTES							
developed by N electrolysis, and a container is he regolith is estab methane is main contact with the and hydrogen is reacts with meta and is released i	ASA. Among various carbothermal processated by exposure to dished. The molten a stained over the mol surface of the hot no released onto the gas all oxides in a reduction to the gas stream. On the development of the development of the stream of the development of the stream of the development of t	as candidate processing are present a heat source some is surrounden regolith zonellen regolith as stream above ion reaction by Oxygen is prod	ocesses, the modeling of cently being pursued. In the such as a laser beam or a coded by solid regolith particle. Our model is based on to form solid carbon and he the melt surface. We assigned which gaseous carbon moduced subsequently by (cat	exygen production la carbothermal processor solutions and the cless that are poor contains when a mechanism when mydrogen gas. Carbume that the deposi- conoxide is liberated calytically) processi	Resource Utilization plans currently being by hydrogen reduction, molten salt ess, a portion of the surface of the regolith in leat flux, so that a small zone of molten conductors of heat. A continuous flow of the methane pyrolyzes when it comes in on is deposited on the surface of the melt, itted carbon mixes in the molten regolith and and a Carbon monoxide bubbles through the melting the carbon monoxide downstream. In this is to predict the rate of production of carbon		
Carbothermal reduction; ISRU; Methane reduction; Lunar regolith; Carbothermal processing; Pyrolysis; Kinetics							
16. SECURITY CLASSIFICATION OF:			17. LIMITATION OF ABSTRACT	18. NUMBER OF	19a. NAME OF RESPONSIBLE PERSON STI Help Desk (email:help@sti.nasa.gov)		
a. REPORT U	b. ABSTRACT U	c. THIS PAGE	ບບ	PAGES 11	19b. TELEPHONE NUMBER (Include area code) 433-757-5802		