September 1975

## NASA TECH BRIEF

# NASA Pasadena Office

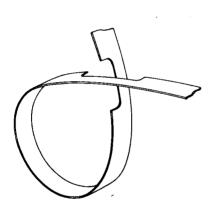


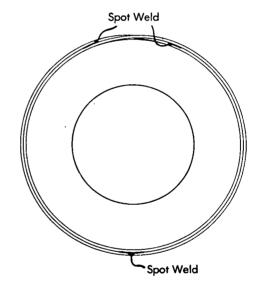
NASA Tech Briefs announce new technology derived from the U.S. space program. They are issued to encourage commercial application. Tech Briefs are available on a subscription basis from the National Technical Information Service, Springfield, Virginia 22151. Requests for individual copies or questions relating to the Tech Brief program may be directed to the Technology Utilization Office, NASA, Code KT, Washington, D.C. 20546.

### Flat-Band Assembly for Toroidal Transformer Cores

The cut halves of toroidal transformer cores are often banded together by means of a strap and securing buckle; however, the buckle produces a large bump and has sharp edges which could cut into the

temporarily on the core; the winding is excited by a dc current to hold the core halves together magnetically during alignment. Subsequently, the temporary winding is excited by an ac current so that the B-H



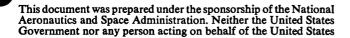


winding that is subsequently placed on the assembled core. Additionally, since conventional strapping tools permit only coarse tightening of the straps, there can be wide variations in the force applied during assembly of cores and, therefore, optimum tensioning in terms of a proper B-H loop for each core is difficult to attain reproducibly.

The strap shown in the diagram minimizes protuberances on the assembled core because the notches permit overlapping to form a smooth periphery over the core; the strap is secured by spot welds. Proper tension is obtained by use of a special fixture in conjunction with a winding of wire which is placed loop may be observed on an oscilloscope as the tension of the band is adjusted.

The special fixture has a nest for supporting the core halves; two pivoted arms, also on the fixture, each have a friction arrangement for holding one end of the strap. A torque wrench is used to apply tension to each strap by rotation of the pivoted arms; after being established empirically by observation of several core B-H loops on the oscilloscope, the torquewrench values are used for guides when tightening bands during the assembly of other cores. Final adjustment of strap tension is made while observing the B-H loop on an oscilloscope as more or less torque is

(continued overleaf)



applied with the wrench. If too much torque is applied, the ends of the core halves will distort, and there will be an increase in magnetizing current; if too little torque is applied, the air gap will be large, and a larger magnetizing current will be required. After the strap has been tightened properly, the notched band at the points of overlap and at the strap ends are spot welded, as indicated in the diagram.

#### Note:

Requests for further information may be directed to:

Technology Utilization Officer NASA Pasadena Office 4800 Oak Grove Drive Pasadena, California 91103 Reference: TSP 73-10391

### **Patent status:**

This invention is owned by NASA, and a patent application has been filed. Inquiries concerning non-exclusive or exclusive license for its commercial development should be addressed to:

NASA Patent Counsel Mail Code 1 NASA Pasadena Office 4800 Oak Grove Drive Pasadena, California 91103

> Source: Colonel W. T. McLyman of Caltech/JPL under contract to NASA Pasadena Office (NPO-11966)

NWSI-S RM. 1313 KSC HQS.