Proving our worth: using annual reports to engage with academics

Karen Fisher Leeds Beckett University



Background to project

- Needed to change from text-based to visual reports
- Coincides with academic restructure in September 2016
- A method of presenting a wide range of data and statistics

Academic Librarians' Annual Report

School of Cultural Studies and Humanities

Karen Fisher and Alison Park

August 2016



Academic Librarians' Annual Report School of Cultural Studies and Humanities

Karen Fisher and Alison Park Academic Librarians

August 2016



Creating the new reports

- Piktochart graphic summary
- Unfamiliar software: harder for the team to learn how to use
- Free version doesn't allow you to save as PDF, only as an image



Academic Librarians' Annual Report Summary 2016 School of Cultural Studies and Humanities







2015-16 School Expenditure



Books/eBooks/AV(43.39%) Journals(39.28%)

Databases(17.32%)



Expenditure on books and eBooks, included £9,400 awarded to support the resourcing of new courses and modules and in response to NSS



New eJournal for this School: Journal of Tourism History

New shared resources:
- Cambridge eBooks
- Kanopy PDA videos
- Statista

£598.04 Beckett

Ejournals with the most article downloads in 2015

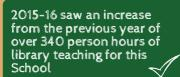


Digital Literacy











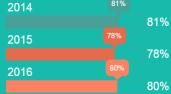
National Student Survey Results for 2015-16





Student Satisfaction Survey

Results



Media, Communication, Cultures History English Literature English and History

Resource Lists

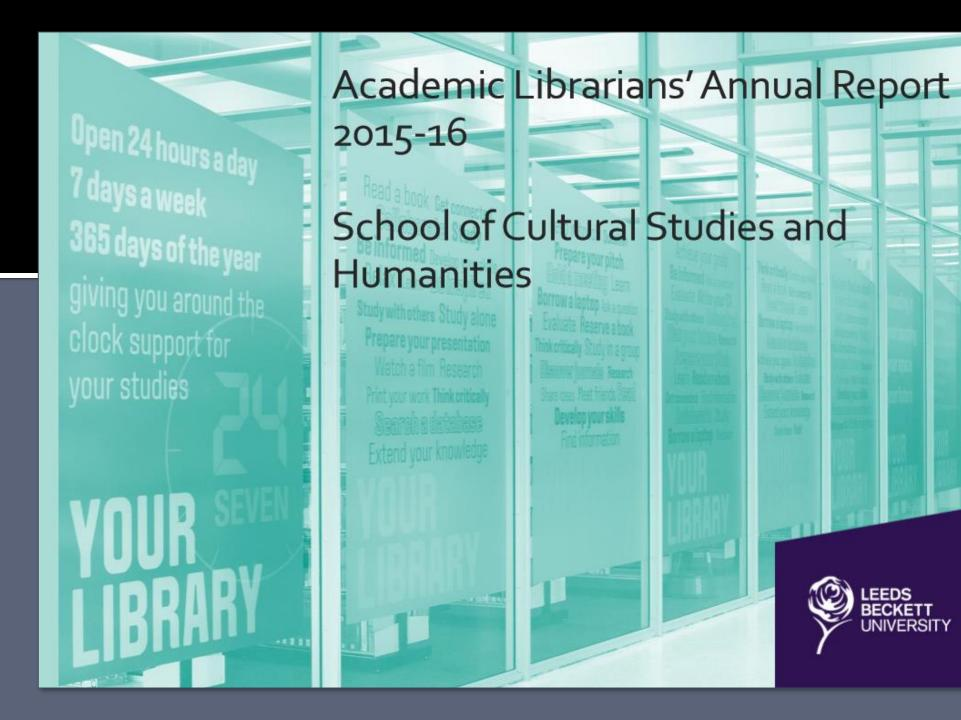


No. of items on lists:

o. of items on largest list (Vietnam War)

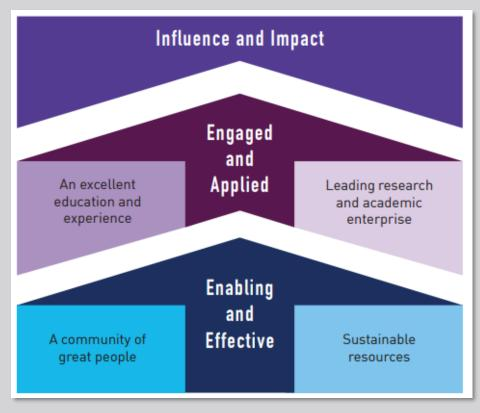
Using PowerPoint

- Created a blank template for colleagues to populate
- Restrict the colours and fonts for a consistent look
- Add tables and boxes to highlight key information
- Inbuilt chart tool easily creates simple charts to illustrate statistics
- Easy to move text and graphics around page
- Slides saved as PDFs for dissemination as a printed report



What we now include

- Statistics and data from different areas of the library, presented in a meaningful way
- Tied in to the University's Strategic Aims
- An opportunity to highlight challenges as well as strengths



Statistics, statistics and more statistics

An Excellent Education and Experience

- Teaching statistics (no. of sessions / students / hours / feedback)
- Skills for Learning workshops / tutorials / feedback
- No. of students received library disability support

Sustainable Resources

- New resource purchases
- Beckett Books Extra & PDA purchases
- eJournal usage
- No. of reading lists inputted, no. items bought & usage figures
- LibGuide subject page views

- Digitisation requests
- Portal usage
- National Student Survey & International Student Barometer scores

Leading Research and Academic Enterprise

- Research output / OA compliance / Symplectic logins / ORCiDs / Altmetrics
- PhD support

A Community of Great People

- Academic liaison meetings & feedback
- Staff training attendance
- New staff inductions
- Twitter interactions

Feedback received

"As ever, the Library is offering great support for students and colleagues – and I really like the format of the report."

Dean of the School of Cultural

Studies & Humanities

"Really well delivered and interesting information. Well done."

Learning Support Manager School of Art, Architecture & Design

"Great report with easy to read graphics!" Head of Landscape Architecture "That's a really useful report. Many thanks."

Principal Lecturer School of Art, Architecture & Design

Future of the reports

- More cross-team collaboration in compiling statistics all year-round
- Even more tailored to the individual Schools' identities



Libraries & Learning Innovation
Annual Report for School of
Cultural Studies & Humanities
2016-17





Libraries & Learning Innovation
Annual Report for School of
Film, Music & Performing Arts
2016-17





Any questions?

Karen Fisher

Academic Librarian, Leeds Beckett University

k.j.fisher@leedsbeckett.ac.uk

@FisherParkLib

