# Dark stars at the Galactic Centre – the main sequence

# Pat Scott,<sup>1★</sup> Malcolm Fairbairn<sup>2,3★</sup> and Joakim Edsjö<sup>1★</sup>

<sup>1</sup>Cosmology, Particle Astrophysics and String Theory, Department of Physics, Stockholm University & Oskar Klein Centre for Cosmoparticle Physics,

AlbaNova University Centre, SE-106 91 Stockholm, Sweden

Accepted 2008 November 19. Received 2008 November 17; in original form 2008 October 5

#### **ABSTRACT**

In regions of very high dark matter density such as the Galactic Centre, the capture and annihilation of WIMP dark matter by stars has the potential to significantly alter their evolution. We describe the dark stellar evolution code DARKSTARS, and present a series of detailed grids of WIMP-influenced stellar models for main-sequence stars. We describe the changes in stellar structure and main-sequence evolution which occur as a function of the rate of energy injection by WIMPs, for masses of 0.3–2.0 M<sub> $\odot$ </sub> and metallicities Z = 0.0003–0.02. We show what rates of energy injection can be obtained using realistic orbital parameters for stars at the Galactic Centre, including detailed consideration of the velocity and density profiles of dark matter. Capture and annihilation rates are strongly boosted when stars follow elliptical rather than circular orbits. If there is a spike of dark matter induced by the supermassive black hole at the Galactic Centre, single solar mass stars following orbits with periods as long as 50 yr and eccentricities as low as 0.9 could be significantly affected. Binary systems with similar periods about the Galactic Centre could be affected on even less eccentric orbits. The most striking observational effect of this scenario would be the existence of a binary consisting of a low-mass protostar and a higher mass evolved star. The observation of low-mass stars and/or binaries on such orbits would either provide a detection of WIMP dark matter, or place stringent limits on the combination of the WIMP mass, spin-dependent nuclear-scattering cross-section, halo density and velocity distribution near the Galactic Centre. In some cases, the derived limits on the WIMP mass and spin-dependent nuclear-scattering cross-section would be of comparable sensitivity to current direct-detection experiments.

**Key words:** elementary particles – stars: evolution – stars: fundamental parameters – stars: interiors – Galaxy: centre – dark matter.

# 1 INTRODUCTION

Observations continue to support the existence of non-baryonic dark matter (DM; Bergström 2000; Bertone, Hooper & Silk 2005; Clowe et al. 2006; Komatsu et al. 2008) with a cosmological abundance around five times that of baryonic matter but of unknown composition. Weakly interacting massive particles (WIMPs) are a popular and convenient class of DM candidates because their weak-scale masses and couplings naturally give rise to an appropriate thermal relic abundance in the early Universe.

Typical WIMPs, such as the lightest neutralino in supersymmetry (Jungman, Kamionkowski & Griest 1996), posses non-zero nuclear-scattering and self-annihilation cross-sections. The nuclear-scattering cross-section makes it possible for WIMPs to collide elas-

\*E-mail: pat@physto.se (PS); malc@cern.ch (MF); edsjo@physto.se (JE)

tically with nuclei in massive bodies such as stars, obtain velocities less than the local escape velocity and become gravitationally bound (Press & Spergel 1985; Gould 1987a,b; Griest & Seckel 1987). This population of WIMPs will continue to scatter off nuclei in the star, sinking down to the core and eventually annihilating with other captured WIMPs.

If enough WIMPs are captured, the structure of the host body may be altered by the energy produced in WIMP annihilations, or by energy transport caused by the WIMP-nucleus scattering events themselves. This was first realized over 30 yr ago in the context of heavy neutrinos (Steigman et al. 1978). The potential for transport effects to modify the structure of stellar cores was initially developed by Spergel & Press (1985) and Faulkner & Gilliland (1985). Implications of annihilation for stellar evolution were first explored by Salati & Silk (1989) and Bouquet & Salati (1989b). A series of subsequent studies (Gilliland et al. 1986; Renzini 1987; Faulkner & Swenson 1988; Spergel & Faulkner 1988; Bouquet & Salati 1989a;

<sup>&</sup>lt;sup>2</sup>Theory Division, CERN, CH-1211, Geneva 23, Switzerland <sup>3</sup>Physics, Kings College London, Strand, London WC2R 2LS

Bouquet, Kaplan & Martin 1989; Deluca et al. 1989; Dearborn et al. 1990a,b; Giraud-Heraud et al. 1990; Salati 1990; Christensen-Dalsgaard 1992; Faulkner & Swenson 1993) focused upon possible impacts of energy transport by 'cosmion' WIMPs designed to solve the solar neutrino problem. With the advent of neutrino oscillations this problem has of course disappeared. Furthermore, the existence of much more stringent limits upon the WIMP-nucleon scattering cross-sections (e.g. Desai et al. 2004; Angle et al. 2008; Behnke et al. 2008; CDMS Collaboration 2008) and an improved understanding of the distribution of DM on galactic scales (e.g. Bertone & Merritt 2005; Diemand, Kuhlen & Madau 2007) mean that the likelihood of seeing changes induced purely by WIMP energy transport seems somewhat diminished. Indeed, later efforts to constrain WIMP physics via helioseismology have proven fruitless (Bottino et al. 2002).

Recent times have seen a resurgent interest in the impacts of WIMPs upon stars, now focussing almost exclusively upon the influence of annihilation. Moskalenko & Wai (2007) and Bertone & Fairbairn (2008) showed that it could be possible to see white dwarfs heated by WIMP annihilation, at the Galactic Centre and in globular clusters, respectively. Spolyar, Freese & Gondolo (2008) and Natarajan, Tan & O'Shea (2008) showed that WIMP annihilation might be able to partially inhibit the formation of Population III stars, resulting in giant, cool, primordial stars supported entirely by annihilation energy. In previous letters the current authors presented the first numerical simulations of the structure and evolution of WIMP-burning main-sequence stars, employing and comparing both a simple static structure code and a preliminary version of the evolutionary code we present here (Fairbairn, Scott & Edsjö 2008; Scott, Edsiö & Fairbairn 2008). We found that WIMP annihilation in stellar cores diminishes nuclear burning and causes them to reascend the Hayashi track, in agreement with the analytical estimates of Salati & Silk (1989).

Iocco (2008) and Freese, Spolyar & Aguirre (2008a) performed simplified capture calculations on models of 'naturally formed' Population III stars, showing that even if the stars were to form normally, they might later accrete sufficient DM to alter their appearance. The DM densities considered in these studies and in that of Spolyar et al. (2008) were confirmed as reasonable by Freese et al. (2008b), using a more detailed treatment of the collapse of the primordial DM-gas halo. Both groups went on to consider different stages of the premain-sequence evolution of WIMP-influenced Population III stars: Freese et al. (2008c) employed polytropic models in an attempt to understand the evolution of the stars postulated by Spolyar et al. (2008), and Iocco et al. (2008) followed the evolution from the tip of the Hayashi track using a full stellar evolution code. Both found stalling phases, but of different durations and at different stages of the stars' formative evolution. Yoon, Iocco & Akiyama (2008) and Taoso et al. (2008) have now presented simulations of mainsequence Population III stars assumed to have formed normally, but then allowed to evolve with the effects of WIMP capture and annihilation. The last three studies show extended main-sequence lifetimes and stalling on the Hayashi track, in agreement with our earlier conclusions at non-zero metallicity and the results we present here.

Those working on Population III stars have referred to WIMP-burning stars as 'dark stars', whilst we and others working at nonzero metallicities have typically used the terms 'WIMP burners' or 'DM burners'. In the interests of cohesiveness and simplicity, we will simply adopt the former term. We do acknowledge that the term 'dark star' is something of a misnomer, since stars burning DM are not strictly dark. As we shall see in the following pages,

except for cases where the ambient DM density is extremely high, their luminosities are at least reduced relative to normal stars.

In this paper, we present a detailed analysis of the effects of DM capture, annihilation and energy transport upon the structure and evolution of main-sequence stars, specifically those which might exist at the Galactic Centre. In Section 2 we give the full description of the DarkStars code and its input physics alluded to in Fairbairn et al. (2008) and Scott et al. (2008). Section 3 presents the properties of main-sequence dark stars, based upon a grid of stellar models covering a range of masses and metallicities. We take up the questions of the distribution of DM close to the Galactic Centre in Section 4, and the properties of stellar orbits there in Section 5. In Section 6, we present results from further grids of evolutionary models computed with realistic treatments of the environment and orbits expected near the Galactic Centre. We also discuss existing and potential observations in Section 6, then give some final remarks on the prospect of detecting or constraining the nature of DM through such observations in Section 7.

## 2 THEORY AND MODELLING

#### 2.1 Capture, annihilation and energy injection

The total population of WIMPs N(t) present in a star is given (Jungman et al. 1996) by the equation

$$\frac{dN(t)}{dt} = C(t) - 2A(t) - E(t), \tag{2.1}$$

where C(t) is the rate at which WIMPs are captured, A(t) is the rate at which annihilations occur and E(t) is the evaporation rate. The factor of 2 in the annihilation term arises because each annihilation destroys two Majorana WIMPs. In many cases of interest evaporation is negligible, but we will return to this point later.

Many approximations to the full expression for C(t) derived by Gould (1987b) have appeared in the literature, with widely varying accuracies. Here we attempt to present the full theory in a compact and usable form. We will also build upon the following in Section 4 when we consider alternative halo models. For a star capturing WIMPs from an infinitely distant halo, the capture rate is

$$C(t) = 4\pi \int_0^{R_{\star}} r^2 \int_0^{\infty} \frac{f(u)}{u} w \Omega_v^{-}(w) \, du \, dr, \qquad (2.2)$$

where r is the local height in the star, u is the incoming WIMP velocity before it is influenced by the star's gravitational field and f(u) is the WIMP velocity distribution in the halo. The local escape velocity at a height r is v(r,t), and  $w=w(u,r,t)\equiv \sqrt{u^2+v(r,t)^2}$  is the velocity an incoming WIMP obtains by the time it reaches a height r.  $\Omega_v^-(w)$  is the rate at which a WIMP with velocity w scatters to a velocity less than v, and thereby becomes captured. This formula does not apply to capture from an already-bound population of WIMPs, such as occurs in an adiabatically contracting DM-gas cloud.

For a scattering nucleus of mass  $m_{\text{nuc}}$  and a WIMP mass  $m_{\chi}$ , kinematics dictate that the only collisions able to scatter a WIMP to velocities less than v are those where the fraction  $\Delta$  of the WIMP energy lost in the collision obeys

$$\frac{u^2}{w^2} \le \Delta \le \frac{\mu}{\mu_+^2},\tag{2.3}$$

with

$$\mu \equiv \frac{m_{\chi}}{m_{\text{nuc}}}, \quad \mu_{\pm} \equiv \frac{\mu \pm 1}{2}. \tag{2.4}$$

This is clearly only possible for values of u that obey

$$\frac{u^2}{w^2} \le \frac{\mu}{\mu_\perp^2},\tag{2.5}$$

which is equivalent to

$$u^2 \le \frac{\mu v^2}{\mu_-^2}. (2.6)$$

The partial capture rate is then given by

$$\Omega_{v}^{-}(w) = \sum_{i} \Omega_{v,i}^{-}(w) 
= \sum_{i} w \sigma_{i} n_{i}(r, t) \frac{\mu_{i}}{\mu_{+,i}^{2}} \theta \left( \frac{\mu_{i} v^{2}}{\mu_{-,i}^{2}} - u^{2} \right) 
\times \int_{u^{2}/v^{2}}^{\mu_{i}/\mu_{+,i}^{2}} |F_{i}(\Delta)|^{2} d\Delta.$$
(2.7)

Here *i* denotes the *i*th nuclear species,  $n_i$  is its local number density in the star and  $F_i(\Delta)$  is the *i*th nuclear form factor.  $\theta$  is the Heaviside step function. The total cross-section  $\sigma_i$  for scattering of WIMPs on the *i*th nucleus can be approximated as (Jungman et al. 1996; Gondolo et al. 2004)

$$\sigma_i = \beta^2 \left[ \sigma_{SI} A_i^2 + \sigma_{SD} \frac{4(J_i + 1)}{3J_i} |\langle S_{p,i} \rangle + \langle S_{n,i} \rangle|^2 \right], \tag{2.8}$$

where

$$\beta = \frac{m_{\text{nuc}}(m_{\chi} + m_{\text{p}})}{m_{\text{p}}(m_{\chi} + m_{\text{nuc}})}$$
(2.9)

is the ratio of the reduced masses of the WIMP-nucleus and WIMP-proton systems. Here  $\sigma_{SI}$  and  $\sigma_{SD}$  are the hydrogen-normalized spin-independent and spin-dependent nuclear-scattering cross-sections, respectively,  $A_i$  is the atomic number of the nucleus,  $J_i$  is its spin and  $\langle S_{p,i} \rangle$  and  $\langle S_{n,i} \rangle$  are the expectation values of the spins of its proton and neutron systems, respectively.

Assuming an exponential form factor

$$|F(\Delta)|^2 = \exp\left(-\frac{m_{\chi}w^2\Delta}{2E_0}\right) \tag{2.10}$$

for heavy elements and a delta function for hydrogen, the integral in equation (2.7) can be performed analytically. Here  $E_0$  is the coherence energy arising from the characteristic nuclear radius. When  $m_{\rm nuc}$  is expressed in GeV/ $c^2$ , it can be approximated as

$$E_0 \approx \frac{5.8407 \times 10^{-2}}{m_{\text{nuc}} \left(0.91 m_{\text{nuc}}^{1/3} + 0.3\right)^2} \text{ GeV}.$$
 (2.11)

Making the further assumption that WIMP velocities in the halo follow an isothermal distribution with dispersion  $\bar{v}$ , the velocity distribution in the rest frame of the DM halo is

$$f_0(u) = \frac{4}{\sqrt{\pi}} \left(\frac{3}{2}\right)^{3/2} \frac{\rho_{\chi}}{m_{\chi}} \frac{u^2}{\bar{v}^3} \exp\left(-\frac{3u^2}{2\bar{v}^2}\right),\tag{2.12}$$

with  $\rho_{\chi}$  the ambient WIMP density. In the frame of a star moving with velocity  $v_{\star}$  through the halo, this becomes

$$f_{\star}(u) = f_0(u) \exp\left(-\frac{3v_{\star}^2}{2\bar{v}^2}\right) \frac{\sinh(3uv_{\star}/\bar{v}^2)}{3uv_{\star}/\bar{v}^2}.$$
 (2.13)

Using equations (2.7), (2.10) and (2.13) it becomes possible to perform the velocity integral in equation (2.2) analytically. One converts the step function in equation (2.7) to a finite upper limit of integration  $u_{\text{max},i}(r,t) = v(r,t)\sqrt{u}/\mu_{-,i}$  and obtains

$$C(t) = 4\pi \int_0^{R_{\star}} r^2 \sum_i \left[ W_i(u_{\text{max},i}(r,t)) - W_i(0) \right] dr.$$
 (2.14)

Here

$$W_{i}(u) \equiv \int \frac{f_{\star}(u)}{u} w \Omega_{v,i}^{-}(w) du$$

$$= \frac{\sigma_{i} n_{i}(r,t) \rho_{\chi} \mu_{+,i}^{2} E_{0,i}}{m_{\chi}^{2} \bar{v} v_{\star} \mu_{i}} \sqrt{\frac{3}{2}} \left\{ (B+G)^{-1/2} \Upsilon(G) \right.$$

$$\times e^{-BGv_{\star}^{2}/(B+G)} - (B+H)^{-1/2} \Upsilon(H)$$

$$\times e^{-H/(B+H)[B(v_{\star}^{2}+v(r,t)^{2})+Hv(r,t)^{2}]} \right\}, \tag{2.15}$$

$$G \equiv \frac{m_{\chi}}{2E_0}, \quad H \equiv G \frac{\mu}{\mu_{\perp}^2}, \quad B \equiv \frac{3}{2\bar{v}^2},$$
 (2.16)

$$\Upsilon(X) \equiv \Upsilon^{-}(X) - \Upsilon^{+}(X), \tag{2.17}$$

$$\Upsilon^{\pm}(X) \equiv \operatorname{erf}\left\{\frac{Xu + B(u \pm v_{\star})}{\sqrt{B + X}}\right\}$$
 (2.18)

for heavier elements, and

$$W_{H}(u) = \frac{\sigma_{H} n_{H}(r, t) \rho_{\chi}}{m_{\chi} \bar{v} v_{\star}} \sqrt{\frac{3}{2\pi}} \left[ \frac{v(r, t)^{2} \Xi}{2\sqrt{B}} + \frac{\mu_{-,H}^{2}}{4\mu_{H} B^{3/2}} \right] \times \left\{ 2\sqrt{B} \left[ (v_{\star} - u) e^{-B(u + v_{\star})^{2}} + (v_{\star} + u) \right] + \left( (1 + 2Bv_{\star}^{2}) \Xi \right\} \right]$$

$$(2.19)$$

$$\Xi \equiv \sqrt{\pi} \{ \operatorname{erf}[\sqrt{B}(u - v_{\star})] - \operatorname{erf}[\sqrt{B}(u + v_{\star})] \}$$
 (2.20)

for the special case of hydrogen.

The annihilation rate A(t) is simply the integral of the local annihilation rate per unit volume a(r, t)

$$A(t) = 4\pi \int_0^{R_*} r^2 a(r, t) \, \mathrm{d}r, \tag{2.21}$$

which is given by

$$a(r,t) = \langle \sigma_{\mathbf{a}} v \rangle_{0} n_{\chi}(r,t)^{2}. \tag{2.22}$$

Here  $n_{\chi}(r, t)$  is the local WIMP number density in the star and  $\langle \sigma_a v \rangle_0$  is the non-relativistic limit of the velocity-averaged annihilation cross-section. The energy injected by WIMP annihilations  $\epsilon_{\rm ann}$  per unit mass of nuclear matter is

$$\epsilon_{\text{ann}}(r,t) = \frac{2a(r,t)m_{\chi}c^2}{\rho_{c}(r,t)} - \nu_{\text{loss}}(r,t), \tag{2.23}$$

where  $\rho_{\star}(r,t)$  is the local stellar density and  $\nu_{\rm loss}(r,t)$  accounts for the fraction of the WIMPs' rest-mass energy which escapes in the form of neutrinos. We assume that the WIMPs annihilate only into standard model particles which, apart from the neutrinos, very quickly deposit their energy in the surrounding gas. Together with the energy injection/removal rate  $\epsilon_{\rm trans}$  due to conductive transport by WIMPs, this gives the total local WIMP energy term

$$\epsilon_{\text{WIMP}}(r,t) = \epsilon_{\text{ann}}(r,t) + \epsilon_{\text{trans}}(r,t).$$
 (2.24)

This acts as an additional source term in the standard stellar luminosity equation at every height in the star.

# 2.2 Conductive energy transport and distribution

The simplest way to describe the density of WIMPs in a star is to assume that they have thermalized with the stellar matter. We assume that thermalization occurs instantaneously, as it would be too cumbersome to allow for a non-thermalized evolution of the WIMP distribution at the same time as evolving a star (no formalism beyond explicit Monte Carlo simulations exists at this stage for doing such a thing). We expect this approximation to break down when capture rates change rapidly, such as during the short-term evolution of stars on elliptical orbits at the Galactic Centre (Section 6.2). Our primary interest is in the longer term behaviour of such stars, which should not be strongly effected by the thermalization process.

Thermalization can be local, such that the WIMP energies reflect the local temperature at every height in the star, or global, such that they reflect only a single overall characteristic temperature  $T_{\rm W}$ . In the first case, WIMPs are in local thermodynamic equilibrium (LTE) with the stellar matter, whilst in the second case they are isothermally distributed. The isothermal assumption gives the Boltzmann distribution for particles in a gravitational well

$$n_{\chi,\text{iso}}(r,t) = N(t) \frac{g_j e^{-E_j/kT}}{\sum_{j'} g_{j'} e^{-E_{j'}/kT}}$$

$$= N(t) \frac{e^{-m_{\chi}\phi(r,t)/kT_{W}(t)}}{\int_0^{R_{\star}} 4\pi r'^2 e^{-m_{\chi}\phi(r',t)/kT_{W}(t)} dr'}, \qquad (2.25)$$

where  $\phi(r, t)$  is the local value of the gravitational potential,  $g_j$  is the statistical weight of the jth energy level (1 in this case) and  $E_j = m_\chi \phi(r, t)$  is its gravitational potential energy. Because WIMPs cluster so strongly in the centre of a star, previous analyses typically assumed that the area in which they reside can be approximated by a sphere of uniform density  $\rho_c(t)$ , the central density. This sets  $T_W(t)$  to the central temperature  $T_c(t)$ , and gives

$$\phi(r,t) \approx \frac{2\pi}{3} G\rho_{c}(t)r^{2}. \tag{2.26}$$

This takes equation (2.25) to

$$n_{\chi}(r,t) \approx N(t) \frac{e^{-r^2/r_{\chi}^2}}{\pi^{3/2} r_{\chi}^3},$$
 (2.27)

with

$$r_{\chi}(t) \equiv \left[ \frac{3kT_{c}(t)}{2\pi G\rho_{c}(t)m_{\chi}} \right]^{1/2}.$$
 (2.28)

In practice, there is no longer any real reason to prefer equation (2.27) to equation (2.25). The gravitational potential must be tabulated anyway at all heights in the star to obtain v(r, t) for the capture calculation, and the integral in equation (2.25) can be evaluated quickly and easily using modern computers. Most importantly, a reasonable estimate for  $T_W(t)$  can be directly calculated from the structure of the star (as we describe below).

The usefulness of the uniform sphere approximation lies in the length-scale it defines,  $r_{\chi}$ . This gives the approximate scaleheight of the WIMP distribution in the star, which can be compared with the WIMP mean free path

$$l(r,t) \equiv \left[\sum_{i} l_i(r,t)^{-1}\right]^{-1}, \quad l_i(r,t)^{-1} \equiv \sigma_i n_i(r,t)$$
 (2.29)

at the centre of the star to give the Knudsen number of the system,

$$K(t) = \frac{l(0,t)}{r_{\chi}(t)}. (2.30)$$

The Knudsen number indicates whether the WIMPs travel a distance less than the scale size on average and transport energy locally (K < 1), or typically travel out beyond  $r_{\chi}$  before depositing energy non-locally (K > 1).

In the extreme limit  $K \to 0$ , the energy transport is completely local. In this case WIMPs scatter about so often that they are in LTE with the nuclei, and the energy transport is exactly the case of LTE conductive transport by a gas of massive particles. The exact form of the energy injection/removal rate at a given stellar radius (i.e. the contribution to the local luminosity), and the corresponding density structure for *LTE*-distributed (rather than isothermally distributed) WIMPs has been calculated by Gould & Raffelt (1990a). These are

$$L_{\text{trans,LTE}}(r,t) = 4\pi r^2 \kappa(r,t) n_{\chi,\text{LTE}}(r,t) l(r,t)$$

$$\times \left[ \frac{k T_{\star}(r,t)}{m_{\star} c^2} \right]^{1/2} k \frac{d T_{\star}(r,t)}{dr}$$
(2.31)

and

$$\begin{split} n_{\chi,\text{LTE}}(r,t) &= n_{\chi,\text{LTE}}(0,t) \left[ \frac{T_{\star}(r,t)}{T_{\text{c}}(t)} \right]^{3/2} \\ &\times \exp \left[ - \int_{0}^{r} \frac{k \alpha(r',t) \frac{\text{d}T_{\star}(r',t)}{\text{d}r'} + m_{\chi} \frac{\text{d}\phi(r',t)}{\text{d}r'}}{k T_{\star}(r',t)} \, \text{d}r' \right], \end{split} \tag{2.32}$$

where normalization to  $\int_0^{R_\star} 4\pi r^2 n_{\chi,\rm LTE}(r,t) \, {\rm d}r = N(t)$  dictates the value of  $n_{\chi,\rm LTE}(0,t)$ . Noting that in general

$$L(r,t) = 4\pi \int_{0}^{r} r'^{2} \rho(r',t) \epsilon(r',t) dr', \qquad (2.33)$$

we see that

$$\epsilon_{\text{trans,LTE}}(r,t) = \frac{1}{4\pi r^2 \rho(r,t)} \frac{dL_{\text{trans,LTE}}(r,t)}{dr}.$$
 (2.34)

Note that our sign convention differs from that of Gould & Raffelt (1990a); equations (2.31) and (2.34) both refer to the energy *injection* rates, not the rate at which WIMPs remove energy (cf. the sign conventions in equation 2.24).

The factors  $\alpha$  and  $\kappa$  are the dimensionless thermal diffusivity and conductivity, respectively. These vary throughout the star according to the relative abundances of the different atomic nuclei (and the distribution of WIMP-nucleus relative velocities, if the scattering cross-section is velocity dependent due to a vector coupling to quarks; this is not the case for the neutralino). They are obtained through numerical solution of the Boltzmann collision equation for any given gas mixture. Gould & Raffelt (1990a) found and tabulated the values of  $\alpha$  and  $\kappa$  for gases consisting of WIMPs and one other nucleus, varying the WIMP-to-nucleus mass ratio  $\mu$  from 0 to 100. Whilst the rigorous thing to do for each physical mixture would be to re-solve the Boltzmann equation with a composite collisional operator given as a linear combination of the operators applicable to the single-nucleus case, a good approximation is to simply take a weighted mean of the tabulated  $\alpha$  and  $\kappa$  values themselves. That is,

$$\alpha(r,t) = \sum_{i} \frac{\sigma_{i} n_{i}(r,t)}{\sum_{j} \sigma_{j} n_{j}(r,t)} \alpha_{i}(\mu_{i})$$
(2.35)

and

$$\kappa(r,t) = \left\{ l(r,t) \sum_{i} [\kappa_i(\mu) l_i(r,t)]^{-1} \right\}^{-1}.$$
 (2.36)

For  $\mu < 100$ ,  $\alpha$  and  $\kappa$  can be found by interpolation in the tables of Gould & Raffelt (1990a). For larger values of  $\mu$ , the authors found the limiting behaviour  $\alpha \to 2$ . 5 and  $\kappa \to (5/32)\sqrt{2\pi\mu}$ . To

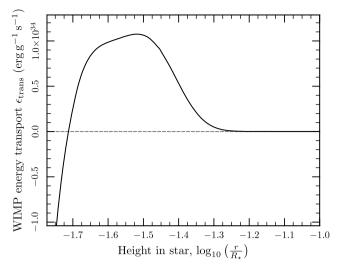


Figure 1. A snapshot of the energy deposited by WIMP conductive energy transport with height in an example star (1  ${\rm M}_{\odot}$ , Z=0.01, evolved in an isothermal halo with  $\rho_{\chi}=10^{10}\,{\rm GeV\,cm^{-3}}$ ,  $v_{\star}=220\,{\rm km\,s^{-1}}$  and  $\bar{v}=270\,{\rm km\,s^{-1}}$ ). The snapshot was taken early in the star's evolution, before its structure had time to significantly adjust to the effects of WIMP annihilation. Conduction by WIMP-nucleus scattering consumes energy from the very centre of the core and redeposits it further out. The quantity shown here is the final form of  $\epsilon_{\rm trans}$  (equation 2.43), but it differs from  $\epsilon_{\rm trans,LTE}$  only by some correction factors given in equations (2.41) and (2.44).

get a smooth curve for both  $\alpha$  and  $\kappa$ , we set the final point of the interpolation table to the limiting values at  $\mu = 120$ , so that for  $\mu > 120$  no interpolation is required and the analytical limits are used.

Note that  $L_{\text{trans,LTE}}(R_{\star},t)$  is always zero, as  $\mathrm{d}T_{\star}(r,t)/\mathrm{d}r\,(R_{\star})\approx 0$ ; this reflects the fact that conduction by WIMPs never constitutes a net energy source nor sink in the star, and any energy the WIMPs remove from a hotter region is always returned in full to a cooler region. As shown in Fig. 1,  $\epsilon_{\text{trans,LTE}}$  is negative in the inner part of the star, increases with radius until it becomes positive, peaks, then drops again to asymptotically approach zero as  $r \to R_{\star}$ .

The statement that there is no net energy outflow due to WIMP-nucleon scatterings is equivalent to there being no evaporation of WIMPs from the star. That is, a captured WIMP never upscatters sufficiently energetically from a nucleus to become unbound and exit the system. That this is the case in the LTE regime is immediately apparent: WIMPs do not travel far from the centre before rescattering and sinking back to the core. In the non-local regime, things are not so clear; when the WIMPs' mean free paths are much longer than the system scaleheight, evaporation could in principle be significant. In this case, the evaporation rate must be equivalent to the net outward energy flux due to WIMP conductive energy transport in the isothermal (non-local) picture. That is,

$$L_{\text{trans,iso}}(R_{\star}, t) = m_{\chi} c^2 E(t) \equiv L_{\text{evap}}(R_{\star}, t), \qquad (2.37)$$

$$L_{\text{trans,iso}}(r,t) = 4\pi \int_0^r r^2 \rho(r,t) \epsilon_{\text{trans,SP}}(r,t,T_{\text{W}}) dr, \qquad (2.38)$$

$$L_{\text{evap}}(r,t) = 4\pi m_{\chi} c^2 \int_0^r r^2 R(r,t,T_{\text{W}}) \, dr, \qquad (2.39)$$

where  $R(r, t, T_W)$  is the local WIMP evacuation rate per unit volume from a shell at height r, discussed in detail by Gould (1987a). The

theoretical rate of energy conduction in the isothermal regime,

$$\epsilon_{\text{trans,SP}}(r, t, T_{\text{W}}) = \frac{8\sqrt{2/\pi}k^{3/2}}{\rho_{\star}(r, t)} n_{\chi, \text{iso}}(r, t) [T_{\star}(r, t) - T_{\text{W}}(t)] \times \sum_{i} \sigma_{i} n_{i}(r, t) \frac{m_{\chi} m_{\text{nuc}, i}}{(m_{\chi} + m_{\text{nuc}, i})^{2}} \left[ \frac{T_{\star}(r, t)}{m_{\text{nuc}, i}} + \frac{T_{\text{W}}(t)}{m_{\chi}} \right]^{1/2}, (2.40)$$

was developed by Spergel & Press (1985). The equality in equation (2.37) uniquely determines  $T_{\rm W}$ , so given a value of E(t) or a particular choice of function  $R(r, t, T_{\rm W})$ , one simply implements an appropriate root-finding algorithm to get  $T_{\rm W}$ . Knowing  $T_{\rm W}$ , one has all the information required to compute the isothermal density distribution (equation 2.25). Whilst the boundary condition itself (equation 2.37) arises from the consideration of evaporation, and is important to include in order to obtain  $T_{\rm W}$ , in most cases of interest evaporation is negligible so E(t) = 0.

Treating conductive energy transport by WIMPs when K > 1, where the LTE conduction approximation breaks down entirely, is in general rather difficult. In a second paper, Gould & Raffelt (1990b) showed via explicit Monte Carlo solutions to the Boltzmann equation that there is no good way of analytically determining the WIMP energy transport for large K. One would naively expect that as  $K \to \infty$ , the WIMPs would behave essentially isothermally, following the isothermal density structure (equation 2.25) and transporting energy according to equation (2.40). Whilst they do get rather close to the isothermal density structure, the energy transport via equation (2.40) cannot be reconciled with the true Monte Carlo derived  $\epsilon_{\rm W}$  in any systematic way. Equation (2.40) should therefore not be used as a description of WIMP conductive energy transport in practice, even when  $K \to \infty$ . Its value is in providing a means of treating evaporation which is consistent with the isothermal density distribution, such that the characteristic temperature of the distribution naturally results in the correct evaporation rate (even if that happens to be zero).

In their earlier paper, Gould & Raffelt (1990a) showed that as K increases, the true conductive luminosity is suppressed relative to their analytical prediction (equation 2.31). The breakdown occurs in a clearly quantifiable way for increasing K, so one way to treat conductive energy transport by WIMPs in the non-local regime is to adopt the local expression, but with a 'semi-empirical' luminosity suppression pre-factor in line with the suppression seen numerically. The suppression shows a sigmoidal shape on a log K scale in Gould & Raffelt's results,

$$f(K) \approx 1 - \frac{1}{1 + e^{-(\ln K - \ln K_0)/\tau}} = 1 - \frac{1}{1 + (K_0/K)^{1/\tau}}.$$
 (2.41)

The relaxation scale must be about 0.4–0.5 to fit the numerical result well; with  $\tau=0.5$  this function agrees exactly with the suppression function chosen by Bottino et al. (2002), so we use this value.  $K_0$  is the 'crossing point' from the local to non-local regimes, where WIMP energy transport is most effective; Gould & Raffelt found this to be  $K_0\approx0.4$ .

Gould & Raffelt (1990a) also showed a similar suppression of the LTE WIMP conductive luminosity with radius. This can be factored into the final expression for  $L_{\rm T}(r,t)$  as a further multiplicative suppression factor h(r,t), such that

$$L_{\text{trans,final}}(r,t) = \mathfrak{f}(K)\mathfrak{h}(r,t)L_{\text{trans,LTE}}(r,t). \tag{2.42}$$

The final form of the term appearing in equation (2.24) and the stellar luminosity equation becomes

$$\epsilon_{\text{trans}} = \frac{1}{4\pi r^2 \rho(r,t)} \frac{d}{dr} \Big[ f(K) h(r,t) L_{\text{trans,LTE}}(r,t) \Big], \tag{2.43}$$

in analogy with equation (2.34). The radial suppression function appears as a simple cubic polynomial

$$h(r,t) \approx \left[\frac{r - r_{\chi}(t)}{r_{\chi}(t)}\right]^{3} + 1 \tag{2.44}$$

in Gould & Raffelt's numerical results.

For any given K, the degree to which  $L_{\text{trans}}(r)$  is suppressed relative to the LTE prediction can be thought of as a general indication of the goodness of the LTE approximation. Since the density structure in the extremely non-local regime is at least moderately well described by the isothermal approximation (equation 2.25), the 'goodness-of-LTE-assumption' function  $\mathfrak{f}(K)$  can also be used as a way of interpolating between the isothermal and LTE (equation 2.32) densities to give a semi realistic density structure for all K:

$$n_{\chi,\text{final}}(r,t) = \mathfrak{f}(K)n_{\chi,\text{LTE}} + \left[1 - f(K)\right]n_{\chi,\text{iso}}.$$
 (2.45)

Since  $0 \le f(K) \le 1$  and both the LTE and isothermal densities are individually normalized,  $n_{\chi,\text{final}}(r,t)$  will stay correctly normalized for all K. Since it is only  $n_{\chi,\text{LTE}}$  which enters into the expression for the final conductive energy transport, the density structure given by  $n_{\chi,\text{final}}$  is important only for determining the radial distribution of injected annihilation energy.

Because no simple measure of the overall efficiency of conductive energy transport by WIMPs presently exists in the literature, we define such a quantity as

$$\mathfrak{E}(t) = \frac{\int_0^{R_{\star}} r^2 \frac{\rho_{\star}(r,t)}{\mu_{\star}(r,t)} \left| \frac{\epsilon_{\text{trans}}}{\epsilon_{\text{other}}} \right| dr}{\int_0^{R_{\star}} r^2 \frac{\rho_{\star}(r,t)}{\mu_{\star}(r,t)} dr}, \tag{2.46}$$

the dimensionless WIMP conductive effectiveness. Here  $\mu_{\star}(r, t)$ is the mean particle weight,  $\epsilon_{\mathrm{other}}$  refers to all other energy terms (nuclear, gravitational and annihilation), and the denominator is simply a normalization factor.  $\mathfrak{E}(t)$  is therefore the volume- and number-density-weighted, integrated ratio of WIMP-mediated energy transport to all other energy terms. The weighting by number density is appropriate because WIMP energy transport is presumably more relevant in areas of higher nuclear density. The absolute value arises because  $\epsilon_{trans}$  is a transport rather than a net source term (i.e. takes on both positive and negative values). Roughly speaking, in a star where WIMP conductive energy transport is the most important local source of luminosity, & is greater than 1; where it is a subdominant contributor, & is less than 1. Whilst the weighting with local number density rightly biases  $\mathfrak{E}(t)$  towards the stellar core, this means that it is possible for extremely effective, localized energy transport by WIMPs in the very centre of a star to dominate the overall stellar energetic effectiveness, without significantly altering the overall structure. This is because in such a case, the enhanced transport only occurs in the most central parts of the core.

# 2.3 The DARKSTARS code

DARKSTARS includes WIMP capture based on equation (2.2), generalized from the solar capture routines of DARKSUSY (Gondolo et al. 2004). Exponential form factor suppression (equation 2.10) is assumed for scattering off nuclei heavier than hydrogen. In the basic version, the integral over incoming WIMP velocities can either be

performed analytically assuming an isothermal velocity distribution (using equations 2.15 and 2.19), or numerically over any arbitrary velocity distribution. In Section 4 we describe two additional velocity distributions which we have implemented in the code, one of which includes another analytical option for the velocity integral.

The capture routines are coupled to the EZ version (Paxton 2004) of the STARS stellar evolution code (Eggleton 1971, 1972; Pols et al. 1995), which uses relaxation to solve the hydrostatic equations of stellar structure over a 199-point adaptive radial mesh at each timestep. We implement annihilation according to equations (2.21)–(2.23). We determine the local WIMP density with equations (2.25), (2.32) and (2.45), obtaining  $T_{\rm W}$  as the solution to equation (2.37). We include conductive energy transport via equations (2.31) and (2.43).

The WIMP population is advanced at each time-step by solving equation (2.1). We assume that since the stellar structure changes very slowly under the influence of the WIMPs in comparison to the evolution of N(t), the evolution of the population between time-steps can be well described by the solution to equation (2.1) in the special case where C(t) and  $A_c(t) \equiv A(t)/N(t)^2$  are constant in time:

$$N(t + \Delta t) = \begin{cases} C(t)\tau_{eq}(t) \left[ \tanh\left(\frac{\Delta t}{\tau_{eq}(t) + t_{equiv}}\right) \right]^{\delta} & \text{when } C(t) \neq 0, \\ \frac{N(t)}{1 + N(t)A_{c}(t)\Delta t} & \text{when } C(t) = 0, \end{cases}$$

$$(2.47)$$

$$\tau_{\rm eq}(t) \equiv \frac{1}{\sqrt{C(t)A_c(t)}},\tag{2.48}$$

$$t_{\text{equiv}} \equiv \tanh^{-1} \left( \left[ \frac{N(t)}{C(t)\tau_{\text{eq}}(t)} \right]^{\delta} \right),$$
 (2.49)

$$\delta \equiv \operatorname{sign}\left(\frac{\mathrm{d}N(t)}{\mathrm{d}t}\right). \tag{2.50}$$

This is well justified because both C(t) and  $A_c(t)$  depend only upon the stellar structure, not directly upon the absolute WIMP population. Here  $\tau_{\rm eq}(t)$  is the emergent time-scale of equilibration between capture and annihilation, and  $t_{\rm equiv}$  is an equivalent earlier time from which the approximate solution needs to be evolved for the current values of C and  $A_c$ . Our approximation is an example of the general approach to solving stiff differential equations by separation into fast and slow subsystems known as coarse-graining, and allows a numerical solution to equation (2.1) with time-steps of the order of those typically required for stellar evolution.

This scheme constitutes an explicit solution to equation (2.1), where each new stellar model is converged with the WIMP population at the previous time-step, which is calculated with capture and annihilation rates computed using the stellar structure of the previous model. The models are therefore not completely self-consistent, as the WIMP population lags the stellar structure by one time-step. Implementing equation (2.1) in the internal implicit differencing scheme of the STARS code would have required extensive revision of the internal solver. As a consistency check, we have implemented a 'reconvergence mode' similar to that described by Dearborn et al. (1990b), where models are reconverged with the new WIMP population at every time-step, producing a fully self-consistent solution. We have also experimented with rescaling the automatically chosen

time-steps to smaller values. Except for some special cases which we describe in Section 3, the results do not change.

In general we limit time-steps to allow no more than a certain proportional change in the WIMP population per step. Typically we demand that the population does not change by more than the current value in one step, but for the more extreme situations in Section 6 we reduce this by a factor of 10. To aid initial convergence and prevent this prescription from demanding impossibly small time-steps early in the simulation, we begin simulations with populations of  $10^{30}$ – $10^{35}$  WIMPs. This is many orders of magnitude less than the population required to have an effect upon the stellar structure.

We calculate capture by the 22 most relevant nuclei: <sup>1</sup>H, <sup>3</sup>He, <sup>4</sup>He, <sup>12</sup>C, <sup>13</sup>C, <sup>14</sup>N, <sup>16</sup>O, <sup>18</sup>O, <sup>20</sup>Ne, <sup>24</sup>Mg, <sup>23</sup>Na, <sup>27</sup>Al, <sup>28</sup>Si, <sup>32</sup>S, <sup>40</sup>Ar, <sup>40</sup>Ca, <sup>56</sup>Fe, <sup>58</sup>Ni, <sup>60</sup>Ni, <sup>206</sup>Pb, <sup>207</sup>Pb and <sup>207</sup>Pb. The stellar code follows the abundances of <sup>1</sup>H, <sup>4</sup>He, <sup>12</sup>C, <sup>14</sup>N, <sup>16</sup>O, <sup>20</sup>Ne and <sup>24</sup>Mg, and we assume that the remaining mass is distributed amongst the other 15 species according to their abundance ratios in the Sun. The data on interelemental ratios comes from Asplund, Grevesse & Sauval (2005, but with the Ni abundance from Scott et al. 2009), and on isotopic ratios from Heber, Baur & Wieler (2003, <sup>3</sup>He/<sup>4</sup>He), Scott et al. (2006, <sup>12</sup>C/<sup>13</sup>C and <sup>16</sup>O/<sup>18</sup>O), preliminary results from work in progress (58Ni/60Ni) and Tatsumoto, Unruh & Desborough (1976, via Anders & Grevesse 1989, <sup>208</sup>Pb/<sup>207</sup>Pb/<sup>206</sup>Pb). Atomic and nuclear masses are sourced from Wapstra, Audi & Thibault (2003) and Audi, Wapstra & Thibault (2003). The present code allows total heavy-element mass fractions Z of 0.0001–0.03, which are paired with corresponding helium mass fractions of 0.24-0.30.

Since the annihilation rate goes as  $n_\chi^2$  whilst the evaporation rate goes only as  $n_\chi$ , the evaporation rate is much smaller for the high ambient WIMP densities and capture rates we are typically interested in. Even for the Sun, Gould (1987a) found that evaporation is insignificant unless the WIMP mass happens to be relatively closely matched with a nucleus found there in significant abundance. The heaviest such element is iron, so evaporation can be considered negligible in the Sun for  $m_\chi \gtrsim 60\,\text{GeV}$ , which is the case for most WIMPs considered interesting today. (The limit given by Gould was  $m_\chi \gtrsim 4\,\text{GeV}$ , but this assumed that elements heavier than helium could be neglected because, at the time, a WIMP mass higher than  $\sim 10\,\text{GeV}$  was considered unlikely.) We therefore simply obtain  $T_W$  with E(t)=0, neglecting evaporation.

To estimate the factor  $\nu_{loss}$  in equation (2.23), we carried out explicit Monte Carlo simulations of WIMP annihilation in the Sun, along the lines of Blennow, Edsjö & Ohlsson (2008). We considered a range of masses and annihilation channels, and included full three-flavour neutrino oscillations, neutrino interactions, stopping of muons and interactions of heavy mesons (e.g. B mesons) in the Sun's core. For essentially all annihilation channels except  $\tau^+\tau^-$ ,  $\nu_{loss}$  for a 100-GeV WIMP is 5–15 per cent of the rest-mass energy. For heavier WIMPs,  $\nu_{loss}$  is reduced due to neutrino interactions in the star. For annihilation to  $\tau^+\tau^-$ ,  $\nu_{loss} \simeq 35$ –40 per cent for a 100 GeV WIMP (and drops for heavier WIMPs). Since the neutralino (our canonical WIMP) has very limited annihilation to  $\tau^+\tau^-$ , we assume a flat neutrino energy loss of  $\nu_{loss} = 10$  per cent for all annihilations. We also neglect the slight dependence upon stellar structure and mass.

Capture integrals in DARKSTARS are performed with QUADPACK (Piessens, de Doncker-Kapenga & Ueberhuber 1983), whilst simple integrals are done by the users' choice of Simpson's rule, Romberg integration or fifth-order Runge–Kutta with an adaptive step size. Sufficiently well-behaved functions are interpolated using cubic splines. For the others, we found the tensional spline routines of

Renka (1993) and Testa & Renka (1999), after a slight readjustment of the convergence parameters, invaluable.

Some provision has been made in the code for later allowing  $R(r, t, T_W) \neq 0$ , alternative form factors and metal-free evolution if required. Our intention is to make DARKSTARS available for public download in the near future.

Except where explicitly stated otherwise, we perform all simulations in this paper with a canonical WIMP mass of  $m_\chi = 100$  GeV and an annihilation cross-section  $\langle \sigma_a v \rangle_0 = 3 \times 10^{-26}$  cm<sup>3</sup> s<sup>-1</sup>, which arises from relic density considerations assuming WIMPs to be the dominant component of DM. We use nuclear-scattering cross-sections corresponding to the maximally allowed experimental values  $\sigma_{\rm SI} = 10^{-44}$  cm<sup>2</sup> (Angle et al. 2008; CDMS Collaboration 2008) and  $\sigma_{\rm SD} = 10^{-38}$  cm<sup>2</sup> (Desai et al. 2004; Behnke et al. 2008).

# 3 BENCHMARK IMPACTS ON MAIN-SEQUENCE STARS

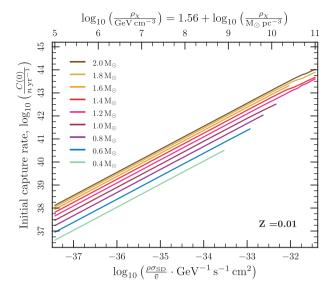
To understand the general effects of DM accretion and annihilation upon main-sequence stars, we start by considering a set of benchmark stars in a reference halo of WIMPs. In later sections, we will expand on these results for more realistic scenarios. For the benchmark stars, we evolved a grid of models with  $0.3 \le M_{\star} \le 2 \, \mathrm{M}_{\odot}$ ,  $0.0003 \le Z \le 0.02$  and  $5 \le \log_{10}(\rho_{\chi}/\mathrm{GeV}\,\mathrm{cm}^{-3}) \le 11$ . The models were started from the zero-age main-sequence (ZAMS), and evolved until one of the following stopping criteria was met.

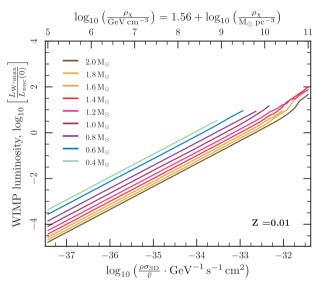
- (i) The star left the main sequence (as indicated by the central hydrogen mass fraction  $X_c$  dropping below  $10^{-6}$ ).
- (ii) The star reached a stable equilibrium where all its energy was effectively provided by WIMP annihilation (as indicated by  $X_c$ ,  $\log_{10} \rho_c$  and  $\log_{10} T_c$  changing by less than  $10^{-14} \ M_{\star}/M_{\odot}$ ,  $10^{-10}$  and  $10^{-10}$ , respectively, over four consecutive time-steps).
  - (iii) The age of the star exceeded the age of the Universe.

Except for main-sequence lifetimes, we present results at Z=0.01 and just give a brief discussion of the effects of metallicity in the text, since most of the properties we discuss did not show any major dependency upon metallicity.

For this grid we used the standard isothermal velocity distribution, with the default solar values of  $v_{\star} = v_{\odot} = 220 \,\mathrm{km}\,\mathrm{s}^{-1}$  and  $\bar{v} = \sqrt{3/2} v_{\odot} = 270 \,\mathrm{km} \,\mathrm{s}^{-1}$ . The resultant capture rates (at t =0) and ratios of annihilation-to-nuclear luminosity are presented in Fig. 2. For the sake of comparison, nuclear luminosities  $L_{\text{nuc}}$  are taken at zero age, whilst WIMP annihilation luminosities  $L_{W,max}$  are the maximum values the star achieves during its evolution. Since stars start with almost no WIMPs, WIMP luminosity at zero age is essentially nil, and nuclear luminosity changes significantly after zero age as the WIMPs begin to influence the stellar structure. As expected, capture rates and WIMP-to-nuclear luminosity ratios increase linearly with  $\rho_{\chi}$ , and lower mass stars capture less but burn a greater ratio of WIMPs to nuclear fuel than their higher mass counterparts. Significantly, WIMP annihilation outstrips nuclear burning in a large area of the parameter space. Capture rates increase slightly at lower metallicity because of the dominance of spindependent scattering and capture by hydrogen, but are outweighed by the increased nuclear luminosity, causing a small decrease in WIMP-to-nuclear burning ratios.

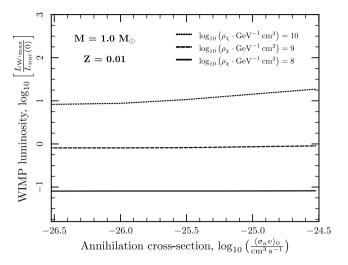
Because the primary factor governing the impact of WIMPs upon stellar evolution is simply N(t), the benchmark results we present in this section will hold in general for other combinations of input particle and halo parameters, subject to an appropriate rescaling. In particular, all scenarios which result in the same product of the

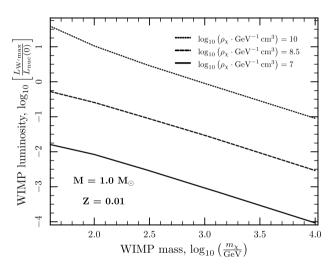




**Figure 2.** Initial capture rates (top) and annihilation-to-nuclear luminosity ratios (bottom) achieved by stars evolved in differing DM densities. Nuclear luminosities  $L_{\text{Nuc}}(0)$  are initial values, whilst annihilation luminosities  $L_{\text{W,max}}$  are the maximum values achieved during a star's lifetime. The DM velocity structure is that typically assumed by direct detection experiments, where the distribution is isothermal with solar values  $v_{\star}=220$  and  $\bar{v}=270\,\mathrm{km\,s^{-1}}$ . We refer to this canonical example as the RSC, where it should be understood that only the velocity structure, not the density, is reflective of the true solar situation. These plots provide a simple conversion mechanism between capture rates, WIMP luminosities and equivalent RSC DM densities.

capture rate and WIMP mass map to roughly the same ratio of WIMP-to-nuclear burning, which in turn maps in an essentially one-to-one manner to all physical changes in a star's structure and evolution. (That is, ignoring 'higher moment' factors like WIMP thermalization, distribution, conductive energy transport and capture-annihilation equilibration.) In this way, Fig. 2 acts as a conversion table between capture rates, WIMP luminosities and equivalent DM densities in the reference solar configuration (RSC). (We use the term 'WIMP luminosity' as shorthand for the ratio  $L_{\rm W,max}/L_{\rm nuc}(0)$  when it is clear what we mean, or when the distinction is irrelevant.)





**Figure 3.** WIMP-to-nuclear luminosity ratios achieved my a 1  $M_{\odot}$  star with different annihilation cross-sections (top) and WIMP masses (bottom). The DM halo configuration is the RSC. Since capture rates do not depend upon the annihilation cross-section, the WIMP luminosity is independent of the annihilation cross-section in stars where capture and annihilation are in equilibrium at the time of maximum annihilation luminosity. Because  $\nu_{\star}$  and  $\bar{\nu}$  are relatively large in the RSC, WIMP luminosities show a strong dependence upon the WIMP mass.

Lines in Fig. 2 do not all extend to  $\log_{10} \rho_\chi = 11$ . This is because as WIMP luminosity becomes a more significant contributor to a star's energy generation, the stellar models become steadily more difficult to converge. In many cases, we had to very carefully adjust the initial time-steps in order to converge models near the ends of tracks in Fig. 2. In some cases we either could not obtain initial convergence or could not properly maintain it until one of the criteria above was met. Results from such models were discarded.

We performed control calculations on a single solar mass star with different WIMP masses and annihilation cross-sections (Fig. 3). When capture and annihilation have equilibrated in a star, the WIMP luminosity effectively depends on the capture rate alone, which is independent of the annihilation cross-section (cf. equations 2.14, 2.15

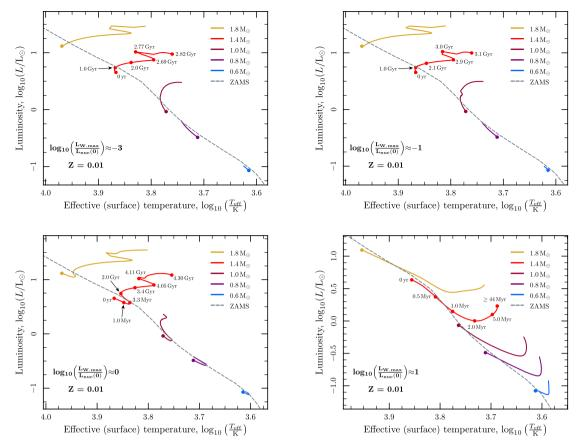


Figure 4. Evolutionary tracks followed in the HR diagram by stars of various masses, when WIMPs provide different fractions of their total energy budgets. Filled, unlabelled circles indicate the starting points of tracks, whilst labelled ones give indicative ages during the evolution of  $1.4\,\mathrm{M}_\odot$  stars. Tracks have been halted when the star exhausts the supply of hydrogen in its core or reaches the current age of the Universe. Stars with a greater luminosity contribution from WIMPs push further up the Hayashi track and spend longer there before returning to the main sequence. Stars which come to be entirely dominated by WIMP annihilation (bottom right-hand panel) evolve quickly back up the Hayashi track and halt, holding their position in the HR diagram well beyond the age of the Universe.

and 2.19), so we see that  $\langle \sigma_a v \rangle_0$  makes no difference to the amount of energy generated. When equilibrium has not been achieved, this will not be the case. Such an effect can be seen in the slight upturn of the WIMP luminosity in the uppermost curve of the upper panel in Fig. 3. In this case the very high  $\rho_\chi$  and very low  $\langle \sigma_a v \rangle_0$  significantly change the stellar structure before equilibrium has been reached, causing  $L_W$  to peak prior to equilibrium. The dependence of  $L_W$  on  $m_\chi$  in Fig. 3 shows roughly an inverse square relationship, which is a result of using the full capture expressions in the RSC. As can be seen from careful inspection of equation (2.19) for example, for small  $\bar{v}$  and  $v_\star$  such as those used in the context of the early Universe by e.g. Iocco (2008) and Freese et al. (2008a), the dependence disappears.

In Figs 4 and 5 we show evolutionary tracks in the HR and central equation-of-state diagrams of stars with different masses and WIMP luminosities. At low WIMP luminosities, the evolution is essentially normal. As WIMPs are allowed to provide more energy, the negative heat capacity of a star causes it to expand and cool. The central temperature and density drop, nuclear burning reduces and the star moves some distance back up the Hayashi track. The reduction in central temperatures and overall luminosities provided by pp-chain and CNO-process hydrogen burning are illustrated in Fig. 6. These values are taken at the time  $t_{\rm adjust}$  when a star has completed its initial reaction to the presence of WIMPs, which

corresponds to the central temperature and density reaching their minima and the star arriving at the bottom leftmost point of its travels in Fig. 5. At very high WIMP luminosities, the stellar core expands and cools drastically, moving stars a long way back along the premain sequence and effectively shutting down nuclear burning all together. Such an object becomes a fully fledged dark star, powered entirely and perpetually by WIMP annihilation.

At intermediate WIMP luminosities, nuclear burning is suppressed rather than completely extinguished. Its continued contribution to nuclear processing slowly raises the core temperature and density once more, in turn increasing the rate of nuclear reactions and accelerating the process. The star burns hydrogen alongside WIMPs, and goes on to evolve through a hybrid WIMP-hydrogen main sequence. Such evolution can be best seen in the bottom left-hand panel of Fig. 4. Thanks to the energy input from WIMP annihilation, the time it takes such a star to consume its core hydrogen is lengthened, so its effective main-sequence lifetime is extended (Fig. 7). The increase in main-sequence lifetime is notable at all metallicities, but most prominent at low Z, essentially because normal main-sequence lifetimes are shorter at lower metallicity. We did not see changes with metallicity in the central temperatures, pp-chain or CNO luminosities of the stars in our grid.

We should point out here that in the extreme case of a very large WIMP luminosity, it is highly questionable whether a star

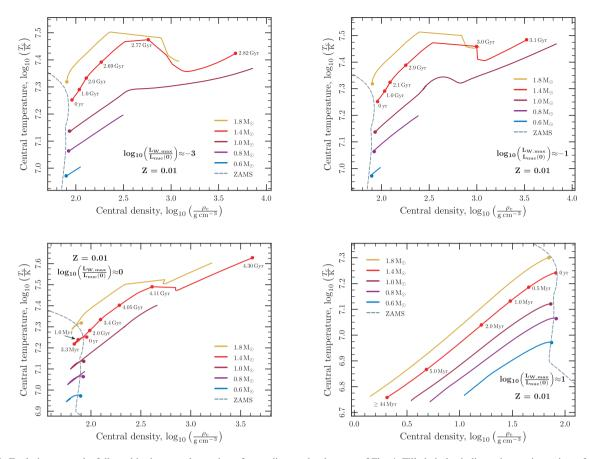


Figure 5. Evolutionary tracks followed in the central equation-of-state diagram by the stars of Fig. 4. Filled circles indicate the starting points of the tracks. Dashed lines show the location at which hydrogen burning becomes the dominant energy source, which defines the ZAMS. To the bottom left-hand side of this line, the core is too cool and diffuse to support the star by nuclear burning alone. Stars with a greater luminosity contribution from WIMPs push further into this region as they ascend the Hayashi track and their cores cool and expand, and thus take longer to recontract and return to the main sequence. The slight departure from smoothness apparent in some curves is simply due to finite temporal resolution of models.

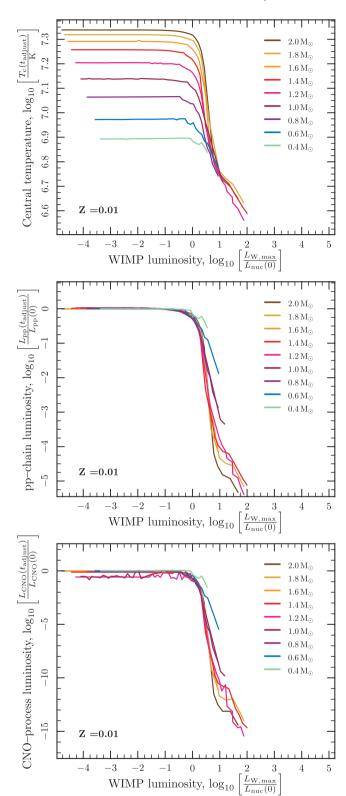
would have ever reached the main sequence at all, or if it might have simply halted during its initial descent of the Hayashi track. The same might even be true of stars with intermediate WIMP luminosities, since it is not clear whether nuclear burning will win out over WIMP annihilation at exactly the same ages and capture rates when a star is evolved from the main sequence as when it is evolved from the pre-main sequence. This behaviour has been seen explicitly by Iocco et al. (2008). We strongly suspect that the solutions we find for high WIMP luminosities are the same as those obtained with models begun from the pre-main sequence by Iocco et al. (2008). We are currently investigating this question in detail.

The greater influence of WIMP capture and annihilation upon low-mass stars is strongly apparent in Fig. 7. Even if WIMPs supply only a tenth the energy of nuclear burning, the lifetime of a  $0.8\,\mathrm{M}_\odot$  star is increased by almost a billion years. With the same ratio of WIMP-to-nuclear burning, the lifetime of a  $2.0\,\mathrm{M}_\odot$  star is unchanged. Considering that according to Fig. 2, roughly an order of magnitude more DM is required for a  $2.0\,\mathrm{M}_\odot$  star to even achieve the same WIMP-to-nuclear burning ratio as a  $0.8\,\mathrm{M}_\odot$  star, lower stellar mass is clearly a highly favourable property in the observational search for dark stars.

In Fig. 8 we show the extent of convection at  $t = t_{\text{adjust}}$  in stars of various masses, as the WIMP luminosity is increased. Because

WIMP annihilation is far more concentrated at the centre of a star than nuclear burning, stars with higher WIMP-to-nuclear burning ratios exhibit steeper radiative temperature gradients in their cores. This produces convective cores of increasing size, as the height over which the temperature gradient is superadiabatic increases. In parallel, the overall cooling and expansion of the star results in cooler surface layers, increasing the H- concentration and opacity and resulting in progressively deeper surface convection zones. At high enough WIMP luminosities the two zones meet and the star becomes fully convective. At lower metallicities, the promotion of convection is deferred until significantly higher WIMP luminosities, with the effect strongest in higher mass stars. As an example, a 0.4 M<sub>☉</sub> star at Z = 0.02 becomes fully convective at  $\log_{10} [L_{W,max}/L_{nuc}(0)] \approx$ -0.1, and requires  $\log_{10} [L_{W,max}/L_{nuc}(0)] \approx 0.3$  at Z = 0.0003. A  $1.4\,\mathrm{M}_{\odot}$  star on the other hand requires  $\log_{10}\left[L_{\mathrm{W,max}}/L_{\mathrm{nuc}}(0)\right] \approx$ 0.8 at Z = 0.02, but  $\log_{10} [L_{W,max}/L_{nuc}(0)] > 2$  at Z =0.0003.

We plot the dimensionless WIMP conductive effectiveness  $\mathfrak{E}$  (equation 2.46) at  $t = t_{\text{adjust}}$  for the full range of WIMP luminosities and stellar masses in Fig. 9. Despite the Knudsen-dependent and radial suppression factors (equations 2.41 and 2.44), the contribution of WIMP conductive energy transport turns out to be non-negligible over a significant part of the parameter space. In fact, we see that for high-mass stars dominated by annihilation rather than nuclear



**Figure 6.** Central temperatures (top) and total luminosities provided by hydrogen fusion via the pp-chain (middle) and CNO-process (bottom), as a function of the luminosity provided by WIMP burning. Central temperatures and hydrogen-burning luminosities are as measured at  $t_{\rm adjust}$ , the point at which a star has just completed its initial adjustment to the presence of WIMPs in its core. This corresponds to the time at which models' evolutionary paths have reached their bottom leftmost points in Fig. 5. Rates of energy production from hydrogen burning are expressed as fractions of their initial values.

energy, it outstrips all other stellar energy terms by up to a factor of 10. At lower metallicities, the values of  $\mathfrak E$  become slightly larger, with the effect increasing with stellar mass. This result suggests that a comparable treatment of WIMP energy transport should be included in future studies of Population III dark star evolution.

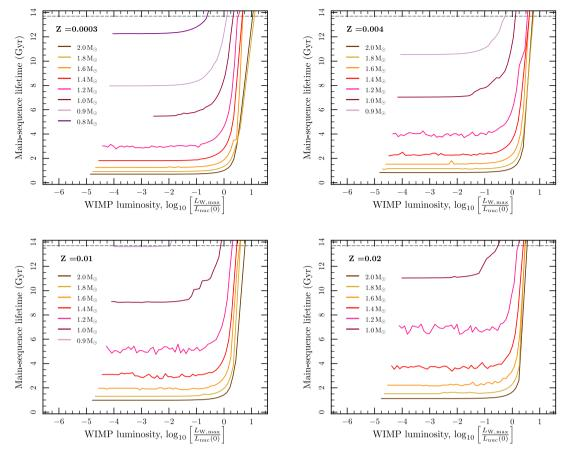
A number of numerical features complicate the interpretation of Figs 6–9. To be able to simulate a grid of  $\sim$ 3500 stars and produce a manageable amount of output data, we chose only to save model data every tenth time-step. This meant the resolution available for choosing the points at which to define  $L_{W,max}$  and  $t_{adjust}$  was not as high as it could have been. The effect upon  $t_{\rm adjust}$  was greater than on  $L_{W,max}$ , as it was compounded by the fact that  $t_{adjust}$  is not as simply found as its definition would have one believe. In cases where the equilibration time-scale is long,  $t_{\text{adjust}}$  can be comparable to or longer than  $au_{\rm eq}$ . When this happens,  $t_{\rm adjust}$  and  $au_{\rm eq}$  begin to lose meaning, as the adjustment alters the capture rate, which feeds back on the adjustment. This only occurs when C(t) and A(t) are of intermediate size, because even though  $\tau_{eq}$  is at its longest when C(t) and A(t) are very small, very little adjustment is necessary in this case so  $t_{\text{adjust}}$  is also very small. The upshot of all this is that a small amount of noise appears in Figs 6, 8 and 9. For the sake of aesthetics, we recomputed individual evolutionary tracks in Figs 4 and 5 with data saved every time-step.

For 1.0 and 1.2  $\rm M_{\odot}$  stars, the reference CNO-process luminosity extracted at t=0 in Fig. 6 was somewhat overestimated, due to the initial relaxation of the stellar models. The CNO process is only just present in 1.0–1.2  $\rm M_{\odot}$  stars, and extremely temperature sensitive, so is very likely to be significantly altered during numerical relaxation. The overestimation is the reason curves for 1.0 and 1.2  $\rm M_{\odot}$  do not tend properly to zero at low WIMP luminosities in the lower panel of Fig. 6.

Despite extensive prior testing, we found that our stopping criterion (ii) was sometimes not quite stringent enough. Occasionally, models were halted which would have just managed to leave the main sequence in less than the age of the Universe. We removed a small number of stars we suspected this of having influenced from the grid. As a result, the exact slopes of the steepest parts of the curves for higher masses in Fig. 7 are somewhat uncertain.

Some noise also exists in the plots of Fig. 7, simply due to the finite temporal resolution of the models. Time-steps typically become longer once a star nears the end of the main sequence, so some temporal 'overshoot' can occur before criterion (i) is triggered. As always, our choice of the internal time-step scaling was a compromise between obtaining the smoothest results and being able to compute a reasonable number of models in a tractable timeframe (proper treatment of WIMP capture makes dark stellar evolution far more time consuming than standard evolution).

For a small window of WIMP densities, we also found that stars underwent seemingly random expansion and recontraction events during their evolution on the hybrid WIMP-hydrogen main sequence. Suggestively, these windows correspond approximately to the areas where we were unable to find solutions using our static code (Fairbairn et al. 2008). The results of the static code suggest that this window can be thought of in the following way: for a particular ambient density of WIMPs, if one tries to obtain a static solution, one may find that two solutions exist for a WIMP-burning star. The first solution corresponds to a star where the central temperature is rather close to that of a normal star of the same mass, such that the WIMPs are spread over a larger volume according to equation (2.25). Because the WIMPs are spread over a larger volume, their annihilation is less centralized and the spatial



**Figure 7.** Main-sequence lifetimes of stars with differing masses, metallicities and WIMP luminosities. Dashed lines indicate the present age of the Universe. Stars with a greater fraction of their energy provided by WIMPs consume hydrogen more slowly, so spend more time on the main sequence. For a given WIMP-to-nuclear burning ratio, the lifetimes of stars with lower masses and metallicities are more affected than their more massive, metal-rich counterparts.

distribution of their energy release into the star is closer to that of normal nuclear burning. The core temperature of the star is therefore not reduced very much and the solution is self-consistent. The second solution occurs when the WIMPs are localized in a small region in the centre of the star because the central temperature is low. The low central temperature is what would be expected if energy were input into a small region at the centre of the star, so this solution is also self-consistent. This situation arises primarily for larger mass stars, partially due to the extreme temperature dependence of the CNO process which dominates nuclear burning in such stars.

The existence of two solutions with the static code suggests that we might expect evolution in this region of parameter space to be unpredictable when looked at with a time-dependent code. For example, stars might exhibit genuine periodic or chaotic variability, or could become numerically unstable. By reducing the internal time-step scaling and employing the reconvergence mode, we established that the apparently random expansions and contractions are numerical artefacts caused by insufficient temporal resolution; given sufficiently small time-steps, the time-dependent code seems to follow a path intermediate to the two solutions appearing in the basic static code. The borderline stability of the stellar structure in this region when treated with a code which assumes hydrostatic equilibrium (as DarkStars does) suggests that such stars might exhibit some true physical variability after all, but due to dynamical effects only capturable with a full hydrodynamic code. If there is interesting variable behaviour in this region then, it probably occurs on a time-scale smaller than can be resolved by DARKSTARS.

The evolution of such stars over an entire lifetime seems largely unaffected by the excursions, so we are confident that the overall results of the grid still accurately reflect the general properties of main-sequence dark stars. However, the excursions do further complicate the task of automatically choosing  $t_{\rm adjust}$ , adding further noise to Figs 6, 8 and 9.

## 4 THE GALACTIC DARK MATTER HALO

In order to simulate the accretion of DM by stars at the Galactic Centre, one should understand its distribution in the Milky Way. In particular, the density and velocity distribution of DM both play a role in determining the capture rate.

#### 4.1 Density

Density profiles of DM haloes have been a topic of computational study for over a decade (Navarro, Frenk & White 1996; Moore et al. 1999; Navarro et al. 2004; Diemand, Kuhlen & Madau 2007). As *N*-body simulations have been run on computers of ever increasing speed, a standard lore for the expected distribution of DM in haloes of all sizes has developed. Two conclusions that seem to be universally accepted are that DM is denser in the centre of halo simulations, and that the logarithmic gradient of the density  $\gamma = \mathrm{d} \ln \rho / \mathrm{d} \ln r$  is more negative in the outer parts of simulated haloes than the inner parts. A popular parametrization is the 'NFW profile', which interpolates smoothly between asymptotic values



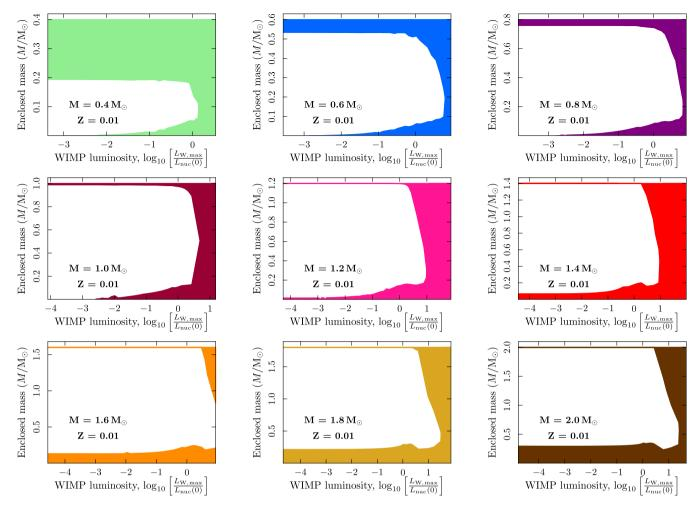


Figure 8. The extent of convection at  $t = t_{\text{adjust}}$  in stars of different masses as the energy from WIMP annihilation in their cores is increased. Shaded areas indicate regions in which the stellar energy transport is convective; elsewhere, transport is radiative. Stars develop and extend their convective cores and envelopes as the WIMP luminosity is increased, eventually becoming fully convective at high values of  $L_{W,max}$ . Less massive stars require a smaller ratio of annihilation to fusion energy to alter their convective properties than heavier stars. Plots in different panels extend over slightly different ranges of the WIMP-to-nuclear burning ratio, according to which models we were able to converge. Not shown is the dependence upon metallicity: at lower metallicities, the onset of convection is deferred to higher WIMP luminosities, with effects greatest in higher mass stars.

of  $\gamma=-1$  in the inner regions of the halo and  $\gamma=-3$  in the outer regions (Navarro et al. 1996). Navarro et al. (2004) have since suggested that a better profile would in fact be one where  $\gamma$  varies smoothly with radius, and does not asymptote to any particular value at large nor small radii; such a profile has been advocated by various authors since the 1960s (see Merritt et al. 2006, for an historical account).

Most simulations only include DM, since considering collisionless particles does not require the complicated hydrodynamics necessary to model baryons. The presence of baryons is expected to change the distribution of DM: since the baryons are able to lose energy end sink into the middle of a galaxy, they create a potential well which subsequently pulls the DM into the central region. This phenomenon of adiabatic contraction was first predicted by Zel'dovich et al. (1980), and formalized by Blumenthal et al. (1986). More recently, it has been realized that the non-circular nature of typical DM orbits reduces this effect, but does not remove it (Gnedin et al. 2004). In order to calculate the expected density profile of DM in a given galaxy, it is therefore necessary to take a DM halo from an *N*-body simulation of an appropriately sized galaxy, then adiabatically contract it using the galaxy's observed baryonic profile. This should

be done taking into account the non-circular nature of the DM orbits (Gnedin et al. 2004; Gustafsson, Fairbairn & Sommer-Larsen 2006).

This prescription gives a more realistic estimate of the expected DM density in the central regions of a real galaxy than the results of a collisionless *N*-body simulation (for a comparison of results obtained using this procedure with pure DM haloes and those from simulations which also include baryons, see Gustafsson et al. 2006). The typical effect of such a contraction is to draw DM deeper into the central part of the galaxy, changing the inner slope of the density profile.

As one approaches the centre of a galaxy like the Milky Way from a large distance, the gravitational potential is first dominated by the diffuse DM halo. Approaching the central bulge, the gravitational potential of the concentrated baryonic mass becomes more important. If the current understanding of the DM distribution in the Milky Way is correct, the changeover occurs at a radius of the same order of magnitude as the solar position. In the centremost regions, the supermassive black hole determines the gravitational dynamics. The density of DM is thought to rise continuously towards the centre of the galaxy, but at radii much less than the solar position, its

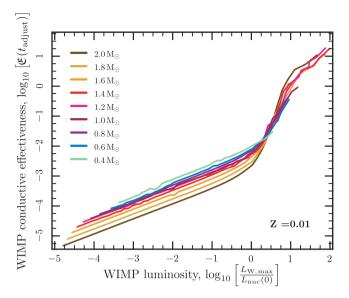


Figure 9. The significance of conductive energy transport by WIMPs, as measured by the dimensionless WIMP conductive effectiveness (equation 2.46). A value of 0 on the y-axis roughly indicates that conductive energy transport by WIMPs is as important as all other energy sources in the star combined. At high WIMP luminosities, the importance of conduction by WIMPs can be comparable to or even greater than that of actual energy sources. Not shown is the fact that  $\mathfrak E$  becomes slightly larger at lower metallicity, with the effect increasing with stellar mass. This strongly suggests that conductive energy transport should be taken into account when simulating massive metal-free stars.

gravitational influence is always dwarfed by that of baryons or the central black hole.

In the central parsec, where the black hole starts to dominate the gravitational potential, the DM profile depends upon a number of factors. One is simply the density of DM at larger radii, which forms an initial condition for the central density profile. If the black hole forms in situ, it may create a miniature adiabatic contraction of the local DM profile, leading to a central spike where the density gradient is steeper than in the rest of the galaxy. Immediately after its formation, the density of DM in such a spike can be extremely high (Gondolo & Silk 1999). The spike is expected to diffuse away over time due to DM self-annihilation, loss of DM as it falls into the black hole and heating of the DM by gravitational interactions with stars.

These different effects can be incorporated into a diffusion equation that gives rise to a final prediction for the density of DM near the central black hole (Bertone & Merritt 2005). In this paper we will consider two DM density profiles, both approximations to the profiles presented by Bertone & Merritt (2005). These approximations correspond to profiles B and C used by Bergström, Fairbairn & Pieri (2006). The 'NFW + spike' profile is a standard NFW  $\gamma=1$  profile with a central spike which has diffused away over time, considerably reducing its density. The 'AC + spike' profile has undergone adiabatic contraction on galactic scales due to the presence of baryons, and also has a central spike which was allowed to diffuse away over time. Both profiles can be parametrized by the expressions

$$\begin{split} \rho_{\chi}(r) &= \rho_{\chi}(100\,\mathrm{pc}) \left(\frac{100\,\mathrm{pc}}{r}\right)^{\gamma_{\mathrm{I}}} & r > r_{\mathrm{out}}, \\ \rho_{\chi}(r) &= \rho_{\chi}(r_{\mathrm{out}}) \left(\frac{r_{\mathrm{out}}}{r}\right)^{\gamma_{\mathrm{Z}}} & r_{\mathrm{out}} > r > r_{\mathrm{in}}, \\ \rho_{\chi}(r) &= \rho_{\chi}(r_{\mathrm{in}}) & r_{\mathrm{in}} > r, \end{split} \tag{4.1}$$

**Table 1.** Parameters for the density profiles defined by equations (4.1), which are approximations to the profiles presented by Bertone & Merritt (2005).

Profile	$\rho_{\chi}(100\mathrm{pc})$	γ1	γ2	$r_{ m out}$	$r_{\rm in}$
NFW + spike AC + spike	$25 \mathrm{GeV} \mathrm{cm}^{-3}$ $360 \mathrm{GeV} \mathrm{cm}^{-3}$			$7 \times 10^4 R_{\rm BH}$ $7 \times 10^4 R_{\rm BH}$	

where parameters are listed in Table 1. Note that following adiabatic contraction, the smoothly varying profile advocated by Navarro et al. (2004) can become almost as steep in the central region as an equivalently contracted NFW profile, depending upon the angular momentum of the DM particles.

#### 4.2 Velocities

Having obtained some estimates of the possible densities of DM at the Galactic Centre, we must also think about its velocity distribution, which has a strong bearing upon the number of particles captured by stars.

Various estimates of the velocity distribution exist in the literature. For direct detection experiments such as CDMS, Xenon and COUPP to be able to easily compare results, the DM halo is typically assumed to be the isothermal RSC, with a radius-independent Keplerian velocity. In this case, the velocity dispersion is set by the Keplerian velocity at the solar position ( $\bar{v} = \sqrt{3/2} \, v_{\odot} = 270 \, \mathrm{km \, s^{-1}}$ ), and acts as the width for a Gaussian distribution of velocities which is identical at every position.

As already mentioned, the highest resolution N-body simulations do not predict an isothermal halo, but rather one where the logarithmic density gradient close to the centre of the galaxy is much less than -2. The Keplerian velocity in such a halo would therefore decrease to zero at the core, which would increase the rate at which DM would be accreted by stars. In a real galaxy however, the DM is a subdominant component at these small Galactic radii, and the presence of stars and the central black hole increases the gravitational potential there.

Our default assumption is that the velocity distribution of DM is isotropic, spherically symmetric, Gaussian and has a dispersion set by the Keplerian velocity in the solar vicinity. None of these assumptions is strictly correct, as we shall discuss shortly. Our simplest attempt to improve the realism of the velocity distribution is to exclude velocities above the local Galactic escape velocity, as WIMPs with such velocities would presumably already have left the Galaxy some time earlier. We therefore truncate the velocity distribution at the local escape velocity (in the rest frame of the Galaxy), which terminates the Maxwell tail of the distribution. Given a generic WIMP velocity distribution  $g_0(u)$ , seen in the rest frame of the galaxy, the equivalent truncated distribution will be

$$g_{\text{gal},0}(u) = \frac{\rho_{\chi}}{m_{\chi}} \frac{g_0(u)\theta(u_{\text{gal}} - u)}{\int_0^{\infty} g_0(u')\theta(u_{\text{gal}} - u') \,du'},$$
(4.2)

where  $u_{\rm gal}$  is the local escape velocity, and the integral ensures the new distribution remains correctly normalized. For a star at rest with respect to the Galactic halo, this then brings the capture rate (equation 2.2) to the form

$$C(t) = 4\pi D^{-1} \int_0^{R_*} r^2 \sum_i \int_0^{\min[u_{\text{gal}}, u_{\text{max}, i}(r, t)]} \frac{g_0(u)}{u} \times w\Omega_{v, i}^-(w) \, du \, dr.$$
(4.3)

The normalization factor D is

$$D = \frac{m_{\chi}}{\rho_{\chi}} \int_0^{u_{\text{gal}}} g_0(u) \, \mathrm{d}u. \tag{4.4}$$

Working from equation (2.12), in the case of an isothermal velocity distribution this becomes

$$D = \frac{4}{\sqrt{\pi}} \left(\frac{3}{2}\right)^{3/2} \int_0^{u_{\text{gal}}} \frac{u^2}{\bar{v}^3} \exp\left(-\frac{3u^2}{2\bar{v}^2}\right) du$$

$$= \operatorname{erf}\left(\frac{u_{\text{gal}}}{\bar{v}} \sqrt{\frac{3}{2}}\right) - \sqrt{\frac{6}{\pi}} \frac{u_{\text{gal}}}{\bar{v}} \exp\left(-\frac{3u_{\text{gal}}^2}{2\bar{v}^2}\right). \tag{4.5}$$

To find the capture rate in the frame of a star moving relative the Galactic rest frame, we need to transform  $g_{\text{gal},0}(u)$  to some equivalent  $g_{\text{gal},*}(u)$  via an appropriate Galilean transform, in analogy with the step from equation (2.12) to equation (2.13), then consider what  $u_{\text{gal}}$  becomes in the frame of the star. The maximum velocity any WIMP from a distribution cut-off at  $u_{\text{gal}}$  can have in the galactic frame is obviously  $u_{\text{gal}}$ . In the frame of the star though, WIMPs coming from e.g. the direction in which the star is moving through the halo can appear with much greater speed than those coming from 'behind' the star. If an incoming WIMP has speed  $u_0$  and velocity in the direction of the unit vector  $e_{\text{W}}$  in the galactic frame, we see that its velocity  $u_{\star}$  in the star's frame is

$$u_{\star} = u_0 e_{W} - v_{\star}$$

$$\Rightarrow u \equiv |u_{\star}| = \sqrt{(u_0 e_{W} - v_{\star})^2}$$

$$\therefore u < \sqrt{(u_{\text{gal}} e_{W} - v_{\star})^2} = (u_{\text{gal}}^2 + v_{\star}^2 + 2u_{\text{gal}} v_{\star} \cos \varphi)^{1/2}.$$

So in the star's frame, we have

$$u_{\rm gal} \longrightarrow u_{\rm gal,\star}(\varphi) = \left(u_{\rm gal}^2 + v_{\star}^2 + 2u_{\rm gal}v_{\star}\cos\varphi\right)^{1/2},$$
 (4.6)

where  $\varphi$  is the angle in the galactic frame between the motions of the WIMP and star, such that  $\varphi=0$  corresponds to a head-on collision. This then poses something of a problem, as in the analogous case of the isothermal distribution,  $\varphi$  had to be implicitly integrated over in the first place to obtain the integrand (equation 2.13) for which this new cut-off velocity is the limit. The solution to this is either to develop some sort of approximate averaging scheme, or to just do the integral over  $\varphi$  explicitly, *after* the integral over u. In this case, the expression for capture of a truncated isothermal distribution of WIMPs by a moving star is

$$C(t) = 8\sqrt{\pi} \left(\frac{3}{2}\right)^{3/2} \frac{\rho_{\chi}}{m_{\chi}} D^{-1} \int_{0}^{R_{\star}} r^{2} \sum_{i} \int_{-1}^{1} \int_{0}^{u_{\text{cut},i}} \frac{u}{\bar{v}^{3}}$$

$$\times w \Omega_{v,i}^{-}(w) \exp\left[-\frac{3}{2\bar{v}^{2}} (u^{2} + v_{\star}^{2} + 2uv_{\star} \cos\varphi)\right] du \, d(\cos\varphi) \, dr, \tag{4.7}$$

where

$$u_{\operatorname{cut},i}(\varphi,r,t) \equiv \min[u_{\operatorname{gal},\star}(\varphi), u_{\max,i}(r,t)]. \tag{4.8}$$

As in the non-truncated case, the velocity integral in equation (4.7) can be performed analytically, yielding the truncated analogues of equations (2.14)–(2.19)

$$C(t) = 4\pi D^{-1} \int_0^{R_{\star}} r^2 \int_{-1}^1 \sum_i \left[ M_i(u_{\text{cut},i}(\varphi, r, t)) - M_i(0) \right] d(\cos \varphi) dr,$$
(4.9)

where

$$\begin{split} M_{i}(u) &= \frac{2\sigma_{i}n_{i}(r,t)\rho_{\chi}\mu_{+,i}^{2}E_{0,i}K^{3/2}}{m_{\chi}^{2}\mu_{i}\sqrt{\pi}} \Big\{ \sqrt{\pi}Kv_{\star}\cos\varphi \Big[ \Psi(H) \\ &\times e^{K^{2}v_{\star}^{2}\cos^{2}\varphi/(K+H)-Kv_{\star}^{2}-Hv(r,t)^{2}}(K+H)^{-3/2} \\ &- \Psi(G)e^{K^{2}v_{\star}^{2}\cos^{2}\varphi/(K+G)-Kv_{\star}^{2}}(K+G)^{-3/2} \Big] \\ &+ e^{-2Kuv_{\star}\cos\varphi-K(u^{2}+v_{\star}^{2})-H(u^{2}+v(r,t)^{2})}(K+H)^{-1} \\ &- e^{-2Kuv_{\star}\cos\varphi-K(u^{2}+v_{\star}^{2})-Gu^{2}}(K+G)^{-1} \Big\}, \end{split}$$
(4.10)

$$\Psi(X) \equiv \operatorname{erf}\left\{\frac{u(K+X) + Kv_{\star}\cos\varphi}{\sqrt{K+X}}\right\}$$
(4.11)

for heavier elements, and

$$M_{H}(u) = \frac{\sigma_{H} n_{H}(r,t) \rho_{\chi} K^{-1/2}}{2m_{\chi} \sqrt{\pi}} \left\{ 2 \left[ \frac{\mu_{-,i}^{2}}{\mu_{i}} - K v(r,t)^{2} \right] + K \frac{\mu_{-,i}^{2}}{\mu_{i}} (u^{2} - u v_{\star} \cos \varphi + v_{\star}^{2} \cos^{2} \varphi) \right] \times e^{-2Ku v_{\star} \cos \varphi - K(u^{2} + v_{\star}^{2})} + v_{\star} \cos \varphi \sqrt{\pi K} \times \left[ 3 \frac{\mu_{-,i}^{2}}{\mu_{i}} - 2K v(r,t)^{2} + 2K v_{\star}^{2} \cos^{2} \varphi \frac{\mu_{-,i}^{2}}{\mu_{i}} \right] \times \text{erf}[\sqrt{K} (u + v_{\star} \cos \varphi)] e^{-v_{\star}^{2} K \sin^{2} \varphi}$$

$$(4.12)$$

for hydrogen. This gives the machinery necessary to calculate the capture rate for a truncated isothermal (Gaussian) velocity distribution.

The fact that we *do not* expect the velocity distribution to be Gaussian in reality is related to the fact that one only expects a Gaussian distribution in the limit of an extensive distribution of particles, such as an ideal gas. For particles coupled to a long-range potential such as gravity, this is not the case. It has been suggested in the literature that the Tsallis distribution, one designed specifically to model the departure from extensivity, is a better fit to the data than a Gaussian (Hansen et al. 2006).

Furthermore, there are good reasons to believe that the radial distribution of DM will have a different width to the tangential distribution, since the orbits of DM particles are far from circular. For a star on a non-circular orbit around the centre of the Galaxy, this could have important consequences.

Finally, it is interesting to test the truth of the assumption that the velocity dispersion is fully determined by the Keplerian velocity at the solar position. The relationship between the Keplerian velocity, the velocity distribution and its anisotropy depends upon the shape of the potential well of the galaxy; the anisotropy in the velocity distribution can be obtained from the Jeans equations (Fairbairn & Schwetz 2008).

In order to quantify the departures from the isothermal halo model, we have examined data from the Via Lactea simulation (Diemand et al. 2007). This N-body simulation contains more than  $2\times 10^8$  DM particles, and is one of the largest simulations of a Milky Way sized DM halo to date. As suspected, the results do indeed show that all four of the simplifying assumptions involved in the isothermal halo model (isotropy, spherical symmetry, Gaussianity and a dispersion proportional to the Keplerian velocity at the solar position) are essentially incorrect. To obtain a new velocity distribution from the data, we looked at the velocities of particles at

different radii. We attempted to fit the distributions with the Tsallis profile of Hansen et al. (2006), but found that although this does provide a better fit than a Gaussian, the following one-dimensional distribution is an even better fit:

$$h_{1D}(u_i) = \exp\left\{-\left[\frac{1}{2}\left(\frac{u_i}{\sigma_i}\right)^2\right]^{\alpha_i}\right\},\tag{4.13}$$

where  $i \in \{r, \theta, \phi\}$  and  $u_i$  is the velocity in the *i*th direction in Galactic coordinates. No normalization pre-factor has been included here. The parameter  $\alpha$  measures the departure from Gaussianity and is distinctly different for the one-dimensional velocity distributions in the radial and angular directions. The values of  $\alpha$  for the radial distribution ( $\alpha_r$ ) and a composite tangential distribution ( $\alpha_T$ , where  $u_T^2 \equiv u_\theta^2 + u_\phi^2$ ) can be found as a function of radius in Fairbairn & Schwetz (2008). The ratio of the velocity dispersion to the local Keplerian velocity ( $v_{\text{Kep}}$ , or more precisely, the square root of the potential since the halo is not completely spherically symmetric) is also a function of radius and can be found in Fairbairn & Schwetz (2008).

These distributions become less Gaussian as one approaches the Galactic Centre, with  $\alpha \ll 1$  in the region we are most interested in. One should be careful not to take this result overly seriously though; not because the physics of the simulation is in doubt (above the  $\sim 0.1$  kpc resolution scale), but rather because the simulation only includes DM. The velocity dispersion at the centre of an NFW profile goes to zero, whereas in a real galaxy, the presence of baryons and the central black hole would be expected to change the velocity distribution quite significantly. We do not make any strong claims as to the fitness of this non-Gaussian velocity distribution for modelling the very centre of the Galaxy; we employ it more with the goal of determining what degree of uncertainty exists in our capture results due to the velocity distribution.

In order to reasonably calculate the effect of the non-Gaussian distributions upon capture rates, we require a composite distribution of total velocity magnitudes in three dimensions. Since the fitted values of  $\alpha$  and  $\sigma/v_{\rm Kep}$  become almost isotropic at low Galactic radii, for this purpose we can set them to the same values in the radial and angular directions. We choose these values as the means of the fitted values in each spatial direction, for the smallest Galactic radius at which we fit the velocity distribution (1 kpc). This gives  $\alpha=0.35$  and  $\sigma/v_{\rm Kep}=0.05$ . At the Galactic Centre,  $v_{\rm Kep}$  is dominated by the black hole, so

$$\sigma = 56.8 \,\mathrm{km} \,\mathrm{s}^{-1} \times \left(\frac{0.01 \,\mathrm{pc}}{r}\right)^{1/2}.\tag{4.14}$$

To obtain a three-dimensional distribution purely as a function of the velocity magnitude

$$u \equiv \sqrt{u_r^2 + u_\theta^2 + u_\phi^2},\tag{4.15}$$

we take the product of the three one-dimensional distributions, convert to local spherical polar coordinates and integrate over the angular directions. This gives

$$h_{3D}(u_r, u_\theta, u_\phi) = 4\pi u^2 \exp\left[-\frac{1}{(2\sigma^2)^\alpha} \left(u_r^{2\alpha} + u_\theta^{2\alpha} + u_\phi^{2\alpha}\right)\right].$$
(4.16)

When  $\alpha=1$ , this clearly produces a Gaussian distribution of velocity magnitudes. For  $\alpha\neq 1$ , we can express  $u_r^2$ ,  $u_\theta^2$  and  $u_\phi^2$  in terms of one another and  $u^2$ , then expand to second order in a binomial series to produce

$$\left(u^{2}-u_{i}^{2}-u_{j}^{2}\right)^{\alpha}=u^{2\alpha}-\alpha u^{2(\alpha-1)}\left(u_{i}^{2}+u_{j}^{2}\right),\tag{4.17}$$

where i and j are different members of the set  $\{r, \theta, \phi\}$ . This gives

$$u_r^{2\alpha} + u_\theta^{2\alpha} + u_\phi^{2\alpha} = (3 - 2\alpha)u^{2\alpha}.$$
 (4.18)

Normalizing over  $u \in [0, \infty)$  gives the final three-dimensional '*N*-body' velocity distribution

$$h_{3D}(u) = \frac{3(3 - 2\alpha)^{3/2\alpha}}{2^{3/2}\Gamma[1 + 3/(2\alpha)]} \frac{\rho_{\chi}}{m_{\chi}} \frac{u^{2}}{\sigma^{3}} \times \exp\left\{-(3 - 2\alpha)\left[\frac{1}{2}\left(\frac{u}{\sigma}\right)^{2}\right]^{\alpha}\right\}.$$
(4.19)

Whilst this expression breaks down at third order in the binomial expansion, we expect it to be a reasonable approximation given the level of uncertainty in choosing realistic values of  $\alpha$  and  $\sigma/v_{\rm Kep}$ . We now have a three-dimensional velocity distribution as a function of the local Keplerian velocity, which can be inserted into equation (2.2) to obtain the capture rate. Putting equation (4.19) into equation (4.3) instead, one obtains the capture rate from an equivalent truncated distribution, which is also a function of the local escape velocity.

## 5 THE GALACTIC POTENTIAL

To calculate DM capture rates, it is extremely important to know the stellar velocity  $v_{\star}$  through the DM halo. In order to correctly truncate the velocity distribution of the DM, one also needs to know the local Galactic escape velocity  $u_{\rm max}$ .

The orbital velocities are rather simply obtained. Within a few tenths of a parsec, the Galactic potential is dominated by the central black hole. All the elliptical orbits we will consider lie within one fiftieth of a parsec, so they can be treated as exactly Keplerian about a point mass black hole.

Calculating the escape velocities is more arduous, as we need to integrate the potential experienced by a test particle exiting the Galaxy. It is important to consider not only DM but also the presence of baryons, which dominate the potential from around 0.5 pc to several kpc. To model the baryon density of the Milky Way we use the same prescription as Gustafsson et al. (2006), assuming a central bulge of stars with density  $\rho \propto r^{-\gamma} \ \mathrm{e}^{-r/\lambda}$ . We assume a thin disc of matter with surface density

$$\sigma_{\rm disc}(r) = \frac{cM_{\rm disc\infty}}{2\pi \left(r^2 + c^2\right)^{3/2}}.$$
(4.20)

We choose the free parameters to match observations of the Milky Way:  $\gamma = 1.85$ ,  $\lambda = 1\,\mathrm{kpc}$ ,  $c = 5\,\mathrm{kpc}$  and the total disc and bulge masses  $M_\mathrm{disco} = 5M_\mathrm{bulge} = 6.5 \times 10^{10}\,\mathrm{M}_\odot$  (Kent, Dame & Fazio 1991; Zhao 1996; Dehnen & Binney 1998; Klypin, Zhao & Somerville 2002). We assume that the extent of the disc is 15 kpc. We use an NFW profile with a scale radius of 20 kpc for the DM, normalized to  $0.3\,\mathrm{GeV}\,\mathrm{cm}^{-3}$  at the location of the solar system, and find the local escape velocity by integrating the energy loss along a radial path exiting the Galaxy.

# 6 IMPACTS ON STARS AT THE GALACTIC CENTRE

Armed with detailed estimates of the stellar orbits, local escape velocity, density of DM and its velocity distribution at the Galactic Centre, we can now realistically evaluate the potential impact of WIMPs upon stellar evolution there. We ran two further grids of

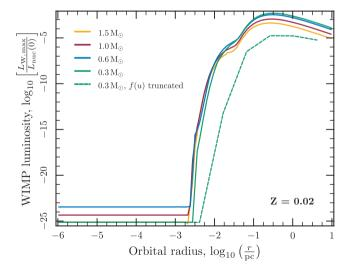
evolutionary models, both at Z=0.02 and over  $0.3\,\mathrm{M}_{\odot} \leq M_{\star} \leq 1.5\,\mathrm{M}_{\odot}$ . We computed models in both grids using the NFW + spike and AC + spike profiles from Section 4.

#### 6.1 Circular orbits

The first grid covered single stars on circular orbits, with orbital radii extending from 10 to  $10^{-6}$  pc. For this grid we used the standard, non-truncated version of the isothermal velocity distribution (equation 2.13). Results for models computed with the AC + spike density profile are shown in Fig. 10. As orbits are made smaller, capture rates rise because stars encounter higher densities of DM. This effect is balanced by a reduction in capture caused by stars' increasing circular velocities as they orbit closer to the black hole. The capture rate and resultant WIMP luminosity peaks at an orbital radius of  $\sim$ 0.3 pc. Inwards of this the velocity effect dominates and capture is highly suppressed. The constant WIMP luminosities at very small radii in Fig. 10 are entirely due to the initial populations of WIMPs that the models were started with.

We evolved some supplementary models (dashed curve in Fig. 10) with the truncated isothermal distribution (equation 4.2 applied to equation 2.12), to see if capture might be boosted to interesting levels by removing unphysical WIMP velocities. On the contrary, the truncation of the isothermal WIMP velocity distribution caused a strong reduction in capture rates. Stars moving as quickly as those on circular orbits near a black hole must capture predominantly from the Maxwell tail of the isothermal distribution, so truncation denies them many of their best capture candidates. The opposite is true of a star in the RSC, which captures from the centre of the distribution and benefits (slightly) in capture rate if the distribution is truncated and renormalized.

If it follows a circular orbit in an isothermal WIMP halo, even the lowest mass single star, placed at the optimal radius in the most



**Figure 10.** WIMP luminosities achieved by stars orbiting circularly about the central black hole. The DM velocity distribution is isothermal with dispersion  $\bar{v}=270\,\mathrm{km\,s^{-1}}$ , and the density profile follows the adiabatically contracted profile (AC + spike). The impact of instead using a velocity distribution truncated at the local Galactic escape velocity is shown with a dashed curve. Capture is maximized at a radius of approximately 0.3 pc, but no circular orbit produces capture rates high enough to translate into a WIMP luminosity which can produce any significant changes in stellar evolution. WIMP luminosities produced with the alternative density profile (NFW + spike) are even lower, so are not shown.

optimistic density profile, cannot accrete enough WIMPs to bring annihilation luminosity to within two orders of magnitude of its nuclear luminosity. We do not show WIMP luminosities resulting from the NFW + spike density profile, as they are even less interesting due to the profile's lower central density.

# 6.2 Elliptical orbits

The primary assumptions of the previous grid were that stars always follow circular orbits, and that the halo is isothermal. We know these to be untrue in reality, so in the second grid we considered the effects of elliptical orbits and a non-Gaussian velocity distribution.

This grid consisted of single stars on orbits with various ellipticities, within three classes: orbits with periods P=10 yr, orbits with P=50 yr and orbits where the maximum star-black hole separation was 0.01 pc. The galactocentric distances at periapsis and apoapsis ( $r_{\min}$  and  $r_{\max}$ , respectively) of each of the orbits we considered for this grid are given in Table 2. The maximum eccentricity in each class was chosen so as to ensure that stars did not come within five Scwharzschild radii of the centre of the black hole, ensuring that relativistic corrections to the orbit were not critical.

The early evolution of one of the stars from the grid is shown in the left-hand panel of Fig. 11. The initial flat sections of curves are where the star was held at a constant galactocentric radius for the first three time-steps to allow the model to properly relax. Capture and annihilation occur in punctuated stages, clearly correlated with the orbital period. Strikingly, the times of greatest capture are in fact when the star is *farthest* from the centre of the Galaxy, at apoapsis. This is because it has had a chance to slow down relative to the DM halo, and achieve a significant capture rate for a time before plummeting back down towards the black hole. By the time it reaches periapsis, the star is moving so quickly that capture is essentially zero, regardless of how high the DM density is.

Because following the dark evolution of a star on such an orbit is extremely time consuming, we evolved the models in this grid for just five full orbits each, then calculated the average capture rates achieved over this time. We explicitly assume that given identical initial mean capture rates, the long-term evolution of a star on a short-period elliptical orbit would be the same as the evolution of

**Table 2.** Orbits considered in Section 6.2, along which we evolved stars in Figs 11–13.

Orbit class	e	$r_{\min}$ (pc)	$r_{\text{max}}$ (pc)	
$P = 50 \mathrm{yr}$	0	$9.49 \times 10^{-3}$	$9.49 \times 10^{-3}$	
•	0.5	$4.74 \times 10^{-3}$	$1.42 \times 10^{-2}$	
	0.9	$9.49 \times 10^{-4}$	$1.80 \times 10^{-2}$	
	0.99	$9.49 \times 10^{-5}$	$1.89 \times 10^{-2}$	
	0.999	$9.49 \times 10^{-6}$	$1.90 \times 10^{-2}$	
	0.9998	$1.90 \times 10^{-6}$	$1.90 \times 10^{-2}$	
$P = 10 \mathrm{yr}$	0	$3.24 \times 10^{-3}$	$3.24 \times 10^{-3}$	
•	0.5	$1.62 \times 10^{-3}$	$4.87 \times 10^{-3}$	
	0.9	$3.25 \times 10^{-4}$	$6.17 \times 10^{-3}$	
	0.99	$3.25 \times 10^{-5}$	$6.46 \times 10^{-3}$	
	0.999	$3.25 \times 10^{-6}$	$6.49 \times 10^{-3}$	
	0.9995	$1.62 \times 10^{-6}$	$6.49 \times 10^{-3}$	
$r_{\text{max}} = 0.01 \text{pc}$	0	$1.00 \times 10^{-2}$	$1.00 \times 10^{-2}$	
•	0.5	$3.33 \times 10^{-3}$	$1.00 \times 10^{-2}$	
	0.9	$5.26 \times 10^{-4}$	$1.00 \times 10^{-2}$	
	0.99	$5.03 \times 10^{-5}$	$1.00 \times 10^{-2}$	
	0.99967	$1.65\times10^{-6}$	$1.00 \times 10^{-2}$	

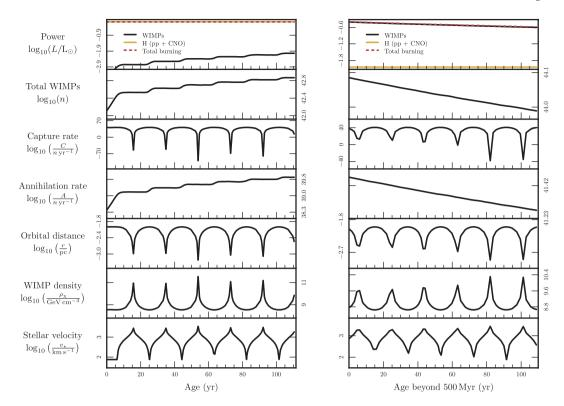


Figure 11. Evolution of a  $1 \, \mathrm{M_\odot}$ , Z = 0.02 star on a highly elliptical orbit close to the central back hole, followed for 5 orbits in the beginning of its lifetime (left-hand panel) and at an age of half a billion years (right-hand panel). The orbit is that listed in the final line of Table 2. DM velocities follow an isothermal distribution with  $\bar{v} = 270 \, \mathrm{km \, s^{-1}}$ , truncated at the local escape velocity, and densities follow the AC + spike profile. WIMP capture occurs exclusively around apoapsis despite this being the point at which the ambient WIMP density is lowest, thanks to the stars very low orbital velocity. Early in the evolution, before capture and annihilation have equilibrated and the WIMP population has stabilized, the total population, annihilation rate and resultant WIMP luminosity undergo punctuated increases each time the star goes through a period of capture. In the evolved star on the right-hand side, the equilibrium population of WIMPs provides a buffer against the transient nature of capture, and the evolution is essentially smooth. Because explicitly following the evolution on an elliptical orbit is highly time consuming, between these two plots the star was allowed to evolve on an artificial circular orbit with the same initial mean capture rate as exhibited in the left-hand panel. Because of the finite temporal resolution, some of the peaks at periapsis are not properly resolved; because capture here is effectively zero, this has no effect upon the evolution.

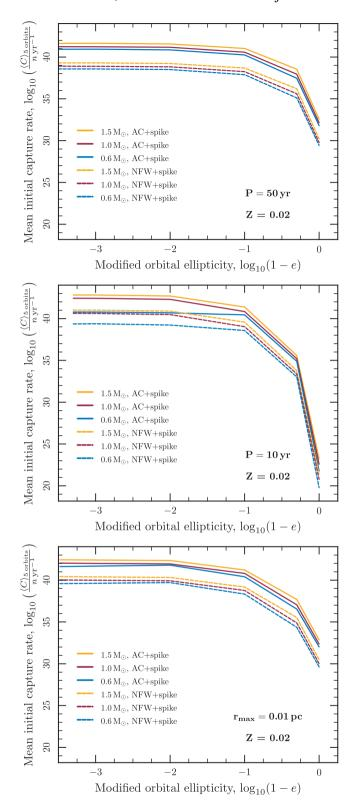
one which evolves on a circular orbit. That is, we assert that because of the one-to-one mapping between capture rate, WIMP luminosity and evolutionary effects discussed in Section 3, the evolution of stars on elliptical orbits in the Galactic Centre can be predicted by assigning them an equivalent RSC star from the grid of models we presented earlier. Recall now our assumption in Section 2.2 that WIMPs instantaneously thermalize with the stellar material. This is almost certainly not a good approximation on the time-scale of just five orbits. We therefore probably overestimate annihilation rates and how closely they track capture during such stars' early years, since annihilation takes longer to catch up with capture when instantaneous thermalization is not assumed. As our primary goal is to predict the long-term evolution on the basis of the initial capture rate, we do not expect this approximation to have a large impact here. We plan to directly test all these assumptions in later papers, using single simulations with very long runtimes and explicitly simulating the thermalization process.

Under these assumptions, we evolved the star of Fig. 11 for a further half a billion years with a constant equivalent RSC density of  $3 \times 10^9 \, \text{GeV} \, \text{cm}^{-3}$ , to let it fully adjust to the effects of its captured WIMPs. We then put it back on the same elliptical orbit, where it was allowed to evolve for a further five orbits (right-hand panel of Fig. 11). As an evolved dark star, it continues to capture in the same punctuated manner as during its early years. Now that the star has built up an equilibrium population of WIMPs though,

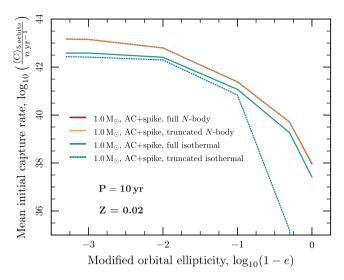
its total population and annihilation rate are essentially immune to the transient nature of capture. The small decrease in the total population and annihilation rate over the 100 yr shown here is just due to a slight mismatch between the chosen equivalent RSC density and the actual mean capture rate on the elliptical orbit.

In an attempt to prevent very rapid changes in the capture rate, we limited time-steps to those which would prevent the ratio  $\rho_\chi/v_\star$  shifting by more than 30 per cent in a single step. Because the evolution code has trouble with convergence when time-steps are reduced too far, we also had to impose a *lower* limit to time-steps of 0.5–1.7 yr in order to prevent the above criterion breaking convergence as stars passed through periapsis. Luckily, periapsis turns out to be the least important part of the orbit for the calculation of the mean capture rate and the actual evolution, so the only consequence of this is aesthetic: some of the peaks and troughs in Fig. 11 are not fully resolved.

Fig. 12 shows the mean capture rates achieved by all stars in this grid of models, assuming a truncated isothermal velocity distribution. Thanks to the additional capture window opened at apoapsis, stars following elliptical orbits have their capture rates boosted by up to 20 orders of magnitude beyond what they would have achieved on the equivalent circular orbit. The more elliptical the orbit, the slower the star is moving at apoapsis, so the more DM it is able to capture. Whilst stars in the two orbital classes with constant periods reach apoapsis further from the black hole with increasing orbital



**Figure 12.** Mean capture rates achieved by stars on elliptical orbits with periods of 50 yr (top) and 10 yr (middle), as well as orbits where the starblack hole separation is 0.01 pc at apoapsis (bottom). DM velocities follow an isothermal distribution with dispersion  $\bar{v} = 270 \, \mathrm{km \, s^{-1}}$ , truncated at the local Galactic escape velocity. Capture rates are boosted by up to 20 orders of magnitude when stars follow elliptical rather than circular orbits.



**Figure 13.** Mean capture rates achieved by a 1  ${\rm M}_{\odot}$  star on elliptical orbits through DM haloes with different velocity distributions. All haloes follow the AC + spike density profile. The *N*-body velocity distribution results in globally higher capture rates than the standard isothermal distribution. Truncating the velocity distribution at the local Galactic escape velocity decreases capture rates from the isothermal distribution, but has no impact upon capture from the *N*-body distribution.

ellipticity, the reduction in capture rate caused by the resulting decrease in DM density at apoapsis is completely outweighed by the increase in capture brought on by the reduced star–WIMP relative velocities. The ellipticity boost is most marked for shorter orbital periods, as stars on shorter period orbits have the most to lose by following circular orbits (due to their very high circular velocities), yet the most to gain by following elliptical orbits (because they sample regions of higher DM density).

Referring to Fig. 2, the stars of Fig. 12 evolved in the AC + spike density profile can all break even between WIMP and nuclear luminosity if their orbits have a period of 10 yr and  $e \gtrsim 0.99$ . A  $0.6\,\mathrm{M}_\odot$  star can achieve this goal even on a 50-yr orbit, with ellipticity as low as e=0.9, whilst a  $1\,\mathrm{M}_\odot$  star can do the same for  $e\gtrsim 0.99$ . With the NFW + spike density profile and a truncated isothermal halo, stars will generally never achieve the same level of energy output from WIMP annihilation as nuclear burning (at least not if  $m_\chi \geq 100\,\mathrm{GeV}$ ; cf. Fig. 3).

In Fig. 13, we show the impacts upon capture of going beyond the isothermal halo approximation. Here we illustrate the capture rates achieved by a  $1\,\mathrm{M}_\odot$  star on 10-yr orbits through both truncated and non-truncated versions of the N-body velocity distribution, and compare with the corresponding capture rates from isothermal distributions. Regardless of the orbital ellipticity, capture is at least a factor of 3 (i.e. half an order of magnitude) higher from the standard version of the N-body distribution than from the standard isothermal distribution. This difference blows significantly when the distributions are truncated at the local escape velocities and renormalized; whereas the truncation reduces capture from the isothermal distribution (particularly at low ellipticities), it leaves capture from the N-body halo entirely unaffected.

The truncated *N*-body distribution boosts capture rates at high ellipticities by a factor of 3–5 over the truncated isothermal distribution, significantly increasing the range of orbits over which we might expect to see dark stars. In Fig. 14 we estimate the long-term behaviour of stars on the 10-yr orbits by combining the capture

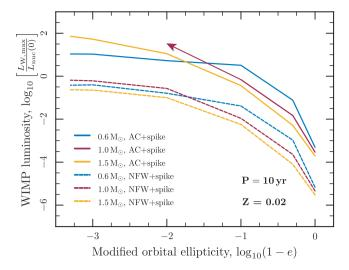


Figure 14. WIMP luminosities achieved by stars on orbits with 10 yr periods around the Galactic Centre. Annihilation can provide up to 100 times the power of nuclear fusion in stars on realistic orbits. If the Galactic halo has undergone adiabatic contraction (AC + spike), annihilation rivals nuclear fusion in stars on any orbit with an eccentricity greater than about e = 0.9, for all masses less than or equal to  $1.5 \,\mathrm{M}_{\odot}$ . If not (NFW + spike), stars of a solar mass or less break even between fusion and annihilation energy on orbits with  $e \gtrsim 0.99$ . These curves have been obtained by applying the boosts seen in Fig. 13 to the capture rates of Fig. 12, and then interpolating within the results shown in Fig. 2 to obtain the resulting WIMP-to-nuclear burning ratios. The arrow indicates that the  $1 \,\mathrm{M}_{\odot}$ , AC + spike curve is expected to continue in this direction, but there is no reliable way to convert capture rates to WIMP luminosities in this region because the capture rates and implied WIMP luminosities are beyond the range of convergence of the benchmark models in Section 3. In the case of the least interesting orbits (circular orbits in an NFW + spike density profile), capture rates and WIMP luminosities are in fact below the limits of the grid in Section 3, so WIMP luminosities are extrapolations based on the assumption that the scaling with ambient WIMP density is the same at e = 0 as at e = 0.5.

rates seen in Fig. 12, the boosts seen in Fig. 13 and the results from our benchmark simulations in Section 3. Here we have made the approximation that boosts do not depend upon the stellar mass or halo density profile; that is, we adjusted the capture rates of all stars by the difference between the truncated N-body and truncated isothermal curves in Fig. 13, depending only upon the orbits which stars followed. We then interpolated within the data of Fig. 2 to obtain WIMP luminosities from the adjusted capture rates, which included interpolating further amongst the curves of Fig. 2 to obtain data for  $1.5 \, \mathrm{M}_{\odot}$  stars.

Fig. 14 shows that the effects of WIMPs can be drastic, with the energy produced by WIMP annihilation outstripping that of nuclear fusion by up to a factor of 100. Indeed, some of the adjusted capture rates imply a WIMP luminosity even greater than that of any star we were able to reliably evolve in the grid of benchmark models (indicated by an arrow pointing in the direction one would expect the curve to continue in). We now see from Fig. 14 that even the NFW + spike density profile can actually produce stars where annihilation comes close to breaking even with nuclear burning ( $P \approx 10 \text{ yr}$ ,  $e \gtrsim 0.99 \text{ and } M_{\star} \lesssim 1 \text{ M}_{\odot}$ ). With the AC + spike profile, the same is true of stars with masses of up to 1.5 M $_{\odot}$ , following orbits with eccentricities  $e \gtrsim 0.9$ . If one were to perform the same conversion on capture rates achieved by stars on other orbits, postulating similar boosts as seen on 10-yr orbits and assuming an AC + spike density

profile, stars of  $M_{\star}\lesssim 1\,{\rm M}_{\odot}$  would also break even for  $e\gtrsim 0.9$  with orbital periods of up to 50 yr.

Finally, we point out that the magnitude of these results depends upon the chosen WIMP mass (Fig. 3). As such, one expects the final WIMP luminosities shown in Fig. 14 to be even further boosted for WIMPs lighter than 100 GeV, but suppressed for higher masses. The dependence of the capture rate and final WIMP-to-nuclear burning ratio upon the WIMP mass becomes weaker for smaller velocity dispersions, at least in an isothermal halo. Whilst we have not explicitly investigated how this picture changes in a halo with a non-Gaussian velocity distribution, we would expect similar behaviour. With velocity dispersions given by equation (4.14), we therefore expect WIMP luminosities in the *N*-body distribution to have some dependence upon the WIMP mass, though not so pronounced as seen in Fig. 3. This dependence should theoretically allow one to place limits upon the WIMP mass in the event of either a positive or null detection of dark stars at the Galactic Centre.

#### 6.3 Binaries and higher multiplicity stellar systems

Although we have not calculated the WIMP luminosities achievable by systems consisting of more than one star, our results with single stars make it easy to comment on this scenario. If a binary system's internal orbital plane was partially aligned with its gross orbit about the Galactic Centre, the motions of its component stars would at various stages counteract the motion of the system about the central black hole. At certain times the component stars would have far smaller velocities relative to the WIMP halo than if they were orbiting as single stars on a similar orbit, resulting in increased capture rates. The systems most effective at achieving this boost would be those with the highest orbital speeds, as these would produce the greatest reduction in the relative velocity between stars and WIMPs. This effect would therefore be strongest in short-period, low-separation, higher mass binary systems. Since the effects of WIMP annihilation are most marked in low-mass stars though, the optimal configuration would be a close binary with a maximal mass difference. A system consisting of  $\sim 1$  and  $4 \,\mathrm{M}_{\odot}$  partners orbiting with a period of 5 h would have an orbital velocity of  $\sim$ 700 km s<sup>-1</sup>, enough to have a profound impact upon capture rates shown in Fig. 11, for example. In favourable cases, binary systems could mimic the effects of highly eccentric orbits upon capture rates, allowing stars on almost circular orbits to achieve significant capture rates, and further boosting capture rates from elliptical orbits. Similar effects could be expected in systems consisting of three or more stars, though their stability on orbits close to the Galactic Centre might be doubtful; indeed, even binaries might not survive for long near the central black hole (Perets 2009).

#### 6.4 Observational constraints and prospects

Single stars on circular orbits capturing DM from an isothermal halo cannot achieve WIMP luminosities any greater than 1 per cent of their nuclear luminosities. Even if the WIMP velocities were not isothermal, but instead followed the *N*-body distribution, Fig. 13 indicates that capture would not be boosted by more than an additional factor of 5. From the results of Section 3, we know that  $\log_{10} \left[ L_{\rm W,max} / L_{\rm nuc}(0) \right] \lesssim -1$  would not result in any significant change to a star's structure or evolution. Whilst this level of WIMP luminosity would create small convective cores in some stars, potentially interesting for asteroseismology of Galactic Centre populations some time in the distant future, we find it very unlikely

that main-sequence dark stars would exist outside binaries on any circular orbits in the Milky Way. Stars following elliptical orbits are not only far more likely to be dark stars, but are also considerably more common at the Galactic Centre.

The central 30 pc of the Milky Way not only contains a  $3-4 \times 10^6 \, \mathrm{M_{\odot}}$  black hole, but also two of the densest star clusters in the Galaxy, including the Arches cluster. In the late 1980s, an unusual star with broad H I and He I emission lines was detected less than 0.5 pc from the central compact radio source, SgrA\*, which is thought to be associated with the central black hole (Forrest, Pipher & Stein 1986; Allen, Hyland & Hillier 1990). Because the centre of the Galaxy is shrouded with dust, observations can only take place in the infrared, so the normal spectral information used to identify stars is not available. Over the next few years, an increasing number of such stars were discovered, appearing to be helium-rich blue supergiants and Wolf-Rayet stars, with masses of up to 100 M<sub>☉</sub> (Krabbe et al. 1991, 1995). The presence of such young stars close to the Galactic Centre was difficult to understand, as it was unclear how a gas cloud could condense to form a star in a region so close to the central black hole due to the extreme tidal forces there. This problem came to be known as the 'Paradox of Youth' (Sanders 1992; Morris 1993). Recent work has increased the number of known OB stars in the central parsec of the Galaxy to close to 100, excluding the central square arcsecond (Paumard et al. 2006). These young stars appear to form two counter rotating discs, suggesting that they are possibly associated with different star formation events in dense accreting matter (Genzel et al. 2003; Levin & Beloborodov 2003; Paumard et al. 2006).

The very fact that we know the mass of the central black hole itself is due to the discovery and subsequent tracking of stars even closer than the young He I stars: a cluster of stars was discovered in the 1990s within the central square arcsecond, and dubbed the 'SgrA\* stellar cluster' (Genzel et al. 1997). The stars in this cluster (referred to as S stars, E stars or SO stars apparently depending upon the native language of the lead researcher) move extremely close to the central black hole. The star which has been observed moving closest to the central black hole is called S14, E2 or SO-16, and was seen within 45 au, or only 600 Schwarszchild radii, of the black hole (Ghez et al. 2005). The kinematics of the SgrA\* cluster is such that stars are on randomly oriented, highly elliptical orbits, rather than circular ones confined to a single disc.

Near-infrared observations of the S stars made with the Keck telescope and VLT revealed that their atmospheres did not contain CO (Genzel et al. 1997), setting a lower bound on their surface temperatures. Further work led to the conclusion that the S stars are in fact simply  $10{\text -}15\,{\rm M}_{\odot}$  main-sequence stars (Ghez et al. 2005; Martins et al. 2008). The short main-sequence lifetimes of such high-mass stars ( ${\sim}10^7\,{\rm yr}$ ) presents a further Paradox of Youth at the Galactic Centre, not explainable by star formation in an accretion disc due to the random orientation of the S star orbits.

Many have tried to explain the presence of the S stars. One idea is that they formed far from the Galactic Centre (perhaps in the Arches cluster) and subsequently migrated inwards (Gerhard 2001). Another is that they formed in situ during an earlier era when the density was much larger than it is today (Levin & Beloborodov 2003). They could also be old stars which look young because they have collided with other stars (Genzel et al. 2003), a scenario reminiscent of the blue straggler phenomenon in globular clusters. A rather convincing explanation is that they were originally members of binaries belonging to one of the outer discs, which were perturbed either by interactions between the discs (Löckman, Baumgardt & Kroupa 2008) or by interactions with other massive objects

(Perets, Hopman & Alexander 2007). The three-body interaction then caused one star from each binary to become tightly bound to the black hole, and the other to be ejected as a hypervelocity star.

What implications might dark stars have for this picture? We have already seen that stars burning DM have significantly increased main-sequence lifetimes. One might then imagine a scenario whereby stars are created elsewhere and migrate to the Galactic Centre, where the presence of DM extends their lifetimes. This might provide an alternative explanation for either the S stars or the outer stellar discs of OB-type stars. However, such an explanation is incomplete. The problem with models where stars are created elsewhere and migrate to the centre of the Galaxy is that the inspiralling time-scale is typically very large compared to their main-sequence lifetime. One would therefore expect that stars should have left the main sequence by the time they arrive at the central region. Furthermore, we have shown that more massive stars require higher DM densities than low-mass ones to experience any structural changes; it is highly unlikely that a star as massive as  $10 \,\mathrm{M}_{\odot}$  could capture enough WIMPs to significantly alter its main-sequence evolution on any realistic orbit near the Galactic Centre. One possibility is that such a star could reach the end of its main-sequence lifetime during the migration, arrive at the Galactic Centre and then begin capturing large numbers of WIMPs. If burning WIMPs during its post-main-sequence evolution made such a star begin to resemble an OB or Wolf-Rayet star, or revert to looking outwardly like a mainsequence star, this could provide an additional explanation for the dense stellar discs or the S stars, respectively. We will consider the prospect of post-main-sequence dark stars in a later paper.

Whilst such an explanation for the Paradox of Youth must be considered improbable, it is interesting to remember that the S stars are indeed on more elliptical orbits than other stars at the Galactic Centre, which would be consistent with them having accreted far more DM than others (Zhu et al. 2008).

More promising is the possibility that future observations of the Galactic Centre will reveal fainter, lower mass stars (although there is some suggestion that the initial mass function within the central parsec could be top heavy; Maness et al. 2007). If the binary disruption scenario is indeed the source of the S stars, one would expect that the bursts of star formation which created them in the outer discs would also have produced lower mass stars. Some such stars would form in binaries, and could conceivably follow the same path to the Galactic Centre as the S stars. This would produce a population of low-mass stars in the central square arcsecond with randomly oriented, highly elliptical orbits similar to those of the S stars. Likewise, most of the other explanations for the origin of the S stars could also involve formation and subsequent migration/disruption of a lower mass population alongside the S stars, also leading to a population of potential low-mass dark stars.

Finally, the prospect of dark stars forming in binary systems opens a very promising channel through which they might be observed. Stars within a binary can be compared photometrically if they have similar brightness, allowing their masses and evolutionary states to be determined. In some cases, binaries might consist of a low-mass star which is significantly affected by WIMP capture and annihilation, and a high-mass partner which is too massive to show any effects whatsoever. The most striking example of this would be a binary consisting of a low-mass star 'frozen' by WIMP burning (resembling a protostar) and a higher mass companion which had evolved all the way into a white dwarf, though such a system would be difficult to observe at the Galactic Centre because of the faintness of the white dwarf.

# 7 CONCLUSIONS

When the energy injected due to the annihilation of WIMPs approaches that of nuclear burning, the capture of weakly interacting DM will significantly alter the structure and evolution of stars on the main sequence. Stars on circular orbits in the Milky Way are extremely unlikely to achieve sufficient capture rates for this to occur unless they are present in binaries. Stars orbiting close to the Galactic Centre on elliptical orbits have their capture rates strongly boosted in comparison to those on circular orbits. The velocity distribution of DM near the Galactic Centre may be highly non-Gaussian, further boosting capture rates on elliptical orbits by nearly an order of magnitude. Assuming that the nuclear-scattering cross-sections are equal to their current experimental limits, that DM forms a spike around the supermassive black hole at the Galactic Centre and that the DM distribution on larger scales has undergone adiabatic contraction, stars of 1 M<sub>O</sub> and below will break even between annihilation and fusion energy on orbits with periods of up to 50 yr and eccentricities as low as 0.9. 1.5 M<sub>☉</sub> stars can achieve the same goal with comparable orbital eccentricities if they orbit the central black hole in 10 yr or less. Without adiabatic contraction of the galactic halo, orbits at least as short as this and eccentricities of about 0.99 are required for stars of a solar mass and below to become dark stars.

These requirements are likely to be significantly relaxed for stars in binary systems. A binary consisting of a low-mass protostar and a highly evolved massive star would make the impact of WIMP annihilation very hard to deny.

The observation of one or more stars at the Galactic Centre exhibiting the properties we have described would strongly suggest the influence of WIMP DM. Conversely, since we have assumed scattering cross-sections compatible with the current experimental limits, the observation of even a single completely normal star or binary on the orbits we have discussed would allow one to place stringent limits on the properties of DM and its density at the Galactic Centre. If one instead assumed a particular halo model for DM at the Galactic Centre, the dependence of the capture rate upon the WIMP mass and spin-dependent scattering cross-section would allow one to derive limits on these parameters which are highly competitive with current direct-detection sensitivities. If a star were seen on an orbit where we expect effects even without adiabatic contraction of the Galactic halo on large scales (i.e.  $M \lesssim 1 \,\mathrm{M}_{\odot}$ ,  $P \lesssim 10 \, \mathrm{yr}, \, e \gtrsim 0.99$ ), then the derived limits could be made mostly independent of the halo model.

# **ACKNOWLEDGMENTS**

We thank the referee David Dearborn for strengthening the conclusions of this paper by pointing out the capacity of binaries to further boost capture rates. We are very grateful to Jürg Diemand for making the raw results of the Via Lactea simulation available, and Ross Church, Melvyn Davies, Fabio Iocco and Paolo Gondolo for helpful discussions on this work. PS thanks the European Network of Theoretical Astroparticle Physics ILIAS/N6 under contract number RII3-CT-2004-506222 for enabling a visit to CERN, where some of this work was performed, and JE thanks the Swedish Research Council (VR) for funding support. This work has made use of NASA's Astrophysics Data System and SPIRES.

# REFERENCES

Allen D. A., Hyland A. R., Hillier D. J., 1990, MNRAS, 244, 706 Anders E., Grevesse N., 1989, Geochim. Cosmochim. Acta, 53, 197 Angle J. et al., 2008, Phys. Rev. Lett., 100, 021303

Asplund M., Grevesse N., Sauval A. J., 2005, in Barnes T. G. III, Bash F. N., eds, ASP Conf. Ser. Vol. 336, Cosmic Abundances as Records of Stellar Evolution and Nucleosynthesis. Astron. Soc. Pac., San Francisco, p. 25

Audi G., Wapstra A. H., Thibault C., 2003, Nucl. Phys. A, 729, 337

Behnke E. et al., 2008, Sci, 319, 933

Bergström L., 2000, Rep. Prog. Phys., 63, 793

Bergström L., Fairbairn M., Pieri L., 2006, Phys. Rev. D, 74, 123515

Bertone G., Fairbairn M., 2008, Phys. Rev. D, 77, 043515

Bertone G., Merritt D., 2005, Phys. Rev. D, 72, 103502

Bertone G., Hooper D., Silk J., 2005, Phys. Rep., 405, 279

Blennow M., Edsjö J., Ohlsson T., 2008, J. Cosmology Astropart. Phys., 1, 21

Blumenthal G. R., Faber S. M., Flores R., Primack J. R., 1986, ApJ, 301, 27Bottino A., Fiorentini G., Fornengo N., Ricci B., Scopel S., Villante F. L., 2002, Phys. Rev. D, 66, 053005

Bouquet A., Salati P., 1989a, ApJ, 346, 284

Bouquet A., Salati P., 1989b, A&A, 217, 270

Bouquet A., Kaplan J., Martin F., 1989, A&A, 222, 103

CDMS Collaboration 2008, Phys. Rev. Lett., submitted (arXiv:0802.3530) Christensen-Dalsgaard J., 1992, ApJ, 385, 354

Clowe D., Bradač M., Gonzalez A. H., Markevitch M., Randall S. W., Jones C., Zaritsky D., 2006, ApJ, 648, L109

Dearborn D., Raffelt G., Salati P., Silk J., Bouquet A., 1990a, Nat, 343, 347 Dearborn D., Raffelt G., Salati P., Silk J., Bouquet A., 1990b, ApJ, 354, 568 Dehnen W., Binney J., 1998, MNRAS, 294, 429

Deluca E. E., Griest K., Rosner R., Wang J., 1989, FERMILAB-Pub-89/49-A, NASA STI/Recon Technical Report N, 89, 20880

Desai S. et al., 2004, Phys. Rev. D, 70, 083523

Diemand J., Kuhlen M., Madau P., 2007, ApJ, 657, 262

Eggleton P. P., 1971, MNRAS, 151, 351

Eggleton P. P., 1972, MNRAS, 156, 361

Fairbairn M., Schwetz T., 2008, J. Cosmol. Astropart. Phys., in press (arXiv:0808.0704)

Fairbairn M., Scott P., Edsjö J., 2008, Phys. Rev. D, 77, 047301

Faulkner J., Gilliland R. L., 1985, ApJ, 299, 994

Faulkner J., Swenson F. J., 1988, ApJ, 329, L47

Faulkner J., Swenson F. J., 1993, ApJ, 411, 200

Forrest W. J., Pipher J. L., Stein W. A., 1986, ApJ, 301, L49

Freese K., Spolyar D., Aguirre A., 2008a, J. Cosmol. Astropart. Phys., 11, 14

Freese K., Gondolo P., Sellwood J. A., Spolyar D., 2008b, preprint (arXiv:0805.3540)

Freese K., Bodenheimer P., Spolyar D., Gondolo P., 2008c, ApJ, 685, L101 Genzel R., Eckart A., Ott T., Eisenhauer F., 1997, MNRAS, 291, 219

Genzel R. et al., 2003, ApJ, 594, 812

Gerhard O., 2001, ApJ, 546, L39

Ghez A. M., Salim S., Hornstein S. D., Tanner A., Lu J. R., Morris M., Becklin E. E., Duchêne G., 2005, ApJ, 620, 744

Gilliland R. L., Faulkner J., Press W. H., Spergel D. N., 1986, ApJ, 306, 703

Giraud-Heraud Y., Kaplan J., de Volnay F. M., Tao C., Turck-Chieze S., 1990, Sol. Phys., 128, 21

Gnedin O. Y., Kravtsov A. V., Klypin A. A., Nagai D., 2004, ApJ, 616, 16 Gondolo P., Silk J., 1999, Phys. Rev. Lett., 83, 1719

Gondolo P., Edsjö J., Ullio P., Bergström L., Schelke M., Baltz E. A., 2004, J. Cosmology Astropart. Phys., 7, 8

Gould A., 1987a, ApJ, 321, 560

Gould A., 1987b, ApJ, 321, 571

Gould A., Raffelt G., 1990a, ApJ, 352, 654

Gould A., Raffelt G., 1990b, ApJ, 352, 669

Griest K., Seckel D., 1987, Nucl. Phys. A, 283, 681

Gustafsson M., Fairbairn M., Sommer-Larsen J., 2006, Phys. Rev. D, 74, 123522

Hansen S. H., Moore B., Zemp M., Stadel J., 2006, J. Cosmology Astropart. Phys., 0601, 014

Heber V. S., Baur H., Wieler R., 2003, ApJ, 597, 602

Iocco F., 2008, ApJ, 677, L1

Iocco F., Bressan A., Ripamonti E., Schneider R., Ferrara A., Marigo P., 2008, MNRAS, 390, 1655

Jungman G., Kamionkowski M., Griest K., 1996, Phys. Rep., 267, 195

Kent S. M., Dame T. M., Fazio G., 1991, ApJ, 378, 131

Klypin A., Zhao H., Somerville R. S., 2002, ApJ, 573, 597

Komatsu E. et al., 2008, ApJS, in press (arXiv:0803.0547)

Krabbe A., Genzel R., Drapatz S., Rotaciuc V., 1991, ApJ, 382, L19

Krabbe A. et al., 1995, ApJ, 447, L95

Levin Y., Beloborodov A. M., 2003, ApJ, 590, L33

Löckmann U., Baumgardt H., Kroupa P., 2008, ApJ, 683, L151

Maness H. et al., 2007, ApJ, 669, 1024

Martins F., Gillessen S., Eisenhauer F., Genzel R., Ott T., Trippe S., 2008, ApJ, 672, L119

Merritt D., Graham A. W., Moore B., Diemand J., Terzić B., 2006, AJ, 132, 2685

Moore B., Quinn T., Governato F., Stadel J., Lake G., 1999, MNRAS, 310, 1147

Morris M., 1993, ApJ, 408, 496

Moskalenko I. V., Wai L. L., 2007, ApJ, 659, L29

Natarajan A., Tan J. C., O'Shea B. W., 2008, ApJ, submitted (arXiv:0807.3769)

Navarro J. F., Frenk C. S., White S. D. M., 1996, ApJ, 462, 563

Navarro J. F. et al., 2004, MNRAS, 349, 1039

Paumard T. et al., 2006, J. Phys. Conf. Ser., 54, 199

Paxton B., 2004, PASP, 116, 699

Perets H. B., 2009, ApJ, 690, 795

Perets H. B., Hopman C., Alexander T., 2007, ApJ, 656, 709

Piessens R., de Doncker-Kapenga E., Ueberhuber C. W., 1983, Quadpack. A Subroutine Package for Automatic Integration. Springer Series in Computational Mathematics. Springer-Verlag, Berlin

Pols O. R., Tout C. A., Eggleton P. P., Han Z., 1995, MNRAS, 274, 964

Press W. H., Spergel D. N., 1985, ApJ, 296, 679

Renka R. J., 1993, ACM Trans. Math. Softw., 19, 81

Renzini A., 1987, A&A, 171, 121

Salati P., 1990, ApJ, 348, 738

Salati P., Silk J., 1989, ApJ, 338, 24

Sanders R. H., 1992, Nat, 359, 131

Scott P., Edsjö J., Fairbairn M., 2008, in Klapdor-Kleingrothaus H. K., Lewis G. F., eds, Dark Matter in Astroparticle and Particle Physics: Dark 2007. World Scientific, Singapore, p. 387

Scott P., Asplund M., Grevesse N., Sauval A. J., 2009, ApJL, in press (arXiv:0811.0815)

Scott P. C., Asplund M., Grevesse N., Sauval A. J., 2006, A&A, 456, 675

Spergel D. N., Faulkner J., 1988, ApJ, 331, L21

Spergel D. N., Press W. H., 1985, ApJ, 294, 663

 $Spolyar\ D.,\ Freese\ K.,\ Gondolo\ P.,\ 2008,\ Phys.\ Rev.\ Lett.,\ 100,\ 051101$ 

Steigman G., Quintana H., Sarazin C. L., Faulkner J., 1978, AJ, 83, 1050 Taoso M., Bertone G., Meynet G., Ekstrom S., 2008, Phys. Rev. D, 78,

123510
Tatsumoto M., Unruh D. M., Desborough G. A., 1976, Geochim. Cos-

Testa F. J., Renka R. J., 1999, ACM Trans. Math. Softw., 25, 95

Wapstra A. H., Audi G., Thibault C., 2003, Nucl. Phys. A, 729, 129

Yoon S.-C., Iocco F., Akiyama S., 2008, ApJ, 688, L1

Zel'dovich Y. B., Klypin A. A., Khlopov M. Y., Chechetkin V. M., 1980, Sov. J. Nucl. Phys., 31, 664

Zhao H. S., 1996, MNRAS, 283, 149

mochim, Acta, 40, 617

Zhu Q., Kudritzki R. P., Figer D. F., Najarro F., Merritt D., 2008, ApJ, 681, 1254

This paper has been typeset from a TEX/LATEX file prepared by the author.