DOI: 10.1515/cjf-2017-0008



CODEN RIBAEG ISSN 1330-061X (print), 1848-0586 (online)

# PHYTOPHILOUS FAUNA OF A SMALL AND ARTIFICIAL URBAN LAKE

Ivanka Orkić Krajina<sup>1</sup>, Irella Bogut<sup>2</sup>\*, Dubravka Čerba<sup>3</sup>, Željko Popović<sup>2</sup>, Ivančica Jurčević Agić<sup>4</sup>

- <sup>1</sup> Department of Environmental Protection and Energy Efficiency, Government of the City of Osijek, HR-31000 Osijek, Croatia
- <sup>2</sup> Department of Natural Sciences, Faculty of Education in Osijek, Josip Juraj Strossmayer University in Osijek, HR-31000 Osijek, Croatia
- <sup>3</sup> Department of Biology, Josip Juraj Strossmayer University in Osijek, HR-31000 Osijek, Croatia
- 4 Kozjačka 88, HR-31000 Osijek, Croatia

### **ARTICLE INFO**

Received: 11 January 2017

Received in revised form: 2 May 2017

Accepted: 15 May 2017 Available online: 25 May 2017

# Keywords:

Shallow lake
Myriophyllum spicatum
Periphyton
Invertebrates
Brown hydra

### **ABSTRACT**

Phytophilous community on Myriophyllum spicatum was studied in a small artificial urban lake in the city of Osijek (eastern Croatia), during the spring and summer season in 2010. In the eutrophic conditions, macrophyte stands were well developed and in the formed periphyton representatives of the following invertebrate taxa were found: Hydrozoa, Nematoda, Gastropoda, Cladocera, Copepoda, Insecta larvae - including families Chironomidae and Coleoptera. They displayed differences in temporal abundance patterns. Two separate phases in macrophyte colonization with differences in invertebrate composition and abundance were recorded. Insect larvae, particularly Chironomidae, were most abundant in the first phase, through the spring period, and Hydra oligactis (brown hydra) was most abundant in the second phase, i.e. summer period. Concurrently, microcrustacean abundance declined towards the end of the summer. Results of the analyses indicated that water temperature and perihyton biomass were the variables exerting the main influence on the invertebrate assemblage, while interestingly, macrophyte size and biomass were negatively correlated with most of the fauna abundance. On the other hand, brown hydra was negatively correlated with all other invertebrate taxa, except gastropods. Larger surface of submersed macrophytes is the main parameter supporting the increase of invertebrate abundance due to providing protection from predators and growth for periphyton, an important food source for these phytophilous organisms. Macrophyte length was positively correlated with *Hydra* abundance, while Chironomids were more influenced by periphyton biomass. These organisms can indicate water quality conditions and a potential increase in primary and secondary production.

## How to Cite

Krajina. I. O., Bogut, I., Čerba, D., Popović, Ž., Jurčević Agić, I. (2017): Phytophilous fauna of a small and artificial urban lake. Croatian Journal of Fisheries, 75, 51-57. DOI: 10.1515/cjf-2017-0008.

<sup>\*</sup>Corresponding Author, Email: ibogut@foozos.hr

Urban and artificial lakes are usually small in size, created

### INTRODUCTION

for recreational purposes, or have been formed as a consequence of building materials extraction. Over 200 million smaller lakes worldwide have an area of less than 1 ha, but their total area extends over a larger area than big lakes (Downing et al., 2006; Downing and Duarte, 2009). Small water bodies are usually rather shallow (depth < 3 m), have specific interactions of water column and the sediment, support the development of macrophyte communities (Scheffer, 1998) and play important role in maintaining biodiversity and hydrological buffering (Blindow et al., 1998; Downing and Duarte, 2009). Nevertheless, when considering interactions within invertebrate communities of lentic ecosystems, small water bodies have often been omitted, regardless of their significance or fauna diversity. The continental part of Croatia is rich in such specific aquatic biotopes - small artificial lakes created by excavation in gravel or clay, i.e. by removing such substrates and leaving depressions in the ground eventually filled with water, and whose hydrological regime depends on the fluctuations of groundwater and precipitation (Mihaljević et al., 1996a). Littoral zone of shallow lakes is often covered with macrophytes, where submersed macrophytes significantly impact environmental conditions, i.e. stabilize the sediment, provide refuge and food source for invertebrates, and influence the nutrient cycle (Meerhoff et al., 2007; Bogut et al., 2010; Čerba et al., 2010; Špoljar et al., 2012; Basińska et al., 2014). Watermilfoil Myriophyllum spicatum is a submerged plant with dissected, thin leaves which create particularly favourable microhabitat conditions for aquatic invertebrates (Čerba et al., 2009, 2010; Kuczyńska-Kippen and Basińska, 2014). Besides shelter from predators, macrophyte stands are suitable habitats with plenty of food resources, i.e. periphyton, for many phytophilous groups of invertebrates (Liboriussen et al., 2005; Špoljar et al., 2017). Brown hydra Hydra oligactis (Pallas, 1776), various insect larvae and fish represent main predators in such communities (Armitage et al., 1995; Casatti et al., 2003). Brown hydra is an important predator in the lake communities (Kovačević et al., 2007) and is not selective regarding the size or other characteristics of its prey (Schwartz et al., 1983). The presence or absence of hydra in a water body could have a significant impact on the composition and abundance of invertebrate communities (Schwartz et al., 1983; Walsh, 1995, Cortez and Abrams, 2016), where H. oligactis can be a more successful predator than other Hydra species (Kaliszewicz, 2013). This species has often been neglected in ecological research regarding trophic interactions, but has usually been a model organism for toxicology, regeneration and genetic studies (Quinn et al., 2012; Kovačević et al., 2016).

According to the previous, preliminary research of phytophilous community developed in this urban lake, *H.* 

oligactis has been recorded in the *Myriophyllum* periphyton and it is a eutrophic lake (Dakić et al., 2008). The objectives of this research were: (i) to determine the qualitative and quantitative composition of invertebrate community inhabiting stands of the submerged macrophyte species *M. spicatum*, with a special reference to the presence and abundance of *Hydra oligactis* and (ii) to assess the impact of environmental conditions on the qualitative and quantitative composition of phytophilous community.

# **MATERIALS AND METHODS**

This research was conducted in Osijek, a city in the eastern part of Croatia at Gornjogradsko Lake (45°33'06.10 "N, 18°39' 57.71" E) which was formed towards the end of 1856, when excavation in clay had began, and lasted until the mid-1970s. After that period, lake formed into the shallow and narrower southern section (maximum depth was about 3 m), and the deeper northern section (the maximum depth was about 7 m). The surface area was 4 ha. A continuous pollution of this artificial lake caused its rapid degradation (southern part), which resulted in area reduction, now only 1.5 ha in its northern part.

The samples were taken in the 15 sampling occasions between 3 April and 24 July 2010 on a weekly basis, using 5 L plastic bags. Quantitative samples of macrophytes were taken at a depth of 1 m below the water surface, using a 0.5 m  $\times$  0.5 m wooden frame (Soszka, 1975; APHA, 1985). The remaining content of the bag was rinsed through sieve with a mash size of 60  $\mu$ m and isolated in separate containers. After determining the number of brown hydra individuals on every plant, each stem was separately rinsed of the remaining periphyton on the sieve and examined. The total length of the branches of plants was measured as well. The fresh mass of the plant and the fresh biomass of the separated periphyton were weighted.

The qualitative and the quantitative composition of invertebrates was determined using a stereo microscope and a Carl Zeiss Jena microscope ( $100\times$ ), with identification keys by Streble and Krauter (1998) and Engelhardt (2003). Invertebrate abundance was calculated as a mean value of individuals recorded on 10 sampled plants, and the abundance is expressed as the number of individuals per fresh macrophyte biomass (ind.  $10~{\rm g}^{-1}$  FW). Dominance (%) and constancy (%) as population parameters were calculated according to Odum (1971).

During each sampling, the following parameters were measured in the accessible southern section of the lake: air and water temperature, water depth and transparency. At the same time, samples of water were collected for the analysis of dissolved oxygen concentration, chlorophyll *a* concentration and the amount of total nitrogen and total phosphorus, according to APHA (1985). Trophic state of Gornjogradsko Lake was determined, according to Carlson

and Simpson (1996), based on chlorophyll  $\alpha$  concentration and total phosphorus.

The Redundancy Analysis (RDA) was performed using Canoco 4.5 (Biometrics-Plant Research International, the Netherlands) to identify limnological and macrophyte parameters influencing brown hydra and other invertebrate abundance patterns. RDA analysis was selected since the initial detrended correspondence analysis (DCA) gradient length was < 3.0, which suggested a linear ordination model (Lepš and Šmilauer, 2003). Invertebrate abundance was  $\log(x+1)$ -transformed to secure the normal distribution of the data. The significant subset of environmental parameters (p < 0.05) contributing to taxa variance was determined using the forward selection and Monte Carlo unrestricted permutation test (499 permutations).

## **RESULTS**

During the investigation in 2010, water temperature values varied (in total 13°C) from the recorded 13.5°C at the beginning of the investigation to 26.5°C noted in the early summer. Maximum values for oxygen concentration were measured in the first phase of the research period and the general trend for this parameter was a decrease of the values towards the end of the research in the summer. The highest

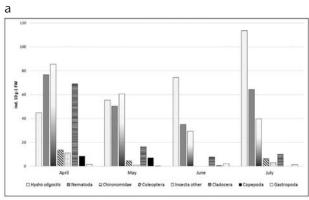
**Table 1.** Environmental and macrophyte parameters of Gorniogradsko Lake, Osiiek

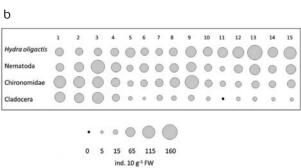
Gornjogradsko Lake, Osijek											
PARAMETERS	MIN	MAX	mean	SD*							
air temp (°C)	9	33.5	22.93	6.71							
water temp (°C)	13.5	26.5	20.40	4.63							
depth and transparency (cm)	119	140	129.33	5.99							
dissolved oxygen (mgL <sup>-1</sup> )	10.4	14.7	12.93	1.33							
oxygen saturation (%)	129	164	146	10							
chlorophyll $a$ (µgL <sup>-1</sup> )	17.66	54.32	31.36	10.67							
total nitrogen (mgL <sup>-1</sup> )	0.19	0.44	0.30	0.06							
total phosphorus (mgL <sup>-1</sup> )	0.30	0.73	0.53	0.12							
TSI Chl a	58.77	69.79	63.87	3.34							
TSI P	86.25	99.26	94.29	3.49							
M. spicatum stem length (cm)	26.50	33.10	28.83	1.97							
M. spicatum weight (g FW)	4.31	6.42	5.56	0.65							
periphyton weight (g FW)	3.12	5.22	4.04	0.59							

<sup>\*</sup> SD - standard deviation

recorded chlorophyll a concentrations were recorded in the late spring, with the maximum values of 54.32 mg L $^{-1}$ . The trophic state index values based on the concentration of chlorophyll a (TSI ChI) indicated a eutrophic state with a trend towards hypertrophy in the middle of the spring. Also, advanced eutrophication (hypertrophy) was indicated by trophic index based on total phosphorus concentration (TSI TP) with values over 85 during the investigated period (Table 1).

The middle of the research period was optimal for macrophyte development as the macrophyte biomass increased towards the late spring and early summer, with maximum values of 6.42 g FW recorded in June. This trend was evident for periphyton biomass as well.





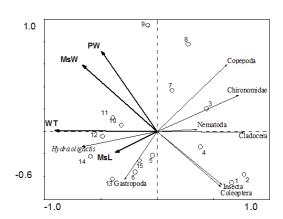
**Fig 1.** Mean values of macroinvertebrate abundances during the study period (a) and temporal oscillations in abundance of main groups (b) within phytophilous community in Gornjogradsko Lake (1-15 - sampling dates: 1-7 spring, 8-15 summer).

During the research period, six macroinvertebrate groups were determined in association with watermilfoil in Gornjogradsko Lake, according to the gradient of abundance: Hydrozoa (*Hydra oligactis* brown hydra), Nematoda, Insecta larvae, Cladocera, Copepoda and Gastropoda (juvenile stage). The highest abundance of invertebrates was 337 ind. 10 g<sup>-1</sup> FW, and the lowest 116 ind. 10 g<sup>-1</sup> FW. Abundance of the most abundant invertebrate group showed notable variation during the research period (Fig. 1).

Brown hydra individuals were the most abundant during the

investigation period and contributed with 30% in the total fauna abundance, with an average of 68 ind. 10 g<sup>-1</sup> FW. The highest density

of brown hydra (157 ind. 10 g<sup>-1</sup> FW) was found in the early summer samples. Highly abundant populations also developed nematodes and chironomids with an average of 57 ind. 10 g<sup>-1</sup> FW and share 25% in the total invertebrate abundance (Table 2). T Chironomidae larvae were most numerous in the late spring with recorded 132 ind. 10 g<sup>-1</sup> FW, and through the studied period averaged around 57 ind. 10 g<sup>-1</sup> FW. The presence of cladocerans was also significant (mean 28 ind. 10 g<sup>-1</sup> FW), representing 12% of the total fauna. These four taxa were characterized as eudominant and euconstant groups during the study. Subdominant groups were Coleoptera larvae and Copepoda. Coleoptera larvae were observed in all samples and were characterized as euconstant, while other insect larvae, copepods and juvenile snails were constant in the samples (Table 2).



**Fig 2.** Relationship between environment variables and the abundance of phytophylous invertebrate taxa according to RDA analysis. WT – water temperature, MsL – *Myriophyllum spicatum* length, MsW - *Myriophyllum spicatum* weigth, PW – periphyton weight, 1-15 - sampling dates: 1-7 spring, 8-15 summer

**Table 2.** Qualitative and quantitative composition of invertebrate fauna in association with watermilfoil in Gornjogradsko Lake

INVERTEBRATES	MIN	MAX	mean	SD*	D%		С%	
Hydra oligactis Pallas, 1766	37	157	68	32.6	30.1	ED	100	EC
Nematoda	16	131	57	26.1	25.3	ED	100	EC
Chironomidae larvae	23	132	57	33.4	25.2	ED	100	EC
Coleoptera larvae	0	21	6.5	6.7	2.9	SD	100	EC
Insecta larvae (other)	0	23	4	6.3	1.7	R	73	С
Cladocera	0	93	27.5	28.6	12.2	ED	93.3	EC
Copepoda	0	19	5	6.7	2.1	SD	60	С
Gastropoda (juvenile)	0	4	1	1.4	0.5	SR	53.3	С
Total number of ind. 10 <sup>-1</sup> g fresh plant biomass	116	388	222.5	81	100			

SD\* – standard deviation, D% - dominance, C% - constancy, ED – eudominant group, SD – subdominant group, R – recedent group, SR – subrecedent group, EC – euconstant group, C – constant group

RDA analysis indicated a significant relationship between environment variables and the abundance of phytophilous invertebrate taxa (Fig. 2). The eigenvalues for RDA axis 1 (0.388) and axis 2 (0.188) explained 61.4% of the variance in the species and the species-environment correlation of RDA (axis 1 0.828, axis 2 0.879). The forward selection of the analysis identified four significant environmental variables: water temperature, macrophyte biomass and length, and epiphyton biomass (Fig. 2). At the beginning of research, early spring was characterized with insect larvae of Chironomidae and Coleoptera. Second part of the research period, i.e. summer months, was characterized by an increase of *H. oligactis* and gastropod abundance, and positively correlated with macrophyte traits and periphyton as food resource (Fig. 2).

# **DISCUSSION**

Recorded trophic and other environmental conditions of Gornjogradsko Lake present suitable conditions for the development of macrophyte stands and forming of a substantial epiphyton, since the water parameters such as temperature, nutrients or light availability can influence periphyton growth and composition (Kiffney and Bull, 2000; Moschini-Carlos, 2000; Vidaković et al., 2012; Stević et al., 2013). Due to the excavation in clay during seven decades, Gornjogradsko Lake revitalization was applied (Mihaljević et al., 1996a, 1996b). The lake was stocked with fish in 2006, which probably enhanced eutrofication due to bioturbation and nutrient loading. Hydrological studies conducted in 1995 indicated oscillations in the value of dissolved oxygen

to the levels critical for the survival of living organisms (< 3 mgL<sup>-1</sup>, Stevenson and Wyman, 1991), low transparency and densely developed macrophyte vegetation. The phytoplankton composition and the occurrence of water blooms indicated an eutrophication progress (Mihaljević, 1996).

Six invertebrate taxa groups (Hydrozoa, Nematoda, Gastropoda, Cladocera, Copepoda, insect larvae by Chironomidae and Coleoptera), characteristic for periphytic community in eutrophic waters, were recorded on Myriophyllum stems (Dvořák and Imhof, 1998; Dakić et al., 2008; Bogut et al., 2010). They displayed differences in temporal/seasonal abundance patterns, spring and summer, respectively. Dominance of Chironomidae larvae in the spring period was not unusual as they are known as successful pioneer colonizers (Čerba et al., 2012). A similar pattern was recorded for microcrustaceans. According to Peters et al. (2007), microcrustaceans are also among the first colonizers, due to their swimming abilities, often declining in abundance after spring. In this case, it could also be a consequence of a non-selective predator, increased abundance of H. oligactis (Schwartz et al., 1983) towards the end of the research period, i.e. in the summer. Some authors found that Hydra prefer smaller size prey, such as the representatives of Bosmina genus (Dodds and Cole, 2007) or Cyclops (Cuker and Mozley, 1981).

Hydra species are classified as valuable study organisms, especially as predatory invertebrates in trophic relations, studied also in matter and energy transport through various macrophyte species in the lake ecosystem which support a diverse composition and abundance of invertebrate fauna, depending on the morphology of leaves, production of allelopathic compounds and depending on whether they are submerged, floating or emerged plants (Cheruvelil et al., 2002; Mc Abendroth, 2005; Bogut et al., 2009). Representatives of Hydra genus appear in periphytic communities in Gornjogradsko Lake as in other shallow water bodies (Deserti et. al., 2011; Vidaković et el., 2016) in general.

Results of analysis indicated macrophyte characteristics as the main parameter influencing brown hydra abundance, as the increased size of the plants represented larger living surface for Hydrae as well as a potential food source, apart from some plankton species. Dakić et al. (2008) also found a significant correlation between the number of individuals of brown hydra and watermilfoil stem length, fresh macrophyte biomass and epiphyton biomass. Living and eating attached directly to the plant, it would be expected for them to be dependant and numerous on submerged macrophytes (Elliot et al., 1997; Dakić et al., 2008), whilst other invertebrates, although dependant on the substrate, are more motile, especially Cladocera and Copepoda which can easily detach and be part of the plankton community. Plants with dissected leaves, such as Myriophyllum, have a higher ratio of surface area and biomass and therefore provide a better shelter for representatives of invertebrate fauna than the macrophyte of simple architecture (Jackson, 1997; Cheruvelil et al., 2002; Vidaković and Bogut, 2006; Bogut et al., 2007, 2010; Čerba et al., 2009, 2010; Špoljar et al. 2011, 2012). In general, macrophyte appearance and invertebrate diversity and abundance can significantly alter the conditions within a small lake, influencing production, nutrient uptake and organic matter cycle (Scheffer, 1998).

Macrophytes with dissected leaves represent a suitable colonization substrate to predatory invertebrates as well. Although overgrowing of aquatic plants can have a negative impact on plankton and invertebrates, the presence of macrophytes is crucial for periphyton development and invertebrate abundance increase.

In conclusion, urban lakes notably increase the biodiversity and landscape heterogeneity of the local area. Small lakes, such as Gornjogradsko Lake, are vital for the social aspect of urban ecology, influencing health and the wellbeing of the people in the local community.

#### Sažetak

# FITOFILNA FAUNA MALOG I UMJETNOG GRADSKOG JEZERA

Fitofilna zajednica na Myriophyllum spicatum proučavana je u malom umjetnom jezeru u gradu Osijeku (istočna Hrvatska) tijekom proljetne i ljetne sezone 2010. godine. U eutrofnim uvjetima makrofitni su bili dobro razvijeni, a na formiranom perifitonu zabilježeni su predstavnici slijedećih vrsta beskralješnjaka: Hidrozoa, Nematoda, Gastropoda, Cladocera, Copepoda, larve Insecta uključujući i obitelji Chironomidae i Coleoptera. Pokazivali su razlike u vremenskim oblicima pojavljivanja. Zabilježili smo dvije zasebne faze u kolonizaciji makrofita s razlikama u sastavu i obilju beskralježnjaka. Larve insekata, osobito Chironomidae-a, bili su najrasprostranjeniji u prvoj fazi, tijekom proljetnog razdoblja, a Hydra oligactis (smeđa hidra) bila je u izobilju u drugoj fazi, tj. ljetnom razdoblju. Istodobno, obilje mikrorakušaca opadao je prema kraju ljeta. Rezultati analiza pokazali su da su temperatura vode i perifitonska biomasa bile varijable koje su imale glavni utjecaj na sastav beskralježnjaka, a zanimljivo je da su makrofitska veličina i biomasa negativno povezani s obiljem faune. S druge strane, smeđa hidra negativno je bila povezana sa svim ostalim beskralježnjačkim svojstvima, osim gastropoda. Veća površina uronjenih makrofita glavni je parametar koji pomaže povećanju obilja beskralješnjaka zbog osiguranja zaštite od grabežljivaca i rasta perifitona, važnog izvora hrane za ove fitofilne organizme. Duljina makrofita bila je pozitivno povezana s bogatstvom hidre, dok su Chironomidi bili više pod utjecajem perifitonske biomase. Ovi organizmi mogu ukazivati na kakvoću vode i potencijalno povećanje primarne i sekundarne proizvodnje.

Ključne riječi: plitko jezero, Myriophyllum spicatum, perifiton, beskralježnjaci, smeđa hidra

#### REFERENCES

- APHA (1985): Standard methods for examination of water and wastewater. 16<sup>th</sup> ed., American Public Health Association, Washington.
- Armitage, P.D., Cranston, P.S., Pinder, L.C.V. (1995): The Chironomidae: Biology and ecology of nonbiting midges. Chapman and Hall, London.
- Basińska, A. M., Świdnicki, K., Kuczyńska-Kippen, N. (2014): Effect of surrounding trees and dry rush presence on spring zooplankton community in an urban pond complex. International Journal of Limnology, 50, 315-323.
- Blindow, I., Hargeby, A., Andersson, G. (1998): Alternative stable states in shallow lakes: What causes a shift? Pp. 353–360. In: Jeppesen, E., Søndergaard, M., Søndergaard, M., K. Christoffersen, K., New York: Springer-Verlag.
- Bogut, I., Vidaković, J., Palijan, G., Čerba, D. (2007): Benthic macroinvertebrates associated with four species of macrophytes. Biologia (Bratislava), 62, 600–606.
- Bogut, I., Vidaković, J., Čerba, D., Palijan, G. (2009): Epiphytic meiofauna in stands of different submerged macrophytes. Ekoloji, 18, 1-9.
- Bogut, I., Čerba, D., Vidaković, J., Gvozdić, V. (2010): Interactions of weed-bed invertebrates and Ceratophyllum demersum L. stands in a floodplain lake. Biologia (Bratislava), 65, 1, 113-121.
- Carlson, R.E., Simpson, J. (1996): A coordinator's guide to volunteer lake monitoring methods. North American Lake Management Society, Madison, Wisconsin.
- Casatti, L., Mendes, H.F., Ferreira, K.M. (2003): Aquatic macrophytes as feeding site for small fishes in the Rosana Reservoir, Paranapanema River, Southeastern Brazil. Brazilian Journal of Biology ,63, 2, 213-222.
- Cheruvelil, K.S., Soranno, P.A., Madsen, J.D., Robertson, M.J. (2002): Plant architecture and epiphytic macroinvertebrate communities: the role of an exotic dissected macrophyte. Journal of the North American Benthological Society, 21, 2, 261-277.
- Cortez, M.H., Abrams, P.A. (2016): Hydra effects in stable communities and their implications for system dynamics. Ecology, 97, 1135–1145. doi:10.1890/15-0648.1
- Cuker, B.E., Mozley, S.C. (1981): Summer population fluctuations, feeding, and growth of Hydra in an arctic lake. Limnology and Oceanography, 26, 697–708.
- Čerba, D., Bogut, I., Vidaković, J., Palijan, G. (2009): Invertebrates in *Myriophyllum spicatum* L. stands in Lake Sakadaš, Croatia. Ekologia, 28, 1, 94-105.
- Čerba, D., Mihaljević, Z., Vidaković, J. (2010): Colonisation of temporary macrophyte substratum by midges (Chironomidae: Diptera). Annales de Limnologie, 46, 3, 181-190.
- Čerba, D., Kovačević, T., Vidaković, J. (2012): Periphytic chi-

- ronomid community (Chironomidae, Diptera) on an artificial substrate in a floodplain lake. Book of abstracts 11th Croatian Biological Conference, 103-104.
- Dakić, G., Bogut, I., Vidaković, J., Borić, E., Popović, Ž. (2008): Myriophyllum spicatum L. and Hydra oligactis (Pallas, 1766) interactions in the small Lake Gornjogradsko in Osijek. Danube News, 18, 10, 7-9.
- Deserti, M.I., Zamponi, M.O., Escalante, A.H. (2011): The genus *Hydra* from Argentina. I. *Hydra vulgaris pedunculata* subsp. Nov. (Cnidaria, Hydrozoa). Revista Real Academia Galega de Cinecias, vol 30, 5-14.
- Dodds, W.K., Cole, J.J. (2007): Expanding the concept of trophic state in aquatic ecosystems: It's not just the autotrophs. Aquatic Sciences, 69, 427-439.
- Downing, J.A., Prairie, Y.T., Cole, J.J., Duarte, C.M., Tranvik, L.J., Striegl, R.G. et al. (2006): The global abundance and size distribution of lakes, ponds and impoundments. Limnology and Oceanography, 51, 2388–2397.
- Downing, J.A., Duarte, C.M. (2009): Abundance and size distribution of lakes, ponds and impoundments. Pp. 469-478. In: Likens GE (ed), Encyclopedia of Inland Waters. Elsevier, Oxford, U.K.
- Dvořák, J., Imhof, G. (1998): The role of animals and animal communities in wetlands. Pp. 211-318. In: Westlake, D.F., Květ, J., Szczepański, A. (eds), The Production Ecology of Wetlands: The IBP Synthesis. Cambridge University Press, Cambridge.
- Elliot, J.K, Elliot, J.M., Leggitt, W.C. (1997): Predation by Hydra on larval fish: Field and laboratory experiments with bluegill (*Lepomis macrochirus*). Limnology and Oceanography, 42, 6, 1416-1423.
- Engelhardt, W. (2003): Was lebt im Tümpel, Bach und Weiher? Kosmos, Stuttgart.
- Jackson, M.J. (1997): Sampling methods for studying macroinvertebrates in the littoral vegetation of shallow lakes. Broads Authority Research Series (BARS) report No. 17, The Broads Authority, Norwich, UK.
- Kaliszewicz, A. (2013): Is larger better in sit-and-wait predators? Competitive superiority in Hydra. Hydrobiologia, 714, 1, 105-114.
- Kiffney, P.M., Bull, J.P. (2000): Factors controlling periphyton accrual during summeheadwater streams of southwestern British Columbia, Canada. Journal of Freshwater Ecology, 15, 339-351.
- Kovačević, G., Želježić, D., Horvatin, K., Kalafatić, M. (2007): Morphological features and comet assay of green and brown hydra treated with aluminium. Symbiosis, 44, 1-3, 145-152.
- Kovačević, G., Gregorović, G., Matijević, A., Kalafatić, M. (2016): Toxic effects of iron on green and brown hydra. Current science, 110, 4, 502-504.
- Liboriussen, L., Jeppesen, E., Bramm, M.E., Lassen, M.F. (2005): Periphyton-macroinvertebrate interactions in light and fish manipulated enclosures in a clear and a tur-

- bid shallow lake. Aquatic Ecology, 39, 23-39.
- Kuczyńska-Kippen, N., Basińska, A. (2014): Habiitat as the most important influencing factor for the rotifer community structure at landscape level. International Review of Hydrobiology, 99, 1-7.
- Lepš, J., Šmilauer, P. (2003): Multivariate Analysis of Ecological Data using CANOCO. Cambridge University Press, New York.
- Mc Abendroth, L., Ramsay, P.M., Foggo, A., Rundle, S.D., Bilton, T. (2005): Does macrophyte fractal complexity drive invertebrate diversity, biomass and body size distribution? Oikos, 111, 279-290.
- Meerhoff, M., Iglesias, C., De Mello, F.T., Clemente, J.M., Jensen, E., Laurdisen, T.L., Jeppensen, A. (2007): Effects of habitat complexity on community structure and predator avoidance behaviour of littoral zooplankton in temperate versus subtropical shallow lakes. Freshwater Biology, 52, 1009–1021.
- Mihaljević, M. (1996): The revitalization of small lake in the city of Osijek. Anali Zavoda za znanstveni rad u Osijeku, 12, 99-108. (in Croatian)
- Mihaljević, M., Primc-Habdija, B., Živanović, B., Novoselić, D. (1996a): Ecological framework for revitalizing of Gornjogradsko Jezero in Osijek. Hrvatske vode Water Management Journal, 4, 17, 303-311. (in Croatian)
- Mihaljević, M., Opačak, A., Bogut, I., Novoselić, D. (1996b): The quality of water and ichtiofauna of the southern lake in Osijek the condition for biomanipulation. Ribarstvo, 54, 2, 55-64. (in Croatian)
- Moschini-Carlos, V., Henry, R., Pompêo, M.L.M. (2000): Seasonal variation of biomass and productivity of the periphytic community on artificial substrates in the Jurumirim Reservoir (São Paulo, Brazil). Hydrobiologia, 434, 35-40.
- Odum, E.P. (1971): Fundamentals of Ecology. W.B. Sounders Company, Philadelphia, London, Toronto.
- Peters, L., Hillebrand, H., Traunspurger, W. (2007): Spatial variation of grazer effects on epilithic meiofauna and algae. Journal of the North American Benthological Society, 26, 1, 78–91.
- Ouinn, B., Gagné, F., Blaise, C. (2012): Hydra, a model system for environmental studies. The International Journal of Developmental Biology, 56, 6-8, 613-625.
- Scheffer, M. (1998): Ecology of Shallow Lakes. Chapman & Hall, London.
- Schwartz, S.S., Hann, B.J., Hebert, P.D.N. (1983): The feeding ecology of Hydra and possible implications in the structuring of pond zooplankton communities. The Biological Bulletin, 164, 136-142.

- Soszka, G.J. (1975): The invertebrates on submerged macrophytes in three Masurian lakes. Ekologia Polska, 23, 3, 371-391.
- Stevenson, L.H., Wyman, B. (1991): Hypoxia. Pp. 125. In: Dictionary of environmental science.
- Streble, H., Krauter, D. (1998): Das Leben im Wassertropfen, Mikroflora und Mikrofauna des Sűβwassers. Kosmos, Stuttgart.
- Stević, F., Čerba, D., Turković Čakalić, I., Žuna Pfeiffer, T., Vidaković, J., Mihaljević, M. (2013): Interrelations between Dreissena polymorpha colonization and autotrophic periphyton development a field study in a temperate floodplain lake. Fundamental and Applied Limnology, 183, 2, 107-119.
- Špoljar, M., Dražina, T., Habdija, I., Meseljević, M., Grčić, Z. (2011): Contrasting zooplankton assemblages in two oxbow lakes with low transparencies and narrow emergent macrophyte belts (Krapina River, Croatia). International Review of Hydrobiology 96, 175–190.
- Špoljar, M., Fressl, J., Dražina, T., Meseljević, M., Grčić, Z. (2012): Epiphytic metazoans on emergent macrophytes in oxbow lakes of the Krapina River, Croatia: differences related to plant species and limnological conditions. Acta Bot. Croat., 71, 1, 125–138. doi: 10.2478/v10184-011-0062-5.
- Špoljar, M., Zhang, C., Dražina, T., Zhao, G., Lajtner, J., Radonić, G. (2017): Development of submerged macrophyte and epiphyton in a flow-through system: Assessment and modelling predictions in interconnected reservoirs. Ecological indicators, 75, 145-154.
- Vidaković, J., Bogut, I. (2006): Aquatic macrophytes as a habitat for free-living nematodes. Nematology, 8, 5, 691-701.
- Vidaković, J., Turković Čakalić, I., Stević, F., Čerba, D. (2012): The influence of different hydrological conditions on periphytic invertebrate communities in a Danubian floodplain. Fundamental and Applied Limnology, 181, 1, 59-72.
- Vidaković, J., Čerba, D., Turković Čakalić, N., Vlaičević, B. (2016): Periphytic invertebrate community on artificial substrate in a floodplain lake. 2<sup>nd</sup> Central European Symposium for Aquatic Macroinvertebrate Research (CESA-MIR), Carpathes Nature Foundation, Mohács-Pécs, 110-110, ISBN: 978-963-12-5936-0).
- Walsh E.J. (1995): Habitat-specific predation susceptibilities of a littoral rotifer to two invertebrate predators. In: Ejsmont-Karabin J., Pontin R.M. (eds) Rotifera VII. Developments in Hydrobiology, vol 109, Springer, Dordrecht.