

Virginia Commonwealth University VCU Scholars Compass

Medical Education Symposium

School of Medicine

2017

The First Five Minutes: Enhancing Simulation Education for First-Year Pediatric Residents

Megan E. Coe *VCU*

Follow this and additional works at: https://scholarscompass.vcu.edu/med_edu

Part of the Medicine and Health Sciences Commons

© The Author(s)

Downloaded from

 $https://scholarscompass.vcu.edu/med_edu/23$

This Poster is brought to you for free and open access by the School of Medicine at VCU Scholars Compass. It has been accepted for inclusion in Medical Education Symposium by an authorized administrator of VCU Scholars Compass. For more information, please contact libcompass@vcu.edu.

The first five minutes: enhancing simulation education for first-year pediatric residents

Megan E Coe, MD, David E Marcello III, MD, FAAP, and Cheryl N Bodamer PhD, MPH, RN, CHSE





Background

Simulation is an underutilized resource in medical education within the Children's Hospital of Richmond (CHoR) at Virginia Commonwealth University's (VCU) pediatric residency program. Pediatric resuscitation events are rare. Of those pediatric patients manifesting duress, respiratory distress, shock, and impending cardiopulmonary arrest are common presentations. Adding to the limited exposure of pediatric trainees to such events is the restriction on duty hours, the changing patterns of health care delivery and patient safety, as well as the ever-growing number of medical trainees. 3-4

A survey conducted in June 2016 of PGY-1 residents at this program at the end of their first year in residency showed that of 18 respondents, 10 (55%) had not participated in a rapid response or code on the inpatient floor in the previous 11 months. While all had participated in at least one mock code in the simulation center, only 11 (61%) were able to be the designated team leader in a resuscitation scenario. This pattern has been shown elsewhere to persist outside of simulation education, with at least one survey showing only a small percentage of senior pediatric residents ever having led a resuscitation event in real-time.⁵ Furthermore, while all pediatric trainees at CHoR/VCU obtain PALS certification, studies have shown that retention of essential knowledge and skills obtained in these sessions deteriorates over time, indicating the need for frequent repetition.⁶

While there exists many examples of simulation education within pediatric residency programs, there is wide variability in content, audience, assessment methods, and sustainability models.⁷⁻⁹ Few have attempted to create a standardized curriculum for implementation across different pediatric residency programs.¹⁰ Based off proven need and off of existing examples, we have attempted to create a feasible simulation curriculum for our first-year pediatric residents aimed at providing instruction in effectively managing the first-five minutes of commonly encountered pediatric emergency scenarios.

Objectives

- Increase the amount of simulation education experience
- Each learner would function as team leader twice per year
- Focus on the first five minutes of a resuscitation event
- Improve team communication skills during stressful events
- Evaluate how learners progress over the course of the year
- Gauge attitudes towards simulation education
- Gauge attitudes towards resuscitation skills

Methods and Materials

- Pre-simulation survey gauging attitudes
- 3-5 first year residents per session
- 9 sessions throughout PGY-1 year

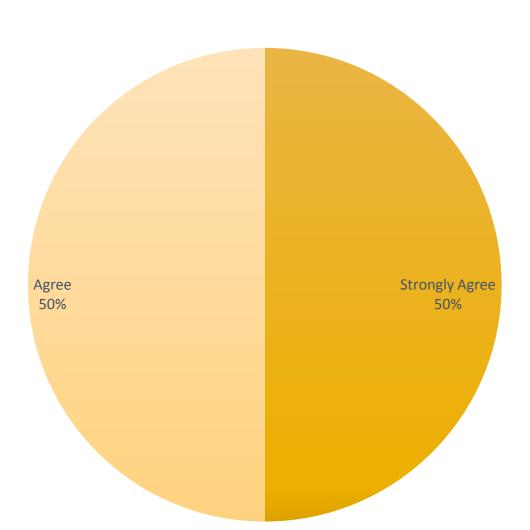
Day of:

- Pre-briefing session
- 5-10 minute emergency scenarios
 - Bronchiolitis
 - Septic shock
 - Supraventricular tachycardia
 - Seizure
 - Anaphylaxis
- Debriefing
 - Advocacy/inquiry method
 - GTSC
- Mayo High Performance Teamwork Scale

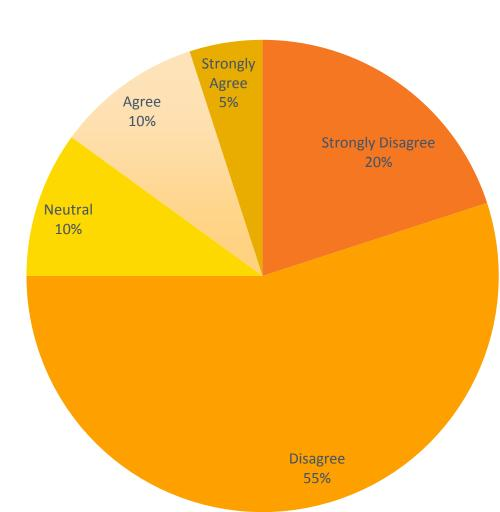
Results

A 12 question survey was sent out to each categorical and medicine/pediatric first-year resident to gauge attitudes towards resuscitation events and towards simulation education. We had 100% response rate. Each question utilized a 5-point Likert scale. Overall, the responses indicate a lack of comfort and preparedness for handling resuscitation events and indicated positive attitudes towards simulation education.

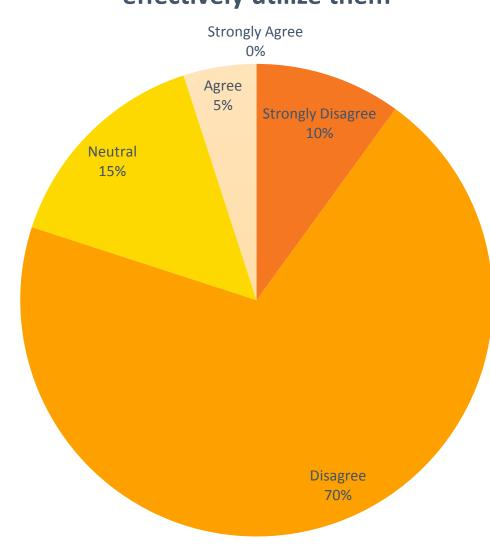




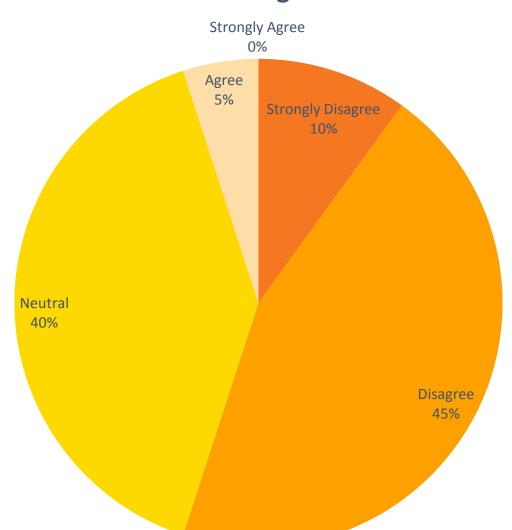




I understand what various resources are available during a code event and can effectively utilize them



I can effectively organize a team and manage and distribute tasks during a resuscitation event



Discussion

Each categorical pediatric PGY-1 resident was scheduled into two separate simulation sessions this year, achieving our main objective of increasing simulation exposure for first-year pediatric residents. Each resident's individual session was separated by at least two months, with most resident's first session occurring in the first half of the year and second session in the second half of the year. First-year medicine/pediatric residents were unable to be scheduled into any session given their increased schedule restrictions.

The first obstacle to implementing this new curriculum was writing novel simulation scenarios to capture the events that typically occur in the first five minutes of common pediatric emergency scenarios. The scenarios went through several revisions and test-runs before being implemented with our intended learners throughout the year. We easily complete up to five scenarios in a 3 hour session, leaving ample time for discussion and debriefing. The shorter 5-minute scenarios have been well-received and have frequently been reported as "realistic" and "reflective" of what is seen on the inpatient wards. Much of learner feedback occurs in real-time during debriefing, but also through an evaluation form completed at the end of each session. Further assessment of learner attitudes requires completion of an end-of-year survey.

Evaluating learner progression throughout the course of the simulation curriculum is challenging. Direct observation by instructors as learners navigate the scenarios is one means; however, this is subjective and comparisons over time are difficult. We attempted to measure completion rate of critical tasks as well as measure the time elapsed until accurate implementation of these tasks. This data was collected through video review of the recorded simulation sessions. Differences in the order of seconds within a five minute scenario may prove insignificant to measure learner acquisition of knowledge or skills. In terms of teamwork and communication, we are using the Mayo teamwork assessment scale and will be eager to gauge learner perception of these important objectives at the completion of this year.

Moving forward, we would like to expand simulation education to PGY-2 and 3 levels, creating scenarios tailored to the increased responsibilities of a senior resident. We would like to continue our focus on teamwork and communication and will be looking to use validated assessment methods and will inquire whether these assessments can accurately reflect quality in simulation education.

References

- 1. Goldman RD, Ho K, Peterson R, Kissoon N. Bridging the knowledge-resuscitation gap for children: Still a long way to go. *Paediatric Child Health*. 2007;12(6):485-489
- 2. Schoenfeld PS, Baker MD. Management of cardiopulmonary and trauma resuscitation in the pediatric emergency department. *Pediatrics*. 1993;91(4):726-729
- 3. Mills DM, Williams DC, Dobson JV. Simulation training as a mechanism for procedural and resuscitation education for pediatric residents: a systematic review. *Hospital Pediatrics*. 2013;3(2):167-176
- 4. Ojha R, Liu A, Rai D, Nanan R. Review of simulation in pediatrics: the evolution of a revolution. *Front Pediatr.* 2015;3(106)
- 5. Hunt EA, Patel S, Ver K, Shaffner DH, Pronovost PJ. Survey of pediatric resident experiences with resuscitation training and attendance at actual cardiopulmonary arrests. *Pediatr Crit Care Med.* 2009;10(1):96-105 6. White JRM, Shugerman R, Brownlee C, et al. Performance of advanced resuscitation skills by pediatric housestaff.
- Arch Pediatr Adolesc Med. 1998;152(12):1232-1235

 7. Sam J, Pierse M, Al-Qahtani A, Cheng A. Implementation and evaluation of a simulation curriculum for paediatric
- residency programs including just-in time in-situ mock codes. *Paediatric Child Health.* 2012;17(2):e16-e20 8. Couloures KG, Allen C. Use of simulation to improve cardiopulmonary resuscitation performance and code team
- communication for pediatric residents. *MedEdPORTAL Publications*. 2017;13:10555

 9. Tofil NM, White ML, Manzella B, McGill D, Zinkan L. Initiation of a pediatric mock code program at a children's
- hospital. *Med Teach* 2009;31:e241-247 10. Stone K, Reid J, Caglar D, Christensen A, Strelitz B, Zhou L, Quan L. Increasing pediatric resident simulated resuscitation performance: a standardized simulation-based curriculum. *Resuscitation*. 2014;85(8):1099-1105