Running coupling in SU(2) gauge theory with two adjoint fermions

Jarno Rantaharju,^{1,*} Teemu Rantalaiho,^{2,†} Kari Rummukainen,^{2,‡} and Kimmo Tuominen^{2,§}

¹CP3-Origins, IFK and IMADA, University of Southern Denmark, Campusvej 55,

Odense M, DK-5230, Denmark and RIKEN Advanced Institute of Computational Science,

²Department of Physics and Helsinki Institute of Physics,

P.O. Box 64, Helsinki FI-00014, Finland

(Received 18 November 2015; revised manuscript received 29 March 2016; published 25 May 2016)

We study SU(2) gauge theory with two Dirac fermions in the adjoint representation of the gauge group on the lattice. Using clover improved Wilson fermion action with hypercubic truncated stout smearing we perform simulations at larger coupling than before. We measure the evolution of the coupling constant using the step scaling method with the Schrödinger functional and study the remaining discretization effects. At weak coupling we observe significant discretization effects, which make it difficult to obtain a fully controlled continuum limit. Nevertheless, the data remains consistent with the existence of a fixed point in the interval $2.2 \leq g^{*2} \leq 3$. We also measure the anomalous dimension and find that its value at the fixed point is $\gamma^* \simeq 0.2 \pm 0.03$.

DOI: 10.1103/PhysRevD.93.094509

I. INTRODUCTION

Quantitative determination of the vacuum phase of an $SU(N_c)$ gauge theory with massless fermions as a function of the number of colors, N_c , flavors, N_f , and fermion representations provides a challenge for solving nonperturbative strong dynamics. Of particular interest is the location of the conformal window, i.e. the range of values of N_f for given N_c 's and fermion representation, where the theory has a nontrivial infrared fixed point (IRFP) governing the large distance behavior of the theory.

To concretize, consider the two-loop beta function

$$\beta(g^2) = \frac{dg^2}{d\log\mu^2} = -\frac{\beta_1}{16\pi^2}g^4 - \frac{\beta_2}{(16\pi^2)^2}g^6, \quad (1)$$

for a fixed value of N_c and massless quarks transforming under some representation \mathcal{R} of $SU(N_c)$. First, at small enough N_f 's the physics is QCD-like and $\beta(g^2)$ is negative for all values of the coupling and at low energy strong $SU(N_c)$ dynamics induces formation of a quark-antiquark condensate breaking the chiral symmetry. On the other hand, the asymptotic freedom is lost above $N_f = N_{f,0}$, as determined by the vanishing of the one-loop coefficient of the beta function, $\beta_1(N_c, N_{f,0}) = 0$. In the region directly below this upper boundary, the theory is weakly coupled and one can establish the existence of a nontrivial IRFP rigorously by perturbation theory [1]. However, when N_f is decreased significantly from $N_{f,0}$, the fixed point shifts towards larger couplings, and the spontaneous formation of a chiral condensate may occur inhibiting the flow into the IRFP implied by the two-loop beta function. The value $N_{f,crit}$ where the transition from IRFP behavior to spontaneous chiral symmetry breaking takes place defines the location of the lower boundary of the conformal window, and must be determined by nonperturbative methods.

While the studies of the phase diagrams of gauge theories in general are motivated by intrinsic interest in strong dynamics, they also have applications in constructing models beyond the Standard Model. A prime example are the technicolor theories, where the electroweak symmetry is broken by a spontaneous chiral symmetry breaking of a strong interaction [2–5]. Over the last few years there has been significant interest in the exploration of quantum gauge theories with matter in fundamental or higher representation. Using various approximations, the location of the conformal window has been estimated and possible candidates for beyond the Standard Model theories have been identified [6]. Lattice simulations provide the only first principle method for a precise analysis of the nonperturbative properties of these theories.

In this work we study the SU(2) gauge field theory coupled to two massless fermions in the adjoint representation.¹ The lattice studies of this model were initiated in [18], and the first large scale simulations providing evidence for the existence of an IRFP were reported in [19,20]. These results have since then been confirmed by several studies of different collaborations [21–33]. Even though all

⁷⁻¹⁻²⁶ Minatojimaminamimachi, Kobe 650-0047, Japan

rantaharju@cp3.sdu.dk

[†]teemu.rantalaiho@helsinki.fi

^{*}kari.rummukainen@helsinki.fi

[§]kimmo.i.tuominen@helsinki.fi

¹In a related work, the existence of the infrared fixed point in SU(2) gauge theory with different numbers of fermions in the fundamental representation of the gauge group has been recently studied in [7–17].

JARNO RANTAHARJU et al.

studies so far favor the existence of an IRFP in this theory, the results should be interpreted carefully as the slow renormalization group evolution is masked by the discretization effects. In particular, the evolution of the coupling constant as a function of the energy scale is not yet known at a fully satisfactory level.

Implementation of the improved Wilson fermion into these studies was undertaken in [34]. Here we furthermore use hypercubic stout (HEX) smearing [35] in order to further reduce the discretization effects. Similar methods have been successfully applied to reduction of lattice artifacts in QCD simulations. We also extend the smearing to the gauge action. This allows us to run simulations at stronger couplings, which is necessary in order to reach the fixed point. We measure the running coupling using the Schrödinger functional method, and while we do not have full control of the continuum limit, the existence of a nontrivial infrared fixed point is clear. The results from the largest volumes (smallest lattice spacings) indicate that the IRFP is close to $g^2 \approx 2$. The result is in overall agreement with previous studies.

In addition to the existence of the IRFP, the obvious quantities of interest are the scheme independent values of physical observables at the fixed point. These include the slope of the beta function and the anomalous dimension γ of the quark mass operator $\bar{\psi}\psi$, which determines the running of the quark mass as

$$\mu \frac{dm(\mu)}{d\mu} = -\gamma(g^2)m(\mu). \tag{2}$$

The anomalous dimension γ is phenomenologically interesting for extended technicolor model building, where the fermion masses are produced by the technicolor symmetry breaking. The mass anomalous dimension γ^* of a quasistable IRFP together with the running of the coupling determines the physical fermion masses. We measure the mass anomalous dimension in our simulations and find a relatively small value $\gamma^* \simeq 0.2$ at the fixed point.

The paper is organized as follows: in Sec. II we introduce the details of the lattice model we use. In Secs. III and IV we discuss the running coupling and the anomalous dimension respectively and present the results obtained from the simulations. In Sec. V we present our conclusions and outlook.

II. THE LATTICE MODEL

The model is defined by the action

$$S = S_G + S_F, \tag{3}$$

where S_G is a partially smeared Wilson plaquette action and S_F is the clover improved Wilson fermion action with smeared gauge links. We use hypercubic truncated stout smearing (HEX smearing) [35], which helps to reduce the

discretization errors and allows simulations at larger couplings than unsmeared action does.

The smeared links are calculated in three sequential stout smearing steps, each limited to the directions that are orthogonal to those in the previous steps:

$$\begin{split} \bar{V}_{x,\mu;\nu,\rho} &= \mathsf{P}\bigg(\frac{\alpha_3}{2}\sum_{\pm\eta\neq\mu,\nu,\rho}U_{x,\eta}U_{x+\hat{\eta},\mu}U_{x+\hat{\mu},\eta}^{\dagger}U_{x,\mu}^{\dagger}\bigg)U_{x,\mu},\\ \tilde{V}_{x,\mu;\nu} &= \mathsf{P}\bigg(\frac{\alpha_2}{4}\sum_{\pm\rho\neq\mu,\nu}\bar{V}_{x,\rho;\nu,\mu}\bar{V}_{x+\hat{\rho},\mu;\nu,\rho}\bar{V}_{x+\hat{\mu},\rho;\mu,\nu}^{\dagger}U_{x,\mu}^{\dagger}\bigg)U_{x,\mu},\\ V_{x,\mu} &= \mathsf{P}\bigg(\frac{\alpha_1}{6}\sum_{\pm\nu\neq\mu}\tilde{V}_{x,\nu;\mu}\tilde{V}_{x+\hat{\nu},\mu;\nu}\tilde{V}_{x+\hat{\mu},\nu;\mu}^{\dagger}U_{x,\mu}^{\dagger}\bigg)U_{x,\mu},\end{split}$$

where

 \mathcal{L}_{x}

$$P(U) = \exp\left[U - U^{\dagger} - \frac{1}{2}Tr(U - U^{\dagger})\right]$$
(4)

projects the argument to SU(2), and the convention $U_{x,-\mu} = U^{\dagger}_{x-\hat{\mu},\mu}$ is used.

The smearing parameters α_1 , α_2 and α_3 were determined by maximizing the expectation value of the smeared plaquette $P = \langle \text{Tr}(V_{\mu\nu}(x)) \rangle$ in simulations with 500 trajectories at L/a = 6, $\beta = 3$ and $\kappa = 0.126$. This yields the values $\alpha_1 = 0.78$, $\alpha_2 = 0.61$ and $\alpha_3 = 0.35$, which are close to the standard tree-level values [35].

The gauge action is a mixture of single-plaquette Wilson actions with smeared and unsmeared gauge links:

$$S_{G} = \beta_{L} \sum_{x;\mu < \nu} (1 - c_{g}) \mathcal{L}_{x,\mu\nu}(U) + c_{g} \mathcal{L}_{x,\mu\nu}(V)$$

$$_{\mu\nu}(U) = 1 - \frac{1}{2} \operatorname{Tr}[U_{x,\mu} U_{x+\hat{\mu},\nu} U_{x+\hat{\nu},\mu}^{\dagger} U_{x,\nu}^{\dagger}], \qquad (5)$$

where $\beta_L = 4/g_0^2$. Using partially smeared action enables us to run simulations at stronger physical couplings, as was observed in [28]. The properties of the gauge action are not sensitive to the precise value of c_g , and for concreteness we choose here $c_g = 0.5$.

The fermions belong to the adjoint (three-dimensional) representation of SU(2). We use the Wilson-clover fermion action

$$S_F = a^4 \sum_{x} \left[\bar{\psi}(x) (i\mathcal{D}_W + m_0) \psi(x) + ac_{sw} \bar{\psi}(x) \frac{i}{4} \sigma_{\mu\nu} F_{\mu\nu}(x) \psi(x) \right]$$

where D_W is the standard Wilson Dirac operator. The gauge link matrices appearing in S_f are in the adjoint representation, which are constructed from the smeared matrices $V_{x,\mu}$ as follows: RUNNING COUPLING IN SU(2) GAUGE THEORY WITH ...

$$\tilde{U}_{x,\mu}^{a,b} = \frac{1}{2} \operatorname{Tr}[\sigma^a V_{x,\mu} \sigma^b V_{x,\mu}^{\dagger}].$$
(6)

The full action is conventionally parametrized in terms of the bare coupling $\beta_L = 4/g_0^2$, the hopping parameter $\kappa = 1/(2m_0 + 8)$ and the Sheikholeslami-Wohlert clover coefficient c_{sw} . We use the tree-level clover coefficient $c_{sw} = 1$, which is expected to be a good approximation with smeared gauge links [28,35,36]. We verified the validity of this assumption by measuring the nonperturbative clover coefficient at small volume using the Schrödinger functional tuning method [37]. We find results consistent with the tree-level value even at small values of β_L .

With unsmeared Wilson fermions this model exhibits a lattice bulk phase transition at large bare coupling, see e.g. [19]. Such a transition is generally signaled by a discontinuity in both the plaquette expectation value and the quark mass with respect to κ . Along the critical line $\beta_L(\kappa_c)$, where the partially conserved axial-vector current (PCAC) quark mass vanishes, towards larger bare couplings, this discontinuity borders the strong coupling region where zero quark mass cannot be reached. Consequently, in this strong coupling region physical results are not expected. The utility of the smearing of the fermion and gauge actions is that it moves this bulk transition to larger couplings, expanding the range of parameter values available for measurements.

We measure both the anomalous dimension and the running coupling with the Schrödinger functional method [37–40]. We consider a lattice of linear dimension L, whose volume $V = L^4 = (Na)^4$. The spatial boundary conditions for the gauge and fermion fields are periodic, while the spatial components of the gauge link matrices at time slices t = 0 and t = L are set to constant values, described in detail in the next section. The fermion fields vanish at t = 0, L time slices. These boundary conditions remove the fermion zero modes and allow simulations at vanishing physical quark masses, which we use here in all of our production runs.

The Wilson fermion action breaks chiral symmetry and requires additive renormalization of the quark mass. Thus, in order to simulate massless theory, we need to determine the critical bare mass [or $\kappa_c(\beta_L)$] where the physical quark mass vanishes. We define the quark mass *M* through the lattice PCAC relation [41]

$$aM(t) = \frac{1}{4} \frac{(\partial_t^* + \partial_t) f_A(t)}{f_P(t)} \tag{7}$$

$$=\frac{1}{4}\frac{f_A(t+a) - f_A(t-a)}{f_P(t)}$$
(8)

and we define κ_c as the value of the parameter κ where M(t = L/2) vanishes. The pseudoscalar current and density correlation functions are

TABLE I. Parameter κ used in the simulations and the PCAC mass at each $\beta_L = 4/g_0^2$ and the number of measurements performed on the largest lattice.

β_L	κ_c	aM(L/2)	$N_{ m traj}$	
8	0.125842	-4(1)e-6	118557	
6	0.126251	-8.0(4)e-5	72865	
5	0.126647	-1.04(3)e-4	134378	
4	0.127352	9.9(4)e-5	145775	
2	0.132309	1.3(1)e-4	151203	
1.5	0.136362	-3.3(2)e-4	191039	
1.3	0.13903	-9.8(3)e-4	170864	
1.2	0.14073	-9.5(2)e-4	158828	
1.1	0.142812	-1.83(4)e-3	170602	
1.05	0.14395	-4.22(4)e-3	128207	
1	0.145344	-6.4(1)e-3	35837	

$$f_A(t) = \frac{-a^6}{3L^6} \sum_{\mathbf{y}, \mathbf{z}} A_0^a(\mathbf{x}, t) \bar{\zeta}(\mathbf{y}) \gamma_5 \frac{1}{2} \sigma^a \zeta(\mathbf{z})$$
(9)

$$f_P(t) = \frac{-a^6}{3L^6} \sum_{\mathbf{y}, \mathbf{z}} P^a(\mathbf{x}, t) \bar{\zeta}(\mathbf{y}) \gamma_5 \frac{1}{2} \sigma^a \zeta(\mathbf{z}) \rangle, \quad (10)$$

where ζ and $\overline{\zeta}$ are boundary quark sources at t = 0, and the axial current and density can be expressed as

$$A^a_\mu(x) = \bar{\psi}(x)\gamma_\mu\gamma_5 \frac{1}{2}\sigma^a\psi(x) \tag{11}$$

$$P^{a}(x) = \bar{\psi}(x)\gamma_{5}\frac{1}{2}\sigma^{a}\psi(x).$$
(12)

Here σ^a is a Pauli matrix acting on the flavor indices of the quark fields.

To find κ_c we measure the mass at three to seven values of κ on lattices of size L/a = 16 and interpolate to find where the mass is zero. The values of κ_c used in the simulations are given in Table I. We have also investigated the mass dependence of the measured coupling by reweighting it to the value of κ where the mass is zero on the largest lattice, L = 20. However, this reweighting has a negligible effect on all our measurements and we only show the unreweighted data. We observe no sign of a bulk first order transition even for the strongest lattice couplings.

We note that in addition to the clover term, there are order *a* improvement terms that can be added to the action at the timelike boundaries of the lattice [34,42] and to the axial current correlator f_A [41]. Since we have chosen to use the tree-level value for the clover coefficient c_{sw} , improving the step scaling function only to the first order in g^2 , we have consistently chosen to leave these improvements to the tree level, where they have no effect.

The simulations are done using the hybrid Monte Carlo algorithm with the second order Omelyan integrator [43,44] and the chronological initial condition for the fermion matrix inversion [45]. The length of the trajectory is fixed to two units and the step size is tuned so that the acceptance rate is at least 80%. The measurements are taken after every trajectory and the number of trajectories in each simulation varies up to 200,000.

The fermion matrix inversion is accelerated using the Hasenbusch method on lattices of the size of L/a = 12 and larger [46,47]. The intermediate Hasenbusch mass parameter is chosen to be $m_0 = \sqrt[4]{\lambda_L \lambda_l}$, where λ_L and λ_l are estimates of the largest and the smallest eigenvalue of the two-flavor fermion matrix $M^{\dagger}M$ [47]. The eigenvalues are measured from short runs with each β and L. For the largest lattices, L/a = 20 and 24, we split the fermion matrix into three parts and choose the shifts as $m_0 = \sqrt[6]{\lambda_L \lambda_l}$ and $m_1 = \sqrt[6]{\lambda_L \lambda_l^2}$.

III. EVOLUTION OF THE COUPLING CONSTANT

The Schrödinger functional method for measuring the coupling constant is based on a background field induced by boundary conditions. Explicitly, the spatial gauge link matrix boundary conditions are

$$U_i(\mathbf{x}, t=0) = e^{-i\eta\sigma_3 a/L},\tag{13}$$

$$U_i(\mathbf{x}, t = L) = e^{-i(\pi - \eta)\sigma_3 a/L},$$
(14)

with $\eta = 0.25\pi$. The fermion fields are set to zero at the temporal boundaries and have twisted periodic boundary conditions in the spatial directions: $\psi(x + L\hat{i}) = \exp(i\pi/5)\psi(x)$.

The coupling constant is defined as the response of the system to the change of the background field:

$$\left\langle \frac{\partial S}{\partial \eta} \right\rangle = \frac{k}{g^2}.$$
 (15)

Here k is a known function of L/a and η [39]. The measured values of $g^2(L/a, \beta_L)$ are given in Table II and shown in Fig. 1. In Fig. 2 we zoom to the two smallest couplings (large β_L); it is clear that at large enough volumes $(L/a \gtrsim 10)$ the points here reproduce perturbation theory, while smaller volumes deviate from it.

It has been shown that the boundary conditions (15) for adjoint SU(2) fermions generate rather large finite volume effects. These can be reduced by halving the boundary angle to $\eta = 0.125\pi$ [48–50]. However, this reduces the magnitude of the background field and makes the measurement considerably noisier, and thus we retain the boundary conditions in Eqs. (13) and (14).

The running of the coupling is quantified by the step scaling function $\sigma(u, s)$, which describes the change of the measured coupling when the linear size of the system is changed from *L* to *sL* while keeping the bare coupling g_0^2 constant [37]:

TABLE II. The measured values of g^2 at each $\beta_L = 4/g_0^2$ and L/a.

β_L	L/a = 6	L/a = 8	L/a = 10
8	0.4992(3)	0.5040(4)	0.5079(5)
6	0.6626(3)	0.6716(6)	0.6755(4)
5	0.7900(5)	0.8015(5)	0.8066(6)
4	0.9756(8)	0.989(1)	0.996(1)
2	1.851(3)	1.870(5)	1.879(5)
1.5	2.518(3)	2.518(6)	2.515(9)
1.3	3.026(7)	3.03(1)	3.004(10)
1.2	3.421(10)	3.39(2)	3.38(1)
1.1	4.05(2)	4.00(3)	3.99(2)
1.05	4.62(4)	4.44(4)	4.38(2)
1	5.90(6)	5.36(4)	5.13(3)
β_L	L/a = 12	L/a = 16	L/a = 20
1.2	L/ u = 12	L/u = 10	L/u = 20
8	0.5091(4)	0.5115(8)	$\frac{274 - 26}{0.5126(7)}$
		,	,
8	0.5091(4)	0.5115(8)	0.5126(7)
8 6	0.5091(4) 0.6783(6)	0.5115(8) 0.6810(6)	0.5126(7) 0.684(1)
8 6 5	0.5091(4) 0.6783(6) 0.8112(6)	0.5115(8) 0.6810(6) 0.816(1)	0.5126(7) 0.684(1) 0.815(1)
8 6 5 4	0.5091(4) 0.6783(6) 0.8112(6) 1.000(2)	0.5115(8) 0.6810(6) 0.816(1) 1.007(2)	0.5126(7) 0.684(1) 0.815(1) 1.007(2)
8 6 5 4 2	0.5091(4) 0.6783(6) 0.8112(6) 1.000(2) 1.880(5)	0.5115(8) 0.6810(6) 0.816(1) 1.007(2) 1.883(6)	0.5126(7) 0.684(1) 0.815(1) 1.007(2) 1.888(5)
8 6 5 4 2 1.5	0.5091(4) 0.6783(6) 0.8112(6) 1.000(2) 1.880(5) 2.510(8)	0.5115(8) 0.6810(6) 0.816(1) 1.007(2) 1.883(6) 2.504(10)	0.5126(7) 0.684(1) 0.815(1) 1.007(2) 1.888(5) 2.508(9)
8 6 5 4 2 1.5 1.3	0.5091(4) 0.6783(6) 0.8112(6) 1.000(2) 1.880(5) 2.510(8) 3.00(1)	0.5115(8) 0.6810(6) 0.816(1) 1.007(2) 1.883(6) 2.504(10) 2.96(1)	0.5126(7) 0.684(1) 0.815(1) 1.007(2) 1.888(5) 2.508(9) 2.94(2)
8 6 5 4 2 1.5 1.3 1.2	0.5091(4) 0.6783(6) 0.8112(6) 1.000(2) 1.880(5) 2.510(8) 3.00(1) 3.36(2)	0.5115(8) 0.6810(6) 0.816(1) 1.007(2) 1.883(6) 2.504(10) 2.96(1) 3.30(2)	0.5126(7) 0.684(1) 0.815(1) 1.007(2) 1.888(5) 2.508(9) 2.94(2) 3.28(2)

$$\Sigma(u, s, L/a) = g^2(g_0^2, sL/a)|_{u=g^2(g_0^2, L/a)}$$
(16)

$$\sigma(u,s) = \lim_{a/L \to 0} \Sigma(u,s,L/a).$$
(17)

We use s = 2 and obtain the continuum limit from measurements at L/a = 6, 8 and 10, pairing these with

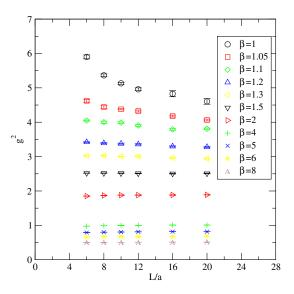


FIG. 1. The measured values of the Schrödinger functional coupling $g^2(g_0^2, L/a)$ against L/a at different β_L 's.

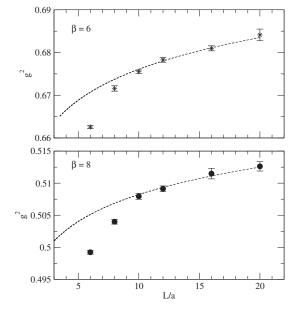


FIG. 2. $g^2(g_0^2, L/a)$ against L/a for $\beta_L = 6$ and 8, compared against the running of the coupling in two-loop perturbation theory (the dashed lines).

lattices with L/a = 12, 16 and 20. In Fig. 3 we show the scaled step scaling function $\Sigma(u, 2, L/a)/u$. At weak coupling the largest volume measurements agree very well with the universal perturbative two-loop result, but smaller volumes deviate from it significantly. This can be understood from the behavior of the measurements of the coupling in Fig. 2: from L/a = 10 upwards the measurments are compatible with two-loop perturbation theory, but at smaller volumes there is significant deviation. At

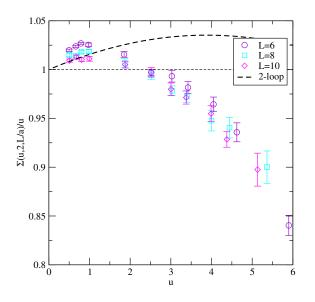


FIG. 3. The scaled lattice step scaling function $\Sigma(g^2, 2, L/a)/g^2 = g^2(g_0^2, 2L/a)/g^2(g_0^2, L/a)$ calculated directly from the data in Table II. For comparison, the black dashed line gives the continuum two-loop perturbative result.

couplings $u \gtrsim 2$ this systematic difference between large and small volumes is not apparent. Nevertheless, it is evident that the measurements already point towards a fixed point at around $g^2 \sim 2-3$.

The proper continuum extrapolation of the step scaling function in Eq. (17) requires that the measurements at different L/a and 2L/a pairs are done at the same value of $u = g^2(g_0^2, L/a)$. However, for simplicity, the measurements of g^2 are done at a fixed set of bare couplings $\beta_L = 4/g_0^2$. We use here two different methods, the widely used interpolation of the coupling $g^2(g_0^2, L/a)$ and a new method using a polynomial fit ansatz to step scaling, in order to enable taking the continuum limit.

A. Interpolation of $g^2(g_0^2, L/2)$

The first method is based on interpolation of the measurements at each lattice size L/a by fitting to a function of g_0^2 . We use here a rational interpolating function [10]

$$g^{2}(g_{0}^{2}, L/a) = g_{0}^{2} \frac{1 + \sum_{i=1}^{n} a_{i}g_{0}^{2}}{1 + \sum_{i=1}^{m} b_{i}g_{0}^{2}}$$
(18)

with n = m = 3. These values were chosen to minimize the combined χ^2 over degrees of freedom (d.o.f.), calculated from the sum of χ^2 and degrees of freedom for each lattice size. The values of χ^2 are given in Table III. The stability of the interpolation is estimated by reducing *n* or *m* by one and repeating the analysis.

The interpolating function enables us to calculate the step scaling at any value of $u = g^2(g_0^2, L/a)$ within the interpolation range and enables us to obtain the continuum limit using the three L/a values available. We perform the continuum extrapolation by fitting the data to a function of the form

$$\Sigma(u, 2, L/a) = \sigma(u, 2) + c(u)(L/a)^{-2}.$$
 (19)

To propagate the error consistently throughout the analysis we divide the data into 40 jackknife blocks and perform the analysis separately on the blocks. The final continuum extrapolated $\sigma(u, 2)/u$ is shown in Fig. 4, together with the step scaling function $\Sigma(u, 2, 10)$ obtained from the largest volume alone. Due to the too large values of Σ at small volumes and weak coupling, the continuum limit at small couplings deviates significantly from the perturbative value. This deviation vanishes at $L/a \approx 10$, as is evidenced by Fig. 2. Therefore, we expect the L/a = 10 result to be

TABLE III. The values of $\chi^2/d.o.f.$ for each lattice size L/a.

L/a	6	8	10	12	16	20	combined
$\chi^2/d.o.f.$	0.140	0.863	0.565	0.381	0.268	0.738	0.738

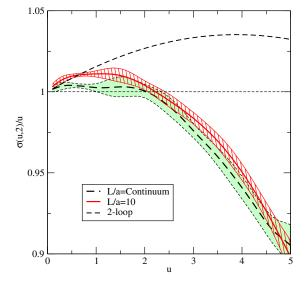


FIG. 4. The scaled step scaling function $\sigma(u, 2)/u$, $u = g^2$, using only the largest volume pairs (L/a = 10 and 20) (the red hashed band) and with continuum extrapolation (the green shaded band). The black dashed curve shows the universal two-loop perturbative result.

actually closer to the true continuum result than the result from the extrapolation. At couplings $u \gtrsim 2.5$ the continuum limit and the L/a = 10 result agree remarkably well.

Because the lattices with L/a < 10 show significant finite volume effects at small coupling, it would be preferable to use only lattices larger than this in the continuum limit extrapolation. In order to test this we have also analyzed the step scaling with a factor of 1.6, using L/a pairs (10,16) and (12.5,20). The "measurements" at L/a = 12.5 were synthesized from existing measurements, using either linear interpolation with L/a =12 and 16 or quadratic interpolation using L/a = 10, 12 and 16, with negligible differences. While this method works in principle, in practice the lever arm from 10 to 12.5 is so short that the continuum limit becomes very unstable and does not give a useful result. In conclusion, a stable continuum limit would require simulations done at significantly larger volumes.

The results indicate a fixed point close to $g^{*2} = 2...3$. Using only L/a = 10 results, the fixed point is at $g^{*2} = 2.2(2)^{+0.6}_{-0.4}$, where the first error estimate gives the statistical error and the second includes estimated systematic error from the rational interpolation. However, the continuum limit result tells us only that the fixed point is somewhere below $g^2 \sim 3$, see Fig. 4.

B. Power series ansatz

The true β function is a smooth function of g^2 and, at small coupling, its behavior is determined by the perturbative part, which can be expanded in a power series of the coupling g^2 . This motivates us to try a different type of continuum extrapolation: because both $\sigma(u)$ and its discretization errors are smooth functions of u, we express them as truncated power series. This enables us to do a single fit to the step scaling data gathered at different couplings and lattice sizes. Concretely, the fit function has the form

$$\sigma(u, 2) = 1 + \sum_{i=1}^{n} c_{i} u^{i}$$

$$\Sigma(u, 2, a/L) = \sigma(u, 2) + \sum_{k=2}^{n_{a}} f_{k}(u) \frac{a^{k}}{L^{k}}$$

$$f_{k}(u) = \sum_{l=1}^{m_{k}} c_{k,l} u^{l},$$
(20)

where c_i and $c_{k,l}$ are the fit parameters. Because the discretization effects vanish as $u \to 0$, the expansion of f_k starts at u^1 .

Due to the universality of the two-loop β function we know exactly the u^0 , u^1 and u^2 terms in the step scaling function $\sigma(u)$. If the coefficients c_1 and c_2 are constrained to these universal values, we do not obtain an acceptable fit using only $O(a^2)$ discretization errors. This should not be surprising, considering the behavior of the data at small couplings, as described in the previous section.

However, the fitting procedure here allows us to include also subleading $O(a^3)$ discretization effects. When these are included we obtain good and robust fits with a varying number of fit parameters. In Fig. 5 we show two fits with $n_a = 3$ [i.e. we include $O(a^2)$ and $O(a^3)$ discretization

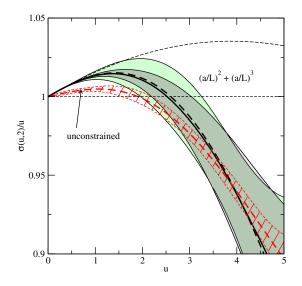


FIG. 5. The continuum step scaling function resulting from extrapolations of the type in Eq. (20). The shaded bands show the result when the fit is constrained by the universal β -function coefficients, where the wider band includes terms up to u^5 , the narrower band up to u^4 . The red hashed band shows the unconstrained result. For details, see the text.

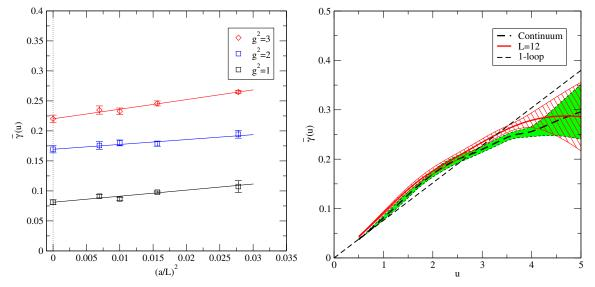


FIG. 6. The estimate for the mass anomalous dimension $\bar{\gamma}(u)$. (Left panel) Examples of the continuum extrapolation. (Right panel) The green shaded band shows the continuum limit of $\bar{\gamma}$, and the red hashed band shows the result using only the largest lattice size L/a = 12. The black dashed line gives the one-loop perturbative result.

errors]: the first fit is done with n = 4, $m_2 = 4$ and $m_3 = 2$, in total eight parameters, with χ^2 /d.o.f. $\approx 20/25$. The result is shown with a shaded band in Fig. 5. In the second fit we use n = 5, $m_2 = 5$ and $m_3 = 3$, all in all 11 parameters. The resulting fit has χ^2 /d.o.f. $\approx 18/22$, and is shown with a broader shaded band in the figure. The statistical error bands are obtained using jackknife analysis. The first fit is among the most constrained ones (i.e. the least number of fit parameters) producing an acceptable result. The second fit has more fit parameters and naturally produces a result which has wider statistical errors. However, the good match of the fits supports the overall stability of the fitting procedure.

By construction the above fits match the perturbative two-loop result perfectly at small u. If we do not constrain c_1 and c_2 to the known values but leave them as fit parameters, we obtain a result which is similar to the continuum limit obtained using the interpolation method, Fig. 4. In this case good χ^2 's [~19 with 25 degrees of freedom (d.o.f.)] is obtained using only $O(a^2)$ discretization errors. The resulting unconstrained curve is also shown in Fig. 5. The error band is considerably narrower due to less freedom [a missing $O(a^3)$ contribution] in the continuum extrapolation. If $O(a^3)$ errors are included here, the error band becomes so broad that the fit loses its predictive power.

Thus, the advantage of the truncated power series fit is that it easily allows us to constrain the continuum limit with the known β -function behavior. It is well controlled, enabling us to take into account some of the subleading discretization effects. It also avoids the interpolation step, Eq. (18). The disadvantage is that the step scaling function is modeled with a truncated power series in u, in this case up to u^4 or u^5 . However, we should keep in mind that the interpolating function, Eq. (18), also restricts the structure of the resulting step scaling function.² All in all, the result in Fig. 5 is obtained using eight parameters, whereas in the interpolation method $6 \times 6 = 36$ fit parameters were used.

Because the truncated series method gives more realistic behavior at small couplings, we take our final estimate from the first fit shown in Fig. 5. Here the fixed point coupling is now in the interval $2.2 \leq g^{*2} \leq 3$, with a best fit value at $g^{*2} \approx 2.5$. This range agrees with earlier results in Refs. [20,23]; however, in [28] a somewhat larger value $g^{*2} \approx 5$ (within the same scheme) is obtained. In Ref. [32] the fixed point was determined using the gradient flow, i.e. a different scheme, leading to the result $g^{*2} \approx 5.5$.

IV. ANOMALOUS DIMENSION

For the measurement of the anomalous dimension of the mass, the spatial gauge links are set to unity at temporal boundaries:

$$U_i(\mathbf{x}, t=0) = U_i(\mathbf{x}, t=L) = \mathbf{1}.$$
 (21)

The mass anomalous dimension γ is measured from the running of the pseudoscalar density renormalization constant [51,52]

²The use of the interpolating function can be avoided if the simulation parameters at different volumes are carefully tuned so that the measured couplings $u = g(g_0, L/a)$ are equal at each L/a. In this case Eq. (17) can be directly applied. This was the procedure followed in the original Schrödinger functional analysis by Luscher *et al.* [37].

TABLE IV. The measured values of Z_P at each β_L and L/a.

		1	1 2 7
L/a = 6	L/a = 8	L/a = 10	L/a = 12
0.9816(1)	0.9615(2)	0.9496(2)	0.9404(3)
0.9214(2)	0.8908(4)	0.8710(5)	0.8565(8)
0.7926(4)	0.7475(6)	0.7177(6)	0.6982(10)
0.7095(5)	0.658(1)	0.6254(7)	0.603(1)
0.6572(6)	0.6014(9)	0.5668(8)	0.548(2)
0.6222(5)	0.568(1)	0.537(1)	0.510(2)
0.5782(7)	0.5262(9)	0.4923(10)	0.467(2)
L/a =	16	L/a = 20	L/a = 24
0.9289	(6)	0.9185(8)	0.9123(9)
0.833(1)		0.820(1)	0.804(2)
0.665(2)	0.640(3)	0.623(4)
0.566()	2)	0.537(3)	0.522(3)
0.508(2)		0.485(2)	0.465(4)
0.472(2)	0.451(3)	0.429(3)
	$\frac{0.9816(1)}{0.9214(2)}$ $\frac{0.9214(2)}{0.7926(4)}$ $\frac{0.7095(5)}{0.6572(6)}$ $\frac{0.6572(6)}{0.5782(7)}$ $\frac{L/a}{0.9289}$ $\frac{0.833(0.665(2))}{0.566(2)}$	$\begin{array}{c c} 0.9816(1) & 0.9615(2) \\ 0.9214(2) & 0.8908(4) \\ 0.7926(4) & 0.7475(6) \\ 0.7095(5) & 0.658(1) \\ 0.6572(6) & 0.6014(9) \\ 0.6222(5) & 0.568(1) \\ 0.5782(7) & 0.5262(9) \\ \hline \\ \hline \\ L/a = 16 \\ \hline \\ 0.9289(6) \\ 0.833(1) \\ 0.665(2) \\ 0.566(2) \\ \hline \end{array}$	$\begin{array}{c cccc} 0.9816(1) & 0.9615(2) & 0.9496(2) \\ 0.9214(2) & 0.8908(4) & 0.8710(5) \\ 0.7926(4) & 0.7475(6) & 0.7177(6) \\ 0.7095(5) & 0.658(1) & 0.6254(7) \\ 0.6572(6) & 0.6014(9) & 0.5668(8) \\ 0.6222(5) & 0.568(1) & 0.537(1) \\ 0.5782(7) & 0.5262(9) & 0.4923(10) \\ \hline $L/a=16$ $L/a=20$ \\ \hline $0.9289(6)$ & 0.9185(8) \\ 0.833(1) & 0.820(1) \\ 0.665(2) & 0.640(3) \\ 0.566(2) & 0.537(3) \\ \hline $0.9287(3)$ \\ \hline $0.927(3)$ \\ \hline $0.927(3)$$

$$Z_P(L) = \frac{\sqrt{3f_1}}{f_P(L/2)},$$
(22)

where the correlation function $f_P(t)$ is given in Eq. (10) and is normalized using the boundary-to-boundary correlator

$$f_1 = \frac{-a^{12}}{3L^{12}} \sum_{\mathbf{u}, \mathbf{v}, \mathbf{y}, \mathbf{z}} \left\langle \bar{\zeta}'(\mathbf{u}) \gamma_5 \frac{1}{2} \sigma^a \zeta'(\mathbf{v}) \bar{\zeta}(\mathbf{y}) \gamma_5 \frac{1}{2} \sigma^a \zeta(\mathbf{z}) \right\rangle.$$
(23)

Since the mass step scaling measurement is less noisy than the coupling measurement, it is possible to use lattices of the size L = 24. The measured values of Z_P are given in Table IV.

Now we can define the mass step scaling function as [52]

$$\Sigma_P(u, s, L/a) = \frac{Z_P(g_0, sL/a)}{Z_P(g_0, L/a)}\Big|_{g^2(g_0, L/a) = u}$$
(24)

$$\sigma_P(u,s) = \lim_{a/L \to 0} \Sigma_P(u,s,L/a).$$
(25)

We choose s = 2 and find the continuum step scaling function σ_P by measuring Σ_P at L/a = 6, 8, 10 and 12 and performing a quadratic extrapolation.

The mass anomalous dimension can then be obtained from the mass step scaling function [51]. Denoting the function estimating the anomalous dimension $\gamma(u)$ by $\bar{\gamma}(u)$, we have

$$\bar{\gamma}(u) = -\frac{\log \sigma_P(u,s)}{\log s}.$$
(26)

The estimator $\bar{\gamma}(g^2)$ is exact only at a fixed point where $\beta(g^2)$ vanishes and deviates from the actual anomalous dimension when $\beta(g^2)$ is large.

TABLE V. The values of $\chi^2/d.o.f.$ for the interpolation of Z_P for each lattice size L/a.

L/a	6	8	10	12	16	20	24	Combined
$\chi^2/d.o.f.$	2.38	0.526	2.72	0.425	0.101	0.238	0.128	0.930

For the analysis of the mass step scaling, we fit the data to an interpolating function. In this case a simple polynomial function is sufficient,

$$Z_P(\beta_L, L/a) = 1 + \sum_{i=1}^n c_i g_0^{2i},$$
(27)

where the optimal χ^2 over degrees of freedom is given by n = 5. The χ^2 values for the fits are given in Table V. The systematic error from this step is estimated by reducing *n* by one and repeating the analysis.

We then calculate the mass step scaling function $\Sigma_P(u, s, L/a)$ in Eq. (24) at L/a = 6, 8, 10 and 12. The value for the coupling $u = g^2$ is obtained from the rational fit in Eq. (18). Finally, we calculate the estimating function $\bar{\gamma}(u, a/L)$ and find the continuum limit $\bar{\gamma}(u)$ by fitting to a function of the form $\bar{\gamma}(u, a/L) = \bar{\gamma}(u) + c(u)(a/L)^2$. The result is shown in Fig. 6.

At the fixed point we obtain the anomalous dimension $\gamma^* = 0.2 \pm 0.03$, where the dominant uncertainty comes from the location of the fixed point, $g^{*2} \approx 2.5^{+0.5}_{-0.3}$. As can be seen from Fig. 4, $\bar{\gamma}(u)$ is compatible with the perturbation theory within the range of *u* studied. However, in perturbation theory the IR fixed point typically happens at much larger coupling, and thus the anomalous dimension at the IRFP is correspondingly larger.

In Ref. [28] a larger result, $\gamma^* \approx 0.31(6)$, was obtained in the same scheme as used here. In Ref. [30] Patella used a different method to obtain again $\gamma^* \approx 0.37(2)$. In both of these cases the difference is in practice due to the larger value for the fixed point coupling.

V. CONCLUSIONS

In this paper we have presented the results of a lattice study of the SU(2) gauge theory with two fermions in the adjoint representation of the gauge group. On the lattice the theory has been formulated using a HEX smeared fermion action with tree-level improvement and a partially smeared plaquette gauge action. We expect this formulation to remove most of the O(a) errors and to alleviate the higher order errors and allow us to investigate the continuum limit.

We have measured the running coupling and the mass anomalous dimension in the Schrödinger functional scheme, using larger lattices than previous studies. Our results confirm the existence of a nontrivial infrared fixed point. The Schrödinger functional coupling at the fixed point is $g^{*2} \approx 2.5^{+0.5}_{-0.3}$. This agrees with the results in Refs. [20,23], however, in these studies no proper continuum limit was possible. DeGrand et al. [28] obtained $q^{*2} \simeq 5$, a substantially larger value than we, although with a large uncertainty. In each of these studies different lattice actions were used. Therefore, while in the continuum limit all should give the same answer, at finite lattice spacings and without reliable continuum limit the results may differ. Indeed, as we have observed here in Fig. 2, at $L/a \lesssim 10$ the finite volume (equivalent to finite lattice spacing in the Schrödinger functional scheme) effects remain substantial. This makes the standard continuum limit extrapolation of the step scaling function unreliable. We have also presented results from a continuum limit extrapolation using a truncated power series ansatz, which enables us to constrain the result with the universal two-loop perturbative β -function coefficients. Nevertheless, it may very well be that significantly larger volumes are needed for a reliable continuum result.

For the mass anomalous dimension at the fixed point we obtain $\gamma^* \simeq 0.2 \pm 0.03$. Here the error is dominated by the uncertainty of the fixed point coupling g^{*2} . In general, $\gamma(u)$ follows the perturbative result closely up to $g^2 \approx 4$.

ACKNOWLEDGMENTS

This work is supported by Academy of Finland Grants No. 267842, No. 134018 and No. 267286 and by Danish National Research Foundation Grant No. DNRF:90. J. R. acknowledges support from the Väisälä Foundation and T. R. from the Magnus Ehrnrooth Foundation. The simulations were performed at the Finnish IT Center for Science (CSC) in Espoo, Finland; on the Fermi supercomputer at Cineca in Bologna, Italy, under PRACE Project No. 2012071257; and on the K computer at Riken AICS in Kobe, Japan.

- T. Banks and A. Zaks, On the phase structure of vector-like gauge theories with massless fermions, Nucl. Phys. B196, 189 (1982).
- [2] S. Weinberg, Implications of dynamical symmetry breaking: An addendum, Phys. Rev. D 19, 1277 (1979);
 L. Susskind, Dynamics of spontaneous symmetry breaking in the Weinberg-Salam theory, Phys. Rev. D 20, 2619 (1979).
- [3] E. Eichten and K. D. Lane, Dynamical breaking of weak interaction symmetries, Phys. Lett. **90B**, 125 (1980).
- [4] C. T. Hill and E. H. Simmons, Strong dynamics and electroweak symmetry breaking, Phys. Rep. 381, 235 (2003); 390, 553(E) (2004).
- [5] F. Sannino, Dynamical Stabilization of the Fermi Scale: Phase Diagram of Strongly Coupled Theories for (Minimal) Walking Technicolor and Unparticles, SpringerBriefs in Physics (Springer, New York, 2012).
- [6] F. Sannino and K. Tuominen, Orientifold theory dynamics and symmetry breaking, Phys. Rev. D 71, 051901 (2005).
- [7] F. Bursa, L. Del Debbio, L. Keegan, C. Pica, and T. Pickup, Mass anomalous dimension and running of the coupling in SU(2) with six fundamental fermions, *Proc. Sci.*, LATTICE2010 (2010) 070 [arXiv:1010.0901].
- [8] H. Ohki, T. Aoyama, E. Itou, M. Kurachi, C.-J. D. Lin, H. Matsufuru, T. Onogi, E. Shintani *et al.*, Study of the scaling properties in SU(2) gauge theory with eight flavors, *Proc. Sci.*, LATTICE2010 (2010) 066 [arXiv:1011.0373].
- [9] G. Voronov, Lattice study of the extent of the conformal window in two-color Yang-Mills theory, *Proc. Sci.*, LAT-TICE2011 (2011) 093 [arXiv:1301.4141].
- [10] T. Karavirta, J. Rantaharju, K. Rummukainen, and K. Tuominen, Determining the conformal window: SU(2) gauge theory with $N_f = 4$, 6 and 10 fermion flavours, J. High Energy Phys. 05 (2012) 003.

- [11] G. Voronov, Two-color Schrödinger functional with sixflavors of stout-smeared Wilson fermions, *Proc. Sci.*, LATTICE2012 (2012) 039 [arXiv:1212.1376].
- [12] M. Hayakawa, K.-I. Ishikawa, S. Takeda, M. Tomii, and N. Yamada, Lattice Study on quantum-mechanical dynamics of two-color QCD with six light flavors, Phys. Rev. D 88, 094506 (2013).
- [13] M. Hayakawa, K.-I. Ishikawa, S. Takeda, and N. Yamada, Running coupling constant and mass anomalous dimension of six-flavor SU(2) gauge theory, Phys. Rev. D 88, 094504 (2013).
- [14] T. Appelquist *et al.*, Two-Color Gauge Theory with Novel Infrared Behavior, Phys. Rev. Lett. **112**, 111601 (2014).
- [15] H. Matsufuru, K. i. Nagai, and N. Yamada, SU(2) gauge theory with many flavors of domain-wall fermions, *Proc. Sci.*, LATTICE2014 (2014) 241.
- [16] A. Hietanen, R. Lewis, C. Pica, and F. Sannino, Fundamental composite Higgs dynamics on the lattice: SU(2) with two flavors, J. High Energy Phys. 07 (2014) 116.
- [17] A. Athenodorou, E. Bennett, G. Bergner, and B. Lucini, Infrared regime of SU(2) with one adjoint Dirac flavor, Phys. Rev. D 91, 114508 (2015).
- [18] S. Catterall and F. Sannino, Minimal walking on the lattice, Phys. Rev. D 76, 034504 (2007).
- [19] A. J. Hietanen, J. Rantaharju, K. Rummukainen, and K. Tuominen, Spectrum of SU(2) lattice gauge theory with two adjoint Dirac flavours, J. High Energy Phys. 05 (2009) 025.
- [20] A. J. Hietanen, K. Rummukainen, and K. Tuominen, Evolution of the coupling constant in SU(2) lattice gauge theory with two adjoint fermions, Phys. Rev. D 80, 094504 (2009).
- [21] L. Del Debbio, A. Patella, and C. Pica, Higher representations on the lattice: Numerical simulations, SU(2) with adjoint fermions, Phys. Rev. D 81, 094503 (2010).

- [22] S. Catterall, J. Giedt, F. Sannino, and J. Schneible, Phase diagram of SU(2) with 2 flavors of dynamical adjoint quarks, J. High Energy Phys. 11 (2008) 009.
- [23] F. Bursa, L. Del Debbio, L. Keegan, C. Pica, and T. Pickup, Mass anomalous dimension in SU(2) with two adjoint fermions, Phys. Rev. D 81, 014505 (2010).
- [24] L. Del Debbio, B. Lucini, A. Patella, C. Pica, and A. Rago, Conformal versus confining scenario in SU(2) with adjoint fermions, Phys. Rev. D 80, 074507 (2009).
- [25] L. Del Debbio, B. Lucini, A. Patella, C. Pica, and A. Rago, The infrared dynamics of minimal walking technicolor, Phys. Rev. D 82, 014510 (2010).
- [26] L. Del Debbio, B. Lucini, A. Patella, C. Pica, and A. Rago, Mesonic spectroscopy of minimal walking technicolor, Phys. Rev. D 82, 014509 (2010).
- [27] F. Bursa, L. D. Debbio, D. Henty, E. Kerrane, B. Lucini, A. Patella, C. Pica, T. Pickup, and A. Rago, Improved lattice spectroscopy of minimal walking technicolor, Phys. Rev. D 84, 034506 (2011).
- [28] T. DeGrand, Y. Shamir, and B. Svetitsky, Infrared fixed point in SU(2) gauge theory with adjoint fermions, Phys. Rev. D 83, 074507 (2011).
- [29] J. Giedt and E. Weinberg, Finite size scaling in minimal walking technicolor, Phys. Rev. D 85, 097503 (2012).
- [30] A. Patella, A precise determination of the $\bar{\psi}\psi$ anomalous dimension in conformal gauge theories, Phys. Rev. D **86**, 025006 (2012).
- [31] J. Rantaharju, K. Rummukainen, and K. Tuominen, Running coupling in SU(2) with adjoint fermions, in *Proceedings of the KMI-GCOE Workshop on Strong Coupling Gauge Theories in the LHC Perspective (SCGT 12), Nagoya, Japan, 2012*, edited by Y. Aoki, T. Maskawa, and K. Yamawaki (World Scientific, Singapore, 2014), p. 443.
- [32] J. Rantaharju, Gradient flow coupling in the SU(2) gauge theory with two adjoint fermions, arXiv:1512.02793; The gradient flow coupling in minimal walking technicolor, *Proc. Sci.*, LATTICE2013 (2014) 084 [arXiv:1311.3719].
- [33] L. Del Debbio, B. Lucini, A. Patella, C. Pica, and A. Rago, Large volumes and spectroscopy of walking theories, Phys. Rev. D 93, 054505 (2016).
- [34] T. Karavirta, A. Mykkanen, J. Rantaharju, K. Rummukainen, and K. Tuominen, Nonperturbative improvement of SU(2) lattice gauge theory with adjoint or fundamental flavors, J. High Energy Phys. 06 (2011) 061.
- [35] S. Capitani, S. Durr, and C. Hoelbling, Rationale for UVfiltered clover fermions, J. High Energy Phys. 11 (2006) 028.
- [36] Y. Shamir, B. Svetitsky, and E. Yurkovsky, Improvement via hypercubic smearing in triplet and sextet QCD, Phys. Rev. D 83, 097502 (2011).
- [37] M. Luscher, R. Sommer, P. Weisz, and U. Wolff, A precise determination of the running coupling in the SU(3) Yang-Mills theory, Nucl. Phys. B413, 481 (1994).

- [38] M. Luscher, R. Narayanan, P. Weisz, and U. Wolff, The Schrödinger functional: A renormalizable probe for non-Abelian gauge theories, Nucl. Phys. B384, 168 (1992).
- [39] M. Luscher, R. Narayanan, R. Sommer, U. Wolff, and P. Weisz, Determination of the running coupling in the SU(2) Yang-Mills theory from first principles, Nucl. Phys. B, Proc. Suppl. **30**, 139 (1993).
- [40] M. D. Morte, R. Frezzotti, J. Heitger, J. Rolf, R. Sommer, and U. Wolff (ALPHA Collaboration), Computation of the strong coupling in QCD with two dynamical flavors, Nucl. Phys. B713, 378 (2005).
- [41] M. Luscher and P. Weisz, O(a) improvement of the axial current in lattice QCD to one loop order of perturbation theory, Nucl. Phys. **B479**, 429 (1996).
- [42] T. Karavirta, K. Tuominen, A.-M. Mykkanen, J. Rantaharju, and K. Rummukainen, Perturbative improvement of SU(2) gauge theory with two Wilson fermions in the adjoint representation, *Proc. Sci.*, LATTICE2010 (2010) 056 [arXiv:1011.2057].
- [43] I. P. Omelyan, I. M. Mryglod, and R. Folk, Symplectic analytically integrable decomposition algorithms: Classification, derivation, and application to molecular dynamics, quantum and celestial mechanics simulations, Comput. Phys. Commun. 151, 272 (2003).
- [44] T. Takaishi and P. de Forcrand, Testing and tuning new symplectic integrators for hybrid Monte Carlo algorithm in lattice QCD, Phys. Rev. E **73**, 036706 (2006).
- [45] R. C. Brower, T. Ivanenko, A. R. Levi, and K. N. Orginos, Chronological inversion method for the Dirac matrix in hybrid Monte Carlo, Nucl. Phys. B484, 353 (1997).
- [46] M. Hasenbusch and K. Jansen, Speeding up the hybrid Monte Carlo algorithm for dynamical fermions, Nucl. Phys. B, Proc. Suppl. **106–107**, 1076 (2002).
- [47] M. Hasenbusch and K. Jansen, Speeding up lattice QCD simulations with clover improved Wilson fermions, Nucl. Phys. B659, 299 (2003).
- [48] T. Karavirta, K. Tuominen, and K. Rummukainen, Perturbative improvement of the Schrödinger functional for lattice strong dynamics, Phys. Rev. D 85, 054506 (2012).
- [49] S. Sint and P. Vilaseca, Lattice artefacts in the Schrödinger functional coupling for strongly interacting theories, *Proc. Sci.*, LATTICE2012 (2012) 031 [arXiv:1211.0411].
- [50] A. Hietanen, T. Karavirta, and P. Vilaseca, Schrödinger functional boundary conditions and improvement for N > 3, J. High Energy Phys. 11 (2014) 074.
- [51] M. Della Morte, R. Hoffmann, F. Knechtli, J. Rolf, R. Sommer, I. Wetzorke, and U. Wolff (ALPHA Collaboration), Non-perturbative quark mass renormalization in two-flavor QCD, Nucl. Phys. B729, 117 (2005).
- [52] S. Capitani, M. Luscher, R. Sommer, and H. Wittig (ALPHA Collaboration), Nonperturbative quark mass renormalization in quenched lattice QCD, Nucl. Phys. B544, 669 (1999).