

# **Antibiotic consumption in nursing homes** of the Canton of Vaud: trends over the years 2009 – 2014

#### C. Plüss-Suard<sup>1</sup>, A. Niquille<sup>2</sup>, D. Héquet<sup>1,3</sup>, R. Pichon<sup>4</sup>, N. Widmer<sup>5</sup>, G. Zanetti<sup>1</sup>, O. Bugnon<sup>2,6</sup>, C. Petignat<sup>1,2</sup>

Hospital Preventive Medicine<sup>1</sup>, Lausanne University Hospital, Lausanne; Community pharmacy<sup>2</sup>, Department of ambulatory care & community medicine, University of Lausanne; Unité cantonale HPCI Vaud<sup>3</sup>, Lausanne; Pharmacie des Hôpitaux du Nord Vaudois et de la Broye<sup>4</sup>, Yverdon-les-Bains; Pharmacie des Hôpitaux de l'Est lémanique<sup>5</sup>, Vevey; Community pharmacy<sup>6</sup>, School of pharmaceutical sciences, University of Geneva, University of Lausanne, Switzerland

### Background

Excessive use of antibiotics in nursing homes was reported in several studies<sup>1-3</sup>. Surveillance of their use in nursing homes is essential to plan interventions fostering an appropriate use and to measure the impact of these interventions.

#### **Objectives**

#### **Primary outcome:**

to describe the antibiotic consumption in nursing homes of the **Canton of Vaud** 

Secondary outcome:

#### to examine whether the antibiotic consumption is correlated to methicillin-resistant Staphylococcus aureus (MRSA) colonization and to the urinary catheter use

# Methods

Data on the use of systemic antibiotics (class J01 of WHO Anatomical Therapeutic Chemical (ATC) system, 2015) were collected from the community pharmacies' annual invoice data including 16 nursing homes in 2009. The number of nursing homes in the database increased to 70 in 2014, representing 46% of all nursing homes of the Canton of Vaud and 54% of the available beds. Aggregated data were converted into defined daily doses (DDD) and antibiotic consumption expressed in number of defined daily doses per 1000 beds and per day. Proportion of urinary catheter use and MRSA carriage data were provided through a point prevalence study (2008, 2010, 2011 and 2015).

### Results

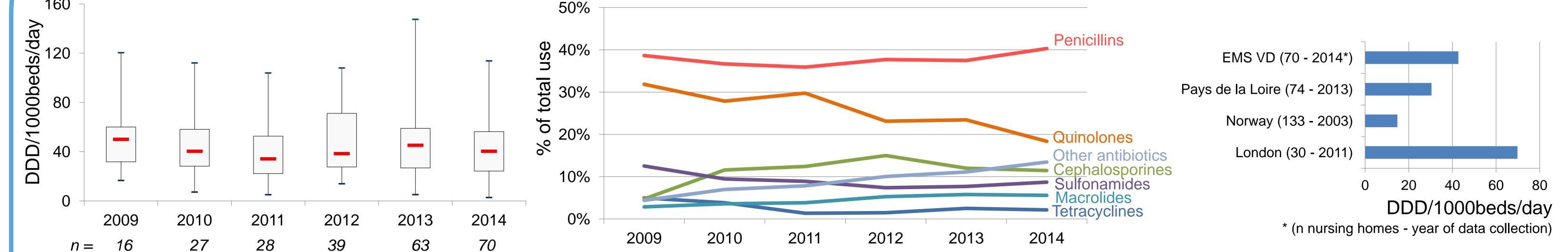
## **Primary outcome:**

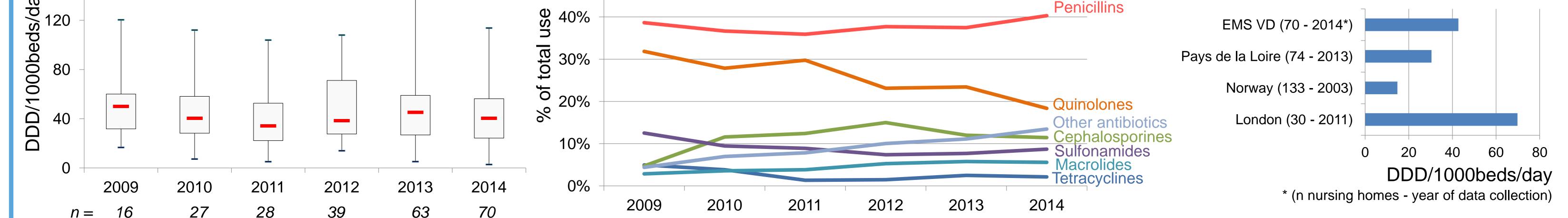
Total consumption of systemic antibiotics

#### Consumption of antibiotic families

Comparison with other studies







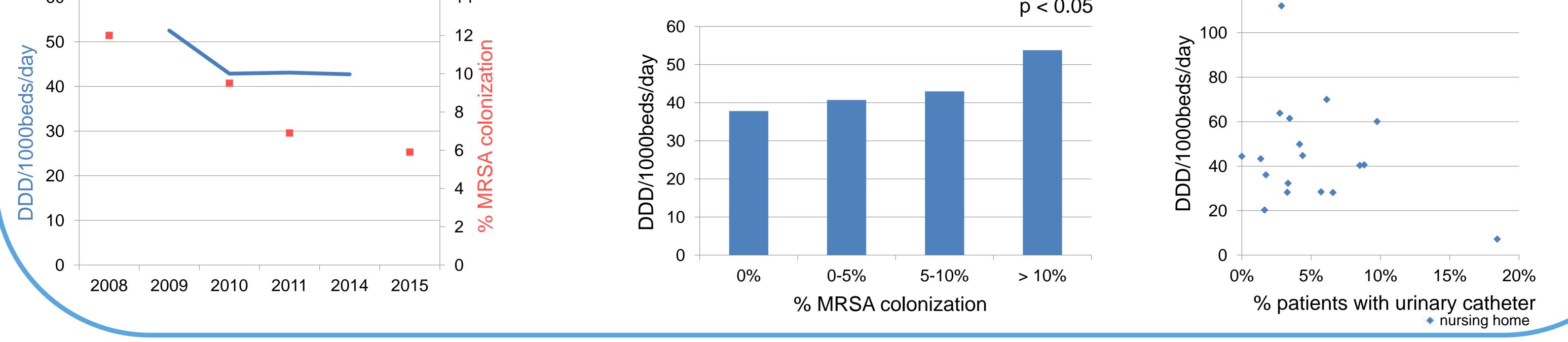
#### Secondary outcome:

Antibiotic consumption and proportion of MRSA colonization

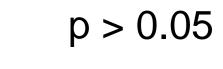
(A) trends over the years

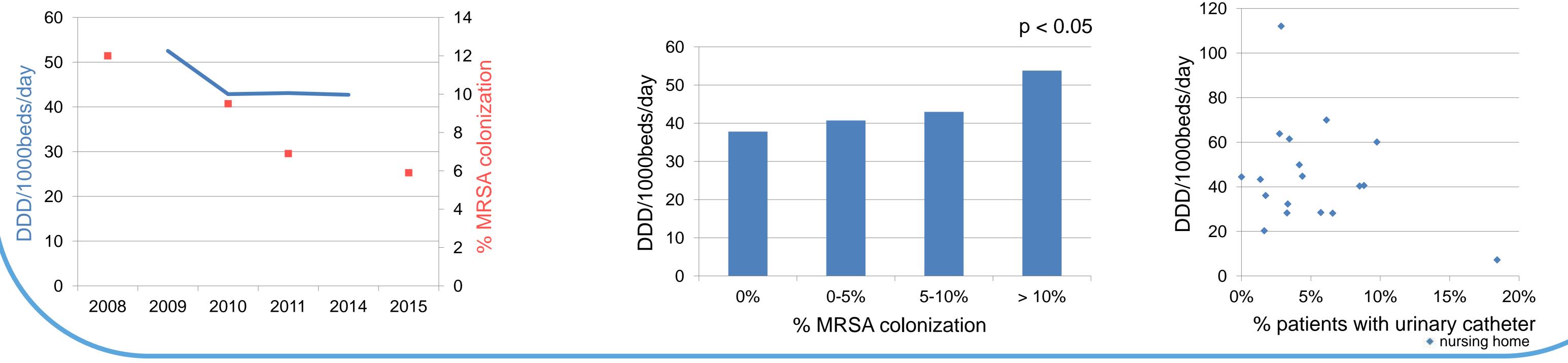
(B) by MRSA colonization proportion in nursing homes - 2014





Correlation between global antibiotic use and urinary catheter use - 2010





### Discussion

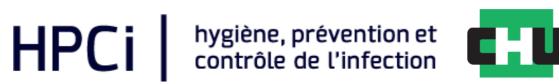
This study is the first that analyzes longitudinal data of antibiotic consumption in nursing homes of the Canton of Vaud. The findings suggest that a large variation in antibiotic consumption exists among nursing homes. We found a statistically significant correlation between global antibiotic use (2014) and proportion of MRSA colonization (2015). No correlation was found in 2010 and 2011 probably due to a small sample size. Thus, antibiotic stewardship programs should be implemented to promote a more accurate use.

#### References

1. Lim CJ et al. Clin Interv Aging. 2014; 13: 165-77. 2. Nicolle LE et al. Infect Control Hosp Epidemiol. 2000; 21: 537-545. 3. Van Buul LW et al. JAMDA. 2012; 13: 568.e1-568.e13

#### Acknowledgements

We thank Christophe Rossier, Laetitia Qalla Widmer Monica Attinger for their helpful contribution.





Centre hospitalier

