Accepted: 25 January 2017 DOI: 10.1111/hex.12546

REVIEW ARTICLE

WILEY

Effect on cardiovascular disease risk factors of interventions to alter consultations between practitioners and patients with type 2 diabetes: A systematic review and meta-analysis of trials in primary care

Hajira Dambha-Miller MBBS, MSc, MRCGP^{1,2} \square | Andrew J. M. Cooper MPhil, PhD² | Ann Louise Kinmonth FRCP, FRCGP, FMedSci¹ | Simon J. Griffin MBBS, DM, FRCGP^{1,2}

¹Primary Care Unit, Department of Public Health and Primary Care, University of Cambridge, Cambridge, UK

²MRC Epidemiology Unit, Institute of Metabolic Science, University of Cambridge, Cambridge, UK

Correspondence

Dr Hajira Dambha-Miller, Department of Public Health and Primary Care, University of Cambridge, Forvie Site, Robinson Way, Cambridge, UK. Email: hd322@cam.ac.uk

Funding information

HDM was an academic clinical fellow, and SJG is an NIHR senior investigator. The primary care unit is a member of the National Institute for Health Research NIHR School for Primary Care Research and supported by NIHR funds. The views expressed are those of the author(s) and not necessarily those of the NHS, the NIHR or the Department of Health

Abstract

Objective: To examine the effect on cardiovascular (CVD) risk factors of interventions to alter consultations between practitioners and patients with type 2 diabetes.

Search Strategy: Electronic and manual citation searching to identify relevant randomized controlled trials (RCTs).

Inclusion Criteria: RCTs that compared usual care to interventions to alter consultations between practitioners and patients. The population was adults aged over 18 years with type 2 diabetes. Trials were set in primary care.

Data extraction and synthesis: We recorded if explicit theory-based interventions were used, how consultations were measured to determine whether interventions had an effect on these and calculated weighted mean differences for CVD risk factors including glycated haemoglobin (HbA_{1c}), systolic blood pressure (SBP), diastolic blood pressure (DBP), total cholesterol (TC), LDL cholesterol (LDL-C) and HDL cholesterol (HDL-C).

Results: We included seven RCTs with a total of 2277 patients with type 2 diabetes. A range of measures of the consultation was reported, and underlying theory to explain intervention processes was generally undeveloped and poorly applied. There were no overall effects on CVD risk factors; however, trials were heterogeneous. Subgroup analysis suggested some benefit among studies in which interventions demonstrated impact on consultations; statistically significant reductions in HbA_{1c} levels (weighted mean difference, -0.53%; 95% CI: [-0.77, -0.28]; P<.0001; I^2 =46%).

Conclusions: Evidence of effect on CVD risk factors from interventions to alter consultations between practitioners and patients with type 2 diabetes was heterogeneous and inconclusive. This could be explained by variable impact of interventions on consultations. More research is required that includes robust measures of the consultations and better development of theory to elucidate mechanisms.

KEYWORDS

cardiovascular disease, consultation, doctor-patient relationship, patient-practitioner interactions, type 2 diabetes

This is an open access article under the terms of the Creative Commons Attribution License, which permits use, distribution and reproduction in any medium, provided the original work is properly cited.

 $\ensuremath{\mathbb{C}}$ 2017 The Authors Health Expectations Published by John Wiley & Sons Ltd

1 | INTRODUCTION

The processes by which patients and their practitioners interact during consultations are a potentially important modifiable context for optimizing the delivery of health care. National Health Service (NHS) policy, national guidelines and medical training emphasize the value of consultations in improving health-care quality and outcomes.^{1,2} Observational studies suggest a potential therapeutic effect of consultations in type 2 diabetes; better patient-reported experiences of consultations have been associated with lower cardiovascular (CVD) risk factors, including glycosylated haemoglobin (HbA_{1c}), blood pressure and lipids.³⁻⁸ While the observational evidence is consistent, evidence from trials of interventions to alter consultations remains inconclusive. This may be due to variations in context, potential confounding variables in observational studies or reverse causality. Alternatively, this may be due to suboptimal intervention development or delivery such that impact on consultations is limited. The many sources of heterogeneity identified in previous reviews among patient groups, intervention definition, health-care context or outcomes may also contribute to inconsistency in trial findings. This heterogeneity has not previously been thoroughly examined and explained, thus limiting scientific value and clinical application.^{8,9}

A review by our group in 2004 drew attention to these difficulties and also to other methodological limitations including the lack of description of mechanisms or measurement of variables to test these.⁸ However, our previous review like others combined primary and secondary care and merged multiple chronic diseases.⁸⁻¹⁰ Only one previous review has examined randomized controlled trials (RCTs) of interventions to alter consultations between patient and practitioners, specifically among people with type 2 diabetes. This was published over 10 years ago, did not include a meta-analysis and was not set in primary care.⁵ The findings from these previous reviews are therefore not directly generalizable to diabetes patients in primary care today, where the vast majority of type 2 diabetes is now managed in the UK. Since our last review, additional RCTs have been conducted. Accordingly, we undertook a systemic review and meta-analysis of RCTs specifically set in primary care and including patients with type 2 diabetes. The primary aim was a quantitative synthesis of the literature to examine the effect of interventions to alter consultations between practitioners and patients with type 2 diabetes on CVD risk factors including glycosylated haemoglobin(HbA1c), systolic blood pressure(SBP), diastolic blood pressure(DBP), total cholesterol (TC), LDL cholesterol (LDL-C) and HDL cholesterol (HDL-C). We also examined heterogeneity and explored potential sources to explain this.

2 | METHODS

2.1 | Search strategy

We performed an electronic search of the Cochrane Central Register of Controlled Trials (CENTRAL), MEDLINE and EMBASE from inception to August 2014. Monthly automated electronic search updates were then set up and the results screened until June 2016. Manual searching was also conducted from the reference lists of included studies, previous reviews on similar topics and conference abstracts.^{8,9,11} Search terms were identified from earlier reviews related to consultations between patient and practitioner (full search strategy available from the authors on request).^{12,13} We used both free text and MESH terms and did not apply language or publication restrictions.

2.2 | Selection criteria

We included RCTs that compared usual care to interventions to alter consultations between practitioners and patients. The population was adults aged over 18 years with type 2 diabetes. Trials were set in primary care, or in community clinics that were comparable to UK primary care. Interventions to alter consultations are diverse and we therefore used a theoretical framework based on the Stewart et al. model of the patient-centred consultation for the purposes of our review, as shown in Figure 1.^{8,12} This is the most highly cited definition of the consultation in UK primary care. We included interventions that targeted at least one component of the consultation according to this model.¹⁴ Included trials reported data on at least one of the following outcomes: HbA_{1c}, SBP, DBP, total cholesterol, LDL-C or HDL-C levels.

2.3 | Process indicators

We examined descriptions of interventions and recorded if these were based on any explicit theoretical rationale or framework. We also recorded whether trials included any measures of the consultation to demonstrate an effect of the intervention on the consultation.

2.4 | Data extraction and validity assessment

One author (HDM) screened all titles, and a second author (AC) independently screened 10% of titles. Both authors then independently reviewed all included abstracts and full text papers for data extraction and methodological quality. Quality was appraised by examining each paper's description and making a judgement regarding potential

- Exploring both the disease and the illness experience
- Understanding the whole person
- Finding common ground regarding management
- Incorporating prevention and health promotion
- · Enhancing the doctor-patient relationship
- 'Being realistic' about personal limitations and issues such as the availability of time and resources

FIGURE 1 Conceptual framework to define the consultation¹²

bias using the criteria of randomization, sequence generation allocation concealment, blinding, comparability of groups at baseline, incomplete data reporting and selective reporting.¹⁵ For each criterion, we recorded potential risk of bias according to three categories: yes, no or risk unclear. Disagreements were documented and resolved by discussion. We also met with a third reviewer three times (SJG), and a fourth reviewer (ALK) was consulted on one occasion as well. Our main discussions related to the fact that data were not always reported as mean difference and 95% CIs. There were also some discussions about one trial that was not set in primary care and was instead based in a community outreach clinic. As a result of these discussions, we included a sensitivity analysis with and without this trial which is described below. We tested for evidence of publication bias with a standard funnel plot generated using the RevMan software.

2.5 | Data synthesis and analysis

We pooled weighted mean difference and 95% CIs in a randomeffects model that was then inserted into the RevMan software for statistical analysis.^{15,16} We also sought the advice of two statisticians during the data extraction phase. If trials reported on the outcome of interest but the data were not in a form that could permit metaanalysis, we requested additional data from authors. For example, trials reported the median with a range, instead of mean and standard deviation. Data were requested from five authors. Rather than omitting the trials from the meta-analysis if no author response was received, which could introduce bias and reduce statistical power, we used established imputation methods with the advice of statisticians.^{14,17} Data reported from the same trial at different time points were included only once in the analysis. We used the l^2 statistic to assess heterogeneity for each outcome, l^2 values of 25%, 50% and 75% represented low, medium and high degrees of heterogeneity, respectively.¹⁵ Where high levels of heterogeneity were detected. we conducted subgroup analysis to understand the reasons for this heterogeneity including assessment of the following on the effect on CVD risk factors: (i) whether trials reported consultation measures that suggested the interventions had an effect on altering the consultation, (ii) trial duration, (iii) whether the intervention targeted the patient, practitioner or both, (iv) whether the practitioners were doctors, nurses, allied health professionals or a combination, (v) diabetes severity based on HbA1c level and (vi) whether trials were set outside of the UK. Further, we conducted a sensitivity analysis with the metaanalyses recalculated after excluding a trial that was not set in primary care but instead in a clinic that was comparable to UK primary care.

3 | RESULTS

We identified 6502 potentially relevant studies. Of these, 485 were removed electronically as they were either duplicates or clearly fell outside our inclusion criteria, and we screened the remainder by title.

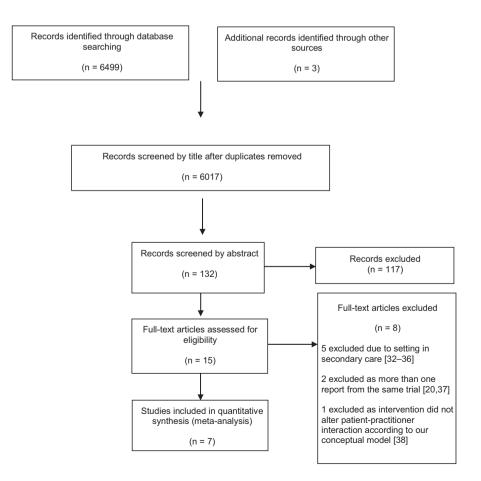


FIGURE 2 The flow of information through the systematic review

	Lost to follow-up	%EY	7%	%6	15%	52%	28%	(Continues)
	Risk of bias	Blinding Y Sequence generation N Allocation Concealment N Comparability of groups at baseline N Incomplete data reporting N Selective reporting N	Blinding Y Sequence generation N Allocation Concealment N Comparability of groups at baseline N Incomplete data reporting N Selective reporting N	Blinding Y Sequence generation N Allocation Concealment N Comparability of groups at baseline Y Incomplete data reporting N Selective reporting N	Blinding Y Sequence generation N Allocation Concealment N Comparability of groups at baseline UNCLEAR RISK Incomplete data reporting N Selective reporting N	Blinding Y Sequence generation UNCLEAR RISK Allocation Concealment N Comparability of groups at baseline N Incomplete data reporting N Selective reporting N	Blinding Y Sequence generation N Allocation Concealment N Comparability of groups at baseline N Incomplete data reporting N Selective reporting N	
	Number of participants	310	341	874	360	119	190	
	Duration	12 months	14 months	6 years	12 months	36 months	36 months	
Characteristics of included studies	Intervention	Patient self-management and goal setting on health behaviours through computer program. Accompanying computer report is also produced for the practitioner to encourage personalized and patient-specific counselling interactions. Practitioner additionally received 3 hours of training on brief motivational interviewing to encourage behavioural change during interactions	Structured diabetes education programme for patients, based on theories of patient empowerment and discovery learning which encourages skills confidence and self-management	Regular follow-up of patients with individualized goal setting supported by prompting of practitioners, clinical guidelines, feedback, and continuing medical education support	Practitioner training days on the evidence and skills of patient- centred care. Information booklet provided as well. Patients also provided with information leaflet to encourage participation	Intervention A: Collaborative care model involved both patient education through diabetes self-management programme. Practitioner education given through problem based learning session. Community system redesign for diabetes services developed. Certified Diabetes educator placed in the practices for extra support Intervention B: Involves practitioner only education through one problem based learning session and as required access to certified Diabetes educator who is accessible over the course of 6 months, but not placed in practice	Training sessions for practitioners on patient-centred care followed by continuing educational support group meetings and written material	
ristics of incl	Country	USA	Я'n	Denmark	Х	USA	Хn	
haractei	Year	2008	2006	2013	1998	2010	1998	
TABLE 1 C	First author	Christian ³¹	Deakin ²⁰	De fine Olivarius ²²	Kinmonth ²³	Piatt ¹³	Pill ²¹	

^₄ |_____WILEY−

First author Year Country	Year	Country	Intervention	Duration	Number of participants	Risk of bias	Lost to follow-up
Ralston ¹⁸	2009	USA	Patient activation and engagement through web-based program. The program allows the patients access to electronic medical records, email communication with practitioners, feedback on blood glucose, educational material and interactive online diary for entering information about exercise, diet and medication	12 months	83	Blinding Y Sequence generation N Allocation Concealment N Comparability of groups at baseline N Incomplete data reporting N Selective reporting N	11%

N, No risk of bias present; Y, Yes risk of bias present

TABLE 1 (Continued)

ILEY

In the second round, 132 studies remained. Following screening of abstracts, we identified 15 studies for a third round of screening with full text assessment. Seven RCTs met the inclusion criteria. The flow of information through the systematic review is demonstrated in Figure 2.

3.1 | Study characteristics

The characteristics of the seven included RCTs are summarized in Table 1. Three trials were conducted in the USA, three in the UK and one in Denmark. The majority were set in primary care with the exception of one study, which was in a general internal medicine clinic.¹⁸ However, the trial adopted a chronic care model that is comparable to the UK primary care system, and after discussions between reviewers, we agreed to include it.¹⁹ Trial duration ranged from 12 months to 6 years, and the sample sizes ranged from 83 to 875 participants of which 47%-77% were male. In total, this review included 2277 participants with varying levels of glycaemic control; mean baseline HbA_{1c} values across studies ranged from 6.8% to 11.6% in the six trials that reported this information. Participant characteristics are summarized in Table 2.

All RCTs targeted more than one aspect of the consultation according to our theoretical model as shown in Table 3. There were a total of eight interventions across the seven trials. Interventions were frequently complex behavioural interventions aimed at achieving behavioural change although we found that no specific frameworks had been used to underpin the interventions or designs. Four of the included RCTs did not include any theoretical rationale to explain how interventions might have an effect on outcomes, and no trials directly related these to testing of potential underlying mechanisms.

Interventions to alter consultations were expectedly diverse, and most of these were not conducted within face-to-face consultations between patients and practitioners. Instead of altering elements of the traditional face-to-face consultation model, interventions seemed to run parallel to these in order to augment the consultation. This was particularly observed in more recent trials that included type 2 diabetes patients working with case managers,¹⁸ dieticians²⁰ or diabetes educators,¹³ as well as group education sessions²⁰ or sharing medical records with patients through web-based care.¹⁸ In the newer studies, we observed a greater move towards multidisciplinarity and multisystem redesign aiming to enable patients and empower them to alter the consultation with the practitioner.

Across trials, quality varied with the biggest source of bias related to allocation concealment; however, interventions cannot be fully concealed from practitioners and patients in these sorts of studies. A summary of risk of bias assessment is included. (Table 1)

3.2 | Process indicators

Only one trial included an independent objective measure of the consultation through the analysis of audio-recordings of consultations.²¹ Five trials included self-report measures of the consultation including provider feedback²²; patient-completed questionnaires on

 TABLE 2
 Characteristics of study

participants

First author	Age (years)	Sex (% male)	Ethnicity (% non-white)	Baseline HbA _{1c} (%)
Christian ³¹	53	47	50	8.2
Deakin ²⁰	61	52	Not reported	7.7
De fine Olivarius ²²	65	52ª	Not reported	10.2ª
Kinmonth ²³	57	62	Not reported	Not reported
Piatt ¹³	65	48	10	6.8
Pill ²¹	58	64	Not reported	11.6
Ralston ¹⁸	41	77	81	8.1

Age and HbA_{1c} reported as means unless stated.

^aIndicates data reported as medians.

TABLE 3 Characteristics of the intervention according to the Stewart et al. consultation model ¹²

First author	Exploring both the disease and the illness experience	Understanding the whole person	Finding common ground regarding management	Incorporating prevention and health promotion	Enhancing the doctor-patient relationship	"Being realistic" about personal limitations and issues such as the availabil- ity of time and resources
Christian ³¹		\square	\checkmark			\checkmark
Deakin ²⁰		\checkmark	\checkmark			
De fine Olivarius ²²	\checkmark	\square	\checkmark			
Kinmonth ²³	\checkmark	\checkmark	\checkmark			
Piatt A ¹³	\checkmark	$\overline{\mathbf{v}}$	\checkmark	\checkmark	\square	
Piatt B ¹³	\checkmark	\square				\checkmark
Pill ²¹	\checkmark	\checkmark	V	\checkmark		\checkmark
Ralston ¹⁸	\square	\checkmark	V	V		$\overline{\checkmark}$

Piatt study had two different intervention arms and is therefore identified as "A" and "B".

satisfaction, patient empowerment and patient diabetes knowledge²⁰; and consultation communication scores.²³ One trial observed the number of times that patients had accessed their medical records, uploaded information and communicated via email with practitioner.¹⁸ Of the trials that had included any measures of the consultation, five reported a difference in at least one of the included measures suggesting that the intervention may have had an effect on the consultation. (Table 4)

3.3 | Quantitative data synthesis

Overall, interventions to alter patient-practitioner interactions were not significantly associated with difference in HbA_{1c} levels (weighted mean difference, -0.22%; 95% CI: [-0.56, 0.12]; P=.21; l^2 =80%), SBP (weighted mean difference, -1.87 mm Hg; 95% CI: [-4.87, 1.13]; P=.22; l^2 =49%), DBP (weighted mean difference, 0.03 mm Hg; 95% CI: [-1.44, 1.50] P=.96; l^2 =39%), TC (weighted mean difference, -0.03 mmol/L; 95% CI: [-0.24,0.18] P=.81; l^2 =53%), LDL-C (weighted mean difference, 0.20 mmol/L; 95% CI: [-0.20, 0.60] P=.33 l^2 =86%) and HDL-C (weighted mean difference, 0.03 mmol/L; 95% CI: [-0.04, 0.09] P=.41 l^2 =0%) when compared with usual care.

In subgroup analyses to explore heterogeneity, we found that interventions with measurable impact on the consultation were associated with reduced HbA_{1c} levels (weighted mean difference, -0.53%; 95% CI: [-0.77, -0.28]; P<.0001; I²=46%) and a trend towards reduced blood pressure levels which did not reach statistical significance: SBP (weighted mean difference, -2.53 mm Hg; 95% CI: [-6.52, 1.46]; P<.21; I²=67%) and DBP (weighted mean difference, -0.43 mm Hg; 95% CI: [-2.05, 1.18]; P<.18; I²=42%). (Figure 3). Heterogeneity was reduced in this subgroup from high to moderate levels. None of the other remaining specified subgroup analyses reduced heterogeneity according to the l^2 statistic. There were too few trials reporting lipid levels for meaningful subgroup analysis of these outcomes. Finally, we included one study that was not set in primary care although comparable to this setting; removal of this study from the analysis made no difference to our findings.

3.4 | Publication bias

Funnel plots suggested a low likelihood of publication bias for outcomes apart from lipid levels where there were too few studies to assess. TABLE 4 Consultation measures to demonstrate evidence of impact of interventions on the consultation

Study: 1st author	Measures of the consultation	Reported differences in these measures between the intervention and control groups
Christian ³¹	None reported	
Deakin ²⁰	No direct measure of the consultation but included patient- completed questionnaires about treatment satisfaction, diabetes empowerment scores and diabetes knowledge scores	Significant differences in treatment satisfaction, diabetes empowerment and diabetes knowledge between groups
Kinmonth ²³	No direct measure of the consultation but included patient- completed questionnaires with ratings of communication, satisfaction with treatment, style of care and knowledge of perceived control of diabetes	Intervention group report significantly higher communication scores with GPs, treatment satisfaction score and patient self-reported knowledge score. No other measures demonstrated significant change between groups
Piatt ¹³	No reported measures of consultation but included self report questionnaires on diabetes empowerment scale and diabetes knowledge test score	No statistically significant differences between groups in empowerment scale and diabetes knowledge test scores
Pill ²¹	Direct measure of consultation through audio-recordings. Also included qualitative feedback and questionnaire about understanding and implementation of intervention into practice from practitioners	Analysis of audio-recording suggested more topic discussed with patients in intervention than control group. Patient participation in relation to "affirming health behaviours and initiating discussions of change" were significantly better in intervention than control group
Ralston ¹⁸	No direct measure of consultations but reviewed patient activation by assessing number of clinic appointments, number of emails exchanged with practitioner and number of times that participants looked at e-records and uploaded their blood glucose levels onto the web	Although no difference overall in the way health-care services were used between intervention and control group, there is some evidence of effect on consultation from self-report data. Care manager suggested an average of 4 hours per week updating care plans and communicating with patients over the web in the intervention group, and 76% of intervention group accessed their medical records
De fine Olivarius ²²	No direct measure of consultation but did include question- naire on practitioners' perceptions of participation, motivation and attitudes of their patients. Data also collected on differences in the way health-care services were used by patients in terms of diabetes annual and three-monthly review attendance and total number of consultations	Significant differences in practitioners' perceptions of patient participation and motivation between groups. There were also significant differences in the attendance and number of consultations by patients between groups

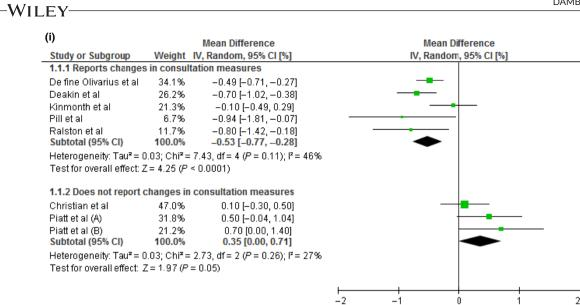
4 | DISCUSSION

4.1 | Summary

To our knowledge, this is the first meta-analysis of RCTs examining the effect on CVD risk factors of interventions to alter consultations between primary care practitioners and patients with type 2 diabetes. We identified seven studies including 2277 participants with type 2 diabetes. Overall, interventions to alter consultations were not associated with improvements in CVD risk factors. However, trials were heterogeneous and subgroup analyses highlight the potential for important benefit on glycaemic control of interventions that demonstrated impact on the consultation (reductions in HbA_{1c} levels of -0.53% (5.7 mmol/mol)). There is a need for further research that includes consistent use of valid and reliable measures to demonstrate effect on consultations, alongside better development and incorporation of theory to elucidate mechanisms.

4.2 | Strengths and limitations

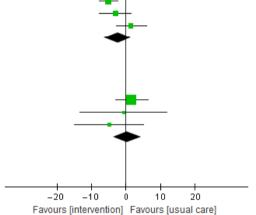
Main strengths are that we conducted a systematic search of the literature that included no language or publication restrictions. We searched the grey literature, included studies identified in previous reviews and conducted hand searching of the literature to capture all relevant trials. It is possible that further trials have been conducted since our literature search. However, our electronic search updates since this time do not suggest additional published trials that would meet the inclusion criteria of our review. Limitations include the fact that the term "consultation" is a broad and multifaceted concept with various naming conventions and theoretical models.^{3,12,24-26} It is possible, therefore, that our search strategy may not have identified all relevant trials. As our search identified over 6000 titles, we did not extend it to include social sciences and non-English language databases. However, the symmetrical funnel plot does not suggest that we have overlooked numerous negative trials. Only one of five authors approached responded to our requests for further information. We therefore extracted data and interpreted these without reference to original authors which could have introduced uncertainty in the meta-analysis.¹⁴ However, there is recent evidence in favour of imputation methods within systemic reviews as preferable to omitting trials which could have led to a greater level of inaccuracy.¹⁷ We conducted multiple exploratory subgroup analyses and cannot exclude the role of chance as a plausible explanation for our findings. In our subgroup analysis, we pooled together studies that were likely to have altered the consultation based on the inclusion and



Favours [intervention] Favours [usual care]

(ii)		Mean Difference	Mean Difference
Study or Subgroup	Weight IV,	Random, 95% CI [mm Hg]	IV, Random, 95% CI [mm Hg]
1.2.1 Reports change	s in consultati	on measures	
De fine Olivarius et al	40.2%	-5.17 [-7.94, -2.40]	
Deakin et al	29.3%	-3.10 [-7.82, 1.62]	
Kinmonth et al	30.5%	1.50 [-3.00, 6.00]	
Subtotal (95% CI)	100.0%	-2.53 [-6.52, 1.46]	•
		l 3, df = 2 (P = 0.05); l² = 67%	
Test for overall effect:	Z = 1.24 (P = 0)	.21)	
1.2.2 Does not report	changes in co	nsultation measures	
Christian et al	71.8%	1.65 [-3.24, 6.54]	
Piatt et al (A)	10.9%	-0.80 [-13.35, 11.75]	

Piatt et al (B) 17.2% -4.90 [-14.88, 5.08] Subtotal (95% CI) 100.0% 0.25 [-3.89, 4.40] Heterogeneity: Tau² = 0.00; Chi² = 1.36, df = 2 (P = 0.51); l² = 0% Test for overall effect: Z = 0.12 (P = 0.90)



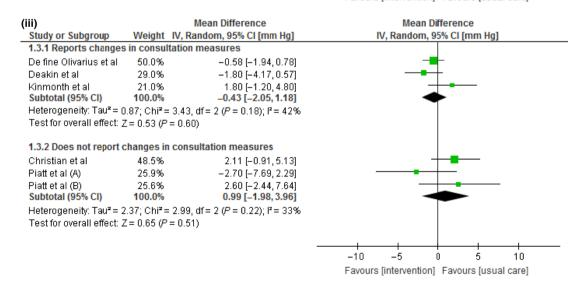


FIGURE 3 Forest plots of the effect of interventions to alter consultations between practitioners and type 2 diabetes patients, showing differences in outcomes of trials with and without demonstrable impact on the consultation. (i) Effect of interventions to alter consultations on HbA1c levels (ii) Effect of interventions to alter consultations on systolic blood pressure. (iii) Effect of interventions to alter consultations on diastolic blood pressure

reporting of consultation measures. However, it is plausible that some of the studies that did not include any measures of the consultation may still have had an effect on the consultation. Finally, there are many different ways to alter the consultation and the interventions reflected this; consequently, between-study heterogeneity was high which is an argument against meta-analysis.

4.3 | Comparison with existing literature

A previous review, conducted over a decade ago, suggested that altering the consultation may have a clinically important effect on HbA_{1c} levels and diabetes outcomes.⁵ However, this was a descriptive review with no meta-analysis and it combined primary and secondary care settings. A more recent meta-analysis of the effect on health outcomes of interventions to alter the consultation again reported a similar clinically important effect that favoured interventions.⁹ This was conducted across multiple health conditions with only three trials in the review that were related to type 2 diabetes. Our current meta-analysis builds on our earlier work and these reviews by including additional and larger trials that are specific to type 2 diabetes and primary care.⁸

It has been 10 years since our last review, and some progress has been made; five additional trials have been published measuring health outcomes in type 2 diabetes, and some trials included measures of process. However, there is still work to be done; trials are not consistently including and reporting measures of the consultation to demonstrate that interventions actually alter consultations. While there are a multitude of recognized patient-centred consultation measures within the literature, none of these feature in included trials.²⁵ Further, while there is now a better understanding of complex behavioural interventions in the literature and improved frameworks to guide the design and planning of interventions since our last review, none of these frameworks seem to have been used within included trials.^{27,28} This might be one explanation for the lack of overall effects observed in this and previous reviews.^{28,29} A previous report suggested that the majority of systematic reviews involving complex behavioural intervention do not tend to report strong effects.³⁰ Reasons for this are suggested to be that complex behavioural interventions tend to be poorly described and developed which is what we found in our review.³⁰ More theoretical work is needed to better understand the aspects of the consultation that could be amenable to change, how these may be related to health outcomes of interest and how to effectively change these within an intervention.

Finally, our findings could help to explain the discrepancy in the literature between trial and observational evidence on the potential effect of consultations on health outcomes among people with type 2 diabetes.³⁻⁶ Our findings suggest variable impact of interventions on the consultation as an explanation for previous inconsistency. However, there are additional plausible explanations that should be considered to provide a complete view. These could include consultation context (eg varying health literacy, language or mental capacity), reverse causality, potential confounding variables in trials compared to observational evidence and the limitation of the RCT design itself

which imposes a structure on the patient-practitioner interaction that is key to its control design.

5 | CONCLUSIONS

More health care in the UK is being delivered in primary care. There are increasing calls from policymakers and health professionals for more enabling consultations that address both disease and illness experience in patients with type 2 diabetes. However, the step from concept to operation remains challenging. This review provides some evidence of the potential of the consultation in primary care to improve CVD risk factors. But there is a need for more innovation in diabetes care for the 21st century in relation to the consultation between patient and practitioner. In this review, we observed that interventions to alter consultations have now moved beyond the traditional face-to-face consultation between practitioner and patient and towards system redesign to enable patient participation, empowerment and the inclusion of the primary care multidisciplinary team. This in turn could augment the direct consultation between practitioner and patient with type 2 diabetes. Consequently, future well-conducted RCTs that take context as well as relationship into account are needed. Trials should include better descriptions of interventions, theoretical frameworks to underpin the interventions and robust measures of consultations to confirm that key aspects of the consultation and their context are being successfully enhanced.

ACKNOWLEDGEMENTS

We would like to thank Isla Kuhn at the University of Cambridge Library for the helpful guidance on developing the search strategy and conducting the electronic search.

COMPETING INTERESTS

We have read and understood the policy on declaration of interests and declare that we have no competing interests.

AUTHORS' CONTRIBUTION

HDM contributed to the design of the review, extracted data, wrote the analysis plan, conducted the analysis, drafted and revised the manuscript. AJC extracted data, conducted analysis and revised the manuscript. SJG and ALK initiated the project, contributed to the design of the review and revised the paper. SJG is guarantor.

REFERENCES

- NHS Yorskhire and Humber. 2012. Make every contact count. Available at http://www.healthyambitions.co.uk/Uploads/BetterForLess/08 BETTER FOR LESS every contact counts.pdf. Accessed Nov 24, 2014.
- Type 2 diabetes | Patient-centred-care | Guidance and guidelines | NICE.
 http://www.nice.org.uk/guidance/cg87/chapter/patient-centred-care. Accessed Sep 11, 2014.

¹⁰ WILEY

- Stott NCH, Davis RH. The exceptional potential in each primary care consultation. JR Coll Gen Pract. 1979;29:201–205.
- Balint E. The possibilities of patient-centered medicine. J R Coll Gen Pract 1969;17:269–276.
- van Dam HA, van der Horst F, van den Borne B, et al. Providerpatient interaction in diabetes care: effects on patient self-care and outcomes. *Patient Educ Couns*. 2003;51:17–28.
- Toop L. Primary care: core values Patient centred primary care. BMJ. 1998;316:1882–1883.
- Mead N, Bower P. Patient-centred consultations and outcomes in primary care: a review of the literature. Patient Educ Couns. 2002;48:51–61.
- Griffin SJ, Kinmonth A-L, Veltman MW, et al. Effect on health-related outcomes of interventions to alter the interaction between patients and practitioners: a systematic review of trials. Ann Fam Med. 2004;2:595–608.
- Kelley JM, Kraft-Todd G, Schapira L, et al. The influence of the patientclinician relationship on healthcare outcomes: a systematic review and meta-analysis of randomized controlled trials. *PLoS One.* 2014;9:e94207.
- Stewart MA. Effective physician-patient communication and health outcomes: a review. CMAJ 1995;152:1423–1433.
- Di Blasi Z, Harkness E, Ernst E, Georgiu A, Kleijnen J. Influence of context effects on health outcomes: a systematic review. *Lancet*. 2001;357:757-762.
- Stewart M, Brown JB, Weston WW, Freeman TR. Patient-Centred Medicine: Transforming the Clinical Method, 2nd edn. UK: Radcliffe Medical Press; 2003.
- Piatt GA, Anderson RM, Brooks MM, et al. 3-Year Follow-up of Clinical and Behavioral Improvements Following a Multifaceted Diabetes Care Intervention: results of a Randomized Controlled Trial. *Diabetes Educ.* 2010;36:301–309.
- 14. Hozo SP, Djulbegovic B, Hozo I. Estimating the mean and variance from the median, range, and the size of a sample. *BMC Med Res Methodol*. 2005;5:13.
- Higgins JPT, Green S, eds. Cochrane Handbook for Systematic Reviews of Interventions 4.2.6. The Cochrane Library, Issue 4, 2006. Chichester, UK: John Wiley & Sons, Ltd.; 2006.
- Review Manager (RevMan) [Computer program]. Version 5.3. Copenhagen: The Nordic Cochrane Centre, The Cochrane Collaboration, 2014.
- Batson S, Burton H, Dias S, et al. A systematic review of methods for handling missing variance data in meta-analyses of interventions in type 2 diabetes mellitus. *PLoS One.* 2016;11:e0164827.
- Ralston JD, Hirsch IB, Hoath J, et al. Web-based collaborative care for type 2 diabetes: a pilot randomized trial. *Diabetes Care*. 2009;32: 234–239.
- Bodenheimer T, Wagner EH, Grumbach K. Improving Primary Care for Patients With Chronic Illness. JAMA. 2002;288:1909.
- Deakin TA, Cade JE, Williams RGD. Structured patient education: the diabetes X-PERT Programme makes a difference. *Diabet Med.* 2006;23:944–954.
- Pill R, Stott NC, Rollnick SR, et al. A randomized controlled trial of an intervention designed to improve the care given in general practice to Type II diabetic patients: patient outcomes and professional ability to change behaviour. *Fam Pract.* 1998;15:229–235.
- de Fine Olivarius N, Beck-Nielsen H, Andreasen AH, Horder M, Pedersen PA. Randomised controlled trial of structured personal care of type 2 diabetes mellitus. *Br Med J* 2001;323:970–975.
- Kinmonth AL, Woodcock A, Griffin S, et al. Randomised controlled trial of patient centred care of diabetes in general practice: impact

on current wellbeing and future disease risk. The Diabetes Care From Diagnosis Research Team. *BMJ* 1998;317:1202–1208.

- 24. Stewart M. Towards a global definition of patient centred care. *BMJ*. 2001;322:444–445..
- Hudon C, Fortin M, Haggerty JL, et al. Measuring patients' perceptions of patient-centered care: a systematic review of tools for family medicine. *Ann Fam Med* 2011;9:155–164. doi:10.1370/afm.1226.
- 26. Mead N, Bower P. Patient-centredness: a conceptual framework and review of the empirical literature. *Soc Sci Med*. 2000;51:1087–1110.
- Craig P, Dieppe P, Macintyre S, et al. Developing and evaluating complex interventions: the new Medical Research Council guidance. *BMJ*. 2008;337:a1655.
- Paul G, Smith SM, Whitford D, et al. Development of a complex intervention to test the effectiveness of peer support in type 2 diabetes. BMC Health Serv Res 2007;7:136. doi:10.1186/1472-6963-7-136.
- Campbell M, Fitzpatrick R, Haines A, et al. Framework for design and evaluation of complex interventions to improve health. *BMJ*. 2000;321:694–696.
- Michie S, Fixsen D, Grimshaw JM, et al. Specifying and reporting complex behaviour change interventions: the need for a scientific method. *Implement Sci.* 2009;4:40.
- Christian JG, Bessesen DH, Byers TE, et al. Clinic-based support to help overweight patients with type 2 diabetes increase physical activity and lose weight. Arch Intern Med. 2008;168:141–146.
- Anderson RM, Funnell MM, Butler PM, et al. Patient empowerment. Results of a randomized controlled trial. *Diabetes Care*. 1995;18:943–949.
- Greenfield S, Kaplan SH, Ware JE, et al. Patients' participation in medical care: effects on blood sugar control and quality of life in diabetes. J Gen Intern Med 3:448–457. http://www.ncbi.nlm.nih.gov/ pubmed/3049968. Accessed Feb 20, 2014.
- Slingerland AS, Herman WH, Redekop WK, et al. Stratified patientcentered care in type 2 diabetes: a cluster-randomized, controlled clinical trial of effectiveness and cost-effectiveness. *Diabetes Care*. 2013;36:3054–3061.
- Trento M, Passera P, Borgo E., et al. A 5-year randomized controlled study of learning, problem solving ability, and quality of life modifications in people with type 2 diabetes managed by group care. *Diabetes Care* 2004;27:670–675.
- Piette JD, Weinberger M, Kraemer FB, et al. Impact of Automated Calls With Nurse Follow-Up on Diabetes Treatment Outcomes in a Department of Veterans Affairs Health Care System: a randomized controlled trial. *Diabetes Care*. 2001;24:202–208.
- Piette JD, Weinberger M, Mcphee SJ, et al. The effect of automated calls with telephone nurse on patient-centered outcomes of diabetes care follow-up. *Med Care.* 2000;38:218–230.
- Sequist TD, Fitzmaurice GM, Marshall R, et al. Cultural competency training and performance reports to improve diabetes care for black patients: a cluster randomized, controlled trial. Ann Intern Med. 2010;152:40–46.

How to cite this article: Dambha-Miller H, Cooper AJM, Kinmonth AL, Griffin SJ. Effect on cardiovascular disease risk factors of interventions to alter consultations between practitioners and patients with type 2 diabetes: A systematic review and meta-analysis of trials in primary care. *Health Expect*. 2017;00:1–10.