# Western Kentucky University TopSCHOLAR®

Masters Theses & Specialist Projects

**Graduate School** 

Spring 2017

# Comparing Critical Chain Project Managemenet with Critical Path Method: A Case Study

Behzad Montazeri *Western Kentucky University,* behzad.montazeri393@topper.wku.edu

Follow this and additional works at: https://digitalcommons.wku.edu/theses Part of the <u>Business Administration, Management, and Operations Commons</u>, and the <u>Operations Research, Systems Engineering and Industrial Engineering Commons</u>

## **Recommended** Citation

Montazeri, Behzad, "Comparing Critical Chain Project Managemenet with Critical Path Method: A Case Study" (2017). *Masters Theses & Specialist Projects*. Paper 1935. https://digitalcommons.wku.edu/theses/1935

This Thesis is brought to you for free and open access by TopSCHOLAR<sup>®</sup>. It has been accepted for inclusion in Masters Theses & Specialist Projects by an authorized administrator of TopSCHOLAR<sup>®</sup>. For more information, please contact topscholar@wku.edu.

## COMPARING CRITICAL CHAIN PROJECT MANAGEMENT WITH CRITICAL PATH METHOD: A CASE STUDY

A Thesis Presented to The Faculty of the Department of Architectural and Manufacturing Sciences Western Kentucky University Bowling Green, Kentucky

> In Partial Fulfillment Of the Requirements for the Degree Master of Science

> > By Behzad Montazeri May 2017

## COMPARING CRITICAL CHAIN PROJECT MANAGEMENT WITH CRITICAL PATH METHOD: A CASE STUDY

017 Date Recommended A. Mark Doggett, Director of Thesis Shahnaz Aly 1500 Neal A. Downing

Dean, Graduate School

I dedicate this thesis to my parents and my brother, who I miss dearly and supported me in all of

my endeavors.

## ACKNOWLEDGMENTS

Most of all I extend my appreciation to my thesis committee, in support of earning my graduate degree and completing my thesis. Also, I would like to express my gratitude to the faculty of Architectural and Manufacturing Sciences at Western Kentucky University.

# CONTENTS

Introduction1
Problem Statement 1
Significance of Research2
Statement of Purpose
Research Questions
Assumptions5
Delimitations
Limitation5
Definition of Terms
Literature Review
Critical Path Method: Traditional Method for Managing and Scheduling Projects 8
An Alternative Approach 12
Critical Chain Project Management14
Buffer Sizing17
Buffer Management

Critical Chain Scheduling
Criticism of Critical Chain Scheduling25
Previous Case Studies
Literature Conclusion
Methodology
Participants and Procedure
Instruments and Materials
Threats to Validity
Analysis
Findings
Discussion
Conclusion
Further Research
Appendix A: CPM Schedule 45
Appendix B: CCPM Schedule 49
References

# LIST OF FIGURES

Figure 1. Standard Critical Path Method Logic Method	9
Figure 2. The variablity of work effort during the "Student Syndrome".	
Figure 3. Buffer Variation Area.	
Figure 4. Complications of Feeding Buffer	

# LIST OF TABLES

Table 1. Project information on different scenarios	39
Table 2. Completion of project based on different scheduling methods	41

## COMPARING CRITICAL CHAIN PROJECT MANAGEMENT WITH CRITICAL PATH METHOD: A CASE STUDY

Behzad Montazeri	May 2017	57 Pages			
Directed by: A. Mark Dogge	ett, Shahnaz Aly, and Neal A.	Downing			
Department of Architectural	and Manufacturing Sciences	Western Kentucky University			

Scheduling is a major task in project management. The current scheduling technique, Critical Path Method (CPM), has been widely applied for several decades, but a large number of projects fail to be completed on time and schedule delays occur in many projects. This raises question about the validity of the current project scheduling system. Critical Chain Project Management (CCPM), derived from Theory of Constraints, is a relatively new alternative approach toward scheduling projects. This study compared CCPM and CPM to determine which scheduling method delivers a shorter project duration and has a better usage of resources. A scheduling software called ProChain was used to reschedule a CPM based construction project using CCPM. The study concluded that the CCPM has the possibility to deliver shorter project duration and better resource usage in comparison to CPM. It was revealed that ProChain has limitation in the process of transforming a CPM schedule to a CCPM schedule. For example, ProChain treats any tasks without any predecessor as a project terminating task and puts a project buffer after it.

#### Introduction

Project management changed substantially between 1950s and 1960s with appearance of the Critical Path Method (CPM) technique for scheduling. Despite the fact that CPM and the invention of computers enabled the success of Apollo, projects almost always seem to be behind schedule. Although the advance of personal computers has brought sophisticated scheduling techniques, there has been little progress in improving the on-time delivery of projects (Leach, 2014; Umble & Umble, 2000).

An alternative scheduling method to CPM, offered by Dr. Goldratt, is informally known as Critical Chain. Created by Dr. Goldratt based on his Theory of Constraints, CCPM pulls out self-embedded safety-times (contingency) in tasks and puts them at the project level. A growing number of companies implementing this project scheduling methodology have reported success. For example, Harris Corporation, by applying critical chain concepts, was able to complete the project of building the first eight-inch wafer facility in less than 14 months with activities, such as construction of the facility, installing new equipment, and training new workers. The industry norm for this type of project is between 28 to 36 months (Umble & Umble, 2000).

## **Problem Statement**

In 1990, the Department of Energy (DOE) began implementing reforms to strengthen its project management practices. Although the DOE has taken many steps to improve its project management practices, they still experience significant problems completing projects on time. In 1996, the DOE reported schedule slippage in at least half of its 34 ongoing projects. In 2009, the DOE showed a cumulative delay of 45 years for its ongoing construction projects. A list of delayed projects follows:

1- Reports from March 2012 showed eight to 12 years of delay from the initial plan for the construction of a chemistry and metallurgy research replacement nuclear facility.

2- Reports from December 2012 showed nearly a decade of slippage from the initial plan for construction waste treatment and immobilization plant.

3- In 2013, the DOE reported three years of delay in the start of operation of a Mixed Oxide (MOX) fuel fabrication facility and two years of delay in the start of operation of Waste Solidification Building project in South Carolina. DOE noted that most schedule delays are attributed to the inconsistent usage of project management tools and techniques (GAO, 2013). The constant delays in projects deliveries raise the suspicion that conventional techniques widely used to schedule projects are conceptually flawed (Umble & Umble, 2000).

### Significance of Research

Globalization has increased the intensity of competiveness in business. The increased number of competitors and networked firms working in collaboration to design, build, sell, and support new products and services has made development speed a critical factor for success. This matter makes project scheduling a key issue in project management (Cerveny & Galup, 2002). Goldratt asserted in his book *Critical Chain* that time is more important than cost for project managers and empirical studies support his claim. Studies have concluded that a project that is on-time, but over-budget by 50 percent, will earn four percent less. Studies have forecasted that a project that is late by six months, but on-budget, will earn 33 percent less than an on-time project. These facts demonstrate the strategic importance of reducing project time (Hoel & Taylor, 1999; Goldratt, 1997).

A successful project is a project that satisfies three necessary conditions. The first necessary condition is scope. It sets a minimum standard for the project results while cost and schedule are the second and third necessary conditions usually setting the maximums. These necessary conditions are interdependent. Projects that take longer to complete cost more and also increase the opportunity for change of the project scope. Projects that cost more take longer to complete and the more changes to scope, the more cost and length of the project. Therefore, it is a benefit to finish projects as soon as possible (Leach, 2014). Improving construction scheduling and shortening the length of the projects results in better usage of human resources and efficient usage of financial resources. Improving resource usage creates the possibility of executing more construction projects within a certain period of time (Budd & Cooper, A project Management approach to increasing agency margins, 2004).

Scheduling a project is a critical task for successful construction project management. Commercially available project management software packages for scheduling use the bar chart, the Critical Path Method (CPM), and the program evaluation and review technique (PERT) for scheduling analysis. In general, CPM is the first choice for scheduling purposes. CPM identifies the critical path and the total length of a project. As mentioned before, one of the pitfalls of CPM is its neglect of resource contention, making the produced schedules unreasonable. In order to address this issue, CPM uses resource leveling techniques, resulting in suboptimal schedules. The critical chain scheduling technique, derived from the theory of constraints, is an alternative to CPM scheduling and can make scheduling more effective (Lu & Li, 2003).

## **Statement of Purpose**

This study compared the CPM and CC scheduling methods in the construction industry by transforming the schedule of a project that originally used CPM scheduling method with the CC scheduling method instead. This study looked at the concepts and methodology of CPM and CC scheduling methods, the differences between CC scheduling and CPM, and the project duration difference between using these two methods for a construction project.

## **Research Questions**

Goldratt's book *Critical Chain* applied his theory of constraints to project management by developing a method for scheduling projects that cuts project times. Goldratt believed that estimate times are inflated and carry safety times embedded in each of them that results an increased duration of the project. Goldratt suggested that project times can be decreased by using 50 percent expected activity times instead of using inflated times and adding a project buffer to the end for estimating errors in activity task times (Hoel & Taylor, 1999; Goldratt, 1997). This study examined the claim of CC scheduling, which is the reduction of the project time using CC method instead of CPM by answering these questions:

1- Which scheduling method delivers the shorter planned project duration in this study?

2- Which scheduling method makes the most efficient usage of time in this study?

Efficient usage of time was measured based on man-hours consumed. A Spent man-hour is the actual man-hour spent on site during the execution of any given activity (i.e. actual work in the MS Project software).

## Assumptions

- Each task within a project is statistically independent.
- The selected project is executed in a single project environment.

## Delimitations

This study is conducted under the following delimitation:

• This study is a project for which original execution plan was about 7 months.

## Limitation

This study is limited by the following:

• The resulting critical chain schedule was not going to be executed; hence, the

practicality of the created schedule is unknown.

## **Definition of Terms**

**Buffer**: Time or budget allowance used to protect the scheduled delivery dates on a project.

Critical Activity: An activity located on the critical chain

**Critical Chain (CC)**: The longest set of dependents activities, with explicit consideration of resource availability, to achieve a project goal.

**Critical Chain Project Management (CCPM)**: The system of project schedule planning and execution deployed by Theory of Constraints practitioners including the critical chain schedule, buffer management, and pipelining for multiple projects, but not including many or most features of professional project management as codified by the PMBOK (Leach, 2014).

**Critical Chain Schedule (CCS)**: A late finish schedule controlled by the critical chain, including a critical-chain completion buffer (project buffer) and feeding buffer.

**Critical Path (CP)**: The longest sequence of activities in a network. Usually, a sequence with zero float.

**Critical Path Method**: The original innovation in using networks and defining a critical path.

Early Finish (EF): The earliest day on which an activity can finish.

Early Start (ES): The earliest day on which an activity can begin.

**Feeding Buffer**: A time buffer at the end of a project activity chain that feeds the critical chain.

**Float or Slack**: The amount of time that a task in a project network can be delayed without causing a delay to subsequent tasks ("free float") or the project completion date.

**Late Finish** (**LF**): The latest day on which an activity can finish without prolonging the project duration.

Late Start (LS): The latest day on which an activity can begin without prolonging the project duration.

#### **Literature Review**

#### **Critical Path Method: Traditional Method for Managing and Scheduling Projects**

The most common used scheduling method is the Critical Path Method (CPM), which was originally developed by two companies, DuPont and Remington Rand in the 1950s. Current project management body of knowledge and project management practitioners consider CPM as the primary scheduling procedure. Computer software using CPM are widely available with capability of handling projects with thousands of activities. The critical path by itself is representative of the longest possible path within a network of processor/successor activities. Critical path duration represents the minimum time that is required to complete a project. Delays in the critical path will result in an increase of time required to complete the project. It is possible for a project to have more than one critical path (Hendrickson & Au, 1989; Weber, 2005).

The process of creating a critical path method network. Creation of a CPM scheduling network for a project starts by listing the activities that need to be executed to complete the project and determining their logical relationships. Four types of relationships exist between activities: finish to start (FS), start to start (SS), start to finish (SF), and start to finish (SF). CPM allocates a specific duration to each task. Arranging the tasks based on their logical relationship, the sequence with the longest duration will be determined as the critical path (CP). This path determines the project length and alteration of the duration of tasks located on this path will cause changes in the project duration. In a project, more than one path through the network may be the longest path, but one will be selected as the CP. The other paths must be either equal in length or shorter than this path. It should be noted that the alteration of task durations in paths that

have equal length as the CP may result in change of the CP. Figure 1 is an example of a CPM network. The critical path for this network is ADFGJK. Each node in the figure has several boxes with numbers showing a different aspect of each particular task (refer to the legend). In the process of creating this chart, unlimited resources were considered (Hendrickson & Au, 1989; Weber, 2005; Kerzner, 2009). After creation of the network, the resources are allocated and dependence to resource contention of the network is rescheduled. This process is known as resource leveling. In general, the result of rescheduling is a longer critical path. Project managers make every attempt to reallocate resources to find the shortest critical path, but unfortunately this is not an easy task, considering that float times were not intentionally planned as safety (Kerzner, 2009).

																		· · · · · · · · · · · · · · · · · · ·	Legend				
																		Early start	Task Duration	Early Finish			
				1	7	8		8	6	14		15	3	18					Task Name				
			1	-	В		->		С		-		Н		1			Early Finish	Float	Late Finish			
			/	4	3	11		11	3	17		17	2	20	1								
			/												1								
0	1	1		1	4	5		5	6	11		11	4	15	1	20	3	23					
	Α		-		D		1		F		-	100	G				К						
0	0	1		1	0	5		5	0	11		11	0	15		20	0	23					
				1	8	9		9	5	14		15	5	20	1								
			4		Е		->		1		->	4	J		1								
				2	1	10		10	1	15		15	0	20									

## Figure 1. Standard Critical Path Method Logic Method.

Resource contention is often a major problem in projects. CPM assumes unlimited availability of resource, which is an invalid assumption in the real world. In practical situations, the amount of resources available are finite and these resources are shared by activities or projects. CPM schedules the project based on the dependencies of the tasks and afterward allocates resources to each task and performs resource leveling. The hidden assumption for this way of scheduling is the existence of an acceptable way to account for resource contention and resource leveling. In order to overcome this draw back, analytical and heuristic techniques for resources leveling in a CPM network plan have been developed. Although many algorithms exist for resource leveling, there is no optimum method for resource leveling. Algorithms with the aim of finding the shortest CPM schedule face a combinatorial explosion problem in mathematics. An alternative approach is to use heuristic methods that apply priority rules based on activity characteristics. The result may satisfy the logical and technical aspects of the project, but it is not optimal to achieve the shortest project duration. In most cases, application of the resource leveling algorithms lengthens the overall schedule (Leach, 2014; Lu & Li, 2003; Umble & Umble, 2000; Yang, 2007).

There are several methods to decrease the length of the rescheduled critical path, but each carry their own difficulties and are not always practical (Kerzner, 2009). These methods are mentioned below.

• Transferring resources from tasks with float to tasks located in the critical path. This may cause the changing of the non-critical task to a critical task. In addition, the resources that are used in different tasks are not always the same.

• Elimination of some parts of the project. This means changing the scope of the project, which is not an option in most cases.

• Addition of more resources (i.e., crashing). This method increases the cost of the project.

• Increasing the number of work hours per day. This method also increases the cost of the project and is not always an option.

Another down side of CPM scheduling is consideration of having fixed time for activities. This consideration stems from the assumption that the productivity of a given resource is stable. Practical observation shows that productivity varies considerably, especially in the construction industry (Jaafari, 1984).

Jafaari (1984) mentioned the following as the arguments against CPM in construction projects:

1- CPM does not satisfy the planning needs of construction projects.

2- The assumption that project activities have fixed and discrete natures is untrue, especially in projects with repetitive or linear activities.

3- Construction planning essentially involves giving equal attention to all processes critical (cost wise) and not just determining an incidental path related to the activity duration.

4- Resource allocation, smoothing or leveling procedures are incapable of ensuring full continuity for production crew or processes, which are the backbone of operational planning in construction process, especially in repetitive cases.

5- Even with electronic advancement, CPM scheduling is expensive to run. Status reports take time to reach managers and decision makers and are not updated on a real time basis, and by the time they receive their information tend to be outdated

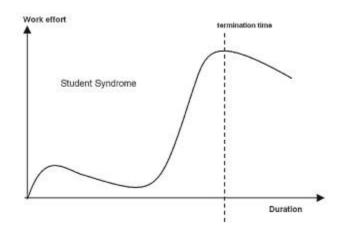
6- Practical integration of CPM-based progress and cost control has been extremely difficult, expensive, and non-productive.

### An Alternative Approach

Another approach to scheduling projects is the Critical Chain Project Management (CCPM) method, derived from Theory of Constraints (TOC). CCPM recognizes the importance of resource contention and defines the critical chain (CC) as the sequence of dependent events that prevents the projects from completing in a shorter interval. Resource dependencies determine the critical chain as much as task dependencies. CCPM scheduling considers dependencies a result of usability of resources in advance, not just their logical relationships (Leach, 2014; Yang, 2007). CCPM also suggests that delays in project deliveries stem from human behavioral issues, such as multitasking, student syndrome, Parkinson law, and sandbagging (Budd & Cerveny, 2010; Leach, 2014).

**Multitasking.** In traditional management, human resources are allocated to more than one task. This act is known as multitasking. This phenomenon resulted from the fastpaced, technologically-driven world. Traditional management encourages multitasking and assumes it increases productivity. Although simulations such as the Tony Rizzo's bead game demonstrate that application of multitasking prolongs completion of projects. The reason for such prolongation is the required time by the human resource to refamiliarize themselves with the task, or in operational terms, the set-up time. This set-up time would not be needed if the resource would have continued executing a particular task till it was finished. Multitasking also induces additional stress on resources (Adler & Benbunan-Fich, 2012; Rubinstein, Meyer, & Evans, 2001; Roggenkamp, Park, & Tsimhoni, 2005; Budd & Cerveny, 2010).

**Student syndrome.** The name student syndrome is derived from the student behavior for procrastination. For example, students request an extension for an assignment that is two weeks away while in best case scenario, they start the assignment only few hours before it is due. This potential behavior not only applies to students, but to every human. Figure 2 shows typical human resource behavior towards an allotted task. Having been allotted a task, the human resource normally and after a short period of time, tries to save or reserve their work effort. Finding out that the allotted task will not be done at the designated time, there is a break point in the behavior of the human resource. Increasing stress leads to the tension of the resource (Bartoska & Subrt, 2012; Budd & Cerveny, 2010; Leach, 2014).



*Figure 2*. The variablity of work effort during the "Student Syndrome". Adopted from "The effect of human agent in project management," by J. Bartoska, and T. Subrt, 2012, *Central European Journal of Operations Research, 20*(3), p.372. Copyright 2011 by Springer-Verlag.

Parkinson's Law. Few people force themselves to carry out tasks in the shortest

period of time using the maximum effort available (road-runner ethics). Human resources, due to their natural character, are inclined to reserve their vital energy during work effort. They are not motivated to surpass their natural behavior unless they are exposed to some sort of stress from loss of profit (Bartoska & Subrt, 2012). This behavioral issue of human resources to expand work so as to fill the time available for its completion is known as Parkinson's Law. Krakowski (1974) pointed out that the slack of project activities in the CPM scheduling network may eventually be absorbed by Parkinson's Law effect. In many cases, this elasticity of work in its demand on time is a major cause for project delays (Gutierrez & Kouvelis, 1991).

**Sandbagging.** In many cases, a resource that finished a task early avoids turning it in. The reason for such behavior may include the discounted task duration for future activities or the fear of additional assigned work. Therefore, most experienced resources avoid turning in a finished work early and will only turn it in on the due date. This act is similar to Parkinson's Law and will extend a task to consume its full allotted time. Therefore, any embedded safety in the task duration will be consumed and will not be passed on to the next activities (Budd & Cerveny, 2010).

## **Critical Chain Project Management**

Theory of Constraints (TOC) was initially introduced by Goldratt in his book *The Goal*. TOC is based on the principle that every system has a weakest link (constraint or bottleneck) that affects throughput. Total throughput of the system is dependent on this constraint; otherwise, the throughput will increase. TOC is a management technique to continuously improve the systems' performance. TOC offered five steps for continuous improvement of systems. The five focusing steps of TOC are:

- 1- Identify the constraint
- 2- Exploit the constraint
- 3- Subordinate everything else to the constraint

4- Elevate the constraint

5- Prevent inertia from becoming the constraint, repeat the process (Goldratt, 1986;Yang, 2007).

CCPM was introduced by Goldratt in his book *Critical Chain* in 1997. CCPM methodology was the application of Dr. Goldratt's Theory of Constraints to project management. This method gained attention among practitioners as a method for resource scheduling in projects. What differentiates CCPM scheduling is its attention to both precedence and resource dependencies. This distinguishes CCPM from CPM, which is based only on technological relationships and does not consider resource availability (Tukel, Rom, & Eksioglu, 2006; Goldratt, 1997).

In the project management environment, the goal is to complete the project as soon as possible; hence, the constraint that dominates the project is the CC. The duration of the project is the aggregation of critical chain activities' duration. CCPM challenges traditional CPM management as being impractical by not considering resource contention and embedding too much contingency in each individual task. CCPM takes out individual contingency and allocates a contingency time (project buffer) at the end of the project. This is why the duration of a CC schedule may be shorter than a CPM schedule. CC scheduling concentrates all the safety time at the end of the project to protect the target date against variations and maintain focus on critical activities (Yang, 2007).

CCPM considers that the original duration of tasks are estimates on the likelihood of 90 to 95 percent and they should be reduced to the point where the likelihood is 50 percent. This pooled safety time or contingency from individual tasks can be allocated at the end of the project. It should be noted the project buffer is part of the project schedule

and duration (Raz, Barnes, & Dvir, 2003; Blackstone, Cox III, & Schleier Jr, 2009). CCPM provides the following as the rationale for decreasing the original duration:

1- Every activity in the project is exposed to some degree of variation

2- Task/activity owners provide estimates containing a margin of contingency to ensure that they complete the task on time

3- In many cases, the activity will be completed sooner than its due date and will not require the entire contingency margin

4- Since protection times are embedded within tasks; if it is not needed, it is wasted. The next activity will not start till the scheduled time due to unavailability of resources. Therefore, when it becomes apparent that the embedded safety time is unnecessary, the incentive for finishing the activity early will vanish (Parkinson law). On the other hand, any delays in the completion of the tasks on the critical chain propagate to the successor tasks. Hence, gains are lost, delays are passed on in full. Even if there is enough safety time hidden within tasks, the project is likely to be late

5- CCPM does not split attention among numerous tasks (multitasking). Empirical studies shows that multitasking increases each task duration (Raz, Barnes, & Dvir, 2003).

Assuming each task is statistically independent, half of the tasks will be completed after the 50 percent and half before; therefore, CCPM suggests that the project buffer can be less than the sum the contingency margins of the individual tasks. It is unlikely that all the tasks on the critical chain be completed after their 50 percent mark; hence, the protection against uncertainty is improved by combining all the hidden contingencies embedded in individual tasks. This matter can be supported by a statistical theory that the standard deviation of the sum of a number of mutually independent

random variables is less than the sum of the individual standard deviation. This process can be executed on the non-critical chain activities (Raz, Barnes, & Dvir, 2003).

In a CCPM schedule, three types of buffer exist to protect the target date from variations. The project buffer protects the project date completion. The feeding buffer protects the critical chain against disruption from other chains. The resource buffer is for notifying the scheduler of a new resource being employed on the critical chain. Many techniques exist for determining the buffer length. Determining a reasonable buffer is an important task. Large buffers generate a schedule that resemble the traditional CPM schedule and short buffers fail to protect the schedule from variations (Yang, 2007; Newbold, 1998).

## **Buffer Sizing**

**Cut and Paste Method (C&PM).** The most important buffer is the project buffer, because it protects the project schedule from uncertainty. As rule of thumb, Goldratt proposed 50 percent of the Critical Chain duration as the project buffer and half of the non-critical chains' duration that join the Critical Chain as the feeding buffer. This is a linear approach to buffer sizing and as the duration of the project increases, the length of the project buffer increases. Using the 50 percent rule may lead to allocation of an unnecessarily overestimated project buffer, but the advantage is its simplicity. This method is known as the Cut and Paste Method (C&PM) (Ashtiani, Jalali, Aryanezhad, & Makui, 2007; Goldratt, 1997; Herroelen & Leus, 2000; Tukel, Rom, & Eksioglu, 2006; Newbold, 1998).

**Root Square Error Method (RSEM)**. The Goldratt's approach is probably sufficient for most purposes; although, Newbold (1998) offered a more realistic approach

for buffer sizing considering the risk variation that exists among tasks. His approach assumed a lognormal distribution for the probability of a task completion. Also, it assumed that a task should be completed within the worst-case duration estimates around 90 percent of the time. The difference between the average expected duration and the worst-case duration will be approximately two standard deviation. If  $w_i$  is the worst-case duration and  $a_i$  is the average duration, the standard deviation would be $(w_i - a_i)/2$ . Considering that Central Theorem applies, the sum of distributions will be normally distributed. Assuming the required buffer that is two standard deviation, the buffer will be:

$$2 \times \sigma = 2 \times \sqrt{((w_1 - a_1)/2)^2 + ((w_2 - a_2)/2)^2 + \dots + ((w_n - a_n)/2)^2}$$
(1)

This approach is known as Root Square Error Method (RSEM). It should be noted that these calculations are very approximate and further modification based circumstance may be required for adjusting the buffers sizes (Newbold, 1998).

**Modified RSEM**. However, the assumption that difference between the average expected duration and the worst-case duration will be approximately two standard deviation will not hold (Herroelen & Leus, 2000). To resolve this matter, Ashtiani et al. (2007) suggested replacing the denominator in the standard deviation formula with 1.3 as a more realistic approach. The resulting formula was:

$$2 \times \sigma = 2 \times \sqrt{((w_1 - a_1)/1.3)^2 + ((w_2 - a_2)/1.3)^2 + \dots + ((w_n - a_n)/1.3)^2}$$
(2)

The common assumption in the previous buffer sizing methods is that 50 percent of the safe estimate corresponds to variability in task duration. Although this 50 percent is not a reflection of variability since the distribution of task durations is typically skewed to the right. It is possible that the actual task duration would be much longer than predicted. While there might be more instances of shorter than predicted durations, these deviations will be relatively small. Therefore, in process buffer sizing one should be explicit about the underlying assumption regarding task duration (Goldratt, 1997; Tukel, Rom, & Eksioglu, 2006).

In the cases where the resource usage is close to the total resource availability, the probability that a delay will occur increases; therefore, larger buffers should be allocated to protect the due dates. Similarly, for a given number of tasks, when the number of precedence activity relationships increase, the probability of a delay increases. Since the tasks are more interrelated in this case, any delays in a task will affect all of its successors. Thus, the buffer size should be increased (Tukel, Rom, & Eksioglu, 2006).

Adaptive procedures. The buffer sizing method that takes into account the project characteristics, level of uncertainty, resource utilization, and network complexity are adaptive procedures. Adaptive Procedures with Resource Tightness (APRT) considers resource tightness, which is represented by Resource Factor (RF). It is a utilization factor. RF is the ratio of total resource usage to the total resource availability for each resource. Network complexity is represented as the ratio of the total number of precedence relationships to the total number of tasks (Tukel, Rom, & Eksioglu, 2006).

Assuming r(i,q) is the resource usage of activity *i* for resource type q;  $d_i$  the duration of activity *i*; Rav(q) is the availability of resource type q; *T* is the length of the critical chain; and  $VAR_i$  is the variance of activity *i*. For each feeding chain:

$$RF(q) = (\Sigma_i r(i, q) * d_i)/T * Rav(q)$$
; For each resource type  $q$  (3)

$$r' = max_q \{ RD(q) \} \tag{4}$$

$$K = 1 + r' \tag{5}$$

$$SUM = 0 \tag{6}$$

For every activity *i* on the longest path terminating at the critical chain:

$$SUM = SUM + VAR_i \tag{7}$$

$$BUFFER SIZE = K * sqrt(SUM)$$
(8)

The Adaptive Procedure with Density (APD) assumes *TOTPRE* is the total number of precedence relationship on a sub-network that feeds the critical chain and *NUMTASK* is the total number of tasks on the subnetwork (Tukel, Rom, & Eksioglu, 2006). For each feeding chain the *K* is:

$$K = 1 + (TOTPRE/NUMTASK)$$
(9)

$$SUM = 0 \tag{6}$$

For every activity *i* on the longest path ending by feeding to the critical chain:

$$SUM = SUM + VAR_i \tag{7}$$

$$BUFFER SIZE = K * sqrt(SUM)$$
(8)

In the process of selecting the buffer size, a project manager should consider selecting a method that results in a shorter project completion schedule, but also one that can be met with a high degree of probability. Simulations comparing C&PM, RSEM, APRT, and APD (not the modified RSEM) indicated that the C&PM and RSEM methods perform well in terms of probability of meeting the target due date, but buffer sizes are considerably larger, especially with C&PM. C&PM is considered to be a good enough method due to its simplicity, but simulation studies indicated that C&PM schedule is 17 to 25 percent longer than either of the adaptive methods (APRT and APD). Adding large buffers to the project schedule push the target due date further to the future, but the probability of passing the due date only decreases marginally. In a project environment where the uncertainty level is relatively low, adaptive procedures are good choices, but in high uncertainty environments, specifically large projects, the probability of meeting on-time completion can be as low as 60 percent. The RSEM holds the middle ground between C&PM and adaptive procedures (Tukel, Rom, & Eksioglu, 2006; Bie, Cui, & Zhang, 2012).

In most buffering methods, all activities in the project are assumed to be independent of each other. However, this is an unrealistic assumption because effects of resource sharing and common environmental risk factors on some activities is inevitable. Uncertainty of the project increases as the duration of these risk-related activities tend to vary together. Therefore, previous approaches may underestimate the required buffer size to protect the target due dates. Adaptive procedure with Activity Dependence (APAD) considers these dependencies and calculates buffer size differently (Bie, Cui, & Zhang, 2012). Assuming:

- *N* is the total number of activities in the critical chain
- *M* is the number of the activities affected by the risk factor in the critical chain
- $K_i$  is the percentage of uncertainty if duration activity *i* explained by the risk

factor

• *VAR<sub>i</sub>* is the variance of the duration of activity *i*.

For each feeding chain, the longest path ending at the critical chain should be determined, N will be the number of activities on this path, M will be the number of

activities affected by the risk factor on this path,  $K_i$  will be the percentage of uncertainty of duration of activity *i* explained by the risk factor on this path, and  $VAR_i$  will be the variance of the duration of activity *i* on this path. The project buffer size of the feeding buffer can be calculated as:

$$Dependence \ degree(DD) = M/N \tag{10}$$

Dependence factor(DF) = 
$$\sum_{i} K_i / M$$
 (11)

$$r = DD * (exp(DF^2) - 1)$$
<sup>(12)</sup>

Buffer size = 
$$(1 + R) * (2 * (\sum_{i} VAR_{i})^{1/2})$$
 (13)

The two characteristics representing the dependencies of a project are seen in the calculation as Dependence Degree (DD) and Dependence Factor (DF). Computational experiments suggested that ADAP provides better protection to target dates compared to methods that assume the independency of tasks, when at least either DD or DF is at a high level (Bie, Cui, & Zhang, 2012).

**Fuzzy numbers**. In non-routine projects, due to the unavailability of the statistical data, regular CCPM buffer sizing methods cannot be applied. In order to overcome this downfall, Long and Ohsato (2008) developed another buffer sizing method based on the square root of the sum of the squares of the safety times estimated by fuzzy numbers. The safety time of each activity is determined as the difference between suitable deterministic duration and the high agreement duration in the model of trapezoidal fuzzy numbers TrFN (a, b, c, d). The high agreement duration is calculated by using an agreement index (AI), which is defined as the percent of the fuzzy event (A)

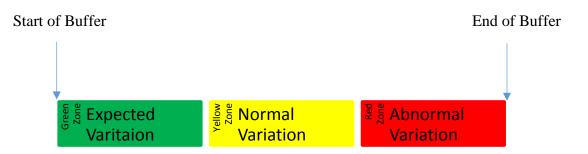
inside the boundaries of the fuzzy event (B). Calculations with fuzzy numbers allow the incorporation of uncertainty on parameters. Assuming  $st_i$  is the safety time of activity *i*,  $t_i^h$  is the high agreement duration,  $t_i^d$  is the suitable deterministic duration, and *P* is the number of tasks in the critical chain in the initial deterministic schedule. The project buffer size is calculated (Long & Oshato, 2008; Bie, Cui, & Zhang, 2012):

$$st_i = t_i^h - t_i^d \tag{14}$$

Buffer Size = 
$$\max_{p=1,...,P} (\sum_{i \in p} st_i)^{1/2}$$
 (15)

#### **Buffer Management**

The purpose of buffers is to protect the schedule from variation. The project buffer is depleted as delays along the critical chain accumulate. In order to inform project managers about the status of the project in terms of on-time completion of tasks/project versus the consumed buffer, the CCPM uses fever charts. To produce fever charts, the project buffer is divided into three equal sections. The first one-third section of the buffer is the green zone or the expected variation zone. This section is expected to be consumed due to inherent task uncertainties. In this case, project managers do not need to take excessive corrective actions as it may cause wasted time and loss of focus. The second one-third of the buffer is the yellow zone or normal variation. Consumption of the second third of the buffer is caused by inherent uncertainty of task duration prediction. Consumption of the second third of the buffer is not a reason to raise alarms, but projects mangers should start to create plans to recover the lost time. It is important to only create plans, but not to execute them. In the yellow zone, project managers should start to be prepared. These plans should only be executed if consumption of the last third of the buffer starts to take place. The last third of the buffer is the abnormal variation or the red zone and is the result of special cause of variation. In this section, project managers need to take actions to avoid missing the deadlines and restore buffer. Procedures are the same for the feeding buffers. In case of feeding buffers, if the project buffer still contains adequate safety time, immediate actions might not be necessary even if the feeding buffer status is red. Figure 3 illustrated buffer variation areas (Budd & Cerveny, 2010; Deming, 1986).



*Figure 3.* Buffer Variation Area. Adopted from "A Practical Guide to Earned Value Project Management", 2<sup>nd</sup> ed., by C. I. Budd, and C. S. Budd, 2010. Copyright 2010 by Management Concepts, Inc.

## **Critical Chain Scheduling**

In the process of scheduling in the single project environment, there are seven

generic steps.

1- Create the initial plan, containing the logical relationships and durations that have

safety time removed.

2- Load level, by eliminating all resource contention, working from the end to start

of the project (first backward pass).

3- Detect the Critical Chain, which is the longest path of resource and task

dependencies (second backward pass)

4- Calculate and insert the project buffer, identifying the buffer points

5- Calculate and insert the feeding buffer for all the paths feeding to the critical chain, resolving any newly created/discovered resource contention.

6- Add resource buffers to ensure timely notification of resources that have no predecessors and to all resources that have work assigned on the critical chain.

7- Analyze the schedule and evaluate options to complete the project at an earlier date; make selected changes, review and approve changes, and update the schedule. This is recommended for longer projects or if the project completion date is far in the future (Budd & Cerveny, 2010; Newbold, 1998).

#### **Criticism of Critical Chain Scheduling**

Existing scheduling software do not carry an optimal algorithm for resource leveling and resource-constrained scheduling. These software simply rely on priority rules for generating a precedence and resource feasible schedule. Based on these rules, the scheduling priority is given to an activity on the basis of activity attributes, such as latest start time (LST), latest finish time (LFT), and so forth. Computational experiments suggests that LST and LFT rules may be the best priority rules, but it is still possible to generate a project schedule that is lengthier than average. These scheduling software consider schedule information as proprietary information and do not provide detailed description of the rules that are in use. These software may generate a baseline schedule that might be far from the optimum. It is suggested that Primavera Project Planner delivers the best resource-constrained project scheduling performance (Herroelen & Leus, 2000; Kolisch, 1999). CCPM theory does not offer a prescribed resource leveling algorithm for the numerous algorithms that have been published in the operations

research literature; therefore, there is no specific way to achieve the optimum baseline schedule (Raz, Barnes, & Dvir, 2003).

Decreasing Work in Progress (WIP) is considered one of the most important measurements of a project schedule. The aim of the CC scheduling method is to minimize the WIP and schedule tasks as late as possible while keeping the project due date sufficiently protected. This decreases the chance of rework if a design problem is discovered. Also, it concentrates or maximizes the use of cash by pushing out investment until it is absolutely needed (Herroelen & Leus, 2000).

CCPM considers multitasking as the biggest killer of lead time. Some studies show that multitasking actually improves productivity at certain level, but too much multitasking has a negative effect. It is a well-known fact that taking action ahead of time (preemption) for a task is harmful for the flow time of jobs; however, it is also a wellknown project scheduling fact that activity preemption may decrease the duration of a project (Herroelen & Leus, 2000; Adler & Benbunan-Fich, 2012; Appelbaum, Marchionni, & Fernandez, 2008; Raz, Barnes, & Dvir, 2003).

Depending on how the baseline schedule is generated, different sequences in a baseline schedules with a different critical sequence will be created. Suboptimal procedures creating schedules for a resource-constrained project may yield a different feasible schedule with different critical sequences. Even alternative optimal schedules may exhibit different critical sequences. Creating a good baseline schedule is not easy, but it is an important a task. There are instances that commercial software produces a baseline where the duration is above the optimum (Herroelen & Leus, 2000). Feeding buffers are placed whenever a non-critical chain activity joins the critical chain to protect the critical chain from delays taking place on the activities on the feeding chain. Feeding buffers are inserted after that critical chain is identified. When feeding buffers are inserted by pushing back the feeding chain, the critical chain might not be the longest sequence. This becomes more important for a projected schedule in which every gating task (tasks without predecessors) is set to start at its scheduled time in the baseline schedule and the road runner mentality dictates the start times of the other activities. It may cause for the critical chain, which determines the length of the project, to start later and push back a non-critical chain. This is rather counter-intuitive. A complicated situation might be created after inserting buffers to a feeding chain that feeds another chain or is being fed by another chain of activities. This happens if the buffers are inserted by pushing back a chain of activities. Contention of resources may be complex to resolve (Herroelen, Leus, & Demeulemeester, 2002).

CCPM assumes that all task owners overestimate task durations and embed safety time in the task before with a 95 percent confidence level. Also, execution of each task will be expanded to fill the allotted time (Parkinson's Law). However, CCPM falls short on providing proof for task overestimation assumption and Parkinson's Law. Hill, Thomas and Allen (2000) provided contradictory results. In a major financial organization, out of 500 analyzed tasks durations, eight percent of the actual task times were equal to estimation, 60 percent of the tasks were reported as complete in less than the estimated time (in support of overestimation, but against Parkinson's Law), and 32 percent of tasks were completed after the estimated time indicating that the contingency factor, if it existed at all, was certainly not sufficient for the 95 percent confidence level.

CCPM also does not address the issue of how a project manager should determine the embedded contingency factor. It is likely that task owners embed more safety time in their estimates, with the knowledge that their estimates will be reduced (Raz, Barnes, & Dvir, 2003).

## **Previous Case Studies**

Using a theoretical, but realistic, set of time estimates for tasks involved in creating an advertisement campaign, CCPM showed a 20% reduction in project length compared to PERT/CPM method, from 29 weeks to 23 weeks. In this case, the estimated task duration was shortened by 50 percent and used the C&PM for setting the buffer times (Budd & Cooper, 2004). In a similar study in the advertising industry, in a multi project environment, CCPM showed a reduction of between 31 to 43 percent in the project duration compared to PERT/CPM (Budd & Cooper, 2005). In a case study by Yang (2007), the concept of CC scheduling was used to shorten the total construction time, but achieved opposite results. The original schedule under CPM was 366 days and after rescheduling using the CCPM the duration was 515 days. This case study makes the impression that the CCS does not have shorter duration than CPM, but by excluding the project buffer from the CCPM schedule, this scheduling method delivers shorter duration in comparison to the CPM schedule.

## **Literature Conclusion**

By holding buffers at the project level versus task level, Critical Chain Project Management tries to decrease project duration and increase the project schedule fidelity (reliability) (Doyle, 2010). CCPM minimizes the negative effects of student syndrome and Parkinson's Law and eliminates multitasking, resulting in reduced time in schedules. By reducing the schedule duration, the possibility of budget overruns and scope creep are reduced. Using Critical Chain Project Management provides improvements in aspects such as schedule, resource, budget, scope, and quality, resulting in heightened returns for stakeholders (Hilbert & Robert, 2010). In order to achieve this duration reduction, every completed activity should be reported immediately to carry out other activates (road runner ethics) and absorb benefits of early completion of a task. Under CPM, any delays in tasks will be passed on to the next activities and cause project delays, but any early completion will not advance the project due to sandbagging and Parkinson Law. In CCPM, delays in tasks will be absorbed by the project buffer instead of being passed on to the next activity and delaying the whole project.

#### Methodology

## **Participants and Procedure**

The intention for this study was to determine if CPM or CCPM delivers the shorter project duration in a specific construction project. In order to fulfill this intention, the researcher acquired a project that was already scheduled and planned using CPM and rescheduled it using the CCPM scheduling method. The intended project was in the construction industry and had an original duration of seven months.

The acquired data was the construction of a concourse section in a mall at a university. The data was provided by a faculty member in the Architectural and Manufacturing Sciences (AMS) department at Western Kentucky University. The data was already scheduled using the CPM scheduling method. The task durations for the project were predicted based on a 90 percent probability of being completed on time, as confirmed by the data provider. The schedule was also part of a larger project and this part of the schedule was exported for manageability purposes for this study. The exported project had 157 tasks, including summary and milestone tasks. These tasks were scattered between seven Work Breakdown Structures (WBS) with no logical relationships existing among them.

The procedure created a single project environment to avoid the complexities that exist in a multi-project environment. This kept the comparison between CPM and CCPM scheduling method simple enough to facilitate demonstration of the differences between the two methods. Since each construction project is unique, the selected project was typical in construction, as confirmed by the provider.

As discussed in the literature review, the traditional project scheduling method of CPM uses estimates that have a 90 to 100 percent probability of on-time completion. Critical chain uses estimates that have 50 percent probability of on-time completion. Goldratt suggested cutting conservative estimates in half will achieve this objective. Therefore, in the process of changing the CPM schedule, each activity duration was decreased by half (Goldratt, 1997; Blackstone, Cox III, & Schleier Jr, 2009). The original duration for task dependent activities was kept based on their original times. Task dependent activities are activities where the allocated number of resources has no impact on the determination of duration. In other words, the activity is supposed to take a certain amount of time to be performed irrespective of the resources it has, such as concrete curing.

In the process of adding buffers in CC scheduling, the C&PM was used due to its simplicity and the fact it creates the longest CC schedule, as discussed in the literature review. Therefore, if this schedule is shorter than the CPM schedule, the rest of buffer sizing methods will also create shorter schedules than the CPM method.

The following steps were followed for establishing the CCS:

1- Established a project basic information schedule using the data provided by the original schedule. This schedule included activities, resources and calendar, and assignment of resources and calendar.

2- Leveled the resource, to minimize work-in-progress activities as late as possible to avoid multi-tasking, after considering resource contention.

3- Identified the critical chain, considering all logical and resource-dependency relationships between activities.

- 4- Generated all buffer activities and assigned relationships.
- 5- Inserted buffers into the schedule network.

The necessary information for the above steps follows:

• To resolve resource contention, the activity with the lower ID number in the Work Breakdown Structure (WBS) had higher priority and the ID was used to level resource contention.

• As mentioned, 50 percent of the critical chain length was the length of the project buffer (C&PM). Similarly, 50 percent of the feeding chain was used as the length of the feeding buffer.

• Buffer activities were assigned a finish to start (FS) logical relationship with their related chain.

## **Instruments and Materials**

The software used for checking and reading the original CPM schedule was Microsoft Project<sup>™</sup> (MSP). The selection of this software was based its. The software that was used for scheduling based on CCPM was ProChain<sup>™</sup>, which is a commercial software that can be overlaid on Microsoft Project<sup>™</sup>. This software was selected for its ability to execute CC scheduling and its ability to be overlaid on MSP. The ProChain software was funded by Western Kentucky University's graduate school for the purpose of this study.

## **Threats to Validity**

1- The assumption that every task had 50 percent embedded contingency in it might not be true for every task. Each task may have had a different amount of embedded contingency in it.

2- As this project was in construction, the result might not be applicable to other types of projects.

3- The data might have carried a modified task duration rather than the original estimates reported.

4- The actual use of CCPM was not studied, since it was not executed in reality.

## Analysis

Comparison between these two scheduling methods was done based on the final scheduling duration. A Gantt chart demonstrated differences between the two scheduling methods. In order to compare efficient usage of man power, the percentage of actual work completed was used to compare the two methods (actual work / total actual work) after consumption of 25, 50, and 75 percent of the duration of the project. In MS project, percent complete is really percentage duration completed in the project and is calculated as actual duration divided by total duration. Actual work completed in the MS project is defined as the man-hour that was used divided by total actual work, which is the total man-hours needed.

#### Findings

The original plan before resource leveling was 199 days. The project had 15 resource groups. Before resource leveling, nine of the resource groups were over allocated. By running the 'level resource' function embedded in MSP, the resources were leveled. In the process of resource leveling, MSP is able to adjust individual resource assignments on an activity and create splits in remaining works. After resource leveling the project duration was 218 days. This schedule can be found in Appendix A.

ProChain software treats separate terminating tasks as endpoints that need to be protected with project buffers; therefore, there should be only one task with no successors and a project should have only one task or milestone that terminates a project network. The provided schedule contained seven tasks (ID numbers 11, 42, 88, 67, 104, 141, 157) without any successors. If the CC scheduling process would have been executed with this condition, ProChain software would have identified each of these tasks as the end of a project network and placed a project buffer in the end of each of them. In order to avoid this complication, the task 'project completion' was defined as the successors of these tasks. The result of this action created only one project buffer and avoided the creation of multiple project buffers. ProChain version 12 executes critical chain scheduling different than the traditional CC scheduling method described in the literature review. With the default settings, feeding buffers are not created in ProChain 12. In order to resolve this matter and schedule the project based on the traditional CC scheduling method and creation of feeding buffers, the option of traditional critical chain mode was activated under the ProChain options, and project/feeding buffers were set as half of the critical/feeding chain duration.

In order to achieve task durations with a 50 percent probability of being completed on-time, the task durations were cut in half. After these modifications, the rescheduling function for the project, based on the CCPM, was executed. Project duration decreased to 173 days, with one project buffer (36 days) and 12 feeding buffers. The length of the critical chain was 115.5 days. The project buffer duration is less than half of the critical chain duration because ProChain does not include time of the predecessor when tasks are overlapped due to lead and lag times on the linkages (or, in certain cases with FF links, the successor). The effect of overlapping on buffer sizing is similar with other link types (SS, FF, and SF). When there is a lead time, the duration of that lead time does not contribute to the buffer size. The schedule based on the CCPM can be found in Appendix B.

## Discussion

Feeding buffers' duration are calculated as half of the duration of its feeding chain. In some cases, adding the feeding buffer duration to the original duration of a feeding chain may result in an alteration. Consider the scenario illustrated in Figure 4. Task A, with duration of seven days, and task B with the duration of 6 days, both feed task C with duration of three days. In this scenario, task A and C are the critical tasks, creating the critical chain, and task B is the feeding chain. By adding the feeding buffer to the feeding chain, the total length of the feeding chain will be nine days. Based on the CCPM concept, the length of the project will be the length of the critical chain plus the project buffer, which will be 15 days. As illustrated in the figure, the length of the project now is 17 days instead of being 15 days. By putting a feeding buffer for task B as the feeding chain, this chain was pushed back for two days.




Figure 4: Complications of Feeding Buffer.

The original data contained a 'must start-on' constraint on the starting tasks in each WBS. As a result, the duration of the project was under the influence of this constraint rather than solely being dependent on the length of the critical chain and the buffers. The combined effect of a 'must start-on' constraint for starting tasks and their successive tasks being scheduled as late as possible creates an unnecessary buffer extension. An example of this can be seen between task ID 4 (starting task) and task ID 13 in Appendix B.

In the CCPM, feeding buffers are used to protect the critical chain from uncertainties that exist in the feeding chain. Feeding buffers are connected to the feeding chains using a FS relationship, but no resources are allocated to them. If a task runs late on a feeding chain, that chain starts to consume its feeding buffer. No resource is allocated to feeding buffers because it is not predictable which tasks will run late; therefore, the resources to be used in the feeding buffers is unknown. There might be a case where resources that are consuming the feeding buffer are actually needed elsewhere on other tasks. This will result in further resource contentions and complications.

It is true that each task's on-time completion in a schedule is independent, but the probability of a project on-time completion is the combined effect of its tasks. Consider a project containing two consecutive tasks, each having 50 percent chance of on-time completion. The probability of on-time completion of the project is the integration of the tasks' on-time completion probabilities, in this case 25 percent. The more tasks a project contains, the more uncertainty the project has to face. The traditional solution is to add safety time to each individual task. By adding safety time to each task, the probability of on-time completion probability of the project is increased; hence, the combined probability which is the on-time completion probability of the project is increased. However, this a faulty solution. Consider  $X_i$  is the on-time completion probability of task *i* and *Y* is the on-time completion probability of the project (0 < X, Y < 1); therefore,  $Y = X_1 \times X_2 \times ... \times X_i$ . Now as number of task goes higher (*i*) the probability of on-time completion gets smaller ( $\lim_{t \to \infty} X_1 \times X_2 \times ... \times X_i = 0$  *if* 0 < X < 1), because  $X_i < 1$  (mathematically any

number multiplied by a number less than 1 gets smaller). In the end, no matter how much safety time is added to each task to ensure its on-time completion of the project, it get closer to zero, as the number of tasks increase.

In CCPM, the probability of on-time completion is the combined effect of feeding chains and the critical chain. In CCPM, X can be defined as probability of on-time completion of each chain. The CCPM approach is to concentrate the safety times at higher levels i.e. in feeding buffers and project buffer; therefore, increasing X's. At the same time, by creating chains the number of i's is decreased; hence, the number of times a number less than one is multiplied to another number less than one is decreased. The combined effect of decreasing i and increasing X, is increased probability of on-time completion of the project (Y).

Compared to CCPM scheduling method, the CPM scheduling system is more forgiving. Under CCPM, determining the correct logical relationship between activities is necessary since activities without any relationship will be pushed to be executed as late as possible. Also, activities without any successor will be treated as endpoints and create complications as discussed earlier, resulting in wrong construction procedures. Conversely, activities without clear preceding and succeeding relationship will be arranged in their as soon as possible dates under CPM. By executing activities as soon as possible the, possibility of later complications are avoided.

The goal in CC scheduling is to create a shorter project duration and a lean schedule. It starts by creating task networks of logical relationships among tasks of finish-to-start and adding buffers afterwards. The result is a shorter project duration. However, as it can be observed in the current study schedule, complicated relationships commonly appear in construction projects, i.e. a mixture of finish-to-finish, start-to-start, or start-to-finish logical relationships. Therefore, a conclusion might be that CC scheduling with the ProChain software is not suitable for projects containing complicated logical relationships, as it may create complications in buffer sizing procedures.

## Conclusion

The first research question was to determine which scheduling method deliver a shorter project schedule. The duration of the analyzed project, after cutting the task durations to half and rescheduling using the CC method, was decreased to 173 days. This duration is more than the sum of critical chain duration and project buffer due to push backs created by the feeding buffers and extensions caused by the 'must start-on' constraint on the starting tasks. The length of the project without its project buffer is 137 days, different than the critical chain length (115.5 days), containing the push backs created by the feeding buffers and 'must start-on' constraints. See Table 1.

## Table 1

Situation	Total Project Duration	Project Buffer	Net Project Duration
Original project without resource leveling based on CPM	199 days	0	199 Days
Original project with resource leveling based on CPM	218	0	218
Original project based on CCPM	173	36	137

## Project information on different scenarios

Compared to the CPM schedule, the schedule under CCPM is 45 days shorter. Completion of the project in 173 days means complete consumption of project buffer, which is very unlikely (worst case scenario). There is a possibility that the project under CC schedule could be completed in 137 days without consumption of the project buffer, but it is very unlikely (best case scenario). The most probable scenario is consumption of at least some of project buffer duration and reaching the yellow zone of the buffer. Considering this scenario, the project would be completed somewhere in the yellow zone (between day 149 and 161) of the buffer. This average time saving under CCPM is about 25 percent. The length of the project without a project buffer is 137 days. This means if all the tasks, each having a 50 percent chance of on-time completion, were completed ontime, no buffer would be used and project would be completed on day 137. If all tasks were late and all of the buffer was consumed, the project would be completed on day 173. Comparing the project network between CC scheduling method and CPM reveals that the project under CC scheduling would be completed earlier even if the buffers were consumed completely. This provides evidence that CCPM can produce more condensed schedules. Based on this, the critical chain scheduling method delivers projects faster. Therefore, it is a suitable alternative to CPM scheduling. See Table 2.

#### Table 2

^	Sche	duling based on C	CCPM	Scheduling based on CPM
	Completion in the green zone buffer (best case scenario)	Completion in the yellow zone buffer (most probable scenario)	Completion in the red zone buffer (worst case scenario)	On-time completion (most probable but not with 100 % chance)
Project Length	137-149 Days	149-161 Days	161-173 Days	218

Completion of project based on different scheduling methods

The second research question was which scheduling system makes a more efficient usage of time. For this study, after 25 percent duration of the project was consumed, the percentage of actual work performed by CPM was 25 percent, which is lower than the 38 percent under CCPM in a similar situation. After half of the project duration was consumed, the actual work completed using CPM was 50 percent and 72 percent for CCPM. Finally, after 75 percent of the project duration was consumed, the percentage of actual work completed for CPM was 75, and 85 percent for CCPM. These numbers showed that not only the CC schedule delivers shorter project duration, but also better usage of resources.

Under CC scheduling, the critical chain is determined not only based on the duration of the task and logical relation among tasks, but also on the resource dependences. The difference between CCPM and CPM not only exist in how to approach resource dependencies, but also in their management approach. Creation of only one critical chain helps project managers to focus the bulk of their attention on the critical activities (i.e. the critical chain). In CCPM, it is necessary to complete the critical activities as early possible. In contrast, there is the possibility in CPM scheduling that multiple critical paths may be created. This may cause focus confusion. It may also result in multi-tasking when executing projects.

Critical Chain Project Management, derived from Theory of Constraints, is an alternative approach toward scheduling projects. By addressing Critical Path Method weaknesses in estimating task durations, removing individual safety times embedded in each task, and inserting buffers at a project level, CCPM may be able to reduce the duration of projects. This study was a test of this assertion. Comparing the project network under CPM and CCPM for this study reveals that CCPM has the possibility of a 19 percent (worst case scenario and using complete project buffer) to 36 percent (not using project buffer at all) time saving in comparison to CPM. CCPM not only delivered shorter project deliveries, but also demonstrated better usage of resources.

Many scheduling textbooks do not contain CC scheduling methods. In order to achieve the overall benefits of CCPM, such as shorter project duration, centralized contingency, better resource usage, and focused attention, it is essential to educate project practitioner's about CCPM. Current commercial scheduling software packages (e.g. Primavera) do not include CC scheduling methods. Incorporating this method in commercial software with a comparison function would allow the differences between CPM and CCPM scheduling methods to be analyzed. Complete application of CCPM in the construction industry requires further studies.

## **Further Research**

CC challenges the duration estimate used in CPM as being impractical. Because CPM embeds safety times in task levels, it is essential to revise the duration of each activity using CCPM. In order to achieve more realistic estimations and achieving task duration with 50 percent probability of on time completion, Goldratt suggested cutting duration estimated task times by half. However, in the construction industry, the productivity of different working crews and their working rates are very unpredictable; therefore, cutting the task duration by half seems unreasonable. Although some data is available with regard to tasks durations and productivity of crews in construction from commercial databases, it is necessary to develop data that can be used for estimating the duration of tasks with 50 percent chance of on-time completion for the application of CCPM.

As observed in this experiment, the completion of the project takes place faster than the CPM, raising the possibility of faster consumption of cash resources. Faster consumption of cash resources may be considered as a negative point. At the same time, better usage of labor resources, as observed, may result in cost reduction. Therefore, the combined effect of faster project execution and better resources usage on cash flow is unknown. Studies are required in order to set up an appropriate performance measurement system under CCPM.

The buffer method allocation used in this study was C&PM and considering the 50 percent length of the chain as the buffer size creates the biggest buffer compared to other buffer sizing methods, such as RSEM. The question of how to decide a reasonable buffer size is essential for successfully running a CC schedule in the construction

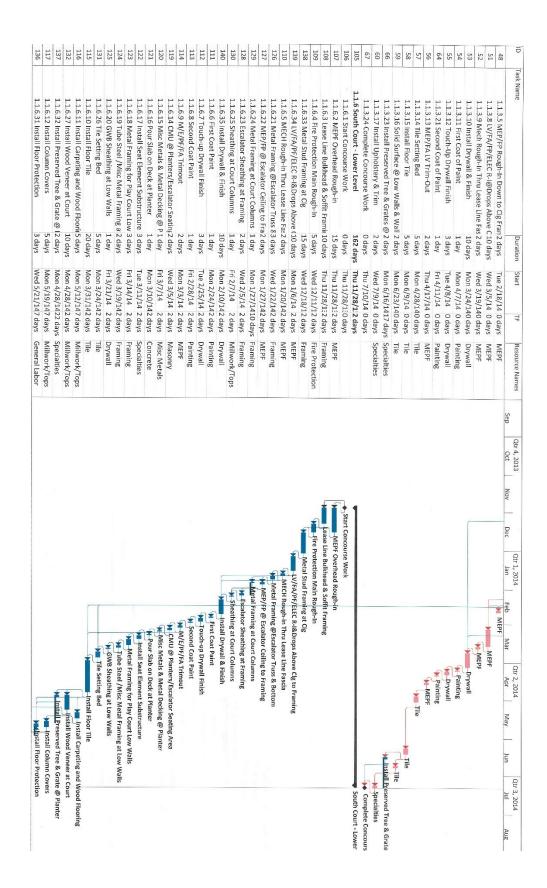
industry. This issue requires empirical studies, considering various construction projects using different buffer sizes. Further studies to find practical buffer sizing methods for different types of construction projects is recommended. Also, modified buffer sizing systems for practical usage in different projects that are exposed to different level of risks and uncertainties is required. For example, locations with more severe weather conditions require a lengthier project buffer compared to locations with more stable weather conditions. Different seasons may require different buffers.

In this experiment, part of a bigger schedule was exported and considered as a project and its schedule. As mentioned earlier, no logical relationship existed between its WBS's in this schedule. This is due to the fact that this schedule was for a large construction project where multiple crews were working simultaneously for a different WBS and their work outcome did not have any effect on other WBS. In order to achieve a more coherent and realistic picture, rescheduling of the entire project would be required. This data was unavailable at the time of this experiment.

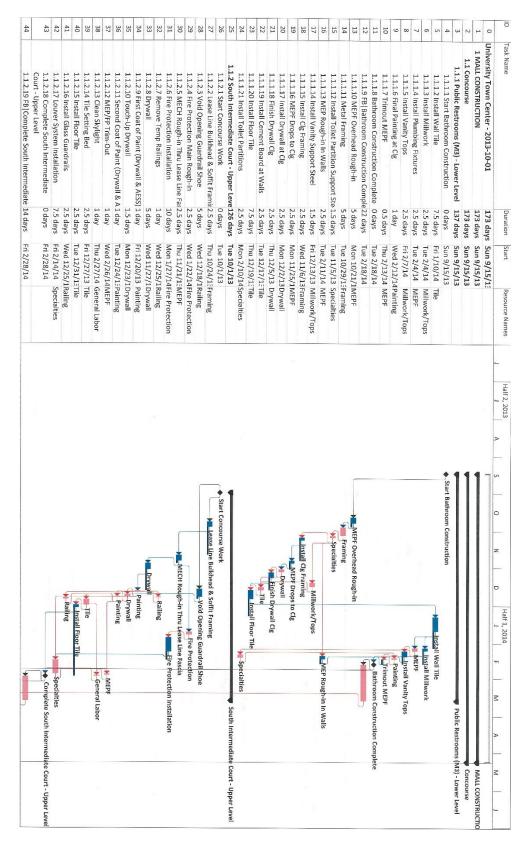
sun 9/2/13 1319 d Sun 9/2/13 132 d NUEP File 20/2/13 132 d NUEP File 20/2/	4.0	1.1.4.1 Start Concourse work o days
Mitrep       Secial calculation       Secon calculation       Secon calculation <td></td> <td></td>		
MEPF       Specialities       Specialities       Orywall       Free Potection       Orywall       Free Potection       Orywall       Painting       Specialities       Orywall       Painting       Orywall		1.1.4 South Court - Upper Level 114 days
MEPF       Specialities       Millwork/Tops       Specialities       Specialities       Diffier       Millwork/Tops       Specialities       Specialities <tr< td=""><td></td><td>1.1.2.18 Complete Concourse Work 0 days</td></tr<>		1.1.2.18 Complete Concourse Work 0 days
MEFF       Secicities       Secicities       Milwork/Tops       Milwork/Tops       Milwork/Tops       Specialities       Milwork/Tops       Milwork/Tops       Specialities       Milwork/Tops       Specialities       Milwork/Tops       Milwork/Tops       Specialities       Milwork/Tops		1.1.2.13 Clean Skylight 2 days
MEPF     Framing       Secialities     Framing       MINOPI/Tops     Millophythic       Orywall     Millophythics       Differ     Millophythics       Millophythics     Millophythics       Differ     Millophythics       Millophythics     Millophythics       Differ     Millophythics       Millophythics     Millophythics       Differ     Millophythics       Differ     Millophythics       Millophythics     Millophythics       Millophythics     Millophythics       Millophythics     Millophythics       Differ     Millophythics       Differ     Millophythics       Differ<		Jut
<ul> <li>MEPF</li> <li>Framing</li> <li>Milvork/Tops</li> <li>Mereining</li> <li>Milvork/Tops</li> <li>Mereining</li> <li>Mereining&lt;</li></ul>		
MEPF       Specialities       Specialities       MEPF       Framing       The       Milwork/Tops       MEPF       Onywall       Drywall       The       Milwork/Tops       MEPF       Onywall       The       Milwork/Tops       MEPF       Onywall       The       Milwork/Tops       MEPF       Milwork/Tops       Start Concourse Work       Fire Protection       Drywall       Start Concourse Work       Fire Protection Nain Rough-In Thru Lese Line Facility       Proval       Start Concourse Work       Fire Protection Nain Rough-In Thru Lese Line Facility	0,	nstallation
<ul> <li>MEPF</li> <li>Franking</li> <li>Mepfile</li> <li< td=""><td></td><td>1.1.2.14 Tile Setting Bed 5 days</td></li<></ul>		1.1.2.14 Tile Setting Bed 5 days
<ul> <li>MEPF</li> <li>Franting</li> <li>MEPF Overhead Rough-in Meter Forestall value Farations (Meter Forestall value Farations (Meter Forestall value Farations) (Meter Firming and Cardinal Shore) (Meter Forestall value Farations) (Meter Forestall value Farations) (Meter Forestall value Farations) (Meter Firming Fatures) (Meter Forestall value Farations) (Meter Firming Fatures) (Meter Forestall value farations) (Meter Firming Fatures) (Meter Firmi</li></ul>		1.1.2.16 Install Glass Guardrails 5 days
<ul> <li>MEPF</li> <li>Franing</li> <li>Mepr Overhead Bough-In</li> <li>Mepr Overhead Boor Time</li> <li>Second Coat of Paint (Drywall Boor Installation Protection Installation Protectin Installation Protecti</li></ul>		
estion estin e		1.1.2.11 Second Coat of Paint (Drywall & A 2 days
estion Fire Power Construction WEPF Coverhead Rough-in WEPF Coverhead Rough-in Wertal Toiler Partition Support Steel Wertal Toiler Partition Support Steel Wertal Toiler Portion Fire Porti		1.1.2.10 Touch-Up Drywall 3 days
ection		1.1.2.9 First Coat of Paint (Drywall & AESS) 2 days
estion WEPF Coencerd Rough-in Wetal Framing Wetal Framing Wetal Framing Wetal Framing Wetal Clg Framing Wetal Clg Framing Wetal Clg Framing Wetal Clg Framing	Fri 3/14/14	1.1.2.6 Fire Protection Installation 20 days
ection Public Restrooms (M3) - Lower Level Public Restrooms (M3) -	Fri 2/28/14	1.1.2.8 Drywall 10 days
es wifeF Overhead Rough-in wifeF Overhead Rough-in wifeF Overhead Rough-in wifeF Overhead Rough-in wifeF Drops to Cl wifeF Drops to Cl wife		1.1.2.4 Fire Protection Main Rough-In 5 days
es MEPE Overhead Rough-in MEPE Overhead Rough-in MEPE Overhead Rough-in MEPE Overhead Rough-in MEPE Overhead Rough-in MEPE Overhead Rough-in MEPE Drops to Ed MEPE Drops to Ed MERE Dro		ne Fas
es MEPE overhead Rough-in MEPE overhead Rough-in ME	5	1.1.2.3 Void Opening Guardrail Shoe 10 days
es (Tops)(Tops (Tops (Tops (Tops)(Tops (Tops)(T	Fri 2/7/14	1.1.2.2 Lease Line Bulkhead & Soffit Framir5 days
es MEPF Overhead Rough-in MEPF Overhead Rough-in Mere Route I Franting MEP Route I Franting MEP Route I Franting MEP Drops to Cl Mere Route I franting Mere Route I franting Mere Route I franting Mere Route I franting Mere Route I franting MEP Drops to Cl Mere Route I franting Mere Route I franting Mer		1.1.2.1 Start Concourse Work 0 days
es VTops	-	1.1.2 South Intermediate Court - Upper Leve 205 days
es MEPF Overhead Rough-in Metal Faming Metal Faming Metal Toller Partition Support Steel MEP Drops to the function walls MEP Drops to the function wall finish Drywall at Cig finish Drywall at Cig f		1.1.1.8 Bathroom Construction Complete 0 days
es MEPF Overhead Rough-in Metal Franing Metal Franing Metal Rough-in MEP Rough-in Wals Install Operation Support Steel Install Operation Install Operation Install Operation Install Operation Install Operation Install Operation Install Operation Install Miter Tops Install Comert Board at Wa Install Operation Install Comert Board at Wa Install Comer	Fri 1/24/14 115	1.1.1.7 Trimout MEPF 1 day
Start Bathroom Construction     Meal Framing     Meal Framing     Install Toilet Partition Support Steel     MEEP Rouzbain in Walls     Install Up Framing     Jostall Doywall at Cg     Jostall Doywall at Cg     Jostall Doywall at Cg     Jostall Doywall at Cg     Jostall Incort at Wa     Install Floor Title     Jostall Floor		1.1.1.6 Final Painting at Clg 2 days
Start Bathroom Construction Metal Framing Lussal Toilet Partition Support Steel Install Cig Framing MEP Rough: In Walk MEP Rough: In Walk MEP Rough: In Walk Install Cig Framing Finish Drywall at Cig Finish Drywall at Cig Install Cig Framing Install Cig Framing		tions
Start Bathroom Construction     Metal Framing     Metal Framing     Metal Framing     Metal Steel     Mathematical Under     Mathematical Under Steel     Mathematical Under Steel     Ma		
Start Batkroom Construction     MEPF Overhead Rough-In     Metal Francing     Justall Toilet Partition Support Steel     Justall Vanity Support Steel     Justall Cig Francing     Justall Cig		Fixtures
Start Bathroom Construction ming pr (citizes pr work/Tops ming pr work/Tops mathematical values mathematical values mathemat		
>F     Start Bathroom Construction       ning     MEPE Coverhead Rough-in       cialties     Metal Framing       yr     Install Toller Partition Support Steel       work/Tops     Install Cig Framing       yr     Install Cig Framing		
>F     Start Bathroom Construction       ning     MEPE Overhead Rough-in       >F     Metal Franing       >F     Install Toller Partition Support Steel       worl     Install Compose to Cig       >F     Install Compose to Cig	0,	
MEP Drown Construction MEP Coverhead Rough-in Metal Franking Metal Toulet Partition Support Steel MEP Council Vanity Support Steel MEP Drops to Clg MEP Drops to Clg Mer Inish Drywall Clg		ard at Walls
MEPF     Mep     MepF     Mep     MepF     Mep		
MEPF     Start Bathroom Construction     Mep		09
MEPF     Start Bathroom Construction     Start Bathroom Construction     Start Bathroom Construction     MEPF     Metal Framing     Metal Framing     MEPF     Metal Framing     MEPF     Millwork/Tops     Millwork/Tops     Mather Construction     Metal     Mather Construction     Mather Construction     Metal     Mather     Mathr     Mather     Mather     Mathr     Mather     Mather		
MEPF     MEPF     Mepf     Mepf     Mepf     Mepf     Metal     Matal     Mata     Matal     Matal     Mata		
		iteel
Start Bathroom Construction     MEPF     MEPF Verhead Rough-In     Franing     Metal Framing     Metal Training     Metal Training     Metal Training		1.1.1.12 MEP Rough-in In Walls 5 days
MEPF     Start Bathroom Construction     Mereining     Metal Framing		irtition Support Ste
MEPF MEPF Overhead Rough-In		
<ul> <li>Start Bathroom Construction</li> </ul>		1.1.1.9 MEPF Overhead Rough-in 10 days
		1.1.1.1 Start Bathroom Construction 0 days
		1.1.1 Public Restrooms (M3) - Lower Level 99 days
Sun 9/15/13 0 days Concourse		1.1 Concourse 218 days
Sun 9/15/13 0 days		
Sun 9/15/1:0 days 1 1		University Town Center - 2013-10-01 218 days

# Appendix A: CPM Schedule

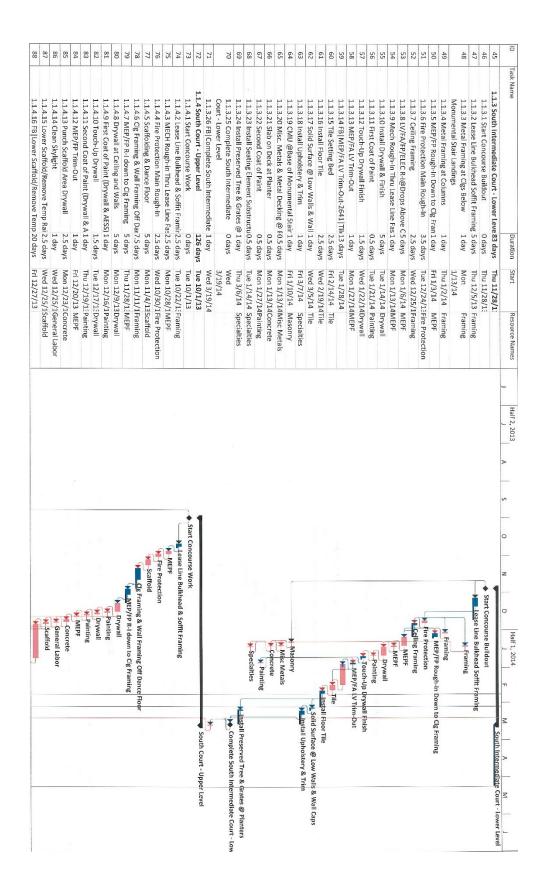
Inne         Fas 5 days           Inn         5 days           Inning         10 days           OFf Da 15 days         10 days           Inning         10 days           AAESS)         2 days           AESS         2 days           II         5 days           S         3 days           III         5 days           S         6 days           S         10 days           S         6 days           S         6 days           S         6 days           D         0 days           S         6 days           S         6 days           D         0 days           S         5 days           Inn         3 days           Ine         Fas 2 days           I         1 day           S         6 days           I         1 day           I         1 day           S         6 days           S         6 days           I         1 day           I         1 day           I         0 days           I         1 day <trr></trr>	on on on on on on on on on on on on on o	N N N N N N		Fas 2 days 5 days 1 day 2 days 2 days 5 days 5 days 5 days 5 days 5 days 0 days 8 <b>eve 16 day</b> 0 days <b>eve 16 day</b> 1 day 0 days 1 day 0 days 1 day 0 days 1 day 2 days 2 d	1.1.5.6 Key NJ, VI, VI, VI, VI, VI, VI, VI, VI, VI, VI	
The LOS(12) 33 days Scaffiol The LOS(12) 43 days Scaffiol The LO	on on on on on on on on on on			Fas2 days 5 days 1 day 2 days 5 days 5 days 5 days 5 days 0 days 1 day 0 days 1 da 0 days 1 da 0 days 1 da 1 da 1 da 2 days 2 da	1.1.5.6 Key Ny Jenser (1997) 1.1.5.7 Install Drywall & Finish 1.1.5.8 First Coart of Paint 1.1.5.8 First Coart of Paint 1.1.5.9 Touch-Up Drywall Finish 1.1.5.10 Second Coart of Paint 1.1.5.13 MEP/EP Trim-Out 1.1.5.13 MEP/EP Trim-Out 1.1.5.14 MeP/EP Trim-Out 1.1.5.14 Walkoff Mat 1.1.5.15 Complete Concourse Work 1.1.3 South Intermediate Court - Lower L 1.1.3.1 Start Concourse Buildout 1.1.3.1 Start Concourse Buildout 1.1.3.1 Start Concourse Buildout 1.1.3.1 Start Concourse Buildout 1.1.3.2 Lease Line Buikhead Soffit Fram 1.1.3.2 Start Concourse A Planter 1.1.3.20 Stab on Deck as Planter 1.1.3.3 Metal Framing E Clgs Below Monumental Stalr Landings	
The script is started in the factor The script is started in the factor The script is started in the started	on on on on on on on on on on			Fas2 days 5 days 2 day 2 day 2 day 5 days 5 days 5 day 1 day 0 days 8 we 164 day 0 days 8 we 164 day 0 days 1 day 1 day 1 day 1 day 1 day 2 days 2 da	1.1.5.6 Ferd Rough-In Thru Lease Line 1.1.5.7 Install Drywall & Finish 1.1.5.8 First Coart of Paint 1.1.5.9 Fouch-Up Drywall Einish 1.1.5.9 Fouch-Up Drywall Einish 1.1.5.13 MEP/FP Trim-Out 1.1.5.13 MEP/FP Trim-Out 1.1.5.13 Install Floor Tile 1.1.5.12 Install Floor Tile 1.1.5.12 Install Floor Tile 1.1.5.13 Complete Concourse Work 1.1.3.15 complete Concourse Euddour 1.1.3.15 tart Concourse Buildout 1.1.3.12 tart Concourse Buildout 1.1.3.12 tart Concourse Buildout 1.1.3.20 Slab on Deck at Planter 1.1.3.20 Slab on Deck at Planter 1.1.3.20 Slab on Deck at Planter 1.1.3.3 Metal Franing at Cigs Below	
Ta usologi Ja Saley     Kitel       Net J. 25/143     Saley       Fil J. 22/143     Saley       Ta 22/21/143     Saley       Ta 22/21/144     Saley       Ta 22/21/145     Saley       Ta 22/21/	on on on on on on on on on on			Fas 2 days 5 days 1 day 2 day 2 days 5 days 5 days 5 days 5 days 5 days 1 day 0 days 8 we 164 day 0 days 1 day 0 days 8 we 164 day 1 day 0 days 1 day 0 days 8 we 164 day 1 day 0 days 1 day 0 days 7 days 7 days 7 days 7 days	1.1.5.6 Merry Nr. Provense Con- 1.1.5.6 Merry Nr. Provense Con- 1.1.5.7 Install Drywall & Finish 1.1.5.7 Install Drywall & Finish 1.1.5.9 Fouch-Up Drywall Finish 1.1.5.9 Second Coat of Paint 1.1.5.10 Second Coat of Paint 1.1.5.11 Tile Setting Bed 1.1.5.12 MEP/FP Trim-Out 1.1.5.12 Install Floor Tile 1.1.5.13 South Intermediate Court - Lower L 1.1.3.13 South Intermediate Court - Lower L 1.1.3.14 Walkoff Mat 1.1.3.2 Lease Line Bulkhead Soffit Fram 1.1.3.2 Lease Line Bulkhead Soffit Fram 1.1.3.19 Misc. Metal Decking 1.1.3.20 Slab on Deck at Planter 1.1.3.2 Install Sasting Element Substru 1.1.3.6 Fire Protection Main Rough-In	
Tu au color 13 a days       (apr         Tu au color 14 a days       (a	on on on on on on on on on on	'14     6 days     MEPF       '14     6 days     Painting       '14     6 days     Tile       '14     6 days     General Labc       '14     6 days     General Labc       '14     6 days     Framing       '12:0     days     Framing       '12:2     days     Misc Metals       '13     '29 days     Specialties       '13     '29 days     Specialties		Fas2 days 5 days 1 day 2 day5 2 day5 5 day5 5 day5 5 day5 5 day5 5 day5 5 day5 5 day5 0 day 8 <b>eve 16 day</b> 0 days <b>eve 16 day</b> 0 days 1 day 0 days 1 day 1 d	1.1.5.6 Keyr My Hun Thru Lease Line 1.1.5.7 Install Drywall & Finish 1.1.5.7 Install Drywall & Finish 1.1.5.8 First Coart of Paint 1.1.5.9 Fouch-Up Drywall Finish 1.1.5.10 Second Coart of Paint 1.1.5.11 Tile Setting Bed 1.1.5.11 Tile Setting Bed 1.1.5.11 Tile Setting Bed 1.1.5.12 Install Floor Tile 1.1.5.13 South Intermediate Court - Lower L 1.1.3.13 South Intermediate Court - Lower L 1.1.3.2 Lease Line Bulkhaed Soffit Fram 1.1.3.2 Lease Line Bulkhaed Soffit Fram 1.1.3.2 Distall Seating Element Substru 1.1.3.2 Install Seating Element Substru	
Tue 30(2)(2) 33 days       MEPF         Tue 30(2)(2) 33 days       Fernerection         Tue 30(2)(2) 33 days       Fernerection         Tue 10(2)(2) 33 days       Fernerection         Tue 10(2)(2) 33 days       Fernerection         Tue 10(2)(2) 33 days       Fernerection         Vied 12/2)(3) 43 days       Fernerection         Vied 12/2)(4) 43 days       Fernerection         Vied 2/2)(4) 4 days       Fernerection Main Reuplate the Riabors	on on on or or or or or or or or or or	114 6 days MEPF 114 6 days Painting 14 6 days Painting 14 6 days Painting 14 7 days MEPF 14 4 days Tile 14 4 7 days General Lab: 14 6 days General Lab: 14 6 days Franing 14 6 days Franing 14 6 days Franing 14 7 days Concrete 13 79 days Misc Metals 13 79 days Concrete		Fas2 days 5 days 1 day 2 days 1 day 2 days 5 days 5 days 5 days 5 days 5 days 1 day 0 days 1 day 1 day 0 days 1 day 2 days 1 day 2 days 5 days 1 day 2 days 1 day 2 days 1 day 2 days 2 days 2 days 2 days 2 days 1 day 2 days 2 d	1.1.5.6 Key VI,	
The 200/13 IS days     MEPF       The 201/21/33 days     Ferrometric       The 201/21/33 days     Saftion       The 201/21/33 days     Ferrometric       Non 1/201/31 days     Software       Non 1/201/31 days     The       Non 1/201/31 days     The       Non 1/201/31 days     Framing       Non 1/201/31 days     Framing       Non 2/201/31 days     Framing       Non 2/2	on on on on on or or or or or or or or or or or or or	1.4     6.days     Drywall       1.4     6.days     Painting       1.4     6.days     Painting       1.4     6.days     Painting       1.4     6.days     Painting       1.4     6.days     The       1.4<		Fas 2 days 5 days 1 day 2 days 1 day 2 days 5 days 5 days 5 days 5 days 5 days 0 days 0 days 0 days 0 days 10 day 10 day	1.1.5.6 Marking and the second control of the second contrel of the second contrel of th	
Tue 200/13 33 days       NEPF         Tue 2012/133 days       File Protection         Tue 2012/133 days       File Protection         Wed 12/20131 days       MEPF         Mon 12/30/131 days       MEPF         Fil 12/30/141 days       Sant Concourse Buildont         Tue 2017/141 days       Fil Protection         Tue 2017/141 days       Fil Protection         Fil 12/30/141	Start Concourse Buildout     Coll @Base of Monumental Stair & Planter	s s		Fas 2 days 5 days 1 day 2 days 5 days 5 days 5 days 5 days 1 day 1 day 1 day 0 days 0 days 0 days 0 days 10 days	1.1.5.6 Merry Nursch (2004) 1.1.5.7 Install Drywall & Finish 1.1.5.7 Install Drywall & Finish 1.1.5.8 First Coat of Paint 1.1.5.9 Second Coat of Paint 1.1.5.10 Second Coat of Paint 1.1.5.13 MEP/FP Trim-Out 1.1.5.11 Tile Setting Bed 1.1.5.12 Install Floor Tile 1.1.5.12 Install Floor Tile 1.1.5.13 South Intermediate Court - Lower L 1.1.3.13 South Intermediate Court - Lower L 1.1.3.2 Lease Line Bukkead Softit Fram 1.1.3.18 CMU @Base of Monumental S	
Tue 20(2):133 day       Rie Protection         Mon 1/2:30/31 day       Rie Protection         Mon 1/2:30/31 day       Rie Protection         Mon 1/2:30/31 day       Rie Protection         Fi 1/2:0/4       31 day       Concete         Fi 1/2:0/4       31 day       Concete         Fi 1/2:0/4       31 day       Seried Concet of Finic (Oryonal & AESS)         Wed 1/2:0/131 day       Rie Protection       Finic Concourse Buildont         Tue 20/2:0/14 days       Finic Concourse Buildont       Finic Concourse Buildont         Tue 20/2:0/14 days       Finic Concourse Buildont       Finic Concourse Nucl         Tue 2/2:0/14 days       Finic Concourse Buildont       Finic Concourse Nucl         Tue 2/2:0/14 days       Finic Concourse Buildont       Finic Concourse Nucl         Tue 2/2	Start Concourse Buildout     Start Concourse Buildout     Faming     Fam	s		Fas 2 days 5 days 2 days 2 days 2 days 2 days 5 days 5 days 1 day 0 days <b>eve 164 day</b> 0 days	1.1.5.6 Meyr Ary New York Constraints and Argenting Strain State Constraints and Argenting Straints and Argenting	
Tue 200/13 33 days     NEFF       Tue 202/133 days     File Protection       Tue 202/133 days     File Protection Main Bough-in       Tue 11/2/0/13 days     Seried       Wed 12/18/3 days     File       Wed 12/18/1 days     File       Wed 12/14 days     File </td <td>Start Concourse Buildout</td> <td>S.</td> <td></td> <td>Fas 2 days 5 days 2 days 1 day 2 days 5 days 5 days 5 days 1 day 0 days 0 days</td> <td>1.1.5.6 Gerry VII Provension Constraints of the Constraint of the</td> <td></td>	Start Concourse Buildout	S.		Fas 2 days 5 days 2 days 1 day 2 days 5 days 5 days 5 days 1 day 0 days 0 days	1.1.5.6 Gerry VII Provension Constraints of the Constraint of the	
The 10/8/13 35 days     MEPF       The 10/2/133 days     Selfield       Mon 1/23/0131 days     Melter       Mon 1/23/0131 days     Selfield       Mon 1/23/0141 days     Selfield       Mon 1/23/0141 days     Selfield       Mon 1/23/0141 days     Selfield       Mon 1/23/0141 days     Franting       Line 2/25/14 5 days     Franting       Mon 2/25/14 5 days     Franting       Mon 5/27/14 5 days     Frant	Lose Line Buikhead Soffit Framing     Fire Protection Main Rough-In     Ceiling Framing     LVI/FA/FP/ELC R-@Drops Above Cg     LVI/F	° v		Fas 2 days 5 days 2 days 2 days 2 days 2 days 5 days 5 days 5 days 1 day 1 day 0 days	1.1.5.6 GeV Ny Jenson Georgen 1.1.5.7 Install Drywall & Finish 1.1.5.7 First Coal of Paint 1.1.5.9 Touch-Up Drywall Finish 1.1.5.9 Touch-Up Drywall Finish 1.1.5.10 Second Coat of Paint 1.1.5.11 Tile Secting Bed 1.1.5.12 Install Floor Tile 1.1.5.12 Install Floor Tile 1.1.5.14 Walkoff Mat 1.1.5.15 Complete Concourse Work 1.1.3 South Intermediate Court - Lower L	
Jac FadS days       The 10/6/13 33 days       For Protection         10 days       The 10/27/133 days       For Protection         10 days       Mon 12/30/13 days       Protection       For Protection         10 days       Mon 12/30/13 days       Protection       For Protection         10 days       Mon 12/30/13 days       Protection       For Protection         2 days       Mon 12/30/13 days       Protection       For Protection         2 days       Mon 12/30/14 days       Protection       For Protection         3 days       The 2/1/14 days       Safes       For Protection         5 days       The 2/1/14 days       For Protection       For Protection         10 days       For Protection       For Protection       For Protection         10 days       The 2/1/14 days       For Protection       For Protection       For Protection         10 days       For Protection       For Protec	Lose Line Buildhead Soffit Framing     Fire Protection Main Rough-In     Fire Protection Main Rough-In	ŝ	Fri 3/28/12 Fri 4/4/14 Tue 4/15/2 Tue 4/22/2 Tue 4/22/2 Tue 4/22/2 Tue 4/22/2 Tue 4/22/2 Mon 5/5/1/14 Mon 5/5/1 Mon 5/5/1 Mon 5/5/1 Wed 6/25/ Wed 7/2/1 Wed 7/2/1	Fas 2 days 5 days 1 day 2 days 1 day 2 days 2 days 5 days 5 days 5 days 0 days	1.1.5.6 Merry Arrowski Strand	
June Frais Gays       The 10/5/1/33 days       NEFF         10 days       The 10/2/1/33 days       Scaffold         10 days       Mon 1/2/9/1/31 days       Scaffold         2 days       Mon 1/2/9/1/31 days       Scaffold         3 days       Med 1/2/1/1/31 days       Scaffold         4 days       The 2/1/1/4 Scaffs       Framing         10 days       Mon 1/2/1/1/3 days       Framing         10 days       The 2/1/1/4 Scaffs       Framing         10 days	Loase Line Buildhead Soffit Framing     Fire Protection Main Rough-In     Fire Protection Main Rough-In     Fire Colling Framing     Lulker/Pictic R-l@Drops Above Clg     Lulker/Pictic R-l@Drops Above	S S	Fri 3/28/12 Fri 4/4/14 Tue 4/15/ Tue 4/22/7 Tue 4/22/7 Tue 4/22/7 Thu 5/1/12 Mon 5/5/1 Mon 5/5/19 Mon 5/5/19 Wed 5/25/ Wed 7/2/1	Fas 2 days 5 days 2 days 2 days 2 days 2 days 5 days 5 days 1 day	1.1.5.6 Mey All Provide States Line 1.1.5.7 Install Drywall & Finish 1.1.5.8 First Coart of Paint 1.1.5.9 Fruch-Up Drywall Finish 1.1.5.10 Second Coart of Paint 1.1.5.13 MEP/PT Trim-Out 1.1.5.13 MEP/PT Trim-Out 1.1.5.13 Intel Floor Tile 1.1.5.14 Walkoff Mat	
Jane FadS days       The 10/8/13 33 days       File Protection         10 days       The 10/2/133 days       Faming         10 days       The 11/2/143 lays       State Floor         2 days       Mon 1/2/9/131 days       Mitting         2 days       Mon 1/2/9/131 days       State Floor         2 days       Fil 1/2/1/4       31 days       Scatfold         9 days       The 2/2/1/4       9 days       The 2/2/1/4       9 days         10 days       The 2/2/1/4       9 days       File       File         9 days       The 2/2/1/4       6 days       File       File <td< td=""><td>Fire Protection Main Rough-In     Fire Protection Main Rough-In     Fire Protection Main Rough-In     Fire Call of Protection Main Rough-In     Fire Call of Protection Main Rough-In     Fire Call of Protection     Fire Call     Fire Ca</td><td>s.</td><td>Fri 4/2/28/14 Fri 4/4/15/2 Tue 4/15/2 Tue 4/22/7 Tue 4/29/7 Thu 5/1/14 Mon 5/5/11 Mon 5/5/19 Wed 6/25/</td><td>Fas 2 days 5 days 1 day 2 days 1 day 2 days 2 days 5 days</td><td>1.1.5.6 Set Nough-In Thru Lease Line 1.1.5.7 Install Drywall &amp; Finish 1.1.5.8 First Coat of Paint 1.1.5.9 Touch-Up Drywall Finish 1.1.5.10 Second Coat of Paint 1.1.5.13 MEP/FP Trim-Out 1.1.5.13 MEP/FP Trim-Out 1.1.5.11 Tile Setting Bed 1.1.5.12 Install Floor Tile</td><td></td></td<>	Fire Protection Main Rough-In     Fire Protection Main Rough-In     Fire Protection Main Rough-In     Fire Call of Protection Main Rough-In     Fire Call of Protection Main Rough-In     Fire Call of Protection     Fire Call     Fire Ca	s.	Fri 4/2/28/14 Fri 4/4/15/2 Tue 4/15/2 Tue 4/22/7 Tue 4/29/7 Thu 5/1/14 Mon 5/5/11 Mon 5/5/19 Wed 6/25/	Fas 2 days 5 days 1 day 2 days 1 day 2 days 2 days 5 days	1.1.5.6 Set Nough-In Thru Lease Line 1.1.5.7 Install Drywall & Finish 1.1.5.8 First Coat of Paint 1.1.5.9 Touch-Up Drywall Finish 1.1.5.10 Second Coat of Paint 1.1.5.13 MEP/FP Trim-Out 1.1.5.13 MEP/FP Trim-Out 1.1.5.11 Tile Setting Bed 1.1.5.12 Install Floor Tile	
Ine Fas5 anys       rue 10/8/13 33 days       MEFF         In       5 days       Tue 10/25/13 33 days       Free Protection         ID       10 days       Tue 10/25/13 33 days       Free Protection         ID       10 days       Tue 10/25/13 33 days       Free Protection         ID       10 days       Tue 11/25/13 days       Free Protection         ID       10 days       Mon 1/12/1431 days       Protection         ID       4ASS3       Z days       Mon 1/12/1431 days       Protection         ID       Saming       Saming       Free Protection       Free Protection         ID       Adays       Mon 1/12/1431 days       Protection       Free Protection         ID       Adays       Mon 1/12/1431 days       Protection       Free Protection         ID       Adays       Mon 1/12/1431 days       Protection       Free Protection         ID       Sams       Free Protection       Free Protection       Free Protection         ID       Adays       Mon 1/12/1431 days       Reference       Free Protection       Free Protection         ID       Sams       Free Protection       Free Protection       Free Protection       Free Protection         ID       Adays       Free Prot	Lesse Line Bulkhead Soffit Framing     Fire Protection Main Rough-In     Celling Framing     Celling Framing     Metch Rough-In Thru Lesse Line     Met	S	Fri 4/4/14 Tue 4/15/7 Tue 4/22/7 Tue 4/22/7 Tue 4/22/7 Thu 5/1/12 Mon 5/5/1 Mon 5/5/1	Fas 2 days 5 days 1 day 2 days 1 day 2 days 2 days 5 days	1.1.5.6 Set Novy North Thru Lease Line 1.1.5.7 Install Drywall & Finish 1.1.5.8 First Coat of Paint 1.1.5.9 Touch-Up Drywall Finish 1.1.5.10 Second Coat of Paint 1.1.5.13 MEPIFP Trim-Out 1.1.5.11 Tile Setting Bed	
Ine Fas5 days       rue 10/8/13 33 days       MEFF         10       Jodays       Tue 10/2/13 33 days       Free Protection         01       Jodays       Tue 10/2/13 33 days       Free Protection         01       Jodays       Tue 10/2/13 33 days       Free Protection         01       Jodays       Mon 1/2/0/131 days       Free Protection         3       Mon 1/2/0/131 days       Painting       Statistical days         2       Mon 1/2/0/131 days       Painting       Statistical days         3       Mon 1/2/0/131 days       Painting       Statistical days         2       Mon 1/2/0/131 days       Painting       Statistical days         11       S days       Fre 1/2/1/4 31 days       Scatfold         2       Statistical days       Mein 1/2/1/14 31 days       Scatfold         3       Tue 2/12/1/14 31 days       Scatfold       Scatfold         11       S days       Tue 2/12/1/14 31 days       Scatfold       Scatfold         2       Mon 1/2/1/13 1 days       Scatfold       Scatfold       Scatfold         11       S days       Tue 2/12/14 5 days       Framing       Tue 1/2/14 5 days       Framing         11       Satistical days       Framing       Scatfold </td <td>tere Poue</td> <td></td> <td>Fri 4/4/14 Tue 4/15/ Tue 4/22/ Tue 4/22/ Tue 4/29/ Thu 5/1/1⁄2 Mon 5/5/1</td> <td>Fas 2 days 5 days 1 day 2 days 1 day 2 days</td> <td>1.1.5.6 Key VI Thru Lease Line 1.1.5.7 Install Drywall &amp; Finish 1.1.5.7 Kirst Coal of Paint 1.1.5.9 Touch-Up Drywall Finish 1.1.5.10 Second Coat of Paint 1.1.5.13 MEP/FP Trim-Out</td> <td></td>	tere Poue		Fri 4/4/14 Tue 4/15/ Tue 4/22/ Tue 4/22/ Tue 4/29/ Thu 5/1/1⁄2 Mon 5/5/1	Fas 2 days 5 days 1 day 2 days 1 day 2 days	1.1.5.6 Key VI Thru Lease Line 1.1.5.7 Install Drywall & Finish 1.1.5.7 Kirst Coal of Paint 1.1.5.9 Touch-Up Drywall Finish 1.1.5.10 Second Coat of Paint 1.1.5.13 MEP/FP Trim-Out	
Ine Fas5 days       Ine Jol/3/13 33 days       MEPF         10 days       The 10/2/1/33 days       Fine Protection       Min Rough-In         10 days       The 10/2/1/33 days       Saffiold       Saffiold         10 days       The 10/2/1/33 days       Saffiold       Saffiold         10 days       Wed 12/2/1/33 days       Saffiold       Saffiold         11 5 days       Mon 1/2/0/131 days       Painting       Saffiold       Saffiold         11 5 days       Mon 1/2/0/131 days       Painting       Saffiold       First Coat of Paint (Drywall & AESS)         2 days       Fir1/2/1/431 days       Saffiold       Saffiold       Saffiold       Saffiold         12 days       Mon 1/2/0/131 days       Saffiold       Saffiold       Saffiold       Saffiold         2 days       Fir1/2/1/431 days       Saffiold       Saffiold       Saffiold       Saffiold         12 days       Fir1/2/1/431 days       Saffiold       Saffiold       Saffiold       Saffiold       Saffiold         2 days       Fir1/2/1/431 days       Saffiold       Sa	Fire Pore		Fri 3/28/1º Fri 4/4/14 Tue 4/15/3 Tue 4/22/7 Tue 4/29/3 Thu 5/1/1⁄2 Mon 5/5/1/1	Fas 2 days 5 days 1 day 2 days 1 day	1.1.5.6 Key VI Thru Lease Line 1.1.5.7 Install Drywall & Finish 1.1.5.8 First Coart of Paint 1.1.5.9 Touch-Up Drywall Finish 1.1.5.10 Second Coart of Paint	
Ine FasS days       Tue 10/B/13 33 days       MEPF         In       5 days       Tue 10/2/133 days       Faning         10 days       Tue 10/2/133 days       Saffold Registrin Thru Lase Line Fasda         111       5 days       Tue 10/2/133 days       Saffold Registrin Thru Lase Line Fasda         111       5 days       Tue 10/2/133 days       Saffold Registrin Thru Lase Line Fasda         111       5 days       Tue 10/2/133 days       Saffold Registrin Thru Lase Line Fasda         111       5 days       Tue 10/2/133 days       Faning         111       5 days       Tue 10/2/131 days       Drywall         112       2 days       Wed 1/2/1/41 days       Saffold Registrin Concrete         2 days       Fir 1/2/1/41 days       Saffold Registrin Concrete       Saffold Registrin Concrete         2 days       Fir 1/2/1/41 days       Saffold Registrin Concrete       Fire Protection         3 days       Tue 2/1/1/4 33 days       Faning       Fire Protection         111       5 days       Tue 2/1/1/4 33 days       Faning         112       Calays       Faning       Faning         111       Galays       Tue 10/1/13 0 days       Faning         111       Galays       Tue 10/1/13 0 days       Faning	Fire Protection		Fri 3/28/14 Fri 4/4/14 Tue 4/15/2 Tue 4/22/7 Tue 4/29/2 Thu 5/1/14	Fas 2 days 5 days 1 day 2 days	1.1.5.6 Medh Nough-in Thru Lease Line 1.1.5.7 Install Drywall & Finish 1.1.5.8 First Coat of Paint 1.1.5.9 Touch-Up Drywall Finish	
Ine Fas5 days       Tue 10/S/13 3 days       MEPF         10 days       Tue 10/S/133 days       Fel Protection         01 days       Wed 1/S/141 days       Drywall         3 days       Wed 1/S/141 days       Drywall         3 days       Wed 1/S/141 days       Paning         10 lays       Wed 1/S/141 days       Drywall         2 days       Wed 1/S/141 days       Second Cot et Paning         10 lays       Tue 2/14/14       3 days       Second Cot et Paning         10 lays       Mon 1/2/141 days       Salays       Fel Promout         2 days       Wed 1/S/141 days       Salays       Fel Promout         10 lays       Tue 2/14/14       Salays       Fel Promout         2 days       Wed 1/S/141 days       Faning       Fel Promout         10 days       Tue 2/14/14       Salays       Fel Promout         10 days       Tue 10/1/33 Days       Fel	→ Lease Line Bulk		Fri 4/4/14 Tue 4/15/ Tue 4/22/ Tue 4/22/ Tue 4/29/	Fas 2 days 5 days 1 day	1.1.5.6 Nech Rough-In Thru Lease Line 1.1.5.7 Install Drywall & Finish 1.1.5.8 First Coat of Paint	
Ine Fas5 days       Tue 10/R/13 33 days       IMEFF         In       5 days       Tue 10/15/133 days       Free Protection         Off Da10 days       Tue 10/15/133 days       Free Protection       Free Protection         S days       Tue 10/15/13 days       Free Protection       Free Protection         S days       Tue 10/15/13 days       Free Protection       Free Protection         S days       Free Protection       Free Protection       Free Protection         S days       Tue 2/11/14 31 days       Scenfold       Free Protection         S days       Tue 2/11/14 31 days       Scenfold       Free Protection         S days       Tue 2/11/14 31 days       Free Protection       Free Protection         S days       Tue 2/11/14 31 days       Free Protection       Free Protection         Free Protection <t< td=""><td>→ Lease Line Bulk</td><td></td><td>Fri 3/28/14 Fri 4/4/14 Tue 4/15/3 Tue 4/22/3</td><td>Fas 2 days 5 days</td><td>1.1.5.6 Mech Rough-In Thru Lease Line 1.1.5.7 Install Drywall &amp; Finish</td><td></td></t<>	→ Lease Line Bulk		Fri 3/28/14 Fri 4/4/14 Tue 4/15/3 Tue 4/22/3	Fas 2 days 5 days	1.1.5.6 Mech Rough-In Thru Lease Line 1.1.5.7 Install Drywall & Finish	
Ine FalS days       Tue 10/5/13 3 days       MEFF         In       5 days       Tue 10/2/133 days       File Protection         10 days       Tue 10/2/133 days       File Protection         10 days       Tue 10/2/133 days       File Protection         10 days       Wel 12/2/133 days       File Protection         10 days       Wel 12/18/131 days       MEFF         10 days       Mon 1/2/30/131 days       Painting         2 days       Mon 1/2/14/131 days       Painting         2 days       Fil 1/2/1/4       31 days       Concrete         2 days       Fil 1/2/1/4       31 days       Concrete         5 days       Tue 2/18/14       30 days       Tue 10/1/31 6 days         0 days       Tue 10/1/31 6 days       Framing         0 days       Tue 10/1/31 6 days       Framing         0 days       Tue 10/1/31 6 days       Framing         10 days       Fil 42/1/4       6 days       Framing         10 days       Tue 10/1/31 6 days       Framing         10 days	→ Lease Line Built		Fri 4/4/14 Tue 4/15/1	Fas 2 days	1.1.5.6 Mech Rough-In Thru Lease Line	
Ine Fal5 days       Tue 10/\$/13 3 days       MEFF         In       5 days       Tue 10/\$/13 3 days       Saffold         Off Da1/5       Tue 10/\$/13 days       Saffold       Saffold         Off Da1/5       Tue 10/\$/13 days       MEFF       Saffold         10 days       Wed 12/18/13 days       MEFF       Saffold         10 days       Wed 12/18/13 days       MEFF       Saffold         2 days       Mon 1/12/14/31 days       Painting       Drywall         2 days       Mon 1/12/14/31 days       Painting       Saffold         2 days       Mon 1/12/14/31 days       Painting       Painting         2 days       Mon 1/12/14/31 days       Painting       Painting         2 days       Mon 1/2/14/14 days       Painting       Painting         2 days       Mon 1/2/14/14 days       Saffold       Saffold         3 days       Wed1/2/14/14 days       Saffold       Saffold         2 days       Tue 2/11/14 days       Saffold       Saffold         5 days       Tue 2/11/14 days       Framing       Framing         0 days       Tue 10/1/13 6 days       Framing       Framing         10 days       Tue 10/1/14 6 days       Framing       Framing	Hease Line Bulk		Fri 4/4/14	Contraction Contraction and	Transis and adding and an and an above and	
Ine FasS days       Tue 10/8/13       33 days       MEPF         10       6ays       Tue 10/15/1333       days       Fire Protection         10       0ays       Tue 10/15/1333       days       Fire Protection         10       0ays       Wel 10/15/1333       days       Fire Protection         10       0ays       Wel 10/15/133       days       Preming         10       days       Wel 10/15/143       days       Preming         10       days       Mon 1/230/131       days       Printing         3       days       Mon 1/20/1431       days       Printing         3       days       Mon 1/20/1431       days       Printing         2       days       Mon 1/22/1431       days       Printing         3       days       Wel 1/12/1431       days       Concella         11       5       days       Fir1/21/14       31       days       Scaffold         2       days       Fir1/31/14       31       days       Scaffold       Fire Protection         5       days       Tue 2/11/14       31       days       Tue 10/1/13       Gays       Fire Protection         10       days       Tue 1	Har Lease Line Bulk	6 days	Fn 3/28/14	ve C5 days	1 1 5 5 I V/FA/FP/FI FC R-I@Drops Abov	
Ine FasS days       Tue 10/8/13       33 days       MEPF         10       64ys       Tue 10/15/133 days       Framing         10       64ys       Wed 12/18/131 days       Privall         10       64ys       Wed 12/18/131 days       Privall         10       64ys       Won 1/30/131 days       Privall         11       5 days       Mon 1/30/131 days       Privall         2       Mon 1/20/1431 days       Painting       Privall         2       Mon 1/20/1431 days       Painting       Privall         2       Mon 1/20/1431 days       Painting       Privall         2       frist Coat of Paint (Drywall & AESS)       Framourby Drywall         4       AESS       Punch-1/30/14       Sarold days         11       5 days       Tue 2/18/14       Salays       Scaffold         2       Framing       Tue 2/14/14       Salays       Scaffold         2       Framing       Tue 2/11/14       Sdays       Tue 10/1/13       Gdays		6 days	1	5 days	1.1.5.4 Ceiling Framing	
Ine FasS days       Tue 10/8/13       33 days       MEPF         In       5 days       Tue 10/15/133 days       Free Protection         10 days       Tue 10/22/1233 days       Scaffold         0f Tue 15 days       Tue 10/22/1233 days       Framing         10 days       Wed 12/18/131 days       Proveall         10 days       Wed 12/18/131 days       Provall         10 days       Wed 12/18/131 days       Provall         2 days       Mon 1/23/1/141 days       Painting         2 days       Mon 1/23/1/141 days       Painting         2 days       Wed 1/22/1/41 days       Painting         2 days       Wed 1/22/141 days       Painting         2 days       Wed 1/22/141 days       Painting         2 days       Wed 1/22/141 days       Concrete         2 days       Fri 1/24/14       31 days       Concrete         5 days       Tue 2/16/14 3 days       Scaffold       Fee protection         5 days       Tue 2/11/14 31 days       Scaffold       Fee protection         10 days       Mon 3/2/14 93 days       Tile       Fee protection       Fee protection         2 days       Tue 2/16/14 3 days       Start Concourse Buildout       Fee protection       Fee protection <td>&gt;= Lease Line Bulkhead Soffit Framing</td> <td></td> <td>Tue 3/11/1</td> <td>3 days</td> <td>1.1.5.3 Fire Protection Main Rough-In</td> <td></td>	>= Lease Line Bulkhead Soffit Framing		Tue 3/11/1	3 days	1.1.5.3 Fire Protection Main Rough-In	
Ine FasS days       Tue 10/8/13       33 days       MEPF         10       64ys       Tue 10/15/133       days       Fire Protection         10       10 days       Tue 10/27/133       days       Scaffold         010       10 days       Wed 12/18/13       days       Scaffold         10       days       Wed 12/18/13       days       Mon 12/30/131       days       MPF         10       days       Mon 12/30/131       days       Printing       Drywall         3       days       Mon 12/30/131       days       Printing         2       days       Mon 1/20/1431       days       Pointing         2       days       Wed 1/15/1431       days       Pointing         2       days       Fir 1/24/14       31 days       Scaffold         2       days       Fir 1/24/14       31 days       Scaffold       Scaffold         2       days       Fir 1/24/14       31 days       Scaffold       Scaffold       Scaffold         5       days       Fir 1/24/14       31 days       Scaffold       Scaffold       Ase Drywall         5       days       Fir 1/24/14       31 days       Scaffold       Scaffold       Sca			Tue 2/25/1	ning 5 days	1.1.5.2 Lease Line Bulkhead Soffit Fram	
Ine FasS days       Tue 10/8/13       33 days       MEPF         In       5 days       Tue 10/15/1333 days       Fire Protection         10 days       Tue 10/15/1333 days       Faming         10 days       Tue 10/27/133 days       Faming         10 days       Wel 12/27/133 days       Framing         10 days       Wel 12/30/131 days       Onywall         10 days       Mon 1/230/131 days       Onywall         10 days       Mon 1/230/131 days       Onywall         2 days       Mon 1/23/1431 days       Painting         3 days       Wel 1/12/1431 days       Painting         2 days       Mon 1/22/1431 days       Painting         2 days       Mon 1/22/1431 days       Painting         2 days       Fir 1/21/14       31 days       Concelso         11 S days       Fir 1/21/14       11 days       Concelso       First Coat of Paint (Drywall & AESS)         2 days       Fir 1/21/14       31 days       General Labor       Mel/Fire Trim-Out         2 days       Fir 1/21/14       13 days       General Labor       Mel/Fire Trim-Out         2 days       Fire 2/14/14       31 days       General Labor       Mel/Fire Trim-Out         2 days       Tue 2/14/14	◆ Start Concourse Buildout	'13 0 days		0 days	1.1.5.1 Start Concourse Buildout	
Tue 10/8/13     3 days     MEPF       Tue 10/15/133     days     File Protection       Tue 10/15/133     days     File Protection       Tue 10/15/133     days     File Protection       S     Tue 10/15/133     days       S     Mon 1/13/143     days       Mon 1/13/143     days     Painting       Wed 1/12/143     days     Painting       Wed 1/12/143     days     Scaffold       Mon 1/12/143     Scaffold     Painting       Wed 1/12/143     Jidays     Scaffold       Firit/24/14     3 ldays     Scaffold       Wed 1/12/143     Scaffold     Painting       Wed 1/12/144     Scaffold     Painting       Firit/24/14     3 ldays     Scaffold       Tue 2/14/14     Scaffold     Painting       Wed 1/15/143     Scaffold     Painting       Wed 1/15/143     Scaffold     Painting       Weal	Entry 6	13 6 days		201 day	1.1.5 Entry 6 Concourse - Upper Level	
Tue 10/8/13     33 days     MEPF       Tue 10/15/133     33 days     File Protection       Tue 10/25/133     days     File Protection       S     Tue 10/25/133     days       S     Wed 12/18/131     days       Mon 1/23/0131     days     Prival       Wed 12/18/131     days     Prival       Wed 12/18/131     days     Prival       Wed 12/18/1431     days     Prival       Wed 12/21/1431     days     Safrold       Fri 12/21/14     31 days     General labor       Tue 2/12/143     Sadays     Railing       Tue 2/12/143     Sadays     Railing       Tue 2/12/143     Sadays     Railing       Tue 2/25/14     Sadays     Tile	Complete Concourse Work	14 93 days	Mon 3/3/1	0 days	1.1.4.20 Complete Concourse Work	
Tue 10/8/13     33 days     MEPF       Tue 10/15/13     33 days     Fire Protection       Tue 10/15/13     Fire Protection     Fire Protection       S     Tue 10/22/1433 days     Fire Protection       S     Tue 10/22/1433 days     Fire Protection       S     Tue 10/22/1433 days     Fire Protection       S     Tue 11/2/1431 days     Comparison       S     Mon 12/30/131 days     Drywall       Mon 12/30/131 days     Painting       Wed 1/15/1431 days     Painting       Wed 1/15/1431 days     Painting       Wed 1/12/1431 days     Painting       Wed 1/12/1431 days     Concrete       Fri 1/24/14     31 days       Fri 1/24/14     31 days       S Tue 2/11/14     31 days       Concrete     Fri 1/24/14       Tue 2/14/14     31 days	Install Floor Tile	'14 93 days Tile	Tue 2/25/3	5 days	1.1.4.18 Install Floor Tile	
Tue 10/8/13     33 days     MEPF       Tue 10/15/133     days     File Protection       Tue 10/15/133     days     File Protection       S     Tue 10/22/133     days       S     Tue 10/22/133     days       S     Tue 10/22/1431     days       S     Tue 10/22/1431     days       S     Mon 12/30/131     days       Mon 12/30/131     days     Painting       Wed 1/15/1431     days     Painting       Wed 1/12/1431     days     Painting       Wed 1/12/1431     days     Concrete       Fin 1/24/14     31 days     Concrete    <	The Setting Bed	'14 93 days Tile	Tue 2/18/3	5 days	1.1.4.17 Tile Setting Bed	
Tue 10/8/13     33 days     MEPF       Tue 10/15/1333 days     File Protection       S     Tue 10/25/1333 days       S     Wed 12/18/131 days       Mon 1/230/131 days     Drywall       Mon 1/20/1431 days     Drywall       Mon 1/20/1431 days     Drywall       Mon 1/20/1431 days     Drywall       Wed 1/25/1431 days     Drywall       Wed 1/25/1431 days     Drywall       Mon 1/20/1431 days     Drywall       Fri 1/24/14     31 days       Fri 1/24/14     31 days       General Labor       Tue 2/4/14     31 days       Tue 2/4/14     31 days	Install Glass Guardraits	'14 93 days Railing	Tue 2/11/3	5 days	1.1.4.19 Install Glass Guardrails	
as5 days       Tue 10/8/13 33 days       MEPF         5 days       Tue 10/15/1333 days       Fire Protection         10 days       Tue 10/21/1333 days       Fire Protection         10 days       Tue 10/21/1333 days       Scaffold         10 days       Tue 10/21/1333 days       Scaffold         10 days       Tue 10/21/1333 days       Scaffold         10 days       Wed 12/18/131 days       MPF         10 days       Wed 1/2/14/31 days       Painting         2 days       Mon 1/20/1431 days       Painting         2 days       Mon 1/20/1431 days       Painting         2 days       Fit 1/24/14       Start Gays       MIEPF         5 days       Fit 1/24/14       Start Gays       MIEPF         2 days       Fit 1/24/	Lower Scaffold/Remove Temp Railings	.4 31 days Scaffold	Tue 2/4/14	Rai 5 days	1.1.4.15 Lower Scaffold/Remove Temp	
ar.5 days     Tue 10/8/13 33 days     MEPF       5 days     Tue 10/15/13 33 days     Fire Protection       10 days     Tue 10/15/133 days     Fire Protection       10 days     Tue 10/15/133 days     Faming       10 days     Tue 11/5/13 33 days     Faming       10 days     Wed 12/18/131 days     Faming       10 days     Wed 12/18/131 days     Drywall       3 days     Mon 1/23/1431 days     Drywall       3 days     Mon 1/2/1431 days     Painting       2 days     Wed 1/22/1431 days     Painting       5 days     Fri 1/24/14     31 days		.4 31 days General Labo	Fri 1/31/14	2 days	1.1.4.14 Clean Skylight	
as5 days     Tue 10/8/13     a3 days     MEPF     Image: Starting the start of the	Punch Scaffold Area Drywall	.4 31 days Concrete	Fri 1/24/14	5 days	1.1.4.13 Punch Scaffold Area Drywall	
as5 days     Tue 10/8/13 33 days     MEPF     Image: MEPF       5 days     Tue 10/15/1433 days     File Protection       10 days     Tue 10/15/1433 days     Scaffold       10 days     Tue 10/15/1433 days     Franing       10 days     Wed 12/18/131 days     MEPF       10 days     Wed 12/18/131 days     Privall       12 days     Mon 11/3/1431 days     Painting       3 days     Wed 11/15/1431 days     Painting       3 days     Wed 11/15/1431 days     Painting       3 days     Wed 11/12/1431 days     Painting	MEP/FP Trim-Out	/1431 days MEPF	Wed 1/22/	2 days	1.1.4.12 MEP/FP Trim-Out	
as5 days     Tue 10/8/13     33 days     MEPF       5 days     Tue 10/15/1333 days     Fire Protection       10 days     Tue 10/21/1333 days     Fire Protection       11 days     Tue 10/21/133 days     Fere Protection       10 days     Tue 10/21/133 days     Fere Protection       10 days     Tue 11/5/13 33 days     Fere Protection       10 days     Tue 11/5/13 adays     Fere Protection       10 days     Mon 12/30/131 days     MEPF       10 days     Mon 12/30/131 days     MEPF       10 days     Mon 12/30/131 days     Protection       31 days     Wed 12/14/31 days     Prywall	Second Coat of Paint (Drywall & AESS)	)/1431 days Painting	Mon 1/20/	& A 2 days	1.1.4.11 Second Coat of Paint (Drywall :	
as5 days     Tue 10/8/13     33 days     MEPF     Image: Merger state sta	ouch-Up Drywall	/1431 days Drywall	Wed 1/15/	3 days	1.1.4.10 Touch-Up Drywall	
as5 days     Tue 10/8/13     33 days     MEPF     Image: Merce Fast Stars       5 days     Tue 10/15/133     days     Fire Protection     Fire Protection       10 days     Tue 10/21/133     days     Fire Protection     Fire Protection       as15 days     Tue 10/21/133     days     Framing     Sante Hor       10 days     Wed 12/18/13     days     Framing     Merce Hor       10 days     Wed 12/18/131     days     Merce Hor     Merce Hor       10 days     Wed 12/18/131     days     Merce Hor     Merce Hor	First Coat of Paint (Drywali & AESS)	1431 days Painting	Mon 1/13/	ESS) 2 days	1.1.4.9 First Coat of Paint (Drywall & AE	
as5 days     Tue 10/8/13     33 days     MEPF       5 days     Tue 10/15/1433 days     Fire Protection       10 days     Tue 10/27/133 days     Fire Protection       10 days     Tue 10/27/133 days     Scaffold       10 days     Tue 10/27/133 days     Scaffold       10 days     Tue 10/27/133 days     Scaffold       10 days     Tue 11/5/13     Scaffold       10 days     Wed 12/18/131 days     MEPF		0/131 days Drywall		10 days	1.1.4.8 Drywall at Ceiling and Walls	1
ax5 days     Tue 10/8/13 33 days     MEPF       5 days     Tue 10/15/1233 days     Fire Protection       10 days     Tue 10/22/1233 days     Fire Protection       10 days     Tue 10/22/1233 days     Scaffold       at15 days     Tue 11/5/13 33 days     Framing	VIEV/ FK-I down to Ug Framing	.8/131 days MEPF	Wed 12/18		1.1.4.7 MEP/FP R-I down to Clg Framing	
e Line Fas's days Tue 10/8/13 33 days MEPF here the Protection fire Protection for the Protection fire Protection for the Start Scaffold for the Protection for the Start Scaffold for the Protection for the Start Scaffold for the		'13 33 days Framing	Tue 11/5/1	Dar 15 days	1.1.4.6 Clg Framing & Wall Framing Off	-
e Fat5 days Tue 10/8/13 33 days MEPF 5 days Tue 10/15/1333 days Fire Protection	Scattolding & Dance Floor	2/1233 days Scaffold	Tue 10/22,	10 days	1.1.4.5 Scaffolding & Dance Floor	
Tue 10/8/13 33 days MEPF	Fire	5/1533 days Fire Protection	Tue 10/15,	5 days	1.1.4.4 Fire Protection Main Rough-In	1
	Julie Hrough-in Thru Lase Line Fascia	'13 33 days MEPF	Tue 10/8/1	Fat5 days	1.1.4.3 MECH Rough-in Thru Lease Line	
	Void Opening Guardrail Shoe	5/13177 da Railing		10 days	1.1.4.16 Void Opening Guardrail Shoe	

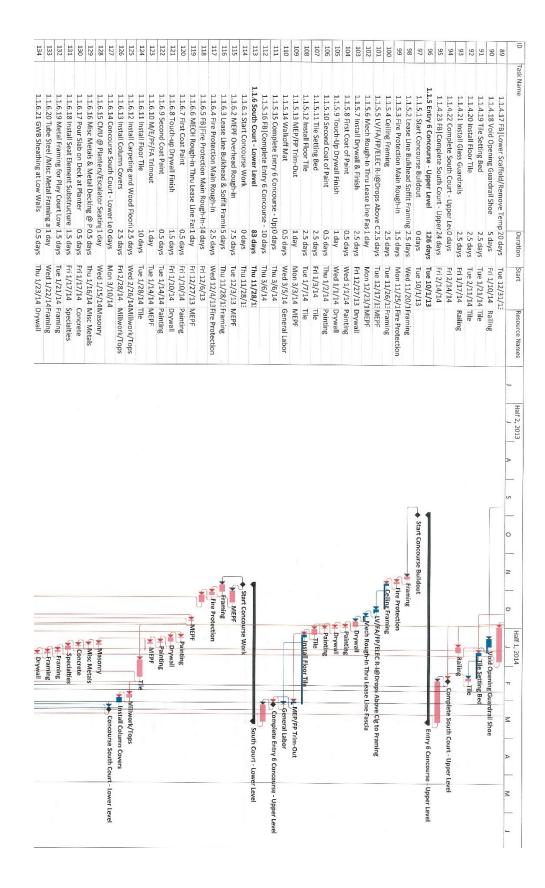


Task Name         Tesk Name         Start         Tesk Name         Tesk Name         Tesk Name         Tesk Name         Tesk Name         Tesk Name         Start         Tesk Name         Tesk Name         Tesk Name         Tesk Name         Tesk Name         Start         Tesk Name         Tesk Name<				Progress		Start-only	the substantian state with the	Inactive Summary	No. of Concession, Name of	Project Summary			
Interview         Interview <t< th=""><th></th><th></th><th></th><th>Critical Split</th><th></th><th>Manual Summary</th><th>ġ.</th><th>Inactive Milestone</th><th></th><th>Summary</th><th></th><th></th></t<>				Critical Split		Manual Summary	ġ.	Inactive Milestone		Summary			
2013-10-01           2013-10-01           2013-10-01           2013-10-01           2013-10-01           2013-10-01           2013-10-01           2013-10-01           2013-10-01           2013-10-01           101 (or no model starles Base         5 days         Mon 5/12/142 days           Tele Starles         Concourse More Complete         Oddays         Firs/20/14 2 days           Tele Starles         Sprailal           Concourse Move Complete         Oddays         Firs/20/14 2 days           Firs/20/14 2 days         Tele Starles           Sprainte         Sprainte           Concourse Multered Staft Framing           Firs/20/14 2 days         Firs/20/14 1 days         Firs/20/14 1 days           Firs/20/14 1 days         Firs/20/14 1 days         Firs/20/14 1 days         Firs/20/14 1 days         Firs/20/14 1 days         Firs/20/14 1 days         Firs/20/14 1 days         Firs/20/14 1 days <th c<="" th=""><th></th><th>-</th><th></th><th>Critical</th><th></th><th>Manual Summary Rollup</th><th><ol> <li>A. Alderick measure in projects constraints in the state.</li> </ol></th><th>Inactive Task</th><th>•</th><th>Milestone</th><th>d 3/15/17</th><th>ate: We</th></th>	<th></th> <th>-</th> <th></th> <th>Critical</th> <th></th> <th>Manual Summary Rollup</th> <th><ol> <li>A. Alderick measure in projects constraints in the state.</li> </ol></th> <th>Inactive Task</th> <th>•</th> <th>Milestone</th> <th>d 3/15/17</th> <th>ate: We</th>		-		Critical		Manual Summary Rollup	<ol> <li>A. Alderick measure in projects constraints in the state.</li> </ol>	Inactive Task	•	Milestone	d 3/15/17	ate: We
Task Name         Duston         Stat         IF         Resource Names         Sep         Oct         Task         Sep         Oct         Nov         Dec         Int. 5.20 is 1.2001           313         11.6.28 Install Stone and Stainless Base         5 day         Mon 5/32/142 days         Sep         Oct         Nov         Dec         Int. 6.28 Install Stone and Stainless Base         5 day         Mon 5/32/142 days         Sep         Oct         Nov         Dec         Int. 6.28 Install Stone Americal PIS days         Mon 5/32/142 days         Tech         Mon         Yes		Slack	*	Deadline		Duration-only	\$	External Milestone		Split	Iniversity Town Center -	noint.	
Task Name         Duration         Start         T         Resource Names         Start         Start <thstart< th="">         Start         Start</thstart<>	Progress	Manual F	Ц	Finish-only		Manual Task		External Tasks		Task			
Task Name         Duration         Start         Tr         Resource Names         Start         Tr         Resource Names         Start         Crt 2, 2014         Mar         Crt 2, 2014           133         1.1.6.28 Install Stone and Stainless Base         5 days         Mon 5/12/14/2 days         The         Nov         Dec         Inn         Feb         Mar         Crt 2, 2014           134         1.1.6.28 Install Stone and Stainless Base         5 days         Mon 5/12/14/2 days         Specialties         Specinties         Specinties	Concourse work con							Tue 6/24/14 12 days		ourse Work Complete	1.1.7.15 Conc	157	
Task Name         Duration         Start         Fr         Resource Names         Sp         Ort 1, 201         Apr         Apr <th< td=""><td>Walkott Mat</td><td></td><td></td><td></td><td></td><td></td><td>General Labor</td><td>Mon 6/23/1412 days 4</td><td></td><td>off Mat</td><td>1.1.7.1 Walko</td><td>143</td></th<>	Walkott Mat						General Labor	Mon 6/23/1412 days 4		off Mat	1.1.7.1 Walko	143	
Task Name         Task Name         Juration         Start         Tr         Resource Names         2013-10-21           133         11.6.28 Install Stone and Stanless Base         Sday         Mon \$/12/142 days         Tile         Tile         Apr.	Install Floor Tile						file	Mon 6/16/1412 days		Il Floor Tile	1.1.7.13 Insta	155	
Task Name         Park Name <t< td=""><td></td><td></td><td></td><td></td><td></td><td></td><td>Tile</td><td>Mon 5/5/14 12 days</td><td></td><td>Setting Bed</td><td>1.1.7.12 Tile S</td><td>154</td></t<>							Tile	Mon 5/5/14 12 days		Setting Bed	1.1.7.12 Tile S	154	
Task Name         Task Name         Juriton         Start         Tr         Resource Names         Spin         Ort         Nume         Spin         Ort         Nume         Spin         Tr         Resource Names         Spin         Ort         Nume         Spin         Tr         Resource Names         Spin         Ort         Apr         Mar         Apr         Apr         Mar         Apr         Mar         Apr         Mar         Apr         Mar         Apr         Mar         Apr         Mar	MEP/FP Trim-Out	4					MEPF	Thu 5/1/14 49 days 1		/FP Trim-Out	1.1.7.14 MEP	156	
Install plane       Duration       Start       IT       Resource Names       Sp       Opt       Apr       Mar	Second Coat of Paint	4					Painting	Thu 5/1/14 11 days 1		ind Coat of Paint	1.1.7.11 Seco	153	
Task Name       Duration       Start       Tr       Resource Names       Spin Tile         133       1.1.6.28 Install Stone and Stainless Base       5 days       Mon 5/12/1/d days       Tile       Interview       Interview       Interview       Mar       Apr	-Jouch-Up Drywall Hinish	1 🛣					Drywall	Tue 4/29/14 11 days 1		ch-Up Drywall Finish	1.1.7.10 Touc	152	
Task Name       Juriton       Start       Tr       Resource Names       Spin Tr       Nov       Dec       At 1, 2014       Mar       Apr       Mar       Apr       Mar       Mar <td>rst Coat of Paint</td> <td>× 1</td> <td></td> <td></td> <td></td> <td></td> <td>Painting</td> <td>Tue 4/22/14 11 days 1</td> <td></td> <td>Coat of Paint</td> <td>1.1.7.9 First C</td> <td>151</td>	rst Coat of Paint	× 1					Painting	Tue 4/22/14 11 days 1		Coat of Paint	1.1.7.9 First C	151	
Task Name       Duration       Sart       TF       Resource Names       colspan="6">colspan="6">colspan="6">colspan="6">colspan="6">colspan="6">colspan="6">colspan="6">colspan="6">colspan="6">colspan="6"         113       11.6.28 Install Stone and Stainless Base       S days       Mon 5/12/142 days       Tile         11.6.28 Install Stone and Stainless Base       S days       Mon 5/12/142 days       Tile         11.6.28 Install Solid Surface Material at Pl(5 days       Mon 5/12/142 days       Specialties         11.6.28 Install Pay Equipment (by Owner) 15 days       Mon 5/12/142 days       Fie Fig/14/12 days         11.1.7.6 Install Pay Equipment (by Owner) 15 days       Fie Fig/14/12 days       Fie Fig/14/12 days         11.7.2 Start Concourse Lower Level       146 days       Thu 12/5/13 12 days         11.7.2 Lasse Line Buildout       O days       Fin 1/2/1/1       Fin 1/2/1/1         11.7.5 Lower Level       14/15/13 12 days       Fin Protection Main Rough-In         11.7.5 Lower Level Collogic Adove C5 days       Fin 1/2/1/1       Fin 1/2/1/1       Fin	stall Drywall & Finish						Drywall	Tue 4/15/14 11 days 1		Drywall & Finish	1.1.7.8 Install	150	
Task Name       Duration       Start       TF       Resource Names       colspan="6">colspan="6"         11.6.28 Install Stone and Stainless Base       5 days       Mon 5/12/142 days       Colspan="6" Colspa=""6" Colspa="6" Colspa="6" Colspan="6" Colspa=""6" Colspa=""6" Co	Rough-In Thru Lease Line Fascia	Mech					MEPF	ri 4/11/14 11 days I		Rough-In Thru Lease Line	1.1.7.7 Mech	149	
Task Name       Duration       Start       Tr       Resource Names       Opt       Apr       Mar       Apr       Mar       Apr       Mar       Mar       Mar       Apr       Mar       Mar       Apr       Mar       Mar       <	FELEC R-I@Drops Above Cig to Framing	U/FA/FP/	-				MEPF	ri 3/28/14 11 days 1		/FP/ELEC R-I@Drops Abo	1.1.7.6 LV/FA	148	
Task Name       Der of transmit       Start       TF       Resource Names       Spin 1::0:0:0:0:0:0:0:0:0:0:0:0:0:0:0:0:0:0:	ng	Celling Frami					Framing	ri 3/21/14 11 days 1		g Framing	1.1.7.5 Ceiling	147	
Trisk Name       Duration       Start       TF       Resource Names       colspan="6">colspan="6">colspan="6">colspan="6">colspan="6">colspan="6">colspan="6">colspan="6">colspan="6">colspan="6">colspan="6">colspan="6">colspan="6"colspan="6">colspan="6"colspan="6"colspan="6"colspan="6">colspan="6"colspan="6"colspan="6"colspan="6"colspan="6"colspan="6"colspan="6"colspan="6"colspan="6">colspan="6"colspan="6"colspan="6"colspan="6"colspan="6"colspan="6">colspan="6"cols	1 Rough-In	tection Main	Fire Pro				Fire Protection	Thu 3/6/14 13 days 1		rotection Main Rough-In	1.1.7.4 Fire Pi	146	
Trsk Name       Duration       Start       TF       Resource Names       Out       Out       Lit       Chr. 1, 2014       Feb       Mar       Chr. 2, 2014       Mar       Apr       Mar       Mar       Mar       Mar       Mar       Mar <t< td=""><td>Framing</td><td>Ikhead Soffit</td><td>Lease Line Bu</td><td></td><td></td><td></td><td>Framing</td><td>Tue 2/18/14 14 days 1</td><td></td><td>Line Bulkhead Soffit Fram</td><td>1.1.7.3 Lease</td><td>145</td></t<>	Framing	Ikhead Soffit	Lease Line Bu				Framing	Tue 2/18/14 14 days 1		Line Bulkhead Soffit Fram	1.1.7.3 Lease	145	
Task Name       Duration       Start       TF       Resource Names       Sep       Opt 4, 2013       Opt 4, 2013 <td></td> <td></td> <td></td> <td>: Concourse Buildout</td> <td>→ Start</td> <td></td> <td></td> <td>Thu 12/5/13 0 days</td> <td></td> <td>Concourse Buildout</td> <td>1.1.7.2 Start (</td> <td>144</td>				: Concourse Buildout	→ Start			Thu 12/5/13 0 days		Concourse Buildout	1.1.7.2 Start (	144	
Task Name     Duration     Start     TF     Resource Names     2013-10-01       133     1.1.6.28 Install Stone and Stainless Base     5 days     Mon 5/12/142 days     TIle     2     Qtr 4, 2013     Qtr 4, 2013     Qtr 4, 2013     Apr     Ap	Entry 1 Concourse - L				1			Thu 12/5/13 12 days		ncourse - Lower Level	1.1.7 Entry 1 Co	142	
Trask Name       Duration       Start       TF       Resource Names       Qtr 4, 2013       Ot       Apr       Apr       Apr       Apr       Mar       Apr       Apr       Mar       Apr       Apr       Mar       Apr	Install Play Equi						Specialties			all Play Equipment (by Ow	1.1.6.36 Insta	141	
Trask Name     2013-10-01       Trask Name     Duration     Start     TF     Resource Names     Qtr 4, 2013     Qtr 1, 2014     Resource Names     Qtr 2, 2014       133     1.1.6.28 Install Stone and Stainless Base     5 days     Mon 5/12/142 days     Tile     Oct     Nov     Dec     Image: Name     Apr     Apr     Apr     Apr       134     1.1.6.29 Install Uploistenty & Tim & Signage 5 days     Mon 5/19/14/2 days     Specialties     S	Concourse Work Complete							ri 5/30/14 2 days		course Work Complete	1.1.6.13 Conc	118	
Trask Name     Duration     Start     TF     Resource Names     Qtr 4, 2013     Qtr 4, 2013     Qtr 1, 2014     Feb     Mar     Qtr 2, 2014       133     11.6.28 Install Stone and Stainless Base     5 days     Mon 5/12/142 days     Tile     Sep     Oct     Nov     Dec     Jan     Feb     Mar     Apr     Mar       134     11.6.29 Install Upholstery & Trim & Signag5 days     Mon 5/19/14/2 days     Specialties     Sp	Install Solid Surface Material at I						file			all Solid Surface Material a	1.1.6.30 Insta	135	
Task Name     Duration     Start     TF     Resource Names     Qtr 4, 2013     Otr     Qtr 1, 2014     Mar     Qtr 2, 2014     May     Jun       133     1.1.6.28 Install Stone and Stainless Base     5 days     Mon 5/12/142 days     THe     Sep     Oct     Nov     Dec     Jan     Feb     Mar     Apr     Jun     Jul	Install Upnoistery & Trim & Signage						Specialties			all Upholstery & Trim & Sig	1.1.6.29 Insta	134	
Task Name         Duration         Start         TF         Resource Names         Qtr 4, 2013         Qtr 1, 2014         Qtr 2, 2014         Qtr 3, 2014           Task Name         Duration         Start         TF         Resource Names         Sep         Oct         Nov         Dec         Jan         Feb         Mar         Apr         Jun         Jul         Jul	Install Stone and Stainless Base						Tile		5 days	all Stone and Stainless Bas	1.1.6.28 Insta	133	
2013-10-01		Qtr 2, 2014 Apr						TF			Task Name	D	
						2013-10-01							



# **Appendix B: CCPM Schedule**





	Progress	Г	Start-only	1	Inactive Summary	]	Project Summary		
	Critical Split	ary	Manual Summary		Inactive Milestone	]	Summary		
	Critical	ary Rollup	Manual Summary Rollup		Inactive Task	٠	Milestone	Date: Wed 3/15/17	Date: W
4 Slack	Deadline		Duration-only	\$	External Milestone		Split	Iniversity Town Center -	Droiant:
J Manual Progress	Finish-only		Manual Task		External Tasks		Task		
*					Thu 3/20/14	36 days	1.1.8.2 PB project completed-2718	1.1.8.2 PB pro	172
					Thu 3/20/14	0 days	completed	1.1.8.1 project completed	171
					Thu 3/20/14	36 days	npeltion	1.1.8 Project Compeltion	170
Į					Thu 3/6/14	se - 10 days	1.1.7.16 FB   Complete Entry 1 Concourse - 10 days	1.1.7.16 FB   Cc	169
1¥					Wed 3/5/14	Low 0.5 days	1.1.7.15 Complete Entry 1 Concourse - Lov 0.5 days	1.1.7.15 Comp	168
MEPF					Tue 3/4/14 MEPF	1 day	FP Trim-Out	1.1.7.14 MEP/FP Trim-Out	167
Tile					Fri 2/28/14 Tile	2.5 days	I Floor Tile	1.1.7.13 Install Floor Tile	166
Tile					Wed 2/26/14Tile	2.5 days	etting Bed	1.1.7.12 Tile Setting Bed	165
Painting					Tue 2/25/14 Painting	0.5 days	1.1.7.11 Second Coat of Paint	1.1.7.11 Secon	164
Drywall					Mon 2/24/14Drywall	1 day	1.1.7.10 Touch-Up Drywall Finish	1.1.7.10 Touch	163
Painting					Mon 2/24/14 Painting	0.5 days	oat of Paint	1.1.7.9 First Coat of Paint	162
Drywall					Wed 2/19/14Drywall	2.5 days	1.1.7.8 Install Drywall & Finish	1.1.7.8 Install	161
MEPF					Tue 2/18/14 MEPF	e Fas 1 day	1.1.7.7 Mech Rough-In Thru Lease Line Fas 1 day	1.1.7.7 Mech F	160
					111 <i>21 271 27</i> WILL I		ter / teres in the states made	Clg to Framing	ł
MEPF					Fri 2/11/14 Framing	2.5 days	1.1.7.5 Ceiling Framing 1.1.7.6 IV/FA/FP/FI FC R-I@Drops Above	1.1.7.5 Ceiling Framing 1.1.7.6 IV/FA/FP/FI FC	158
				on	Mon 2/10/14 Fire Protection	1.5 days	1.1.7.4 Fire Protection Main Rough-In	1.1.7.4 Fire Pr	15/
	ſ				Wed 2/5/14 Framing	ning 2.5 days	1.1.7.3 Lease Line Bulkhead Soffit Framing 2.5 days	1.1.7.3 Lease I	156
Start Concourse Buildout	•				Thu 12/5/13	0 days	1.1.7.2 Start Concourse Buildout	1.1.7.2 Start C	155
General Labor				or	Wed 3/5/14 General Labor	0.5 days	ff Mat	1.1.7.1 Walkoff Mat	154
Entry 1 Concourse - Lower Level	4				Thu 12/5/13	77 days	1.1.7 Entry 1 Concourse - Lower Level	1.1.7 Entry 1 Coi	153
Specialties					Mon 3/10/14 Specialties	ner) 7.5 days	1.1.6.39 Install Play Equipment (by Owner) 7.5 days	1.1.6.39 Instal	152
Cyme Drywall					Fri 1/3/14 Drywall	5 days	1.1.6.38 Install Drywall & Finish	1.1.6.38 Instal	151
MEPF					Tue 12/24/18 MEPF	ove (5 days	1.1.6.37 LV/FA/PF/ELEC R-I&Drops Above (5 days	1.1.6.37 LV/FA	150
Framing					Thu 12/12/12Framing	7.5 days	1.1.6.36 Metal Stud Framing at Clg	1.1.6.36 Meta	149
Specialties					Fri 2/28/14 Specialties	e @ I1 day	1.1.6.35 Install Preserved Tree & Grate @ 11 day	1.1.6.35 Instal	148
Minstall Floor Protection				0r	Mon 3/3/14 General Labor	1.5 days	1.1.6.34 Install Floor Protection 1.5 day	1.1.6.34 Instal	147
					Wed 3/5/14	25112 dave	1 1 6 33 ER linetall Eloor Protection_26851(3 days	1 1 6 33 FR IIn	146
The					Mon 3/3/14 Specialties	gnag2.5 days	1.1.6.31 Install Upholstery & Trim & Signag 2.5 days	1.1.6.31 Instal	144
Install Stone and Stainless Base					Fri 2/21/14 Tile	se 2.5 days	1.1.6.30 Install Stone and Stainless Base	1.1.6.30 Instal	143
					Tue 2/18/14	urt-23 days	1.1.6.29 FB Install Wood Veneer at Court-23 days	1.1.6.29 FB In	142
Millwork/Tops				sd	Tue 2/11/14 Millwork/Tops		1.1.6.28 Install Wood Veneer at Court	1.1.6.28 Instal	141
Tile					Fri 1/24/14 Tile	2.5 days	etting Bed	1.1.6.27 Tile Setting Bed	140
Millwork/Tops				sd	Thu 1/2/14 Millwork/Tops	0.5 days	1.1.6.26 Sheathing at Court Columns	1.1.6.26 Sheat	139
Hetal Framing at Court Columns					Wed 1/1/14 Framing	nns 0.5 days	1.1.6.25 Metal Framing at Court Columns 0.5 days	1.1.6.25 Meta	138
Framing					Wed 1/1/14 Framing	ig 1 day	1.1.6.24 Escalator Sheathing at Framing	1.1.6.24 Escala	137
MEPF					Tue 12/31/12MEPF	o Fra 1 day	1.1.6.23 MEP/FP @ Escalator Ceiling to Fra1 day	1.1.6.23 MEP/	136
Framing					Mon 12/30/1 Framing	uss & 1.5 days	1.1.6.22 Metal Framing @Escalator Truss & 1.5 days	1.1.6.22 Meta	135
D J F M A M	z	A   S   O	Half 2, 2013	les	Start Resource Names	Duration		Task Name	0
				-		and the second se		A REAL PROPERTY AND A REAL	

## References

- Adler, R. F., & Benbunan-Fich, R. (2012). Juggling on high wire: Multitasking effects on performance. *International Journal of Human-Computer Studies*, 70, 156-168.
- Appelbaum, S. H., Marchionni, A., & Fernandez, A. (2008). The multi-tasking paradox: perceptions, problems and strategies. *Management Decision*, *46*(9), 1313-1325.
- Ashtiani, B., Jalali, G. R., Aryanezhad, M. B., & Makui, A. (2007). A new approach for buffer sizing in critical chain scheduling. *In 2007 IEEE International Conference* on Industrial Engineering and Engineering Management (pp. 1037-1041). IEEE.
- Bartoska, J., & Subrt, T. (2012). The effect of human agent in project management. *Central European Journal of Operations Research*, 20(3), 369-382.
- Bie, L., Cui, N., & Zhang, X. (2012). Buffer sizing approach with dependence assumption between activities in critical chain scheduling. *International Journal* of Production Research, 50(24), 7343.
- Blackstone, J. H., Cox III, J. F., & Schleier Jr, J. G. (2009). A tutorial on project managment from a theory of constraints perspective. *International Journal of Production Research*, 47(24), 7029-7046.
- Budd, C. S., & Cerveny, J. (2010). A critical chain project management primer. In J. F.
  Cox III, & J. G. Schleier (Eds.), *Theory of Constraints Handbook* (pp. 45-77).
  New York, NY: McGraw Hill.
- Budd, C. S., & Cooper, M. (2004). A project management approach to increasing agency margins. *Journal of Promotion Management*, 11(1), 29-49.

- Budd, C. S., & Cooper, M. J. (2005). Improving on-time service delivery: The case of project as product. *Human Systems Management*, 24, 67-81.
- Cerveny, J. F., & Galup, S. D. (2002). Critical chain project management holistic solution aligning quantitative and qualitative project management methods. *Production and Inventory Management Journal*, 43, 55-64.
- Deming, W. E. (1986). *Out of the crisis*. Cambridge, Massachusetts: Massachusetts Institute of technology.
- Doyle, J. K. (2010). Critical chain exercises. *American Journal of Business Education*, 3(4), 43-49.
- GAO. (2013). Concerns with major construction projects at the office of environmental management and NNSA. Testimony, United States Government Accountability Office, Department of Energy.
- Goldratt, E. M. (1986). *The goal: A process of ongoing improvment*. Great Barrington,MA: North River Press.
- Goldratt, E. M. (1997). Critical chain. Great Barrington, MA: North River Press.
- Gutierrez, G. J., & Kouvelis, P. (1991). Parkinson's law and its implications for project management. *Management Science*, *37*(8), 990-1001.
- Hendrickson, C., & Au, T. (1989). Project managmeent for construction: Fundamental concepts for owners, engineers, architects, and builders. Englewood Cliffs, NJ: Prentice-Hall, Inc.

- Herroelen, W., & Leus, R. (2000). On the merits and pitfalls of critical chain scheduling (*Report No. D/2000/2376/23*). Leuven, Belgium: Katholieke Universiteit Leuven.
- Herroelen, W., Leus, R., & Demeulemeester, E. (2002). Critical chain project scheduling:Do not oversimplify. *Project Management Journal*, 33(4), 48-60.
- Hilbert, R., & Robert, R. (2010). Critical chain project management: Motivation & overview. *IEEE*, 1-10.
- Hill, J., Thomas, L. C., & Allen, D. E. (2000). Experts' estimates of task duration in software development projects. *International Journal of Project Mangement*, 18, 13-21.
- Hoel, K., & Taylor, S. G. (1999). Quantifying buffers for project schedules. Production and Inventory Mangement Journal, 40(2), 43-47.
- Jaafari, A. (1984). Criticism of CPM for project planning analysis. *Journal of Construction Engineering and Management*, 110(2), 222-223.
- Kerzner, H. (2009). Project management : A systems approach to planning, scheduling, and controlling (10th ed.). Hoboken, NJ: John Wiley & Sons.
- Kolisch, R. (1999). Resource allocation capabilities of commercial project management software packages. *Interfaces*, *29*(4), 19-31.

Krakowski, M. (1974). PERT and Parkinson's Law. Interfaces, 5(1), 35-40.

Leach, L. P. (2014). *Critical chain project management* (3 ed.). Boston, MA: Artech House.

- Long, L. D., & Oshato, A. (2008). Fuzzy critical chain method for project scheduling under resource constraints and uncertainty. *International Journal of Project Management*, 26, 688-698.
- Lu, M., & Li, H. (2003). Resource-activity critical-path method for construction Planning. *Journal of Construction Engineering and Management*, 412-420.
- Newbold, R. C. (1998). Project management in the fast lane: Applying the theory of *constraints*. Boca Raton: St. Lucie Press.
- Raz, T., Barnes, R., & Dvir, D. (2003). A critical look at critical chain project management. *Project Management Journal*, 34(4), 24-32.
- Roggenkamp, D. B., Park, D., & Tsimhoni, O. (2005). A simulation model for facilitators of Tony Rizzo's bead game. In M. E. Kuhl, N. N. Steiger, F. B. Armstrong, & J. A. Joins (Ed.), *Proceedings of the 2015 Winter Simulation Conference*, (p. 23222328). Orlando.
- Rubinstein, J. S., Meyer, D. E., & Evans, J. E. (2001). Executive control of cognitive processes in task switching. *Journal of Experimental Psychology: Human Perception and Performance*, 27(4), 760-797.
- Tukel, O. I., Rom, W. O., & Eksioglu, S. D. (2006). An investigation of buffer sizing techniques in critical chain scheduling. *European Journal of Operational Research*, 172, 401-416.

- Umble, M., & Umble, E. (2000). Manage your projects for success: An application of the theory of constraints. *Production and Inventory Management Journal*, 41(2), 27-32.
- Weber, S. C. (2005). *Scheduling construction projects: Principles and practices*. Upper Saddle River, NJ: Pearson.
- Yang, J. B. (2007). How the critical chain scheduling method is working for construction. *Cost Engineering*, 49(4), 25-32.