

# City Research Online

## City, University of London Institutional Repository

**Citation**: Mann, W., Sheng, L. & Morgan, G. (2016). Lexical-Semantic Organization in Bilingually Developing Deaf Children With ASL-Dominant Language Exposure: Evidence From a Repeated Meaning Association Task. Language Learning, 66(4), pp. 872-899. doi: 10.1111/lang.12169

This is the accepted version of the paper.

This version of the publication may differ from the final published version.

Permanent repository link: http://openaccess.city.ac.uk/16778/

Link to published version: http://dx.doi.org/10.1111/lang.12169

**Copyright and reuse:** City Research Online aims to make research outputs of City, University of London available to a wider audience. Copyright and Moral Rights remain with the author(s) and/or copyright holders. URLs from City Research Online may be freely distributed and linked to.

City Research Online:

http://openaccess.city.ac.uk/

publications@city.ac.uk

Lexical-Semantic Organization in Bilingually Developing Deaf Children with ASL-dominant Language Exposure: Evidence from a Repeated Meaning Association Task

Wolfgang Mann <sup>1, 2, 3</sup>, Li Sheng <sup>3</sup>, & Gary Morgan <sup>2</sup>

<sup>1</sup> University of Roehampton <sup>2</sup> City University London <sup>3</sup> The University of Texas at Austin

Keywords: Sign bilingual, vocabulary knowledge, semantic development, lexicalsemantic organization, words association, vocabulary acquisition

> Corresponding author at: School of Education, University of Roehampton, Roehampton Lane, SW15 5PJ. Tel.: +44 (0)20 8392 6281

E-mail address: Wolfgang.Mann@roehampton.ac.uk (W. Mann)

### **Abstract:**

This study examined the lexical-semantic organization skills of bilingually developing deaf children in American Sign Language (ASL) and English as compared to a monolingual hearing control group. A repeated meaning-association paradigm was used to assess retrieval of semantic relations in deaf 6-10 year-olds with exposure to ASL from birth by their deaf parents (N = 12). Responses were coded as syntagmatic (*ice cream-delicious*) or paradigmatic (e.g. *night-day*). Deaf children' responses in L1 and L2 were compared and contrasted at the within-group level. In addition, deaf participants' L1 (ASL) was compared to the L1 (English) responses of an age-matched control of monolingual hearing children (N=49). Finally, both groups' semantic performance in English was compared. Results showed similar patterns of deaf children's responses in ASL and English to hearing monolinguals but subtle language differences were also revealed. These findings suggest that sign bilinguals' language development in ASL and English is driven by similar underlying learning mechanisms rooted in the development of semantic frameworks.

## **Acknowledgments:**

This research was supported by a Marie Curie International Outgoing Research Fellowship within the 7th European Community Framework Programme awarded to the first author. The authors would like to thank the team of deaf experts who helped adapting the vocabulary tasks to ASL, Mark Gobble, Mike Wynn, & Leah Geer for modeling all target signs, Lynn Hou and Leah Geer for reviewing the target items, and David Simmons for signing the ASL instructions. We are very much indebted to the three anonymous reviewers for their insightful comments on earlier versions of this work. Finally, we would like to express our gratitude to all the children, parents, teachers, and others at the school, who took part in and supported this research study.

### Introduction

The acquisition of word meanings is a fundamental aspect of language development and once children have begun to acquire lexical items it is of great interest how they organize their steadily growing vocabulary into an efficient system (e.g. Bloom, 2002). Up until recently theories of lexical development were based on only typically hearing children acquiring spoken languages (see Clark, 1993, for a review of lexical acquisition). It is of interest if these findings relate also to deaf children acquiring a signed language (e.g. *British Sign Language*: Woll, 2013).

Previous research investigated how children acquire basic organizational principles (e.g., thematic and taxonomic relations between words) and developmental changes in the use of these semantic links (Markman, 1991; Waxman & Gelman, 1986). This work established that children form semantic networks through the combination of strong links between words that are closely related and weaker links between words that share fewer semantic relations (see Clark, 2009, for a review). This development of networks also has an effect on semantic memory as it enables individuals to structure information in such a way that it can be later searched more efficiently. These changes in vocabulary storage are therefore linked to children's developing memory efficiency, growth in speed of retrieving lexical items from the memory store, and faster assimilation of world knowledge (Gathercole, 2003).

Many studies indicate hearing children's general experience of overhearing language and conversation are linked to vocabulary acquisition (Akhtar, Jipson, & Callanan, 2001) including in non-Western cultures where children are not often directly addressed by their parents (Lieven, 1994).

Studies using single-word association tasks to measure children's semantic knowledge show that children are apt to produce word associations of both syntagmatic and paradigmatic nature (Nelson, 1977). Syntagmatic responses are words that follow the stimulus in a syntactic sequence (e.g., cold-outside) or words that share a thematic relationship with the stimulus (e.g., cold-sweater, cold-winter); whereas paradigmatic responses are words from the same word class (or paradigm) as the stimulus (e.g., cold-hot) (Sheng, McGregor, & Marian, 2006). Both response types bear clear semantic relations to the stimulus but syntagmatic responses may be derived from tangible perceptual and conceptual experiences whereas paradigmatic responses represent more abstract linguistic relationships. Hence, paradigmatic responses are sometimes regarded as developmentally more mature (Lippman, 1971; Nelson, 1977).

## Lexical-semantic organization in monolingual children

Children are exposed to massive amounts of information as they are acquiring much of their vocabulary in the school years. A typical school-age child acquires 3,000 - 5,000 new words each year or about 10 to 13 words per day (Miller & Gildea, 1987). It has been suggested that children utilize two types of information when acquiring the meaning of a lexical item: 1) linguistic and 2) perceptual (Nelson, 1991). This is based on the idea that knowledge of word meaning is understood as the interconnected range of a learner's different associations with that word, including linguistic associations and perceptual associations.

One way of modeling lexical-semantic organization is by means of a network of nodes, links, and spreading activation (Collins & Loftus, 1975). Different words, or

nodes, are linked to other nodes that share semantic relationships. The strength of these links varies, depending on the degree of meaning overlap between words and/or the frequency of co-occurrence of words. For instance, upon hearing the word *dog*, the conceptual node representing that word is activated. Then the activation spreads such that nodes bearing strong links to the activated node (e.g., *cat* or *animal*) are immediately activated and are produced early on in free or continuous word association whereas weakly linked nodes (e.g., *leash*) receive a smaller and/or delayed activation and are produced later in free or continuous word association (Sheng & McGregor, 2010). A mature network will consist of many links with the strength of the activation diminishing the further it moves away from its core. This effect of spreading activation has been observed and reported in many studies and under different experimental conditions for first and second language (for a review, see McNamara & Holbrook, 2003).

In another approach the single (or discrete) word association task, which is widely used in research on first language and second language, has been extended to elicit more than one response (Elbers & van Loon-Vervoorn, 1998). This latter technique requires participants to generate three or sometimes four different associations to a single word prompt. The repeated nature of this task allows measurement of both storage (i.e., overall number of paradigmatic and syntagmatic responses) and accessibility (i.e., relative frequency of responses at each elicitation point) of different types of semantic relations. In studies that have utilized the repeated word association task, individuals are usually found to generate fewer and fewer semantic responses in each additional elicitation trial, indicating that access of semantic relations, particularly paradigmatic relations, becomes

progressively more difficult as semantic activation travels along the network (Elbers & van Loon-Vervoorn, 1998; Sheng & McGregor, 2010).

## Lexical-semantic organization in bilingual children

Lexical-semantic organization in typically developing hearing bilingual children has been studied using the repeated word association task (Sheng et al., 2006; Sheng, Bedore, Peña, & Fiestas, 2013). In Sheng et al. (2006), Mandarin-English bilingual children produced similar numbers of paradigmatic responses in their L1 (Mandarin) and L2 (English). When cross-group comparisons were made, the bilingual children were found to generate a comparable number of paradigmatic associations as monolingual English-speaking children. Production of syntagmatic responses was not compared in this study but descriptive statistics showed a higher number of syntagmatic than paradigmatic responses in all groups and all languages. In addition, whereas paradigmatic responses decreased across elicitation trials, syntagmatic responses remained stable or increased. Sheng et al. (2013) examined the effect of age and language experience on Spanish-English bilingual children's association performance. Four groups of children who differed in their chronological age and amount of English/Spanish use participated. Age affected the production of paradigmatic responses but not syntagmatic responses. Older children produced more paradigmatic responses than younger children but the two groups did not differ significantly on syntagmatic responses. On the other hand, amount of language use had an effect on both paradigmatic and syntagmatic responses. The groups with high English experience generated more paradigmatic and syntagmatic responses in the English task than those with high Spanish (low English) experience; in complement,

in the Spanish task, the high English experience groups produced less paradigmatic and syntagmatic responses than the high Spanish experience groups.

Studying semantic networks in signing deaf children

As described, most studies of the development of semantic networks have focused on hearing children learning spoken languages. In comparison, we know very little about this in deaf child users of signed languages (Marshall, Rowley, & Atkinson, 2014). Most deaf signers, particularly those in Western or urban societies, are bilingual to some degree as they may be exposed to signs while, at the same time, acquiring the language of the linguistic majority. Lexical acquisition in sign bilingual deaf populations is interesting because it provides both a means of studying language acquisition in itself, and a way of comparing language acquisition across different contexts of age of first exposure. Only a small percentage of deaf children (5-10 %) have deaf parents and receive signed language input from birth (Mitchell & Karchmer, 2004). These children reach developmental milestones in their signed language at a comparable pace to hearing children learning spoken languages (Corina & Singleton, 2009; Morgan & Woll, 2002; Newport & Meier, 1985; Schick, 2003) and their vocabulary growth patterns during the first years have been reported to be similar (Anderson & Reilly, 2002; Woolfe, Herman, Roy, & Woll, 2010).

The study of sign bilingual deaf children's lexical-semantic knowledge allows researchers to raise and explore issues that would not and could not be raised if human languages were confined only to the spoken modality (Meir, 2012). Deaf children learning a signed language experience a different type of acquisition. For example, American Sign Language (ASL) and other sign languages lack a standardized written

form (Meir, 2012), leaving deaf children without this resource for augmenting their faceto-face learning experiences (Goldin-Meadow & Mayberry, 2001). Also, both the number of users of a given signed language as well as the contexts by which signed language can be observed are very reduced compared with spoken language. As a result, little is known about whether deaf children who use a signed language have similar experiences to their hearing peers in learning new lexical items through formal or informal ways (Marschark & Wauters, 2008). Despite these different experiences in learning language by deaf children many studies of ASL and other sign languages suggest similar developmental trends to those reported for spoken languages (ASL: Novogrodsky, Fish, & Hoffmeister, 2014, Novogrodsky, Caldwell-Harris, Fish, & Harris, 2014; BSL: Mann & Marshall, 2012; Marshall, Rowley, Mason, Herman, & Morgan, 2013, Mason et al., 2010; Italian Sign Language: Tomasuolo, Fellini, Di Renzo, & Volterra, 2010). For instance, recent research on lexical semantic acquisition in ASL by Novogrodsky and colleagues explored depth of lexical knowledge in deaf children ages 4-18 years, specifically the acquisition of synonyms (Novogrodsky, Fish, & Hoffmeister, 2014) and antonyms (Novogrodsky, Caldwell-Harris, Fish, & Hoffmeister, 2014). Children's performance on a set of receptive multiple choice tasks revealed similar developmental trajectories reported for hearing children acquiring a spoken language, including growing reliance on semantic knowledge and less on phonological knowledge (Novogrodsky, Fish, & Hoffmeister, 2014). Similarly, a study on semantic knowledge in BSL by Marshall and colleagues (2013) showed an increase in deaf children's productivity and semantic clustering of responses in their signs in BSL on a semantic fluency task.

While the extant literature on bilingual deaf children's semantic knowledge in

sign language has reported similar organization of the lexicon in signed languages to spoken languages, studies that directly compared lexical-semantic organization in deaf children's L1 (signed language) and their L2 (spoken language) are rare. Although deaf children with deaf parents are native and fluent users in their L1 that language is not the language they are learning to read and use with the wider hearing community.

We examined the accessibility of semantic information in bilingually developing deaf children with ASL-dominant language exposure and monolingual hearing children, using a repeated word association paradigm. Our main goals were: (a) to investigate the status of lexical–semantic organization, specifically the number and accessibility of paradigmatic and syntagmatic relations in L1 (i.e., ASL) of deaf children with deaf parents -referred to as 'native signers'- in relation to their L2 (i.e., English) and (b) to compare deaf children's lexical-semantic organization in both ASL and English to hearing children's lexical-semantic organization in English.

With regard to the first goal, we hypothesized that deaf children would generate an overall larger number of paradigmatic and syntagmatic relations in ASL compared to English due to their earlier access to sign but show similar accessibility of these types of semantic relations in both languages/modalities over multiple elicitation trials<sup>1</sup>.

With regard to the second goal, we expected that deaf native signers' proportion of generated semantic responses in ASL but not in English would be similar to the hearing control with activation patterns in both modalities showing a similar spread and also comparable frequency of response to hearing peers. The between-group differences in semantic performance for English were expected due to deaf children's limited access

10

<sup>&</sup>lt;sup>1</sup> For the purpose of this paper, the term elicitation trial refers to the first, second, and third responses of the child.

to the same auditory base than normally hearing children do (Goldin-Meadow & Mayberry, 2001).

The comparison between deaf ASL-English bilinguals and hearing English monolinguals was carried out, as follows: First, we explored deaf bilinguals' semantic performance in ASL and English across multiple elicitation trials, using a repeated word association paradigm adapted from Sheng and colleagues (2012). For this analysis, we calculated the mean proportions of different types of responses, i.e., paradigmatic and syntagmatic. Second, we examined changes in the relative frequency of responses for ASL and English (deaf bilinguals) and for English (hearing monolinguals) at each elicitation point. In addition, we investigated possible effects of vocabulary size, an index of general language/verbal ability, on children's ability to form semantic links. Given the posited close relationship between abstract paradigmatic responses and decontextualized verbal explanation we expected to find the ability to form paradigmatic associations to be strongly correlated with vocabulary. Lastly, we examined the effects of age in our analysis of children's performances, given the relatively wide age range (6 -10 years) of the deaf sample.

#### Methods

## **Participants**

The group of deaf participants (D) consisted of 12 children (5 boys) between the ages of 6-10 years (M = 8.7, SD = 1.0). They were recruited from a residential school for deaf children that provides ASL/English bilingual education. None of the children had any identified educational need (e.g., Autism, Attention Deficit/Hyperactive Disorder,

intellectual disability) other than deafness. All participants were exposed to ASL from birth by their deaf parent(s) and are thus considered to be native signers.

To determine participants' ASL proficiency, we used a questionnaire adapted from Quinto-Pozos, Forber-Pratt, & Singleton (2011) and Peña, Reséndiz, and Gillam (2007). Teachers (8 deaf, 2 hearing) rated participants' signed language proficiency at school based on vocabulary, sentence production, and comprehension. Ratings were combined to produce a mean score for children's ASL proficiency. Data from this questionnaire are included in Table 1. In addition, teachers self-assessed their own ASL skills on a set of two 5-point scales, one for receptive skills, the other for productive skills, adapted from Haug (2011). This was carried out to confirm the validity of ASL proficiency of the participants based on the information provided in the teacher questionnaires. Average rating was M = 4.9 (SD = .31, range = 4-5) for receptive skills and M = 4.9 (SD = .31, range= 4-5) for productive skills with '5' indicating near-native signing competency.

The hearing comparison group (HG) comprised 49 (22 boys) age-matched children between the ages of 6-11 years (M = 8.5, SD = 1.3) recruited from a local primary school. All children were monolingual native speakers of English. Deaf and hearing groups were equivalent in age, t(59) = 1.331, p = .19. None of the participants had any cognitive delays, as reported by their teachers. Ethical approval and parent consent for all participants was obtained prior to the beginning of the study.

For both groups we collected information on productive vocabulary by means of a picture-naming task by Mann & Marshall (2012), which we adapted for ASL and for English. There were no significant differences between deaf participants' performance on

the naming task for ASL and the hearing group's performance on the same task in English (D: M = 81.72, SD = 7.42; HG: M = 75.62, SD = 10.16, t(59) = -1.950, p = .06). In comparison, deaf participants produced a smaller proportion of responses on the naming task for English than the hearing control (D: M = 58.33, SD = 22.48; HG: M = 75.59, SD = 1.83, t(59) = 2.558, p = .02). One possible explanation for the marginally higher score by deaf participants for ASL could be that some items were more familiar to them compared to hearing test takers, e.g., *SIGN*, *WEBCAM*, or *TEXT*.

### Table 1 – Insert here

#### Stimuli

Stimuli for the repeated meaning association task and the picture-naming task consisted of 80 items selected from the British Sign Language Vocabulary Test (Mann & Marshall, 2012). Items included nouns, verbs and adjectives. The signs (see appendix) were adapted for ASL and English by the first author and a US-based panel of deaf and hearing experts (Mann, Roy, & Morgan, 2015). The original selection of items was informed by a number of sources, including a BSL norming study (Vinson, Cormier, Denmark, Schembri, & Vigliocco, 2008), a receptive vocabulary test for German Sign Language (*PERLESKO*; Bizer & Karl, 2002), a number of standardized English vocabulary tests, and feedback from a group of experts, including deaf and hearing researchers and teachers of the deaf in the UK. This resulted in the final item list. During the adaptation process, two deaf panel members both native signers reviewed the list of items from the BSL vocabulary test to discuss whether they were appropriate for use in

ASL. One signer had a background in linguistics, the other in educational psychology. Both had taught at the school where the study was carried out and were well acquainted with the sign vocabulary used by children in the target group. Following these discussions 66 of the 80 items were accepted for adaptation without further changes and could be translated directly to ASL. Of the remaining 14 items, 10 items required a change to the target item (and development of new distractor items). These included the sign for *PARIS*, which was replaced by *NEW YORK*, in part because the sign in ASL is fingerspelled but also to make the item more culturally appropriate. Three items required a change to the label, due to differences between British English and American English. These items were *tap* (*faucet* in American English), *rugby* (*football* in American English), and *rubbish* (*trash* in American English). Upon completion of the item revisions, the final list was presented to the deaf experts, who agreed that it was a representative sample of ASL vocabulary items for the targeted age group. These items were then adapted for English.

### **Procedures**

Deaf children. All deaf children were tested in ASL and in English during separate sessions. The stimuli (i.e., signs, words) were presented, one at a time, on a laptop computer. Children were invited to play a game and asked to think of three signs that come to mind when seeing a prompt. To help them understand the task, participants watched a pre-recorded video with signed instructions in ASL in which a deaf native signer prompted them with the sign APPLE and provided examples of both paradigmatic (e.g., ORANGE) and syntagmatic associations (e.g., EAT) to this prompt as well as

examples of incorrect responses (e.g., *CAR*, *RUN*). Following the instruction, children could practice on two items, *CARROT* and *DOG*. During practice, the examiner, a different deaf native signer, provided non-contingent feedback and encouraged only single-sign or word responses. During the ASL task, some children copied the target sign or generated a regional variation of the target sign. These children were reminded by the examiner to generate different signs with a related meaning. Accepted response formats for the English task included voicing, fingerspelling in ASL, or writing in English.

The procedures for eliciting English responses were similar. Target words were presented in digital print. While this approach made the test conditions no longer identical it is the best condition of presenting English words to deaf children.

All testing took place in a quiet room at participants' school. Children were seated by a table next to the examiner both facing the computer screen. The 80 items were administered to the participants in two sessions, each taking roughly 20-30 minutes. During each session, participants completed one of two sets ('A' and 'B') with 40 items which were counterbalanced across participants. This format was chosen as part of a related intervention study. After each item, the examiner prompted the child to provide three responses. For both ASL and English the examiner entered each response into a separate text box on the computer screen. Sign languages, including ASL, do not have a traditional written form so we used English glosses as a formal method for describing sign language in the written modality. In this method signs are presented in their natural order by upper case words taken from their nearest word equivalents (though not as true definitions or translations) (Zhao, Kipper, Schuler, Vogler, Badler, & Palmer, 2000). Responses were automatically saved upon clicking the 'next item' button. Items were

presented in randomized order across children. The rationale for not videotaping children's responses in ASL was to make task administration more time efficient for practitioners. We accounted for possible inaccuracies by using a deaf native signer to administer the task. To ensure fidelity of the administration, approximately 20% (5 out of 24) of initial sessions were observed live by the first author. No administration errors or inconsistencies were noted. Inter-rater reliability (see 'Reliability') was sufficiently high although we agree that the live assessment of the appropriateness of responses for the meaning association task remains challenging. We are working towards developing a corpus of acceptable associations

Due to time restrictions it was not possible to collect performance data for English on both item sets for all deaf children. Therefore, only one set ('A') was used for comparative analysis of deaf bilinguals' semantic performance for ASL and English and for analysis of deaf bilinguals and hearing monolinguals' performance for English.

Hearing children. Procedures for the hearing control were the same as those for the deaf children except that the practice and test items were presented in live voice instead of video-recordings. Examiners included three undergraduate students all of whom were native English speakers and the first author. Hearing children provided responses verbally and the examiner typed them into the computer. Approximately 20% (10 out of 49) of initial sessions were observed live by one of the students or the first author. Responses were coded by the first author, who is fluent in ASL and has near-native English proficiency.

## Coding

Paradigmatic and syntagmatic sign/word associations were coded, following Sheng, McGregor, & Marian (2006): paradigmatic associations included synonyms (e.g., *happy-excited*), antonyms (e.g., *old-new*), co-ordinates (e.g., *cherry-strawberry*), superordinates (e.g., *cat-animal*), sub-ordinates (*shop-Safeway*), or direct negations of the stimulus sign (e.g., *proud-not proud*). Syntagmatic associations indicated thematic relationships with the prompts (e.g., *hospital-doctor*, *bike-ride*, *drip-water*). Errors encompassed no responses, which included 'don't know' responses or repetitions of the stimulus or earlier responses, phonological responses (e.g., *cat-cap*), and unrelated responses (e.g., *bike-hungry*). Any responses that could be either paradigmatic or syntagmatic were coded as paradigmatic. We did not code for phonological similarity.

## Reliability

Reliability of coding was verified by having two graduate students independently code the responses of eleven children (18%), including five deaf children, and six hearing children. The student who coded the ASL responses had a background in ASL linguistics and the student who coded the English responses was an English native speaker. Cohen's  $\kappa$  was run to determine the level of agreement between the raters' judgments. The agreements between raters' judgments for scoring the responses in ASL (k=.85) and for English (k=.88) were very good. Most disagreements were related to scoring items as paradigmatic and syntagmatic with a smaller fraction (24%) related to scoring items as errors.

### Results

Semantic Organization in Deaf Bilinguals' L1 and L2.

Mean proportions of deaf participants' paradigmatic and syntagmatic responses in ASL and English are shown in Table 2. A majority of the children's responses (ranging from 67.29% for English at Trial 3 to 92.30% for ASL at Trial 1) belonged to these two categories. The rest of the responses were phonological errors (e.g., for ASL: producing the sign AWAKE as a response for SURPRISED or THROW for ASK: AWAKE and SURPRISED are two-handed signs that share the same location (face) and handshape (fingerspelling for G) but differ in movement: in the sign for SURPRISED the touching of the thumb and index is more accentuated whereas the emphasis in the sign AWAKE is on the opening movement; THROW and ASK share the same location and movement but differ in the handshape: THROW opens to a 5-handshape whereas ASK ends in an X-handshape), unclassifiable responses (e.g., for ASL: AWARD for the prompt SATURDAY; for English: energy as response for mirror; thunder as response for boots), or 'don't know' responses.

Two parallel 2 (language) x 3 (first, second, and third trial) repeated measures ANOVAs were conducted, one with the proportion of paradigmatic responses (averaged over participants), the other with the proportion of syntagmatic responses as the dependent variable.

Deaf children's paradigmatic responses did not differ significantly for ASL and for English, F(1, 11) = .357, p = .56,  $\eta_p^2 = .03$ . There was an effect of trial, F(2, 22) = 19.486, p < .001,  $\eta_p^2 = .64$ . Post-hoc comparisons showed a significant decrease in

paradigmatic responses between Trial 1 (M = .33) and Trial 2 (M = .23), p < .05, and between Trial 1 and Trial 3 (M = .20) p < .05. There was no Language x Trial interaction, F(2, 122) = 2.027, p = .16,  $\eta_p^2 = .16$ , indicating that patterns of paradigmatic responding were not significantly different across languages.

In comparison, we found a significant effect of language on deaf children's syntagmatic performance, F(1, 11) = 7.137, p = .022,  $\eta_p^2 = .39$ , with children generating more responses in ASL (M = .58) than in English (M = .44, p < .05). There was no effect of trial, F(2, 22) = 3.688, p = .06,  $\eta_p^2 = .25$ . The language main effect was qualified by a statistically significant interaction between Language and Trial, F(2, 22) = 4.430, p = .04,  $\eta_p^2 = .29$ . Pairwise comparisons showed that deaf children produced more syntagmatic responses in ASL than English during the first two elicitations whereas the difference between languages was less pronounced for the third elicitation.

To summarize, there was no effect of language for deaf children's paradigmatic performance. In both languages finding responses became progressively more difficult although the decrease in responses was only significant between the first two elicitations. Syntagmatic performance by deaf children for L1 and L2 was different in that they generated more responses in ASL compared to English. These differences were significant for the first two elicitations but not for the third elicitation.

Comparing Semantic Organization in Deaf and Hearing Children.

Mean proportions of paradigmatic and syntagmatic responses as a function of group and trial are shown in Table 3. To address our second goal, we compared deaf bilinguals' semantic performance in ASL (L1) and then in English (L2) to hearing

monolinguals' semantic performance in English (L1). These analyses were carried out via 2 (deaf bilingual, hearing monolingual)  $\times$  3 (Trials 1, 2, and 3) mixed-model ANOVAs with paradigmatic/syntagmatic scores as the dependent variables.

### Insert Table 3 here

Deaf bilinguals' L1 (ASL) and hearing monolinguals' L1 (English). Comparisons between paradigmatic performance for ASL (deaf bilinguals) and English (hearing monolinguals) revealed no significant differences, F(1, 59) = .439, p = .51,  $\eta_p^2 = .01$ . There was an effect of trial F(2, 118) = 78.369, p < .001,  $\eta_p^2 = .57$  with responses decreasing between Trial 1(M = .32) and Trial 2(M = .21) and between Trial 2 and Trial 3(M = .17), p < .001. There was no Group x Trial interaction, F(2, 118) = .051, p = .93,  $\eta_p^2 = .00$ , indicating that patterns of paradigmatic responding were similar across groups and languages.

Similarly, there were no significant differences between syntagmatic performance for ASL (deaf bilinguals) and English (hearing monolinguals), F(1, 59) = 1.375, p = .246,  $\eta_p^2 = .02$ . As before, there was an effect of trial, F(2, 118) = 6.300, p = .003,  $\eta_p^2 = .10$ , as syntagmatic responses increased from Trial 1 (M = .60) to Trial 2 (M = .65), p < .05, followed by a significant decrease between Trial 2 and Trial 3 (M = .59), p < .001. There was no interaction between Group x Trial, F(2, 118) = .978, p = .35,  $\eta_p^2 = .02$ .

To summarize, there were no differences between ASL (deaf bilinguals) and English (hearing monolinguals) for either paradigmatic or syntagmatic performance. Both

groups produced significantly fewer paradigmatic responses at each consecutive elicitation trial. In comparison, the groups showed a significant increase in syntagmatic responses from the first to second elicitation trial and a significant decrease from the second to third elicitation trial.

Deaf bilinguals and hearing monolinguals semantic performance in English. Paradigmatic performance in English did not differ significantly between groups, F(1, 59) = .569, p = .45,  $\eta_p^2 = .01$ . There was an effect of trial F(2, 118) = 35.638, p < .001,  $\eta_p^2 = .38$  with responses decreasing between Trial I(M = .30) and Trial I(M = .21) and between Trial 1 and Trial I(M = .18), I(M = .18), I(M = .18), I(M = .21) and I(M = .39), I(M =

Syntagmatic performance in English revealed significant group differences, F(1, 59) = 28.507, p < .001,  $\eta_p^2 = .33$ , indicating that hearing children (M = .65) generated more syntagmatic responses than deaf children (M = .44), p < .001. The effect of trial was significant, F(2, 118) = 6.006, p = .011,  $\eta_p^2 = .09$ , as syntagmatic responses increased from Trial 1 (M = .51) to Trial 2 (M = .58), p < .001, followed by a minimal decrease between Trial 2 and Trial 3 (M = .55). There was no interaction between Group x Trial, F(2, 118) = 2.916, p = .08,  $\eta_p^2 = .05$ .

Lexical-Semantic Organization and Vocabulary Size.

Next, we conducted correlational analyses to examine possible links between participants' performance on the repeated word association task and productive vocabulary, measured through our picture-naming task. Because vocabulary and age

grow in tandem, we first checked if we needed to control for age. For bilingually developing deaf children, age (in months) was significantly correlated with performance on the picture-naming task for ASL (r = .59, p < .05) but not for English (r = .18, p = .58). With regard to semantic performance, we found no significant correlation between age and paradigmatic performance (r = .24, p = .46) but between age and syntagmatic performance (r = .57, p = .05) for ASL. For English, there was no significant correlation between age and either paradigmatic (r = -.10, p = .76) or syntagmatic performance (r = .40, p = .20)

For monolingual hearing children, there was a strong correlation between age and performance on the picture-naming task (r = .63, p < .001). In addition, we found strong correlations between age and paradigmatic performance (r = .32, p < .05) and between age and syntagmatic performance for English (complete set: r = .29, p < .05). Therefore, we controlled for age in our follow-up analyses.

Partial correlational analysis between deaf participants' semantic responses (paradigmatic and syntagmatic) and their performance on the picture-naming task for ASL revealed a strong correlation for paradigmatic (r = .56, p = .07) but not for syntagmatic responses (r = .00, p = .99). For English, we found significant correlations between deaf children's picture-naming performance and both paradigmatic responses (r = .86, p = .001) and syntagmatic responses (r = .84, p = .001) for English. For the hearing group, performance on the English picture-naming task was not significantly correlated with either their paradigmatic responses (r = .02, p = .91) nor with their syntagmatic responses (r = .22, p = .13). The correlations were run a second time, using bootstrapped confidence intervals to account for the small sample size. No differences were found.

Figures 1–2 are scattergrams illustrating the partial correlations between individual scores for picture-naming performance and paradigmatic/syntagmatic responses for English controlling for age in both deaf and hearing samples. The scattergrams and regression lines show the strong associations between vocabulary and semantic performance for the small sample of deaf children. As can be seen in figures 1 and 2, the scattergrams illustrate the lower performance and wider range of vocabulary scores in the deaf sample compared to the hearing sample, with low and high scores in the deaf group corresponding to low and high performance on the semantic measures but also the massive range in scores for the deaf group whereas the range for the hearing group is much more limited.

## Age Effects on Lexical-Semantic Organization.

Following on from the significant associations noted above the relation between age and performance was investigated further. Two parallel 2 (age) x 3 (first, second, and third trial) repeated measures ANOVAs were conducted, one with the proportion of paradigmatic responses, the other with the proportion of syntagmatic responses as the dependent variable. This was done for the hearing group only due to the small size of the deaf group (N = 12). Participants were divided into two groups according to their age: 6-8 years (N = 32, M = 7.8 SD = 0.7) and 9-11 years (N = 17, M = 9.9 SD = 0.6), based on findings from previous studies which showed that responses at around 5 years are indicative of a less developed semantic system compared to children's responses at the age of 9 years (Nelson, 1977). Paradigmatic performance differed significantly between age groups, F(1, 47) = 11.021, p = .002,  $\eta_p^2 = .19$ , with older children generating more

paradigmatic responses (M = .28) than younger children (M=.18). A main effect of trial, F(2, 94) = 50.781, p < .001,  $\eta_p^2 = .52$ , showed a significant decrease in participants' responses between Trial 1 (M = .31) and Trial 2 (M = .21) and between Trial 1 and Trial 3 (M = .17, p < .001 for comparisons between Trial 1 and Trial 2 and Trial 1 and Trial 3, p < .05 for comparison between Trial 2 and Trial 3). There was no Trial x Age interaction, F(2, 94) = .122, p = .85,  $\eta_p^2 = .00$ .

Syntagmatic performance showed no difference between age groups, F(1, 47) = .539, p = .467,  $\eta_p^2 = .01$ . There was a main effect of trial, F(2, 94) = 4.011, p = .041,  $\eta_p^2 = .08$ , as responses increased between Trial 1 (M = .63) and Trial 2 (M = .69), p = .003, followed by a decrease between Trial 2 and Trial 3 (M = .64), p = .04. In addition, there was a marginally significant interaction between Trial x Age, F(2,94) = 3.689, p = .05,  $\eta_p^2 = .07$ . Post-hoc tests indicated a significant decrease in syntagmatic responses between Trial 2 (M = .68) and Trial 3 (M = .60, p < .001) for younger children and a significant increase in responses between Trial 1 (M = .63) and Trial 2 (M = .69, p < .05) for older children. None of the group differences across elicitation trials were significant.

## **Discussion**

The acquisition of word meanings is a fundamental aspect of language development and one area of great interest is how children organize their growing vocabulary into an efficient system. This study investigated lexical-semantic organization in a group of bilingually developing deaf native signers between the ages of 6-10 years. Our goals were to compare semantic performance between deaf signers' L1 (ASL) and L2 (English), between deaf signers' L1 (ASL) and monolingual hearing children's L1 (English), and between the two groups' English performance. We start by discussing deaf

children's performance in ASL and English. Next, we examine the similarities and differences between the bilingual deaf and the monolingual hearing group for L1 semantic performance, followed by a comparison of these groups for English semantic performance. Finally, we discuss the theoretical and practical implications of the reported work and provide suggestions for future studies.

## Lexical-Semantic Organization in Deaf Sign Bilinguals' L1 and L2

Similarities in deaf children's L1 and L2 lexical-semantic organization. With reference to our first goal, we found comparable performances by bilingually developing deaf children in ASL and English on a repeated word association task, including: a) a larger proportion of syntagmatic links than paradigmatic links in each language, b) a comparable number of network links of paradigmatic responses, and c) a steady decrease in the production of paradigmatic responses across all trials versus a significant increase in production of syntagmatic responses from trial 1 to trial 2.

The comparable performance in deaf children's L1 and L2 is consistent with previous research by Sheng and colleagues (2006) carried out with hearing Mandarin-English speakers of a similar age range using the same task format. The similarity in performance for both languages suggests that deaf children use similar organizational principles to structure their mental lexicon in each language and that, together, syntagmatic and paradigmatic responses construct a pool of sign/word associations. We argue that this supports the idea that lexical-semantic development in both languages is driven by similar underlying language learning mechanisms rooted in the development of semantic networks and that the order of production of words in a semantic association

task provides a window into the underlying organization of the mental lexicon. From a spreading activation perspective (Collins & Loftus, 1975), these findings indicate that deaf children's semantic networks in ASL consist of more semantic links compared to that in their L2 English but show a similar activation spread across languages.

The comparison of paradigmatic/syntagmatic performance across multiple elicitation trials provides us with more nuanced information about how deaf bilinguals go about retrieving lexical items from their semantic networks. If bilingual deaf children have exposure to both ASL and English but are influenced by the same language learning mechanisms as monolingual hearing children we should see a similar semantic performance in both languages. This was exactly what we observed in the effect of trial, namely the same relative frequency in paradigmatic and syntagmatic responses across multiple elicitation trials as semantic activation becomes attenuated along its path of travel from the node of origin (Collins & Loftus, 1975; McClelland, 1995; Nevid, 2009). A closer look at Table 2 shows that the observed decrements in deaf children's paradigmatic associations in ASL and English co-occurred with an increase in errors. At the same time, syntagmatic associations stayed relatively stable over trials. As expected deaf bilinguals produced significantly more error responses ('I don't know') for English compared to ASL.

These findings suggest that paradigmatic and syntagmatic associations represent two kinds of valid semantic responses which require different sets of skills: While paradigmatic associations may be more related to categorization skills and general cognitive level, the ability to generate syntagmatic associations may be more dependent on exposure to collocations (e.g., *fast train, quick meal*) in a certain language. One

possible reason that deaf children produced significantly more syntagmatic than paradigmatic associations could be that there are potentially more such responses available as syntagmatic associations may entail a broad range of semantic relations (temporal, spatial, causal, collocational) compared to paradigmatic associations which are taxonomic.

The semantic performance demonstrated by deaf bilinguals in L1 and L2 is consistent with patterns demonstrated by multiple groups of individuals in previous studies including typically developing monolingual English and bilingual Mandarin-English and Spanish-English school-age children (Sheng, McGregor, & Marian, 2006; Sheng, Bedore, Peña, & Fiestas, 2013). Similar to their hearing peers, the current sample of bilingual deaf children demonstrated spreading activation of their semantic networks (Collins & Loftus, 1975) in both ASL and English. The observed high amount of error responses in English across elicitation trials may be attributed to language experience, in particular deaf children's limited language access as a result of their hearing loss. This is consistent with a recent claim by Hoff and colleagues (2012) that the difference between monolingual and bilingual children's skills in any language depends on how the level of exposure to that language.

Differences in deaf children's L1 and L2 lexical-semantic organization. We found that deaf children generated considerably more syntagmatic responses for ASL than for English during the first and second elicitation. At the same time deaf bilinguals produced more error responses for English during the first and second elicitation of meaning

associations. Paradigmatic performance remained the same across elicitation trials for both languages. These findings were in line with our expectations of deaf children's smaller vocabulary in English and was further confirmed by their lower picture-naming performance for English compared to ASL.

Lexical-Semantic Organization in Deaf Sign Bilinguals and Hearing Monolinguals

Similarities in deaf bilinguals/hearing monolinguals' L1 lexical-semantic organization.

With reference to our second goal, we compared bilingually developing deaf children's semantic performance in their L1 (ASL) to monolingual hearing children's English performance. Findings revealed striking similarities across the two groups, suggesting that L1 semantic development is remarkably similar despite modality and linguistic differences (e.g., verb agreement). This is in line with previous findings by Novogrodsky and colleagues on deaf children's acquisition of synonyms (2014) and antonyms (2014) in ASL as well as with research on other sign languages (Italian Sign Language: Tomasuolo et al., 2010; BSL: Mann & Marshall, 2012). The similarity in semantic performance suggests that deaf and hearing children are using similar age-appropriate organizational principles to structure their mental filing systems.

Another point of convergence was the effect of trial. Both the deaf bilinguals and the hearing monolinguals demonstrated the same patterns in their paradigmatic and syntagmatic responding across all elicitation trials. The decrease in paradigmatic responses across multiple elicitation trials suggests that children's knowledge of hierarchical relational terms was similarly shallow. In other words, children may not have stored many words that belong to the same category or words that are similar in meaning

to the targets so that generating paradigmatic associations became more demanding with each new elicitation. With regard to syntagmatic responses, both groups showed an increasing pattern between the first and the second elicitation trial. In addition, both groups generated more syntagmatic responses than paradigmatic responses across all elicitation trials. These findings demonstrate that the semantic system is organized according to both paradigmatic and syntagmatic relations. In addition, they support a point we made earlier regarding the availability of syntagmatic responses due to the broad range of semantic relations they entail compared to paradigmatic associations.

Similarities in deaf bilinguals/hearing monolinguals' English lexical-semantic organization. In comparing deaf bilinguals' L2 with hearing monolinguals' L1, we found similar response patterns across elicitation trials, including a steady decrease in the production of paradigmatic relations and an increase in syntagmatic responses between first and second trial, followed by a decrease between the second and third trial. These

Differences in deaf bilinguals/hearing monolinguals' English lexical-semantic organization. We found a group difference in syntagmatic performance with hearing monolinguals generating more associations than deaf bilinguals across all trials. One possible explanation for this lag in acquiring syntagmatic associations is deaf children's lack of exposure to English. As a result, their vocabulary is too small to support formation of semantic links in L2. This is evident in part in the considerable amount of errors deaf children made most of which were 'I don't know' responses and also in their lower performance compared to hearing monolinguals on our measure for vocabulary

response patterns were the same for deaf children's L1.

size (i.e., picture-naming task). This result is similar to studies with hearing L2 English bilinguals, which found robust group differences (e.g., Gollan, Montoya, Fennema-Notestine, & Morris, 2005; Roberts, Garcia, Desrochers, & Hernandez, 2002).

Our findings are in line with an argument from the literature on spoken language that language development in bilingually developing children is a function of the relative amount of exposure (Hoff, 2006; Hoff et al., 2012). This argument is of particular relevance in the context of deaf bilinguals most of whom may not receive balanced input in either L1 or L2, partly because their hearing parents do not sign but also due to limited access to spoken language as a result of their hearing loss. While all deaf children in our study were exposed to ASL from birth by their deaf parents, their access to (spoken) English had been possibly affected by their hearing loss. Although we did not directly measure amount of language exposure, the reported strong correlations between sign bilinguals' performance on the picture-naming task and their paradigmatic/syntagmatic responses for English suggest that children's ability to form these association is at least partially driven by vocabulary size. In comparison, these correlations were much weaker for deaf children's L1, ASL and for hearing children's L1, English, both languages that children have access to from birth. This suggests that the link between vocabulary size and the organization of the lexicon may be more complex than previously assumed.

## Effect of Age.

An additional finding was that hearing children were equally adept at producing syntagmatic responses regardless of age; age-related differences were only manifested in paradigmatic responses with older children. These patterns are in alignment with the

literature on lexical development which shows that school-age children gain semantic depth by acquiring semantic connections that are categorical, synonymous, or antonymous in nature (Nelson, 1977). While we did not conduct such analysis for our deaf sample due to small size we would expect to see the same patterns in a larger group of age-matched deaf native signers, given the similar developmental trajectories in signed and spoken language acquisition (Corinna & Singleton, 2009, Newport & Meier, 1985, and others).

What our data suggests is that, by age 6, sign bilingual deaf children have developed a comparable amount of links in their semantic network for ASL -their L1- to hearing children, with similar proportions of paradigmatic and syntagmatic connections. This is in line with results from spoken language (Doherty & Perner, 1998) as well as recent findings from research on ASL (Novogrodsky and colleagues, 2014), which indicate that children's knowledge of synonyms emerges at the age of 4 in both modalities. In comparison, both deaf children's vocabulary and the total number of semantic responses in English are smaller than same-aged monolingual hearing children (although both groups show similar response patterns across multiple elicitation trials). This finding is consistent with results from recent studies with hearing bilinguals (Bialystok & Feng, 2011; Marchman et al., 2010). From a theoretical perspective, our findings are important as they reveal aspects of language development that transcend modality and linguistic differences. These findings are particularly relevant in light of ongoing controversies surrounding the utility of early language exposure for deaf children, specifically the need for access to a signed language (e.g., Mellon et al., 2015). From a practical point of view, the repeated association task, which is part of a set of vocabulary tasks, can be used by teachers of deaf pupils to guide their educational planning by pinpointing areas of weakness, as well as strengths, in pupils' vocabulary knowledge.

The current study provides valuable preliminary data on bilingually developing deaf children's semantic knowledge in their L1 (ASL) and L2 (English), which needs to be replicated with a larger sample from different sites to allow/substantiate any conclusive statements. In our approach, we controlled for exposure to sign language by focusing on children with at least one deaf parent. This is critical in exploring deaf children's ASL and English skills on their own and also in allowing us to compare them to typically developing hearing peers with access to language from birth. However, since the majority of deaf children are born to hearing parents, it would be useful for future research to further explore the importance of early (dual) language input in non-native signers. Similarly, we encourage research that examines the effect of deafness on development of semantic knowledge. One way of doing this could be by comparing deaf signers and hearing signing controls and see how they differ on ASL and English association responses. A third area for future studies could explore similarities and differences between deaf and hearing L2 English learners by adding a control group of spoken bilinguals L2 English performing on the current study task.

#### **Conclusions**

Language development in bilingually developing children largely depends on the relative amount of exposure in each language. In this context, particular focus needs to be given to deaf sign bilinguals due to the unique language experiences of this group.

Taking these variables into account, we introduced a novel approach to investigating sign bilingual deaf children's semantic knowledge in L1 (ASL) and L2 (English) by specifically measuring the number and accessibility of paradigmatic and syntagmatic relations in ASL in relation to English. Additionally, we compared sign bilinguals' semantic performance in both languages to English semantic performance by monolingual hearing peers. The data we presented in this article shows that L1 semantic development is remarkably similar across groups despite modality and linguistic differences. This finding is important because it reveals aspects of language development that are robust and less susceptible to environmental influences.

### References:

- Akhtar, N., Jipson, J., & Callanan, M. A. (2001). Learning words through overhearing. Child Development, 72, 416–431.
- Anderson, D. & Reilly, J. (2002). The MacArthur communicative development inventory: normative data for American Sign Language. *Journal of Deaf Studies and Deaf Education*, 7(2), 83-106.
- Bialystok, E. & Feng, X. (2011). Language proficiency and its implications for monolingual and bilingual children. Language and literacy development in bilingual settings, 121-138.
- Bizer, S. & Karl, A. K. (2002b). Perlesko: Prüfverfahren zur Erfassung lexikalischsemantischer Kompetenz gehörloser Kinder im Grundschulalter. Manual.
  Hamburg: Fachbereich Erziehungswissenschaften, Universität Hamburg.
- Bloom, P. (2002). How children learn the meaning of words. MIT Press.
- Clark, E. V. (2009). First language acquisition. Cambridge University Press.
- Clark, E. V. (1993). *The lexicon in acquisition*, Cambridge University Press, Cambridge.
- Collins, A. M. & Loftus, E. F. (1975). A spreading-activation theory of semantic processing. *Psychological Review*, 82(6), 407-428.
- Corina, D. & Singleton, J. (2009). Developmental social cognitive neuroscience: Insights from deafness. *Child development*, 80(4), 952-967.
- Doherty, M. & J. Perner. 1998. Metalinguistic Awareness and Theory of Mind: Just Two Words for the Same Thing? Cognitive Development 13: 279–305.
- Elbers, L. & van Loon-Vervoorn, A. (1998). Acquiring the lexicon. In: S. Gillis & A.

- De Houwer (Eds.), *The acquisition of Dutch* (pp. 301-378). Amsterdam: John Benjamins; 1998.
- Gathercole, S. (2003). The development of memory. *Journal of Child Psychology and Psychiatry*, 39(1), 3-27.
- Goldin-Meadow, S. & Mayberry, R. I. (2001). How do profoundly deaf children learn to read? *Learning Disabilities Research & Practice*, *16*(4), 222-229.
- Gollan, T. H., Montoya, R. I., Fennema-Notestine, C., & Morris, S. K. (2005).
   Bilingualism affects picture naming but not picture classification. *Memory & Cognition*, 33(7), 1220-1234.
- Haug, T. (2011). Approaching Sign Language Test Construction: Adaptation of theGerman Sign Language Receptive Skills Test. *Journal of Deaf Studies and Deaf Education*, 16(3), 343-361.
- Hoff, E. (2006). How social contexts support and shape language development.

  Developmental Review, 26(1), 55-88.
- Hoff, E., Core, C., Place, S., Rumiche, R., Señor, M., & Parra, M. (2012). Dual language exposure and early bilingual development. *Journal of child language*, *39*(01), 1-27.
- Lieven, E. V. (1994). Cross-linguistic and cross-cultural aspects of language addressed to children. In C. Gallaway & B. Richards (Eds.), *Input and interaction in language acquisition* (pp. 56-73). New York, NY, US: Cambridge University Press
- Lippman, M. (1971). Correlates of contrast word associations: Developmental trends. *Journal of Verbal Learning and Verbal Behavior*, 10, 392-399.
- Mann, W. & Marshall, C. (2012). Investigating deaf children's vocabulary knowledge in

- British Sign Language. Language Learning, 62(4), 1024-1051.
- Mann, W., Roy, P., & Morgan, G. (2015). Adaptation of a vocabulary test from British Sign Language to American Sign Language. Language Testing. Doi: 0265532215575627.
- Marchman, V. A., Fernald, A., & Hurtado, N. (2010). How vocabulary size in two languages relates to efficiency in spoken word recognition by young Spanish–English bilinguals. *Journal of Child Language*, *37*(04), 817-840.
- Markman, E. M. (1991). Categorization and naming in children: Problems of induction.

  MIT Press.
- Marshall, C., Rowley, K., & Atkinson, J. (2014). Modality-dependent and-independent factors in the organisation of the signed language lexicon: Insights from semantic and phonological fluency tasks in BSL. *Journal of psycholinguistic research*, 43(5), 587-610.
- Marshall, C. R., Rowley, K., Mason, K., Herman, R., & Morgan, G. (2013). Lexical organization in deaf children who use British Sign Language: Evidence from a semantic fluency task. *Journal of Child Language*, 40(1), 193-220.
- Marschark, M. & Wauters, L. (2008). Language comprehension and learning by deaf students. In M. Marschark & P. Hauser (Eds.), *Deaf cognition: Foundations and outcomes*, (pp. 309-350). Oxford University Press.
- Mason, K., Rowley, K., Marshall, C. R., Atkinson, J. R., Herman, R., Woll, B., & Morgan, G. (2010). Identifying specific language impairment in deaf children acquiring British Sign Language: Implications for theory and practice. *British Journal of Developmental Psychology*, 28(1), 33-49.

- McClelland, J. L. (1995). A connectionist perspective on knowledge and development. In
  T. J. Simon & G. S. Halford (Eds.), *Developing cognitive competence: New approaches to process modeling* (pp. 157–204). Hillsdale, NJ: Erlbaum.
- McNamara, T. P. & Holbrook, J. B. (2003). Semantic memory and priming. *Handbook of Psychology* (pp. 445–474). Hoboken, NJ: Wiley.
- Meir, I. (2012). The evolution of verb classes and verb agreement in sign languages.

  Theoretical Linguistics, 38(1-2), 145-152.
- Mellon, N. K., Niparko, J. K., Rathmann, C., Mathur, G., Humphries, T., Napoli, D. J., Handley, T., Scambler, S., & Lantos, J. D. (2015). Should All Deaf Children Learn Sign Language? *Pediatrics*, *136*(1), 170-176.
- Miller, G. A. & Gildea, P. M. (1987). How children learn words. *Scientific American*, 257(3), 94-99.
- Mitchell, R. E. & Karchmer, M. A. (2004). Chasing the mythical ten percent: Parental hearing status of deaf and hard of hearing students in the United States. *Sign Language Studies*, 4(2), 138-163.
- Morgan, G. & Woll, B. (Eds.)(2002). *Directions in sign language acquisition* (Vol. 2). John Benjamins Publishing.
- Nelson, K. (1991). Varied domains of development: A tale of LAD, MAD, SAD and RARE and surprising events in our RELMS. In F. Kessel, M. Bornstein, & A. Sameroff (Eds.), *Contemporary constructions of the child: essays in honor of William Kesen* (pp. 123–142). Hillsdale, NJ: Lawrence Erlbaum Associates.
- Nelson, K. (1977). The syntagmatic-paradigmatic shift revisited: A review of research and theory. *Psychology Bulletin*, 84, p. 93-116.

- Nevid, J.S. (2009). *Psychology: Concepts and applications* (3rd ed). Boston, MA: Cengage Learning.
- Newport, E. L. & Meier, R. P. (1985). *The acquisition of American Sign Language*.

  Lawrence Erlbaum Associates, Inc.
- Novogrodsky, R., Caldwell-Harris, C., Fish, S., & Hoffmeister, R. J. (2014). The development of antonym knowledge in American Sign Language (ASL) and its relationship to reading comprehension in English. *Language Learning*, 64(4), 749-770.
- Novogrodsky, R., Fish, S., & Hoffmeister, R. (2014). The acquisition of synonyms in American Sign Language (ASL): Towards a further understanding of the components of ASL vocabulary knowledge. *Sign Language Studies*, *14*, 225-249.
- Peña, E., Reséndiz, M., & Gillam, R. (2007). The role of clinical judgments of modifiability in the diagnosis of language impairment. *Advances in Speech-Language Pathology*, 1 14, DOI:10.1080/14417040701413738.
- Roberts, P.M., Garcia, L.J., Desrochers, A.,&Hernandez, D. (2002). English performance of proficient bilingual adults on the Boston Naming Test. *Aphasiology*, 16, 635–645.
- Quinto-Pozos, D., Forber-Pratt, A. J., & Singleton, J. L. (2011). Do developmental communication disorders exist in the signed modality? Perspectives from professionals. *Language*, *speech*, *and hearing services in schools*, 42(4), 423-443.
- Schick, B. (2003). The development of American Sign Language and manually coded English systems. In M. Marschark & P.E. Spencer (Eds.), *Oxford handbook of deaf studies, language, and education* (pp. 219-231). Oxford University Press.

- Sheng, L., McGregor, K. K., & Marian, V. (2006). Lexical-semantic organization in bilingual children: Evidence from a repeated word association task. *Journal of Speech, Language and Hearing Research*, 49(3), 572-587.
- Sheng, L. & McGregor, K. K. (2010). Lexical-semantic organization in children with specific language impairment. *Journal of Speech, Language and Hearing Research*, 53(1), 146-159.
- Sheng, L., Bedore, L. M., Peña, E. D., & Fiestas, C. (2013). Semantic development in Spanish–English bilingual children: Effects of age and language experience. *Child development*, 84(3), 1034-1045.
- Sheng, L., Peña, E. D., Bedore, L. M., & Fiestas, C. E. (2012). Semantic deficits in Spanish-English bilingual children with language impairment. *Journal of Speech, Language and Hearing Research*, 55(1), 1-15.
- Tomasuolo, E., Fellini, L., Di Renzo, A., & Volterra, V. (2010). Assessing lexical production in deaf signing children with the Boston naming test. *Language, Interaction and Acquisition/Language, Interaction et Acquisition*, 1(1), 110-128.
- Vinson, D. P., Cormier, K., Denmark, T., Schembri, A., & Vigliocco, G. (2008). The British Sign Language (BSL) norms for age of acquisition, familiarity, and iconicity. *Behavior Research Methods*, 40(4), 1079-1087.
- Waxman, S.R. & Gelman, R. (1986). Preschoolers' use of superordinate relations in classification and language. *Cognitive Development*, 1(2), 139-156.
- Woll, B. (2013) Sign language and spoken language development in young children: measuring vocabulary by means of the CDI. In: *Sign language research, uses and practices* (pp. 15-30). Berlin and Nijmegen: de Gruyter & Ishara Press.

- Woolfe, T., Herman, R., Roy, P., & Woll, B. (2010). Early vocabulary development in deaf native signers: a British Sign Language adaptation of the communicative development inventories. *Journal of Child Psychology and Psychiatry*, *51*(3), 322-331.
- Zhao, L., Kipper, K., Schuler, W., Vogler, C., Badler, N., & Palmer, M. (2000). A machine translation system from English to American Sign Language. In *Envisioning Machine Translation in the Information Future* (pp. 54-67). Springer Berlin Heidelberg.

Table 1: Deaf participant information

ID	Age (Y: M)	Gender	Grade	ASL proficiency score (out of 26)	ASL Picture Naming (in %)	English Picture Naming (in %)
P001	7:9	$\overline{F}$	2	26	82	93
P002	7:5	M	1	25	71	80
P003	6:4	F	K	24	66	38
P004	8:7	F	2	17	77	75
P007	10:0	M	4	23	91	83
P008	8:0	M	1	26	83	18
P010	9:0	F	3	22	83	68
T005	7:5	M	1	24	79	55
T006	7:5	M	1	21	85	58
T007	7:3	F	1	26	89	70
T013	<i>7</i> :9	F	2	16*	86	68
T017	9:1	F	2	22	88	33
M	8.7	5M		23	82	61
SD	1.0	7F		3	7	22

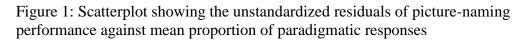
<sup>\*</sup> missing data

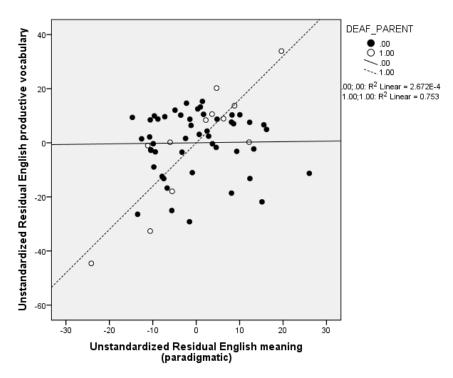
Table 2: Mean proportions (Standard Deviations) of Deaf Participants' Paradigmatic, Syntagmatic Responses and Errors as a Function of Language and Trial

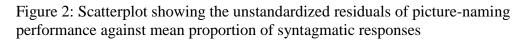
	ASL (40 items)	English (40 items)	t	p	
	M (SD)	M (SD)			
Paradigmatic T1	35.63 (13.23)	30.63 (18.22)	-1.069	.308	
Paradigmatic T2	24.38 (11.39)	21.67 (11.45)	718	.488	
Paradigmatic T3	18.96 (9.68)	20.21 (11.89)	.350	.733	
Syntagmatic T1	56.67 (11.79)	37.71 (11.75)	-3.508	.005	
Syntagmatic T2	63.13 (10.23)	46.88 (16.31)	-2.672	.022	
Syntagmatic T3	54.17 (15.79)	47.08 (17.28)	-1.200	.255	
Error T1	7.71 (5.69)	31.67 (25.50)	3.487	.005	
Error T2	12.50 (8.66)	31.46 (25.24)	2.605	.024	
Error T3	26.88 (21.30)	32.71 (26.32)	.753	.467	

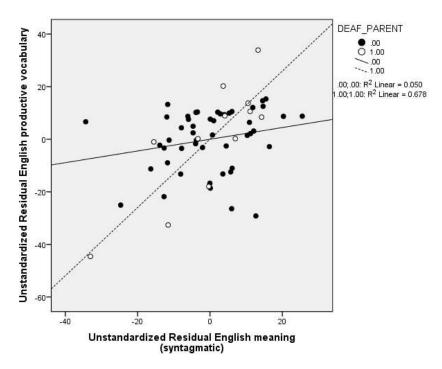
Table 3: Mean proportions (Standard Deviations) of Paradigmatic, Syntagmatic Resposes and Errors as a Function of Group and Trial

	Deaf (N=12)		Hearing (N=49)	t	p
	M	(SD)	M (SD)	-	
ASL-English (80 iter	ns)		<del> </del>		
Paradigmatic T1	32.81	(11.97)	31.35 (12.60)	363	.718
Paradigmatic T2	22.40	(10.23)	20.33 (8.77)	707	.482
Paradigmatic T3	18.13	(9.68)	15.92 (7.38)	872	.387
Syntagmatic T1	58.75	(10.81)	60.79 (10.31)	.609	.545
Syntagmatic T2	63.65	(11.06)	65.82 (10.36)	.642	.523
Syntagmatic T3	55.52	(16.78)	61.99 (12.18)	1.526	.132
Error T1	8.44	(5.69)	7.86 (6.79)	273	.786
Error T2	13.96	(10.95)	13.85 (11.38)	029	.977
Error T3	26.35	(21.15)	22.09 (15.72)	785	.436
English-English (40	items)				
Paradigmatic T1	30.63	(18.22)	29.13 (13.58)	318	.751
Paradigmatic T2	21.67	(11.45)	19.44 (10.55)	645	.521
Paradigmatic T3	20.21	(11.89)	16.17 (9.19)	-1.285	.204
Syntagmatic T1	37.71	(11.75)	63.62 (12.70)	6.423	<.00
Syntagmatic T2	46.88	(16.31)	68.32 (12.08)	5.131	<.00
Syntagmatic T3	47.08	(17.28)	63.21 (16.89)	2.953	.005
Error T1	31.67	(25.50)	7.24 (8.14)	-3.277	.007
Error T2	31.46	(25.24)	12.24 (12.87)	-2.557	.025
Error T3	32.71	(26.32)	20.61 (20.84)	-1.709	.093









Appendix I: Items

ICE CREAM REFUSE DRIP

BIKE TROPHY POOR

BED HORSE MATH

SCARF SAD DROP

SICK HAPPY PRINTER

CHOCOLATE SANDWICH HELICOPTER

COAT MOTHER RICH

AIRPLANE TEACHER SHOP

PERFUME HAPPY RAKE

STRONG BIRTHDAY DISGUSTED

AWAKE MOTHER FRIENDS

POLICE MAN MIRROR SIGN

ARGUE SISTER NUT

TREE BOOTS NEW YORK

PAPER CHERRY MEETING

SLEEPY PUSH TEXT

DREAM TAP NEW

LETTER HOSPITAL CHEMISTRY

CROCODILE LIGHTER BULLY

TEAR FOOTBALL WEBCAM

VIOLIN PULL CREDIT CARD

DRILL GIRL SCHOOL

	HUGE
,	TRASH
	ASK
	EMPTY
(	CORKSCREW
(	GOSSIP
	SATURDAY
	HOLIDAY
	SURPRISED
	PEOPLE
	WAIT
	CARPENTER
	WORK
	SHARE
	SMART

WINTER