

Digital Learning & Leadership Initiative














Presenter: Mandy Bellm

Presentation Link:

goo.gl/6BRQMd

Presenter & District Info:



- Waconia Public Schools ~ 15 mins west of Eden Prairie on Hwy 5
- ~4000 students: 3 elementaries, 1 middle school (6th-8th), 1 high school
- Presenter: Mandy Bellm, Media & Digital Learning Coordinator
- Licensure: M.Ed, K-8 Math/Spanish, LMS + Certificates in EdTech & Reading
- Awarded LSTA 2015 elementary library grant
- Awarded LSTA 2016 middle school library grant
- Selected to represent MAGE at Nat Geo Summer Institute in DC June 2017
- Mandy's Contact Email: ibellm@isd110.org



@mandybellm







Outcomes for today's presentation:

- Knowledge of available grants
- Understanding of the grant process beginning to end
- Knowledge of elementary and secondary grant case studies
- Ideas for Library Learning Commons uses and student groups
- Staff Collaboration and training resources for Learning Commons
- Community Partnership ideas to engage students and families

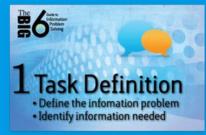












What does my school/library need?

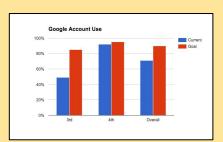
- Devices: laptops, Chromebooks, iPads, carts, projection
- Furniture: flexible / ergonomic seating, tables, makerspace
- Resources: software/apps, accessories, ebooks, time
- Training: EdTech, collaboration, assessment, creativity tools
- Students: clubs, leadership/resposibility, digital citizenship

Got a hunch? Not sure? Survey them with Google Forms! Collect anecdotal data, make observations, interview kids.

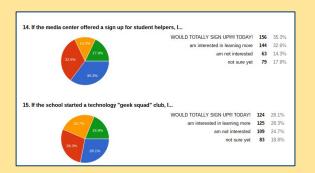




- Chromebooks & carts to teach library & tech skills, collaborative projects
- Update search stations from old, slow Dell 2007 models (15 per library)
- Staff training: e-reading options, Google Apps, Chromebooks in the classroom
- Curriculum: Digital Citizenship, research skills, e-reading, copyright issues
- Student leadership clubs: Library Squad, Tech Squad for 4th graders
- Parent training resources: Schoology & Google, public library devices available
- Elementary Survey click here

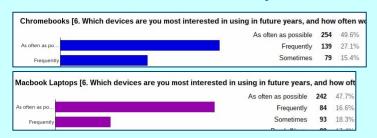






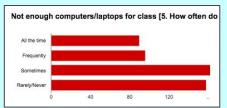
Middle School Library Needs

- Update library devices from static to mobile, need carts
- Flexible "Collaboration Station" needed for Media/Technology lessons
- Flexible furniture needed: new couches, love seats, cafe tables & chairs
- Staff training: Google Apps, Learning Commons/collaboration, creation tools
- Curriculum: Digital Citizenship, research skills, e-reading, copyright issues
- Student leadership clubs: Library Squad, Tech Squad
- Student creativity clubs: Minecraft Club, Coding Club
- Middle School Survey Results click here









Not enough comfy seating [5. How often do you experienc

All the time

Rarely/Neve





What grants are available?


- LSTA Grants Future of IMLS during Trump era: article from December
- ALA Grants click here
- Scholastic Library Grants click here
- Educational Technology Grants <u>click here</u>
- Library Grants <u>click here</u>
- National Geographic Educator & Student Grants click here



"Don't go it alone!" "Keep the students front and center"







Apply for your grant!

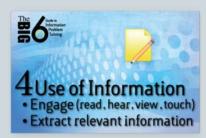


- 1. Who grant manager, staff, tech/media assistants, finance, admins involved
- 2. What select your grant, target grades/projects, give it a catchy name
- 3. When identify application, implementation and evaluation timelines
- 4. Where buildings, storage, meetings, presentations, mailing application
- 5. Why from "needs assessment" how will your audience(s) benefit?
- 6. How / much time, money, resources, staff needed; will district "match" any?

Tip: Be reasonable and practical. Don't ask for the moon

Waconia Example: Both grants were <\$50,000





Receiving and using grant funds

- 1. Congrats! You got your grant. Check for promotion directions. Do you need to wait before letting people know? Do you need to include grant logos?
- 2. Complete grant purchases as soon as you can. Tech Dept help is advisable!
- 3. Develop and implement curriculum, train staff <u>before</u> using with students.
- 4. Develop assessment tools, complete mid-year progress evaluations
- 5. Ongoing grant reporting, financial reports, changes to scope & budget
- 6. Ongoing share progress, take pics/videos, save work samples
- 7. Complete end of grant evaluations, assessments, reports, finances











Learning Commons 101

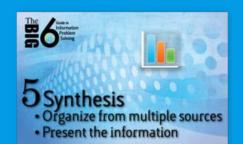




- Check out this awesome Edutopia article on Learning Commons!
- Flexible, multi-purpose space. Not just library checkouts anymore!
- Perfect for interdisciplinary projects with print and digital needs.
- Great alternative learning environment to re-engage students.
- Media & technology hub: support, training, use of devices.
- Makerspace area: students can create, tinker, collaborate
- Emerging dual role of librarian + instructional technologist
- Full-time technology and/or media assistants critical!
- After school homework hub, club space, book checkouts
- "Zoned" work areas instructional, collaborative, silent →
 (Green = talking, Yellow = quiet work, Red = silent/reading)







Create collaboration and training resources to support grant activities

21st Century Skills Framework

Collaboration Station user guide

Chromebook Creation Tools

Elementary Student Chromebook setup

Elementary Symbaloo

Garage Band / iMovie MacBook enrichment

MacBooks for Instruction

Media & Leadership club info sheet

Middle School Symbaloo

Minecraft in the Classroom

Screencasting Tools for staff & students

Waconia Web Tools parent handbook



























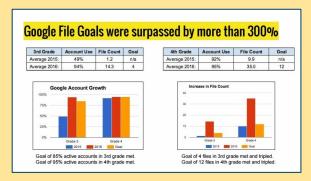


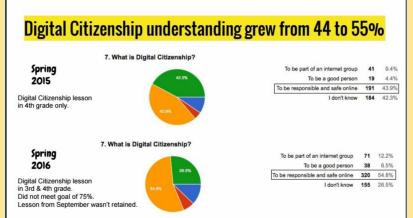
Reflect on grant progress & goals

- What was the impact on... students, staff, families, community, partners?
- Do certain grant goals need to carry over to the new year?
- Were there unexpected outcomes (good or bad)?
- Where do we go from here?

Waconia Elementary grant example







Questions? Concerns? Comments?

Thanks for attending! Connect with me any time!

Mandy's Contact Email: ibellm@isd110.org





@mandybellm









