

Mapping graphic design practice & pedagogy

CORAZZO, James and RAVEN, Darren

Available from Sheffield Hallam University Research Archive (SHURA) at:

http://shura.shu.ac.uk/14912/

This document is the author deposited version. You are advised to consult the publisher's version if you wish to cite from it.

Published version

CORAZZO, James and RAVEN, Darren (2016). Mapping graphic design practice & pedagogy. In: Exploring Territories: mapping the terrain of graphic design education Cardiff Metropolitian University 8—9 September 2016, Cardiff Metropolitan University, 8-9 September 2016. (Unpublished)

Repository use policy

Copyright © and Moral Rights for the papers on this site are retained by the individual authors and/or other copyright owners. Users may download and/or print one copy of any article(s) in SHURA to facilitate their private study or for non-commercial research. You may not engage in further distribution of the material or use it for any profit-making activities or any commercial gain.

workshop— Mapping Graphic Design Practice and Pedagogy

workshop outline—
15 mins context chatter
45 mins activity
30 mins discussion

graphic design is ... heterogeneous heteronomous polymodal

graphic design is ...

heterogeneous

made up of parts that are different

heteronomous

specialized along different lines of growth or under different controlling forces

polymodal

belongs to multiple groups or multiple categories

graphic design is ...



heterogeneous

made up of parts that are different

heteronomous

specialized along different lines of growth or under different controlling forces

polymodal

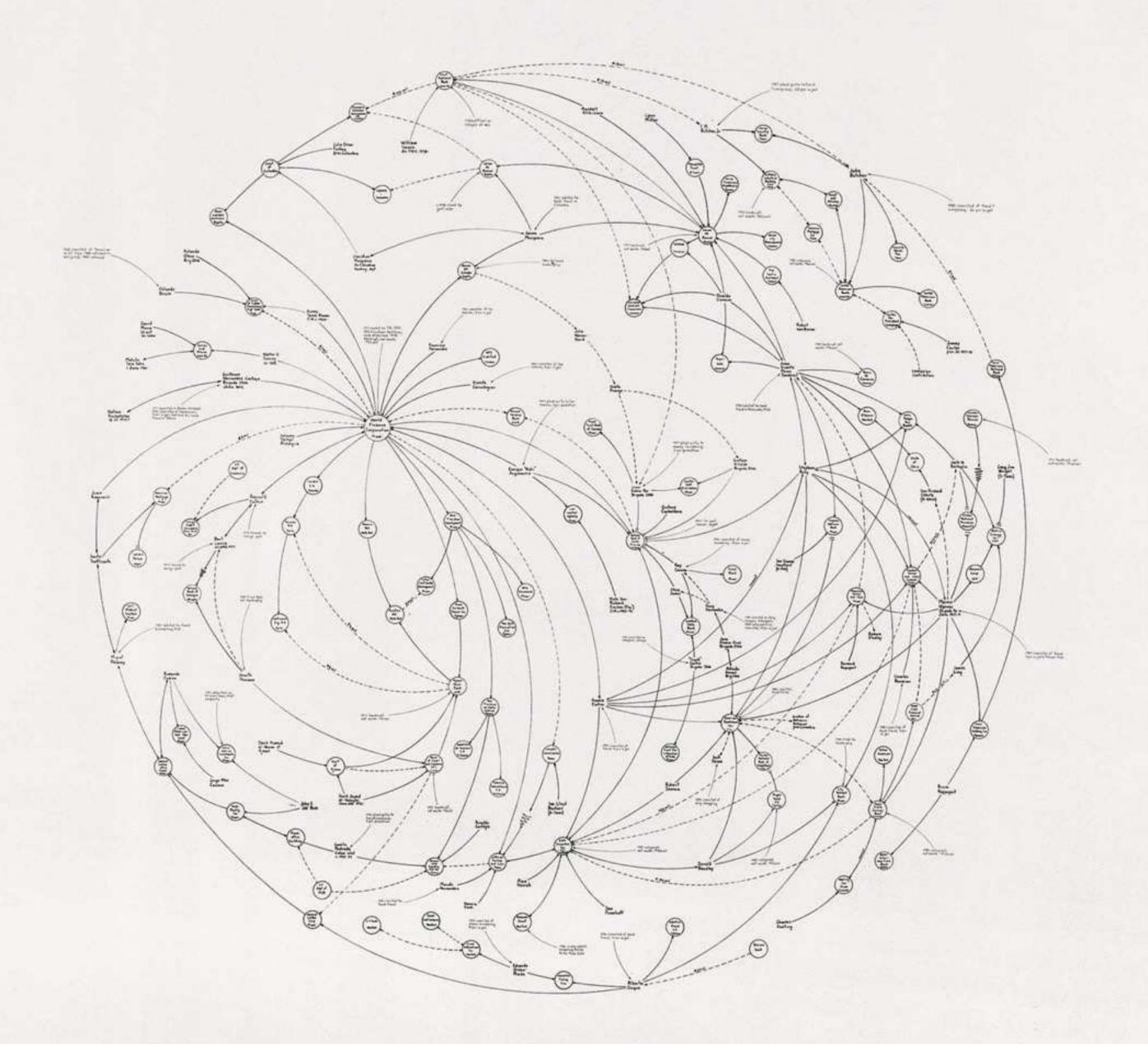
belongs to multiple groups or multiple categories I have no idea what graphic design as a descriptor means anymore [t]he area it once inhabited has now become so blurred with other disciplines that a whole new world has opened up

Ellery (2006)

messiness and multiplicity

mapping as a productive tool to make sense of the messiness and multiplicity

Mark Lombardi World finance an Corporation and Associates ca 1970-84 (1999)



reinité France Corporation and assembles: «1990-be Pares: Agran - Bagelle Commes [19] manuf

pic lite I don't fall by all by whose

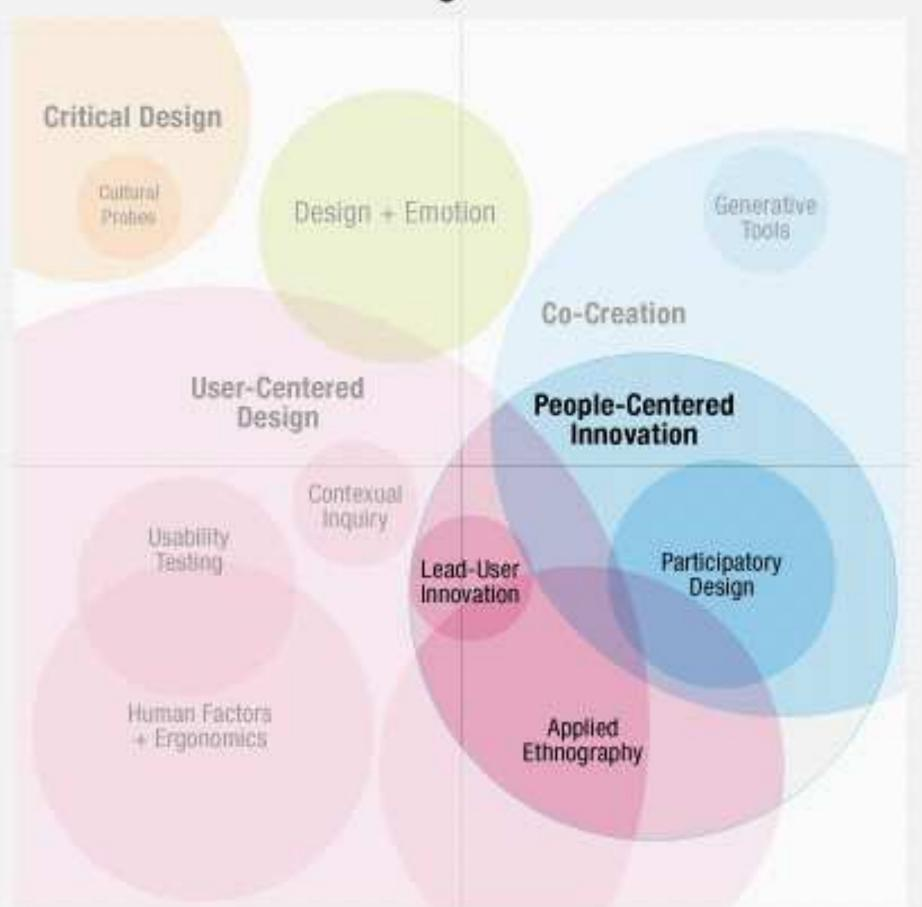
Making a map is a way to hold a domain still for long enough to be able to see the relationships between the various approaches, methods, and tools.

Maps are good for visualizing relationships.

Sanders (2007)

Liz Sanders (2007)
An Evolving map of design
practice and design research

Design-Led



Expert Mindset "users" seen as subjects

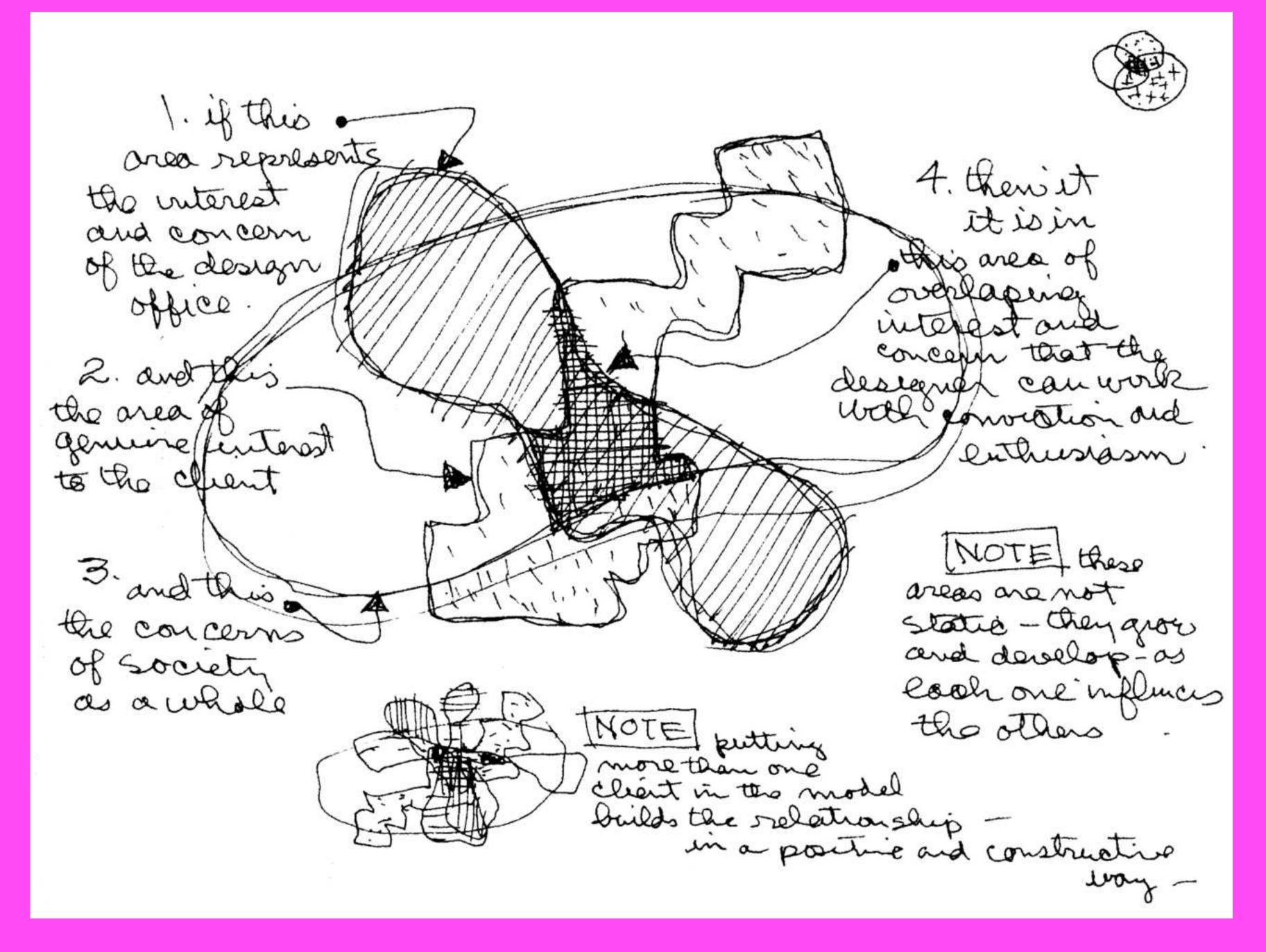
(reactive informers)

Participatory Mindset


"users" seen as partners (active co-creators)


Research-Led

Charles and Ray Eames



Four Fields of Design— Tharp and Tharp (2009)










Four Fields of Design-

Commercial Design
Responsible Design
Experimental Design
Discursive Design









Commercial Design—

'This is design work oriented toward, and driven by, the market'



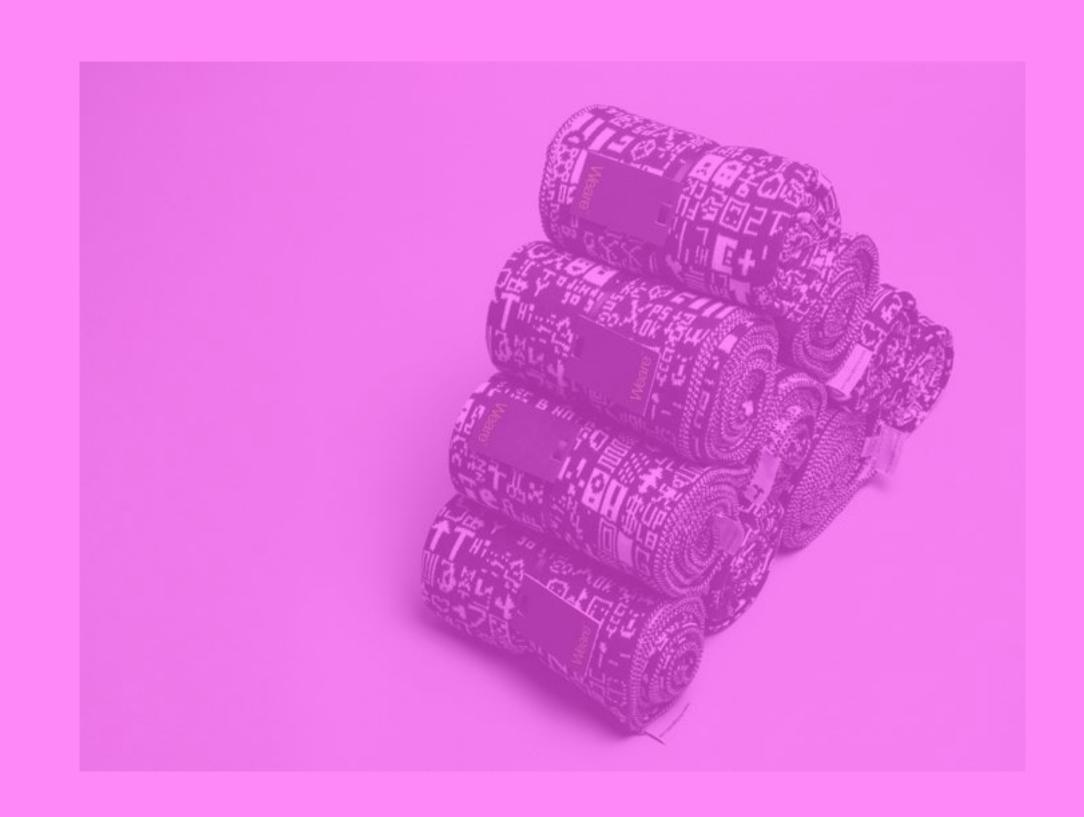
Responsible Design—

'primary intent is not a maximisation of profit, but instead to serve the underserved.'




Experimental Design-

'defined perhaps more by its process
than its outcome..... motivated by
a curiosity—an inquiry into, for
example: a technology, a manufacturing
technique, a material, a concept,
or an aesthetic issue.'

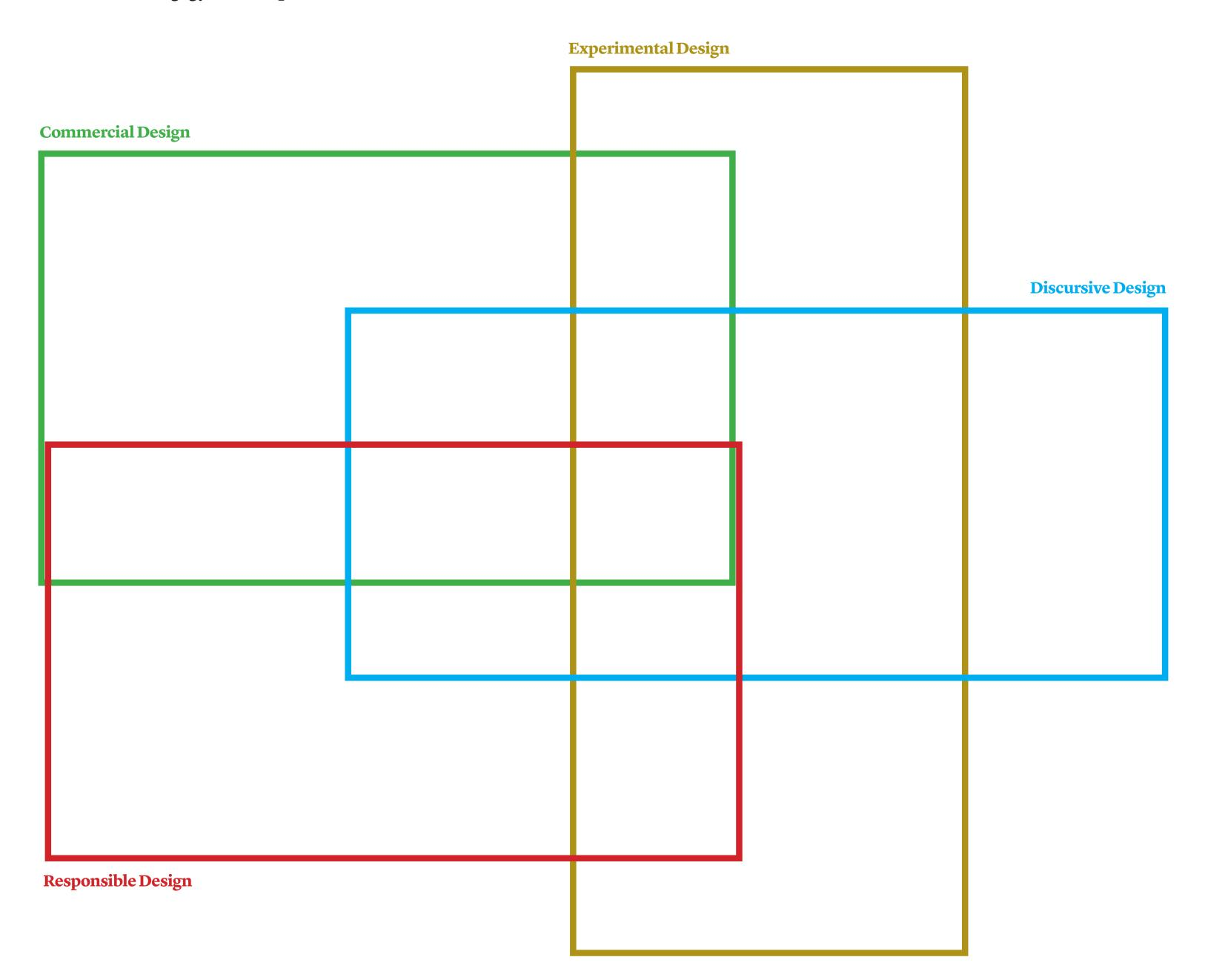


Discursive Design

'These are tools for thinking; they raise awareness and perhaps understanding of substantive and often debatable issues of psychological, sociological, and ideological consequence.'



Christine Meindertsma / Pig 05049



Activity—
As a group choose 1 project, consider the designers/project intentions and map it.

Activity—

Reflect on your own individual design education. Can you map what the intent of that course was?

Share, discuss and map each of your courses

Activity— Mapping Course Finders

References— Mapping Course Finders