F1000Research

CrossMark

SOFTWARE TOOL ARTICLE Infrastructure for genomic interactions: Bioconductor classes for Hi-C, ChIA-PET and related experiments [version 1; referees: 2 approved]

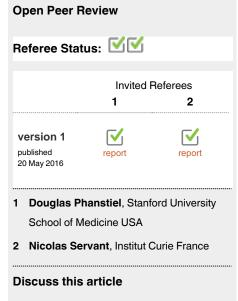
Aaron T. L. Lun¹, Malcolm Perry², Elizabeth Ing-Simmons²

¹Cancer Research UK Cambridge Institute, University of Cambridge, Cambridge, UK ²MRC Clinical Sciences Centre, Faculty of Medicine, Imperial College London, London, UK

V1 First published: 20 May 2016, 5:950 (doi: 10.12688/f1000research.8759.1) Latest published: 20 May 2016, 5:950 (doi: 10.12688/f1000research.8759.1)

Abstract

The study of genomic interactions has been greatly facilitated by techniques such as chromatin conformation capture with high-throughput sequencing (Hi-C). These genome-wide experiments generate large amounts of data that require careful analysis to obtain useful biological conclusions. However, development of the appropriate software tools is hindered by the lack of basic infrastructure to represent and manipulate genomic interaction data. Here, we present the *InteractionSet* package that provides classes to represent genomic interactions and store their associated experimental data, along with the methods required for low-level manipulation and processing of those classes. The *InteractionSet* package exploits existing infrastructure in the open-source Bioconductor project, while in turn being used by Bioconductor packages designed for higher-level analyses. For new packages, use of the functionality in *InteractionSet* will simplify development, allow access to more features and improve interoperability between packages.



Comments (0)



This article is included in the RPackage channel.



This article is included in the Bioconductor channel.

Corresponding author: Aaron T. L. Lun (aaron.lun@cruk.cam.ac.uk)

How to cite this article: Lun ATL, Perry M and Ing-Simmons E. Infrastructure for genomic interactions: Bioconductor classes for Hi-C, ChIA-PET and related experiments [version 1; referees: 2 approved] *F1000Research* 2016, **5**:950 (doi: 10.12688/f1000research.8759.1)

Copyright: © 2016 Lun ATL *et al.* This is an open access article distributed under the terms of the Creative Commons Attribution Licence, which permits unrestricted use, distribution, and reproduction in any medium, provided the original work is properly cited.

Grant information: ATLL was supported by core funding from Cancer Research UK (award no. A17197). MP and EI-S were supported by a Medical Research Council PhD studentships.

The funders had no role in study design, data collection and analysis, decision to publish, or preparation of the manuscript.

Competing interests: No competing interests were declared.

First published: 20 May 2016, 5:950 (doi: 10.12688/f1000research.8759.1)

Introduction

Techniques such as chromatin conformation capture with highthroughput sequencing (Hi-C)¹ and chromatin interaction analysis with paired-end tags (ChIA-PET)² are increasingly being used to study the three-dimensional structure and organisation of the genome. Briefly, genomic DNA is fragmented and subjected to a ligation step during which DNA from interacting loci are ligated together. High-throughput paired-end sequencing of the ligation products will identify pairs of interacting genomic regions. The strength of each interaction can also be quantified from the number of read pairs connecting the two interacting regions. This information can be used to derive biological insights into the role of long-range interactions in transcriptional regulation as well as the general organization of the genome inside the nucleus.

The analysis of Hi-C and ChIA-PET data is not a trivial task, and many software packages have been developed to facilitate this process. Several of these packages like diffHic3 and GenomicInteractions⁴ are part of the open-source Bioconductor project, which aims to provide accessible tools for analyzing high-throughput genomic data with the R programming language. One of the strengths of the Bioconductor project is the quality and quantity of shared infrastructure available to developers⁵. Pre-defined S4 classes such as GenomicRanges and SummarizedExperiment can be used to represent various types of genomic data and information, easing the maintenance burden for developers while also improving interoperability between packages for users. However, this kind of common infrastructure does not yet exist for the genomic interaction field. Instead, each package contains its own custom classes, which increases code redundancy and development load while reducing interoperability.

Here, we describe the *InteractionSet* package that provides base S4 classes for representing and manipulating genomic interaction data. It contains the GInteractions class, to represent pairwise interactions; the InteractionSet class, to store the associated experimental data; and the ContactMatrix class, to represent interactions in a matrix format. This facilitates code reuse across Bioconductor packages involved in analyzing data from Hi-C, ChIA-PET and similar experiments.

Overview of available classes

The GInteractions class

Each object of the GInteractions class is designed to represent interactions between pairs of "anchor" regions in the genome (Figure 1A). It does so by storing pairs of anchor indices that point towards a reference set of genomic coordinates (specified as a GenomicRanges object). Each anchor index refers to a specific reference region, such that a pair of such indices represents a pairwise interaction between the corresponding regions. This design reduces memory usage as the reference coordinates need only be stored once, even if each region is involved in multiple interactions. Computational work is also reduced as calculations can be quickly applied across the small set of reference regions, and the results can be retrieved for each interaction based on the anchor indices. In addition, the GInteractions class inherits from the Vector class in Bioconductor's *SAVectors* package. This allows storage of metadata for each interaction (e.g., intensities, *p*-values) and for the entire object (e.g., experiment description).

The InteractionSet class

The InteractionSet class is designed to store experimental data for each feature (Figure 1B). It inherits from the SummarizedExperiment base class, where each object of the class stores any number of matrices of the same dimensions. Each row of each matrix corresponds to a pairwise genomic interaction (represented by a GInteractions object that is also stored within each InteractionSet object), while each column corresponds to an experimental sample. Each entry of the matrix then represents the observation for the corresponding interaction in the corresponding sample. Different matrices can be used to store different types of data, e.g., read counts, normalized intensities. The InteractionSet class also inherits a number of fields to store metadata for each interaction, for each sample, and for the entire object.

The ContactMatrix class

The ContactMatrix class is designed to represent pairwise interactions in a matrix format (Figure 1C). Each row and column of the matrix represents a genomic region, such that each cell of the matrix represents an interaction between the corresponding row/column regions. Experimental data for that interaction can be stored in the associated cell. This provides a direct representation of the "interaction space", i.e., the two-dimensional space in which (x, y) represents an interaction between x and y. Like the GInteractions class, the genomic coordinates are not stored directly – rather, the rows/columns have indices that point towards a reference set of coordinates, which reduces memory usage and computational work. The matrix representation itself uses classes in the *Matrix* package to provide support for both dense and sparse matrices. The latter may be more memory-efficient, particularly for sparse areas of the interaction space. The ContactMatrix class is compatible with existing matrix-based classes such as those in the *HiTC* package⁶.

Overview of available methods

The *InteractionSet* package provides a variety of methods for manipulating objects of each class. In addition to slot accessors and modifiers, methods are available to convert objects to different classes in the same package (e.g., GInteractions to ContactMatrix) or to base Bioconductor classes (e.g., GInteractions to GRangesList). The distance between anchor regions on the linear genome can be computed for each pairwise interaction, to use in fitting a distance-dependent trend¹ for diagnostics or normalization. The minimum bounding box in the interaction space can also be defined for a group of interactions (Figure 2A) to summarize the location of that group.

The *InteractionSet* package supports one- or two-dimensional overlaps for its objects (Figure 2B). A one-dimensional overlap is considered to be present between an interaction and a genomic interval if either anchor region of the interaction overlaps the interval. This can be used to identify interactions overlapping pre-defined regions of interest. A two-dimensional overlap is considered to be present

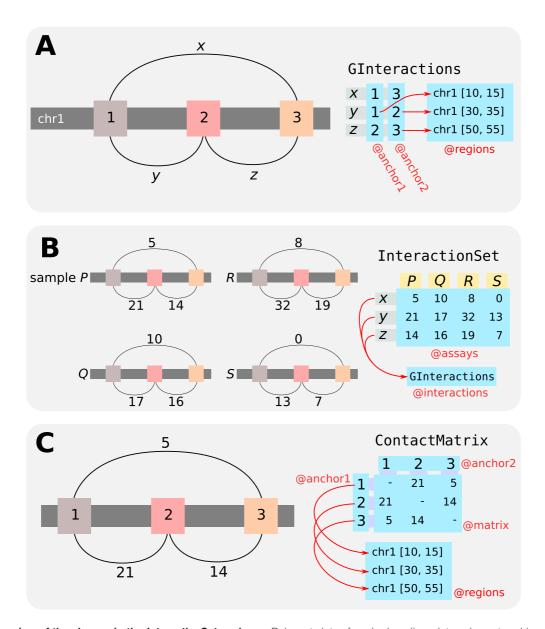


Figure 1. Overview of the classes in the InteractionSet package. Relevant slots of each class (i.e., data values stored in each object of the class) are labelled with a preceding "@". (A) The GInteractions class represents pairwise interactions between genomic regions by storing pairs of anchor indices that refer to coordinates in a GenomicRanges object. (B) The InteractionSet class stores experimental data in an "assays" matrix where each row is an interaction and each column is a sample. Here, counts represent the number of read pairs mapped between each pair of interacting regions in each sample. (C) The ContactMatrix class represents the interaction space as a matrix, where each cell represents an interaction between the corresponding row/column regions.

between an interaction and two genomic intervals if one anchor region overlaps one interval and the other anchor region overlaps the other interval. This can be used to identify interactions linking two specific regions of interest, e.g., a gene and its enhancer. The same framework can be used to define two-dimensional overlaps between two interactions, based on whether the corresponding anchor regions overlap – this can be used to relate similar interactions in different GInteractions objects or across different experiments. More generally, interactions can be identified that link any two regions in a set of regions of interest. For example, given a set of genes, interactions between two genes can be identified; or given a set of genes and another set of enhancers, interactions linking any gene to any enhancer can be found.

Hi-C data in an InteractionSet object can also be converted into a 4C-like format (Figure 2C). Firstly, a bait region is defined as

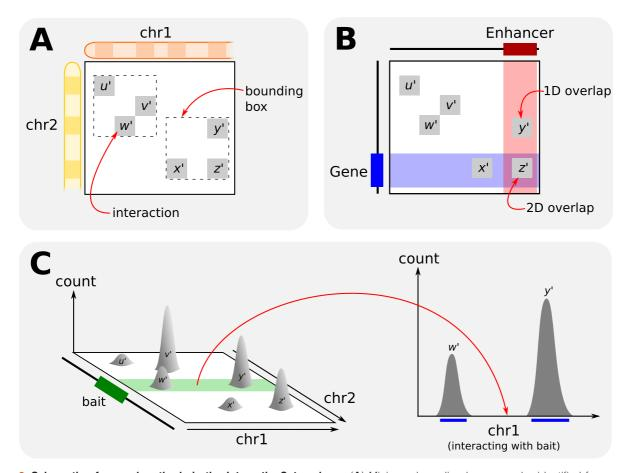


Figure 2. Schematic of several methods in the *InteractionSet* **package.** (**A**) Minimum bounding boxes can be identified for groups of interactions using the boundingBox method. Here, *u'*, *v'* and *w'* belong in one group while *x'*, *y'* and *z'* belong in another. (**B**) One- or two-dimensional overlaps can be identified between interactions and one or two genomic intervals, respectively, using the findOverlaps method. Here, *x'* and *y'* have one-dimensional overlaps with the gene and enhancer, respectively, while *z'* has a two-dimensional overlap with the gene and the enhancer. (**C**) An InteractionSet object contains data – in this case, read pair count data – for interactions in the two-dimensional interaction space. Given a bait region, a "cross-section" of the space can be extracted and converted into a RangedSummarizedExperiment object using the linearize method. This object holds count data for intervals on the linear genome (blue lines) where the count for each interval describes the strength of the interaction between that interval and the bait. This format effectively mimics that of 4C data.

some region of interest, e.g., a target gene or enhancer. All interactions in the InteractionSet object that have one-dimensional overlaps with the bait are identified. For each overlapping interaction, the anchor region that does *not* overlap with the bait is extracted and – along with the data associated with that interaction – used to construct a RangedSummarizedExperiment object. This process yields data for intervals on the linear genome, which is similar to the output of 4C experiments⁷ that measure the intensity of interactions between the bait and all other regions. The "linearized" format may be preferable when a specific region can be defined as the bait, as intervals on the linear genome are easier to interpret than interactions in two-dimensional space.

Implementation and operation details

All classes and methods in the *InteractionSet* package are implemented using the S4 object-orientated framework in R.

Classes are exported to allow package developers to derive custom classes for their specific needs. Pre-existing Bioconductor classes and generics are used to provide a consistent interface for users. After loading the InteractionSet package into an R session, instances of each class can be constructed from existing data structures, either directly (e.g., GInteractions objects from GRanges via the GInteractions constructor, or from Pairs via the makeGInteractionsfromGRanges function; ContactMatrix objects from GRanges and Matrix via the ContactMatrix constructor) or in a hierarchical manner (e.g., InteractionSet objects from matrices and a GInteractions object via the InteractionSet constructor). The methods described above can then be applied to each instance of the class. While the InteractionSet package does not have functions to load data from file, it can be combined with the import function in the *rtracklayer* package⁸ to construct class instances after importing

data from a range of formats including BED and BEDPE. A similar strategy can be used to export data to file.

Conclusions

The availability of common infrastructure is highly beneficial to software development by reducing redundancy and improving reliability, as more developers can check the same code; improving interoperability, as different packages use the same classes; and increasing the accessibility of useful features, which exist in a single package rather than being sequestered away in a variety of different packages. Here, we present the InteractionSet package that implements a number of classes and methods for representing, storing and manipulating genomic interaction data from Hi-C, ChIA-PET and related experiments. The package is fully integrated into the Bioconductor ecosystem, depending on a number of base packages to implement its classes (e.g., S4Vectors, Genomic Ranges, SummarizedExperiment) while in turn being depended on by packages for higher-level analyses (e.g., diffHic, Genomic Interactions). Indeed, for any new packages, use of the features in InteractionSet will simplify development and improve interoperability with existing packages in the Bioconductor project. The InteractionSet package itself can be obtained for R version 3.3.0 at http://bioconductor.org/packages/InteractionSet.

Software availability

Software and latest source code available from: http://bioconductor. org/packages/InteractionSet Archived source code as at time of publication: http://dx.doi. org/10.5281/zenodo.512049

License: GNU General Public License version 3.0

Author contributions

ATLL proposed and developed the *InteractionSet* package, with significant contributions from MP and EI-S. All authors wrote and approved the manuscript.

Competing interests

No competing interests were declared.

Grant information

ATLL was supported by core funding from Cancer Research UK (award no. A17197). MP and EI-S were supported by a Medical Research Council PhD studentships.

The funders had no role in study design, data collection and analysis, decision to publish, or preparation of the manuscript.

Acknowledgements

We thank Annika Gable, Aleksandra Pekowska, Bernd Klaus, Michael Lawrence and Hervé Pagès for coding and feature suggestions. We also thank John Marioni and Boris Lenhard for comments on the manuscript.

References

- 1. Lieberman-Aiden E, van Berkum NL, Williams L, *et al.*: Comprehensive mapping of long-range interactions reveals folding principles of the human genome. *Science*. 2009; 326(5950): 289–293. PubMed Abstract | Publisher Full Text | Free Full Text
- Fullwood MJ, Liu MH, Pan YF, et al.: An oestrogen-receptor-alpha-bound human chromatin interactome. Nature. 2009; 462(7269): 58–64.
 PubMed Abstract | Publisher Full Text | Free Full Text
- Lun AT, Smyth GK: diffHic: a Bioconductor package to detect differential genomic interactions in Hi-C data. BMC Bioinformatics. 2015; 16(1): 258. PubMed Abstract | Publisher Full Text | Free Full Text
- Harmston N, Ing-Simmons E, Perry M, et al.: GenomicInteractions: An R/Bioconductor package for manipulating and investigating chromatin interaction data. BMC Genomics. 2015; 16(1): 963.
 PubMed Abstract | Publisher Full Text | Free Full Text
- 5. Huber W, Carey VJ, Gentleman R, et al.: Orchestrating high-throughput genomic

analysis with Bioconductor. Nat Methods. 2015; 12(2): 115–121. PubMed Abstract | Publisher Full Text | Free Full Text

- Servant N, Lajoie BR, Nora EP, et al.: HITC: exploration of high-throughput 'C' experiments. Bioinformatics. 2012; 28(21): 2843–2844.
 PubMed Abstract | Publisher Full Text | Free Full Text
- Simonis M, Klous P, Splinter E, et al.: Nuclear organization of active and inactive chromatin domains uncovered by chromosome conformation capture-on-chip (4C). Nat Genet. 2006; 38(11): 1348–1354.
 PubMed Abstract | Publisher Full Text
- Lawrence M, Gentleman R, Carey V: rtracklayer: an R package for interfacing with genome browsers. *Bioinformatics*. 2009; 25(14): 1841–1842.
 PubMed Abstract | Publisher Full Text | Free Full Text
- Lun A, Perry M, Ing-Simmons E, et al.: Base Classes for Storing Genomic Interaction Data. Zenodo. 2016. Publisher Full Text

Open Peer Review

Current Referee Status:

 \checkmark

Version 1

Referee Report 01 June 2016

doi:10.5256/f1000research.9426.r14093

Nicolas Servant Institut Curie, Paris, France

The authors present the InteractionSet package, that eases the manipulation of chromosome conformation data within the BioConductor/R framework. The InteractionSet package was designed to store direct interactions between two genomic loci. It also proposed a ContactMatrix class allowing to store the interaction counts as a Matrix format. One important point is its ability to be generic allowing the manipulation of any type of interaction data, such as ChIA-PET, Hi-C or 4C data. This work provides an interesting base for package development in this field and should therefore be of great use to the community.

In practice, the manuscript highlights the quality of the implementation and the optimization of this package. Dealing with Hi-C data can be challenging as the amount of data can be very large. Through this manuscript (Figure 1), it is clear that the authors propose an efficient strategy to manipulate such data.

In addition, the package is well documented with a quick start guide (vignette) and the description of each function. The new classes are based on existing S4 classes and methods and should therefore be easy to use for users familiar with the intervals manipulation in R. The package is already used as a dependency of other packages such as GenomicInteractions and diffHiC. Finally, it is compatible with other existing BioConductor packages such as the HiTC package.

Regarding the manuscript itself, it clearly describes what the InteractionSet does. It is well written and easy to read.

I only have a few minor comments that I hope will help the authors to improve the manuscript and/or the package.

- Storing direct interaction counts looks very interesting in practice. I'm just wondering how efficient is the GInteractions class in term of scalability and memory usage? As an example, Rao *et al* recently generated Hi-C contact maps at a resolution of 5kb. This very high resolution dataset implies billion of Hi-C contacts. It would be interesting the know up to which resolution (or data throughput) the InteractionSet package is efficient, and/or which amount of RAM is require to deal with very large dataset.
- 2. The authors mentioned that the ContactMatrix class is compatible with matrix-based classes from the HiTC package. I therefore tried to convert a ContactMatrix object into a HTCexp object from HiTC (using the as() function) but It doesn't work. A note/example about that might be useful in the

manual.

3. The package requires a recent version of R (>=3.3.0). It might be good to mention it somewhere.

I have read this submission. I believe that I have an appropriate level of expertise to confirm that it is of an acceptable scientific standard.

Competing Interests: No competing interests were disclosed.

Referee Report 25 May 2016

doi:10.5256/f1000research.9426.r13924



Douglas Phanstiel

Department of Genetics, Stanford University School of Medicine, Stanford, CA, USA

The authors describe an R package that allows users to store, organize, manipulate, and intersect pairwise chromosomal interactions. The package is written for use with HiC and ChIA-PET style data sets but could be used for a variety of pairwise interactions. While there exist a plethora of tools for the storage, manipulation, and analysis of single genomic elements, equivalent tools adapted for pairwise genomic interactions are limited and still greatly needed.

The paper is well written, simple, and accurately describes the package itself. I have downloaded and tested the package and both download and usage went smoothly. It behaves similarly to some of the packages that it builds off of such as GenomicRanges. And those familiar with GenomicRanges will be at home when using InteractionSet. In addition to simply storing and organizing pairwise data, InteractionSet includes a lot of handy features that will be of great use to the community. These include simple functions that organize pairwise genomic interactions such as swapAnchors that assures that the first of the two paired regions is always on the lower numbered chromosome or upstream (with regard to Watson strand) and more complex functions such as findOverlaps that allows users to overlap sets of pairwise interactions in a variety of ways.

This package is very useful and powerful and provides a valuable resource to software developers and advanced users. The GenomicRanges-style organization of the data, that InteractionSet adopts, is often too complicated for casual R users to learn. In many cases simply reading files from BED, BEDPE, or sam format into data frames is easier and faster for simple tasks. However, developers will prefer this more standardized format for improved stability of their packages. And advanced users may prefer the standardized yet flexible approach to data organization and the powerful built in tools.

Importantly, the package is accompanied by a detailed and clear online tutorial which clearly demonstrates how to use the classes and functions. In summary, this paper is succinct and clearly written and accurately describes an R package that will be of great use to the scientific community.

I have read this submission. I believe that I have an appropriate level of expertise to confirm that it is of an acceptable scientific standard.

Competing Interests: No competing interests were disclosed.