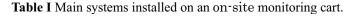
§17. Conceptual Design of On-Site Monitoring Cart Available for Fusion Facility

Kawano, T., Nishimura, K.

Fusion plasma experimental devices are sometimes opened and workers enter the device to carry out maintenance, improvements, and alterations. Before they enter, it should be confirmed that the radiation dose and radioisotope contamination do not exceed the legally prescribed limits. To ensure safe working conditions, immediate and precise on-the-spot measurements are desired. An on-site radiation monitoring cart has been conceptually developed to perform such measurements¹⁾. The cart is movable, allowing it to be brought into a plasma device laboratory when the device not operating and to be removed from the laboratory before the device starts operating. This avoids adverse effects caused by the intense radiation and electromagnetic fields generated during device operation.

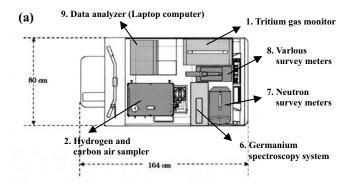
The present study determined the radiation systems required for radiation monitoring in a plasma device laboratory and whether these systems could be installed on an appropriately sized on-site radiation monitoring cart. Table I is a summary of the main systems to be installed on the cart, which were selected from commercially available equipments.

Figure 1 shows a picture of the cart with all these systems installed. These results demonstrate that all the necessary radiation systems can be installed onto a monitoring cart having dimensions of 164 cm (W) \times 150 cm (H) \times 80 cm (D). However, the large mass (728 kg) of the cart is a serious problem. Thus, to realize a practical on-site monitoring cart it is important to find ways to reduce the mass of the cart.



Component apparatus	Model	Width \times Height \times Depth (cm \times cm \times cm)	Weight (kg)
1. Tritium gas monitor	DGM-233	24 × 35 × 48	15
2. Hydrogen and carbon air sampler	HCM-101B	$59 \times 37 \times 30$	25
3. Liquid scintillation counting system	LSC-6000	$78 \times 64 \times 60$	150
4. Two dust samplers	DSM-55	$19 \times 22 \times 34$	14
5. Alpha/beta measuring system	JDC-1351	$55 \times 34 \times 64$	200
6. Germanium spectroscopy system	Micro-Detective-H2	$X = 15 \times 28 \times 37$	7
7. Neutron survey meter	TPS-451C	$21 \times 25 \times 34$	9
8. Various survey meters Ge	us survey meters General conventional survey meters		5
9. Data analyzer	Conventional laptop computer		3
10. Electrically-driven rover rack with battery Special order		164×150×80	300
		Total	728 kg

From Table I, the heaviest systems are the liquid scintillation counting system, the alpha/beta radiation measurement system, and the electrically-driven rover rack. The mass of these three systems accounts for about 90 % of the total mass of the cart. One way for reducing the mass of the cart is to reduce the number of samples that are measured at the same time by the liquid scintillation counting system and the alpha/beta radiation measurement system. A second



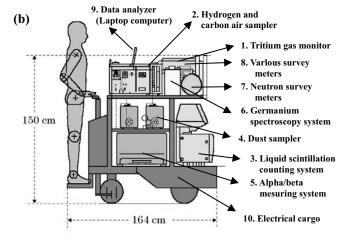


Fig. 1 Illustration of radiation moniroring cart.
(a) top view, (b) side view

way is to reduce the mass of the shielding materials in the systems because, unlike environmental monitoring,

extremely low-level radioactivity measurements are not necessary for radiation monitoring in a plasma device laboratory. For example, consider the concentration limits of tritium gas in air. According to Japanese law, the legal limit in a plasma device laboratory (10000 Bg/cm³)) is about 140 times higher than that in the environment outside the radiation facility (70 Bq/cm³). By employing these methods, it will be possible to both miniaturize the cart and reduce its mass, although further work is required to achieve this. A

Total 728 kg

radiation monitoring cart will be realized based on the cart proposed in the present study.

1) Kawano, T., Nishimura, K.: 9th ISFNT Dalian Chine (2009) P2-145.