Environmental Policy Instruments: Technology Adoption Incentives with Imperfect Compliance

Abstract

We study the incentives to adopt advanced abatement technologies in the presence of imperfect compliance. Interestingly, incentives under emission taxes and pollution abatement subsidies are the same that in the perfect compliance scenario. However, under emission standards imperfect compliance can increase firms' incentives to invest, whereas under an emission permit mechanism investment incentives decrease only if widespread non-compliance induces a reduction in the permit price. Our results are valid for fairly general characteristics of the monitoring and enforcement strategies commonly found in both, theoretical and empirical applications.

Key words: environmental policy, monitoring, non-compliance, technology adoption.JEL codes: K42, L51, Q28.

1 Introduction

The performance of environmental policy instruments under imperfect compliance has been analyzed, among others, in Downing and Watson [1974], Harford [1978], Jones [1989], Malik [1990], Keeler [1991], Stranlund and Dhanda [1999], Montero [2002], Sadmo [2002], Macho-Stadler and Perez-Castrillo [2006], Stranlund [2007], Arguedas [2008] and Rousseau and Proost [2009].¹ All these studies evaluate the static efficiency properties of marketable emission permits, pollution taxes, abatement subsidies and/or pollution standards under different alternatives of the monitoring and sanctioning policies. Generally, they examine firms' incentives to abate pollution under given policy instruments with the possibility of non-compliance, and/or they determine optimal policies under imperfect compliance. However, none of these studies investigate the dynamic properties of these instruments with imperfect compliance, that is, firms' incentives to adopt new environmental abatement technologies. Nevertheless, questions about adoption incentives might be particularly relevant in environmental programs with significant non-compliance, as shown, for example, in the studies by Montero et al. [2002] on the emissions trading program for total suspended particles in Santiago, Chile, and by Harrington [2003] on the EPA's National Pollutant Discharge Elimination System Program of the Clean Water Act.

By contrast, the issue of the adoption incentives under the different environmental policy instruments (i.e., dynamic efficiency), has been deeply studied in the case of perfect compliance. In general, the ranking of optimal policy instruments when promoting the investment in cleaner technologies depends on the structure of the regulation schemes, such as the timing of the game (or behavior of the regulator), the output market (im)perfect competition, the damage function,

¹See also Macho-Stadler [2008] for a recent overview of this literature.

 $etc.^2$

In this paper we link both literature strands by analyzing technology adoption incentives in the presence of imperfect compliance, and we compare our results with those already obtained under perfect compliance. We show that imperfect compliance does not alter adoption incentives in the case of either taxes or subsidies. However, investment incentives decrease under emission permits only if the market permit price is reduced as a result of significant non-compliance, whereas firms' investment incentives can increase under pollution standards.

The remainder of the paper is organized as follows. We present the basic model and analyze adoption incentives in the case of emission permits in section 2. In section 3 we consider pollution taxes and abatement subsidies, while in section 4 we study pollution standards. We conclude in Section 5.

2 Tradable Emission Permits

Consider an industry with n firms (with n large) that emit an homogeneous pollutant. Firms are indexed by i and the pollution discharge of firm $i \in n$ is denoted by $e_i \in [0, e_i^{\max}]$. In the absence of regulation firm i pollutes $e_i^{\max} > 0$. However, firm i can abate pollution by using its installed conventional pollution abatement technology, or by adopting a new advanced abatement technology at a fixed cost I_i .³ The abatement technology of firm i is characterized by

²See, for example, Requate and Unold [2001, 2003] and Requate [2005] for a recent survey of the different ranking analyses established in the literature.

³The assumption of an exogenously fixed investment cost in a newer less polluting process is standard in the technology adoption literature, while there is a specific literature that studies the incentives to innovate in cleaner technologies undertaking research and development activities, therefore determining endogenously the cost of the new technologies. This is normally accomplished by considering alternative competitive structures

the abatement costs function $c_i^k(e_i)$, where $k = \{0, 1\}$ stands for the conventional and the new (cleaner) technology, respectively. Therefore, the pairwise abatement costs comparison satisfies the usual assumptions $c_i^0(e_i) > c_i^1(e_i) > 0$ and $-c_i^{0'}(e_i) > -c_i^{1'}(e_i) \ge 0$ for all $e_i \in [0, e_i^{\max})$, while $\lim_{e_i \to 0} c_i^{k'}(e_i) = -\infty$, $c_i^{0'}(e_i^{\max}) = 0$, and $c_i^{k''}(e_i) > 0$ for all $e_i \in [0, e_i^{\max}]$.

We assume that the regulator sets an aggregate emission target \overline{E} and then issues a number $S \leq \overline{E}$ of tradable permits, where p denotes the corresponding competitive permit market price and $s_i \geq 0$ the number of permits hold by firm i. For simplicity, we assume that initially the regulator allocates $\overline{s_i} \geq 0$ permits to firm i, such that $\sum_i s_i = \sum_i \overline{s_i} = S.^4$

Within this framework, a compliant firm pollutes no more than its permit holding, that is, $e_i \leq s_i$, whereas a non-compliant firm pollutes more than its permit holding and, therefore, the firm's violation amount is defined as $v_i = e_i - s_i > 0$.

The regulator observes the number of permits held by each firm and uses a monitoring strategy characterized by an inspection probability $\pi_i(v_i) \in [0, 1]$, which (weakly) depends on the violation size and satisfies the usual properties $\pi_i(0) > 0$, $\pi'_i(v_i) \ge 0$ and $\pi''_i(v_i) \ge 0$. If firm *i* is inspected and found to be non-compliant, i.e., $v_i > 0$, then it is charged a monetary sanction, $f_i(v_i)$, where $f_i(0) = 0$, $f'_i(v_i) > 0$ and $f''_i(v_i) \ge 0.5$

(perfect or imperfect) in the output market (see, for example, Innes and Bial [2002] or Parry [1995, 1998]). Nevertheless, as Requate [2005] has pointed out, this terminological distinction is not always sharp in the literature, since Downing and White [1986] talk about innovation, whereas Milliman and Prince [1989] use the notion of technical change, although the real subject of both studies is the incentive for adopting a (cleaner) existing technology.

⁴The choice of the initial permit allocation mechanism (being them grandfathered or auctioned) does not affect our results, as in the perfect compliance case. See proposition 2 in Requate and Unold [2001].

⁵Note that we allow both the inspection probability and the fine to depend on the size of the violation and also to vary across firms. These assumptions are in line with the existing theoretical literature and consistent Within this regulatory framework, each firm i decides on (a) the amount of pollution e_i , (b) the permit holding s_i , and (c) whether or not to invest in the advanced abatement technology.⁶ Then, a risk-neutral firm i solves the following optimization problem:

$$\min_{c_{i}^{0},c_{i}^{1}} \left\{ \begin{array}{l} \min_{e_{i},s_{i}} c_{i}^{0}\left(e_{i}\right) + p\left[s_{i} - \overline{s_{i}}\right] + \pi_{i}\left(v_{i}\right) f_{i}\left(v_{i}\right); \\ \min_{e_{i},s_{i}} c_{i}^{1}\left(e_{i}\right) + p\left[s_{i} - \overline{s_{i}}\right] + \pi_{i}\left(v_{i}\right) f_{i}\left(v_{i}\right) + I_{i} \end{array} \right\}, \\
s.t. \quad e_{i} \geq s_{i}.$$
(1)

Given the optimal levels (e_i^k, s_i^k, v_i^k) for each abatement technology $k = \{0, 1\}$, the firm decides whether to invest in the new technology by evaluating which option results in lower minimum expected costs.⁷

2.1 Firm's Compliance Decision

Once the investment decision is made, for a given technology $k = \{0, 1\}$, the firm solves the following problem:

$$\min_{e_i, s_i} \quad c_i^k(e_i) + p\left[s_i - \overline{s_i}\right] + \pi_i(v_i) f_i(v_i)$$
s.t. $v_i \ge 0; \ s_i \ge 0.$
(2)

with the empirical evidence. For example, in a study about the structure of the penalties for water quality violations in Georgia, Olhaca et al. [1998] find that the extent of the violation, past compliance records and the size of the company strongly influence penalty levels. Among others, Rousseau and Proost [2005] and Shavell [1992] have defended, respectively, inspection probabilities and fines dependent on the degree of non-compliance. ⁶That is, whether to operate with abatement costs $c_i^1 (e_i)$ or $c_i^0 (e_i)$.

⁷Note that a compliant firm has no incentive to choose an emission level (strictly) lower than its permit holding, i.e. $e_i < s_i$, since in that case the firm faces higher abatement costs with no additional revenue. The lagrangian of problem (2) is the following:

$$L = c_i^k (e_i) + p [s_i - \overline{s_i}] + \pi_i (v_i) f_i (v_i) - \mu v_i - \lambda s_i,$$

where $\mu \ge 0$ and $\lambda \ge 0$ are the respective Kuhn-Tucker multipliers associated with the inequality restrictions in problem (2). The necessary and sufficient conditions for an optimum are:⁸

$$c_i^{k'}(e_i) + \pi_i'(v_i) f_i(v_i) + \pi_i(v_i) f_i'(v_i) - \mu = 0;$$
(3)

$$p - \pi'_{i}(v_{i}) f_{i}(v_{i}) - \pi_{i}(v_{i}) f'_{i}(v_{i}) + \mu - \lambda = 0;$$
(4)

$$\mu v_i = 0; \ \mu \ge 0; \ v_i \ge 0;$$
 (5)

$$\lambda s_i = 0; \ \lambda \ge 0; \ s_i \ge 0. \tag{6}$$

Assuming a positive permit holding (i.e., $s_i^k \ge 0$ and $\lambda = 0$), and adding up conditions (3) and (4), we obtain:

$$c_i^{k\prime}\left(e_i^k\right) + p = 0,\tag{7}$$

that is, for a given permit price, the optimal pollution decision is independent of the monitoring strategy.

Now, combining conditions (4) and (5), we have compliance $(e_i^k = s_i^k)$ if and only if $\mu = \pi_i(0) f'_i(0) - p \ge 0$, that is, whenever the marginal penalty of an infinitesimal violation exceeds the permit price. Otherwise, we have non-compliance $(e_i^k > s_i^k)$ with the optimal violation level

⁸This is so because our assumptions ensure that the objective function in equation (2) is strictly convex and the inequality constraints are linear. Our model assumptions also ensure that the selected pollution level is strictly positive.

given by:

$$p = \pi'_i \left(v_i^k \right) f_i \left(v_i^k \right) + \pi_i \left(v_i^k \right) f'_i \left(v_i^k \right), \tag{8}$$

that is, the cost of buying an additional permit must equal the marginal penalty savings. Interestingly, the amount of the violation for each firm is independent of the choice of technology, that is, $v_i^0 = v_i^1$.

These results are well-known in the literature on emission trading with imperfect compliance.⁹ Under a tradable permit mechanism with perfect competition, firms' positive amounts of permit holdings and plausible assumptions on the monitoring and enforcement strategies, (a) the incentives to pollute do not change under imperfect compliance –unless extended noncompliance induces a reduction in the permit price; and (b) firms' compliance decisions are crucially affected by the monitoring and enforcement strategies applied to them, but they are independent on their specific technological characteristics.

We illustrate in figure 1 the pollution and permit demand decisions of a single firm as functions of the permit price. In the horizontal axis we measure both the pollution level and the permit demand, while the permit price is represented in the vertical axis. The pollution decision negatively depends on the price since, by condition (7), $e_i^{k'}(p) = -\frac{1}{c_i^{k''}(e_i^k)}$, where $c_i^{k''}(e_i) > 0$. The permit demand is also decreasing in the price, since, combining (7) and (8), we have:

$$s_{i}^{k\prime}(p) = -\frac{1 + \left[\pi_{i}^{\prime\prime}\left(v_{i}^{k}\right)f_{i}^{\prime}\left(v_{i}^{k}\right) + \pi_{i}^{\prime}\left(v_{i}^{k}\right)f_{i}^{\prime\prime}\left(v_{i}^{k}\right)\right]\frac{1}{c_{i}^{k^{\prime\prime}}(e_{i}^{k})}}{\pi_{i}^{\prime\prime}\left(v_{i}^{k}\right)f_{i}^{\prime}\left(v_{i}^{k}\right) + \pi_{i}^{\prime}\left(v_{i}^{k}\right)f_{i}^{\prime\prime}\left(v_{i}^{k}\right)} < 0.$$

$$(9)$$

Since $\pi_i''(v_i^k) f_i'(v_i^k) + \pi_i'(v_i^k) f_i''(v_i^k) > 0$, it is easy to see that the slope of the permit ⁹See, among others, Malik [1990], Keeler [1991], Stranlund and Dhanda [1999] and Stranlund [2007]. Also, these results have been recently tested experimentally, see Murphy and Stranlund [2006]. demand function is larger (in absolute terms) than that of the pollution decision function. This means that the violation size is increasing in the permit price.¹⁰

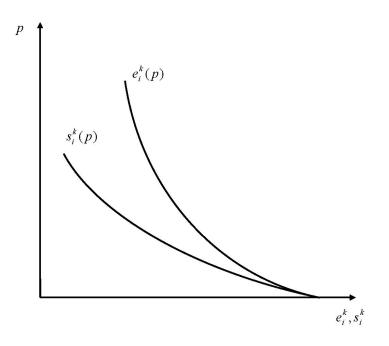


Figure 1: Firm's Pollution Decision and Permit Demand

2.2 Firm's Investment Decision

To our best knowledge, the literature has not investigated the technology adoption incentives under imperfect compliance. We now analyze whether firm i has incentives to invest in the advanced abatement technology k = 1. Let:

$$C_i^k = c_i^k \left(e_i^k \right) + p \left[s_i^k - \overline{s_i} \right] + \pi_i \left(v_i^k \right) f_i \left(v_i^k \right), \tag{10}$$

¹⁰In figure 1 we implicitly assume that $\pi_i(0) f'_i(0) = 0$. However, if $\pi_i(0) f'_i(0) > 0$, then $e^k_i(p)$ and $s^k_i(p)$ would be the same for $p \le \pi_i(0) f'_i(0)$. Nevertheless, our results do not hinge upon this assumption.

be the minimum expected costs of firm *i* associated with technology *k*, where (e_i^k, s_i^k, v_i^k) are the corresponding optimal pollution, permit holding and degree of violation decisions, respectively. Firm *i* invests in the new technology if and only if the associated expected cost savings of investing outweigh the investment costs, i.e., $\Delta C_i = C_i^0 - C_i^1 \ge I_i$.

From (10), we then have

$$\Delta C_{i} = c_{i}^{0} \left(e_{i}^{0} \right) - c_{i}^{1} \left(e_{i}^{1} \right) + p \left[s_{i}^{0} - s_{i}^{1} \right] + \pi_{i} \left(v_{i}^{0} \right) f_{i} \left(v_{i}^{0} \right) - \pi_{i} \left(v_{i}^{1} \right) f_{i} \left(v_{i}^{1} \right).$$
(11)

We consider first the case of perfect compliance, i.e. $\pi_i(0) f'_i(0) \ge p$. Note that this situation induces full compliance regardless of the technology choice, that is, $v_i^0 = v_i^1 = 0$. Therefore, equation (11) can be rewritten as:

$$\Delta C_i = c_i^0 \left(e_i^0 \right) - c_i^1 \left(e_i^1 \right) + p \left[e_i^0 - e_i^1 \right], \tag{12}$$

which is the well-known expression for the cost savings found, for example, in Requate and Unold [2001, 2003], or Requate [2005].

Now in case of imperfect compliance, where $\pi_i(0)f'_i(0) < p$, for any individual firm the amount of the violation is independent of the technology as shown in equation (8). That is:

$$v_i^0 = v_i^1, \text{ for all } i. \tag{13}$$

Hence, firm *i*'s expected penalties do not depend on the technology choice either, that is:

$$\pi_i \left(v_i^0 \right) f_i \left(v_i^0 \right) = \pi_i \left(v_i^1 \right) f_i \left(v_i^1 \right).$$
(14)

Therefore, equation (11) trivially reduces to:

$$\Delta C_i = c_i^0 \left(e_i^0 \right) - c_i^1 \left(e_i^1 \right) + p \left[s_i^0 - s_i^1 \right].$$

Again applying condition (13), we have $s_i^0 - s_i^1 = e_i^0 - e_i^1$, and therefore:

$$\Delta C_i = c_i^0 \left(e_i^0 \right) - c_i^1 \left(e_i^1 \right) + p \left[e_i^0 - e_i^1 \right], \tag{15}$$

which is exactly equal to the cost savings under perfect compliance, as in equation (12).

As a result, besides abatement and investments costs, i.e., technological characteristics, the only relevant variable in each firm's investment decision is the market permit price, and not whether the monitoring policy induces compliance or non-compliance. For a given permit price, the expected cost savings associated with the technology adoption only depend on the optimal pollution level, and the latter is independent of the monitoring strategy, as established in equation (7). The investment decision is thus independent of the monitoring strategy. That is, for a given permit price, firms that find it profitable to adopt the advanced abatement technology under perfect compliance will also adopt it under imperfect compliance, and *vice versa*.

Therefore, changes in both the pollution level and the investment decision can only be due to changes in the permit price, which is determined endogenously. It is easy to see that the permit price decreases as a result of non-compliance. This is due to the fact that the demand for permits is: (i) lower than the pollution level, and (ii) decreasing in price, see equation(9) and figure 1. As a result, for a fixed permit supply S, a lower aggregate demand for permits decreases their price. Clearly, the decrease in the price will be larger the more extended noncompliance is within the industry. From expressions (7) and (15) this results in more pollution and less investment than in the full compliance case. The result regarding adoption incentives is summarized in the following:

Proposition 1: For a given supply of tradable permits, imperfect compliance causes a re-

duction of the market permit price that decreases adoption incentives when compared to perfect compliance.

Finally, an appealing implication of our study emerges. Assume two alternative scenarios, one inducing perfect compliance (where $S = \overline{E}$) and another one inducing imperfect compliance $(S < \overline{E})$, such that both lead to the same market permit price. These two alternative scenarios are illustrated in figure 2. In the perfect compliance case the market demand for permits is given by the aggregate pollution level, $\sum e_i^k(p)$, while permits supply is \overline{E} , yielding a clearing price of p. In the imperfect compliance case permits' demand and supply are respectively given by $\sum s_i^k(p)$ and S, resulting in the same clearing price.

Our finding is that industry adoption incentives remain the same. Therefore, besides specific firm characteristics, the only relevant variable in the adoption decision is the permit price. This is summarized in:

Proposition 2: Under emission permits, the incentives to adopt only depend on the firms' technological characteristics and the permit price. If two alternative monitoring policies, one inducing compliance and another one inducing non-compliance, lead to the same market price, adoption incentives are equal.

3 Pollution Taxes and Abatement Subsidies

After having analyzed emission permits, we check how our results change under the alternative systems of pollution taxes and abatement subsidies.

Assume now that the regulator imposes a tax per unit of pollution, $\tau > 0$. In order to

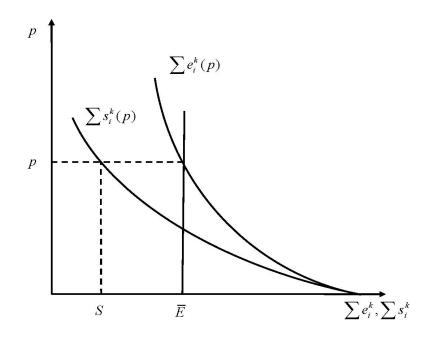


Figure 2: Compliance scenarios resulting in the same permit price

introduce the possibility of non-compliance in this context, we assume that the firm reports the pollution level to the regulator and pays taxes according to the reported level. Let r_i be the amount of pollution reported. The firm complies with the regulation if it reports the amount of pollution emitted $(r_i = e_i)$, while it does not comply with the regulation if it reports a lower level than emitted, i.e. $r_i < e_i$. Thus, let $v_i = e_i - r_i$ be the amount of the violation. Now, the firm decides on (a) the amount of pollution e_i , (b) the reported level r_i , and (c) whether or not to invest in the advanced abatement technology. The optimization problem is now:

$$\min_{c_i^0, c_i^1} \left\{ \begin{array}{c} \min_{e_i, r_i} c_i^0 \left(e_i \right) + \tau r_i + \pi_i \left(v_i \right) f_i \left(v_i \right); \\ \min_{e_i, r_i} c_i^1 \left(e_i \right) + \tau r_i + \pi_i \left(v_i \right) f_i \left(v_i \right) + I_i \end{array} \right\},$$

s.t. $e_i \ge r_i$.

It is straightforward to see that equations (7), (8) and (15) are simply obtained by interchanging p for τ . The only difference with the emission permit mechanism is that the pollution tax is exogenously given while the market clearing permit price is endogenously determined. As a result, the presence of imperfect compliance in this case only results in tax evasion (i.e., the possibility of under-reporting and paying less taxes), but it does not alter either the pollution levels or the technology adoption incentives.

The case of a subsidy per unit of abated pollution ($\sigma > 0$), with the possibility of reporting more abatement (or less pollution) than the actual level (i.e., $r_i \leq e_i$) is trivially obtained by simply substituting the tax τr_i by the subsidy $-\sigma (e_i^{\max} - r_i)$ in the above objective function, and p by σ in equations (7), (8) and (15). Therefore, the same results concerning pollution levels and adoption incentives with abatement subsidies under imperfect compliance are obtained. The only difference now is that the presence of imperfect compliance results in over-subsidization.

4 Pollution Standards

Finally, we consider how technology adoption incentives change under a system of pollution limits or standards. Let $\overline{e}_i > 0$ be the pollution limit required for firm *i*. In this context, compliant firms select a pollution level of $e_i \leq \overline{e}_i$, while non-compliant firms exceed the pollution level, i.e. $e_i > \overline{e}_i$. Therefore, the degree of the violation is now defined as $v_i = e_i - \overline{e}_i \geq 0$, which is detected only through monitoring.

Then, for a given standard \overline{e}_i , the firm decides on (a) the pollution level e_i and (b) whether

or not to invest in the advanced abatement technology. The optimization problem is now:

$$\min_{c_i^0, c_i^1} \left\{ \begin{array}{c} \min_{e_i} c_i^0 \left(e_i \right) + \pi_i \left(v_i \right) f_i \left(v_i \right); \\ \min_{e_i} c_i^1 \left(e_i \right) + \pi_i \left(v_i \right) f_i \left(v_i \right) + I_i \end{array} \right\},$$

s.t. $e_i \ge \overline{e}_i$.

Following a similar procedure to that of the previous sections, and for a given technology k, firm i complies with the standard as long as $\pi_i(0)f'_i(0) \ge -c_i^{k'}(\overline{e}_i)$, that is, as long as the marginal expected penalty of exceeding the first unit is larger than the abatement cost savings. In that case, we have $e_i^k = \overline{e}_i$, and then the firm decides to adopt the new technology if and only if the cost savings of adopting outweigh the investment costs, that is, if and only if:

$$\Delta C_i = c_i^0 \left(\overline{e}_i\right) - c_i^1 \left(\overline{e}_i\right) \ge I_i$$

However, technology adoption incentives change ambiguously under imperfect compliance. Assume first that firm *i* is confronted with the same standard \overline{e}_i , but now the expected penalty for non-compliance is such that $-c_i^{0'}(\overline{e}_i) > \pi_i(0)f'_i(0) \ge -c_i^{1'}(\overline{e}_i)$. This means that the firm exceeds the standard under the conventional technology, but it complies with the standard under the new technology, i.e., $v_i^1 = 0$. Now, the cost savings of adopting are:

$$\Delta C_i = c_i^0 \left(e_i^0 \right) + \pi_i \left(v_i^0 \right) f_i \left(v_i^0 \right) - c_i^1 \left(\overline{e}_i \right),$$

where $e_i^0 > \overline{e}_i$ is the optimal non-compliance decision under the conventional technology, given by $c_i^{0\prime}(e_i^0) + \pi'_i(v_i^0)f_i(v_i^0) + \pi_i(v_i^0)f'_i(v_i^0) = 0$. Clearly, $c_i^0(e_i^0) + \pi_i(v_i^0)f_i(v_i^0) < c_i^0(\overline{e}_i)$ (since e_i^0 is the optimal decision, while $\overline{e_i}$ belongs to the choice set) and, therefore, adoption incentives decrease with respect to the situation of perfect compliance. As a consequence, given a fixed pollution standard, the induced pollution level increases and the incentive to adopt decreases under imperfect compliance, as compared to the situation of perfect compliance.

However, consider now a second possibility of designing an imperfect monitoring policy which induces the same pollution level as that observed under perfect compliance. This can be illustrated at hand of figure 3. The pollution standard under this alternative policy is $\overline{e}_i < \overline{e}_i$, and the expected fine is such that the induced pollution level under the conventional technology is $e_i^0 = \overline{e}_i$. With perfect compliance, producing with the convectional technology carries abatements costs equal to A, while if there is imperfect compliance costs increase by the expected fine B. Adopting the new technology results in cost savings equal to A in case of perfect compliance, and A + B when imperfect compliance is observed. Therefore, adoption incentives are increased as a result of imperfect compliance, as stated in:

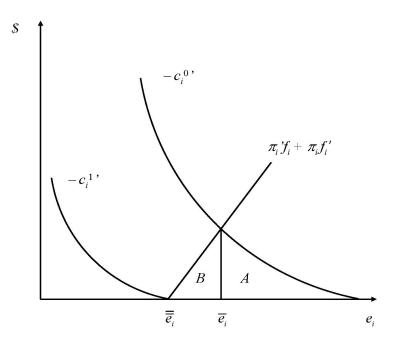


Figure 3: Pollution Standards

Proposition 3: Under an emission standard, imperfect compliance increases adoption incentives when compared to perfect compliance, if both monitoring policies induce the same pollution level.

5 Conclusions

In this paper, we have analyzed the firms' incentives to invest in advanced abatement technologies under imperfect compliance comparing this scenario to the case of perfect monitoring. With regard to tradable permits, we have shown that adoption incentives in emission permit programs do not change, unless extended non-compliance causes a reduction in the permit price. Therefore, changes in adoption incentives are only due to the fact that the permit price is endogenously determined and could decrease as a consequence of a significant reduction in the permit demand. Under the alternative system of exogenous pollution taxes or abatement subsidies with the possibility of under-reporting, the pollution levels as well as the investment decisions by the firms would not change. Imperfect compliance in these alternative contexts would only cause either tax evasion or over-subsidization. Finally, the response regarding pollution standards is ambiguous, as firm's adoption decision depends on the alternative imperfect monitoring policies that the regulator may implement. If both, the perfect and imperfect compliance policies, consider the same pollution standard, adoption incentives are lower under imperfect compliance. However, if both policies induce the same pollution level under the conventional technology, then adoption incentives with imperfect compliance increase when compared to the perfect compliance scenario.

Our results contribute to relate two large strands of literature by setting up the framework

to bridge the gap between them. The first one studies policy instruments under perfect and imperfect compliance but neglects technology adoption (static setting), while the second one studies policy adoption incentives in a dynamic setting under alterative policy instruments, but neglects the monitoring strategy of the regulator. With respect to the former, unresolved issues have to do with the welfare implications of allowing tax evasion (or over-subsidization) in dynamic settings that consider technology adoption. With respect to the latter, while we do not intend to provide a ranking of optimal policy instruments, our results under imperfect compliance are quite robust as they would hold regardless of particular specific designs characterizing the structure of the regulation policy, including the timing of the game, the behavior of the regulator, or features of the damage functions.

References

- C. Arguedas. To comply or not to comply? pollution standard setting under costly monitoring and sanctioning. *Environmental and Resource Economics*, 41:155–168, 2008.
- P.B. Downing and W.D. Watson. The economics of enforcing air pollution controls. Journal of Environmental Economics and Management, 1:219–236, 1974.
- P.B. Downing and L.J. White. Innovation in pollution control. Journal of Environmental Economics and Management, 13(1):18–29, 1986.
- J.D. Harford. Firm behavior under imperfectly enforceable pollution standards and taxes. Journal of Environmental Economics and Management, 5:26–43, 1978.
- W. Harrington. Regulating industrial water pollution in the united states. Resources for the future. Discussion Paper, 03-03, 2003.
- R. Innes and J.J. Bial. Inducing innovation in the environmental technology of oligopolistic firms. *Journal of Industrial Economics*, 50(3):265–287, 2002.
- C. Jones. Optimal standards with incomplete information revisited. Journal of Policy Analysis and Management, 8:72–87, 1989.
- A. G. Keeler. Noncompliant firms in transferable discharge permit markets: Some extensions. Journal of Environmental Economics and Management, 21:180–189, 1991.
- I. Macho-Stadler. Environmental regulation: Choice of instruments under imperfect compliance. Spanish Economic Review, 10:1–21, 2008.

- I. Macho-Stadler and D. Perez-Castrillo. Optimal enforcement policy and firms emissions and compliance with environmental taxes. *Journal of Environmental Economics and Management*, 51:110–131, 2006.
- A.S. Malik. Markets for pollution control when firms are noncompliant. Journal of Environmental Economics and Management, 18:97–106, 1990.
- S.R. Milliman and R. Prince. Firms incentives to promote technological change in pollution control. *Journal of Environmental Economics and Management*, 17:247–265, 1989.
- J-P. Montero. Prices versus quantities with incomplete enforcement. Journal of Public Economics, 85:435–454, 2002.
- J-P. Montero, J.M. Sánchez, and R. Katz. A market-based environmental policy experiment in chile. Journal of Law and Economics, 45:267–287, 2002.
- J.J. Murphy and J.K. Stranlund. Direct and market effects of enforcing emissions trading programs: An experimental analysis. *Journal of Economic Behavior and Organization*, 61: 217–233, 2006.
- N. Olhaca, A.G. Keeler, and J. Dorfman. Penalty functions for environmental violations: Evidence from water quality enforcement. *Journal of Regulatory Economics*, 14:255–264, 1998.
- I.W. Parry. Optimal pollution taxes and endogenous technological progress. Resource and Energy Economics, 17:69–85, 1995.

- I.W. Parry. Pollution regulation and the efficiency gains from technological innovation. *Journal* of Regulatory Economics, 14(3):229–254, 1998.
- T. Requate. Dynamic incentives by environmental policy instruments-a survey. *Ecological Economics*, 54:175–195, 2005.
- T. Requate and W. Unold. On the incentives created by policy instruments to adopt advanced abatement technology if firms are asymmetric. *Journal of Institutional and Theoretical Economics*, 157:536–554, 2001.
- T. Requate and W. Unold. Environmental policy incentives to adopt advanced abatement technology: Will the true ranking please stand up? *European Economic Review*, 47:125–146, 2003.
- S. Rousseau and S. Proost. Comparing environmental policy instruments in the presence of imperfect compliance: A case study. *Environmental and Resource Economics*, 32:337–365, 2005.
- S. Rousseau and S. Proost. The relative efficiency of market-based environmental policy instruments with imperfect compliance. *International Tax and Public Finance*, 16:25–42, 2009.
- A. Sadmo. Efficient environmental policy with imperfect compliance. Environmental and Resource Economics, 23:85–103, 2002.
- S. Shavell. A note on marginal deterrence. *International Review of Law and Economics*, 12: 345–355, 1992.

- J.K. Stranlund. The regulatory choice of noncompliance in emissions trading programs. *Envi*ronmental and Resource Economics, 38:99–117, 2007.
- J.K. Stranlund and K.K. Dhanda. Endogenous monitoring and enforcement of a transferable emissions permit system. Journal of Environmental Economics and Management, 38:267– 282, 1999.