Neutrino constraints on long-lived heavy dark sector particle decays in the Earth

Mary Hall Reno[®], ¹ Luis A. Anchordoqui, ^{2,3,4} Atri Bhattacharya, ⁵ Austin Cummings, ⁶ Johannes Eser[®], ⁷ Claire Guépin, ⁸ John F. Krizmanic, ⁹ Angela V. Olinto, ⁷ Thomas Paul, ² Ina Sarcevic, ^{10,11} and Tonia M. Venters[®] ¹²

¹Department of Physics and Astronomy, University of Iowa, Iowa City, Iowa 52242, USA ²Department of Physics & Astronomy, Lehman College, City University of New York, New York 10468, USA ³Department of Physics, Graduate Center, City University of New York, New York 10016, USA ⁴Department of Astrophysics, American Museum of Natural History, New York 10024, USA ⁵Space Sciences, Technologies and Astrophysics Research (STAR) Institute, Université de Liège, Bât. B5a, 4000 Liège, Belgium

⁶Department of Physics, Pennsylvania State University, State College, Pennsylvania 16801, USA Department of Astronomy & Astrophysics, KICP, The University of Chicago, Chicago, Illinois 60637, USA ⁸University of Maryland, College Park, Maryland 20742, USA

⁹CRESST/NASA Goddard Space Flight Center, Greenbelt, Maryland 20771, USA and University of Maryland, Baltimore County, Baltimore, Maryland 21250, USA ¹⁰Department of Physics, University of Arizona, Tucson, Arizona 85721, USA ¹¹Department of Astronomy and Steward Observatory, University of Arizona, Tucson, Arizona 85721, USA

¹²Astrophysics Science Division, NASA Goddard Space Flight Center, Greenbelt, Maryland 20771, USA

(Received 9 July 2021; accepted 28 February 2022; published 18 March 2022)

Recent theoretical work has explored dark matter accumulation in the Earth and its drift toward the center of the Earth that, for the current age of the Earth, does not necessarily result in a concentration of dark matter (χ) in the Earth's core. We consider a scenario of long-lived ($\tau_{\chi} \sim 10^{28}$ s), superheavy $(m_{\chi} = 10^7 - 10^{10} \text{ GeV})$ dark matter that decays via $\chi \to \nu_{\tau} \bar{\nu}_{\tau}$ or $\chi \to \nu_{\mu} \bar{\nu}_{\mu}$. We show that an IceCube-like detector over 10 years can constrain a dark matter density that mirrors the Earth's density or has a uniform density with density fraction ϵ_{ρ} combined with the partial decay width $B_{\gamma \to \nu_{\tau} \bar{\nu}_{\tau}} \Gamma_{\gamma}$ in the range of $(\epsilon_{\rho}/10^{-10})B_{\chi\to\nu_{\tau}}\Gamma_{\chi} \lesssim 1.5 \times 10^{-29} - 1.5 \times 10^{-28} \text{ s}^{-1}$. For $\chi\to\nu_{\mu}\bar{\nu}_{\mu}$, $m_{\chi}=10^8-10^{10}$ GeV, and $E_{\mu}>10^7$ GeV, the range of constraints is $(\epsilon_{\rho}/10^{-10})B_{\chi\to\nu_{\mu}}\Gamma_{\chi} \lesssim 3 \times 10^{-29} - 7 \times 10^{-28} \text{ s}^{-1}$.

DOI: 10.1103/PhysRevD.105.055013

I. INTRODUCTION

The identification and characterization of dark matter have been a central effort to understand the composition of 27% of the present day Universe. The weakly interacting massive particle (WIMP) paradigm, in its simplest form, has weakscale interacting particles in thermal equilibrium in the early Universe. As the expansion rate of the Universe exceeds its interaction rate, dark matter decouples ("freezes out") at a number density to account for the dark matter fraction of the energy density of the Universe [1–3]. Efforts for direct and indirect detections of dark matter yield upper bounds on the WIMP-nucleon cross section as a function of WIMP mass

Published by the American Physical Society under the terms of the Creative Commons Attribution 4.0 International license. Further distribution of this work must maintain attribution to the author(s) and the published article's title, journal citation, and DOI. Funded by SCOAP³.

[4,5]. Concurrently, LHC searches for WIMP candidates exclude a region of parameter space [6–8].

In the most straightforward approach, there is a single species of stable WIMPs. In the WIMP paradigm, if dark matter capture and dark matter annihilation are in equilibrium, for example, in the Sun, the annihilation rate is related to the capture rate, and dark matter concentrates at the Sun's core [9,10]. However, equilibrium times for WIMP capture and annihilation in the Earth in the standard WIMP scenario are longer than the age of the Solar System [11,12]. Indirect constraints on dark matter come from, for example, IceCube searches for dark matter annihilation or in the case of an extended dark sector or small couplings to standard model particles, searches for dark matter decay [13–16]. Constraints come from the absence of signals of annihilation or decay at the center of the Earth, in the core of the Sun, and from the dark matter halo in the Galaxy. As constraints on the simplest WIMP sectors are tightened, theories of a more complex dark sector or long-lived, but unstable, dark matter have been proposed. In some of these models, the relic abundance of dark matter does not follow from the standard picture of thermal equilibrium followed by freeze-out. For example, nonthermal production of super-heavy dark matter (e.g., [17–19] and references therein) can evade mass limits that follow from unitarity constraints on cross sections in the thermal freeze-out picture [20].

In setting constraints on dark matter (DM) that accumulates in the Earth [21], the DM cross section with nuclei, its lifetime, and its annihilation cross section enter into the limits. Our focus here is very long-lived, asymmetric superheavy dark matter (SHDM) χ that comprises a fraction f_{χ} of the local DM density $\rho_{\rm DM}$. We consider DM lifetimes of order $\tau \sim 10^{28}$ s, much longer than the age of the Universe. As asymmetric DM, the DM does not (self-)annihilate. With sufficiently large cross sections, the Earth's DM capture rate of SHDM is independent of cross section [22,23]. Cosmological and astrophysical considerations permit large dark matter-baryon interaction cross sections (see, e.g., [24–31]).

In constraints on dark matter accumulation in the Earth [21], it is conventionally assumed that dark matter is concentrated at the core of the Earth. With sufficiently large dark matter interactions with baryons in the Earth and absent a significant self-annihilation cross section, the dark matter density at or near the surface of the Earth can be considerably enhanced relative to the local halo density [32]. In Ref. [32], for a dark matter mass equal to twice the proton mass, the dark matter density in the Earth would be nearly uniform, but it becomes more concentrated in the Earth's core for heavier masses. In more complex dark matter scenarios, the drift of heavy dark matter particles to the center of the Earth may be very slow or arrested [22,33–36]. Nonstandard dark matter density distributions have been proposed [37] to account for two unusual events with large elevation angles reported by the ANITA Collaboration [38,39]. This model would require almost all dark matter particles intercepted by the Earth during its lifetime to be captured [40]. Recent results from ANITA-IV do not show additional events at such large angles [41]. Nevertheless, these theoretical and observational developments emphasize the opportunity for neutrino telescopes to search for dark matter annihilation or decay that originates from a wider density distribution of dark matter throughout the Earth, instead of originating only from the center of the Earth, as is the case in, e.g., Ref. [42].

In this paper, we consider the case of long-lived superheavy dark matter (SHDM) χ with mass in the range of $M_{\chi}=10^7-10^{10}$ GeV. This mass range is chosen to illustrate the capabilities of IceCube to constrain a combination of dark matter density in the Earth and its lifetime in a nearly background-free energy regime. We focus on long-lived, but unstable bosonic dark matter with decays to $\chi \to \nu_{\tau} \bar{\nu}_{\tau}$. We also show results for $\chi \to \nu_{\mu} \bar{\nu}_{\mu}$, and it is straightforward to extrapolate to other decay channels. We take a model independent approach to the origin of the dark matter density profile in the Earth and use two simplified dark

matter density profiles: a uniform density and one that scales with the Earth's density of ordinary matter. We compare IceCube limits on the partial decay width of SHDM decays to neutrinos in the Galactic Center to our limits on the fraction of the Earth's density composed of dark matter times the partial decay width for DM density distribution profiles that include dark matter far from the Earth's core.

The outline of the paper is as follows. In Sec. II, we briefly discuss our assumptions for the dark matter density distributions in the Earth. In Sec. III, we describe the evaluation of the number of events using an approximation of IceCube's acceptance for these events. Section IV shows our estimates of the sensitivity of IceCube to these SHDM decays. The paper wraps up with discussion and conclusions presented in Sec. V.

The large dark matter-nucleon cross sections required for appreciable DM densities away from the Earth's core introduce theoretical challenges associated with unitarity constraints [43]. While not the main focus of this paper, a discussion of the relation between anomalous DM density distributions in the Earth and the DM cross section with nucleons and nuclei, and the relation of astrophysical and cosmological limits to the cross sections required, is included in the Appendix.

II. DARK MATTER IN THE EARTH

Dark matter accumulation in the Earth depends on the Earth's DM collection efficiency and on DM losses through annihilation and decay. With weak interaction scale DM-nucleon cross sections, DM accumulation is hampered by the Earth's low escape velocity $v_{\rm esc}=11.2$ km/s, small compared to the average velocity of the Earth relative to the DM background, $v_{\rm rel} \simeq 220$ km/s for a Maxwellian distribution of velocities. This is in contrast to the solar collection efficiency of DM given $v_{\rm esc}=615$ km/s for the Sun.

Proposals of efficient collection of dark matter rely on strong interactions of dark matter. If the hidden sector is multicomponent and self-interacting, the distribution function is still Maxwellian, but the velocity dispersion depends on the mass spectrum of the hidden sector and could be smaller than $v_{\rm esc}$ [44]. For example, consider a two-component dark matter model with a large mass hierarchy $m_a \ll m_b$. The particles can be taken as two heavy sterile neutrinos charged under a hidden U(1) gauge group. The charges Q_a and Q_b are opposite in sign and satisfy $n_a Q_a + n_b Q_b = 0$, where n_a and n_b are the number densities of the sterile neutrinos. In the Galactic Halo, the dark photon interactions would keep the sterile neutrinos at a common temperature, and so in the proximity of the Earth, we could have $f_{\bigoplus}(v_b) \propto e^{-v_b^2/v_{0,b}^2},$ with a velocity dispersion $v_{0,b} \ll v_{\rm rel}$. Thus, in principle, a large mass hierarchy could allow for both sufficient trapping of particles of type a if $m_p \gtrsim m_a \ll m_b$ and sufficient trapping of particles of type b via self-interaction if $v_{o,b} \ll v_{\rm esc}$. It is clear that even if this toy model can accommodate the data it would require a large amount of fine-tuning.

Another approach is to consider DM with strong interactions with nucleons. For $m_{\chi} \sim 1-10$ GeV with cross sections in the $\sim 10^{-29} - 10^{-26}$ cm² range, Neufeld, Farrar, and McKee [32] have shown that over times much shorter that the age of the Earth $t_{\oplus} = 4.55$ Gyr [45], the "hadronically interacting" dark matter particles equilibrate thermally with the material in the Earth and result in enhancements of the average DM mass density in the Earth relative to its density in the Galactic Plane. For $m_{\gamma} \sim 1$ GeV, the enhancement is $\sim 10^{14}$ times larger than the ambient DM mass density in the Galactic Plane, $\rho_{\rm DM,gal} \simeq 0.5~{\rm GeV/cm^3}$ [46–49], and the DM is distributed throughout the Earth. Dark matter accumulation and slow drift times to the center of the Earth for a range of masses are discussed in Ref. [22]. Direct detection experimental constraints on these DM particles do not apply when the DM does not reach the underground detector or is thermalized such that it cannot provide a sufficient interaction recoil energy to be detected. This is discussed in more detail in the Appendix.

Larger DM masses are also considered in a series of papers on millicharged relics [33–36]. Depending on the fraction of DM composed of virialized millicharged relics, the millicharged dark matter density in the Earth relative to the DM mass density in the Galactic Plane can be comparably enhanced and may be distributed throughout the Earth.

In the simplest approach, one can assume that the dark matter distribution is a consequence of large χA interactions that yield drift times comparable to the age of the Earth. Accounting for viscous drag, cross sections in the range of 10^{-21} – 10^{-14} cm²($m_\chi/10^7$ GeV) are required [22]. Unitarity considerations exclude such SHDM as point particles; however, they can be composite particles [43]. Drift time limits on the cross sections, the subtleties associated with interpreting constraints on such large cross sections, and how they compare to astrophysical and cosmological constraints are outlined in the Appendix.

Rather than referring to a specific model or scenario of DM interactions in the Earth, we rely on experiments to resolve the issue of the DM distribution in the Earth. We assume that there is no dark matter annihilation. The evaporation rate of SHDM should be low [50]. We discuss here the capability of neutrino telescopes to constrain a scenario of efficient dark matter accumulation by the Earth and slow drifting toward the Earth's core through a constraint on the fraction of the Earth's density comprised of DM. We focus on long-lived DM which decays to $\nu_{\tau} + \bar{\nu}_{\tau}$ and $\nu_{\mu} + \bar{\nu}_{\mu}$.

In this paper, we consider dark matter distributed uniformly in the Earth and a density that mirrors the Earth's mass density. In both cases, our starting point is that the dark matter mass within the Earth accounts for ϵ_{ρ} of the Earth's mass. For ease of notation, we define $\rho_{\chi} \equiv \rho_{\rm DM,Earth}$. With this notation, we consider $\rho_{\chi} = \epsilon_{\rho} \rho_{\oplus}^{\rm avg}$, and we consider a

DM density proportional to the Earth's matter density distribution as parametrized in the Preliminary Earth Reference Model (PREM) [51], $\rho_{\chi} = \epsilon_{\rho} \rho_{\rm H}^{\rm PREM}$.

Efficient capture of DM by the Earth allows ϵ_{ρ} to be as large as $\epsilon_{\rho} \sim 10^{-9}$ [22]. For reference, the uncertainty in the mass of the Earth is $\epsilon_{\rho} = 10^{-4}$. The annual net loss of conventional matter from the Earth, primarily hydrogen and helium gas that escapes the atmosphere, is of order $\epsilon_{\rho} \sim 10^{-17}$ per year. Kinetic heating from DM capture in the Earth is of order a few times 10^{-3} TW, independent of mass for SHDM, and much smaller than the upper bound of 20 TW that comes from estimating the heat flow that is not modeled by radioactivity and processes in the Earth's core, given a total internal heat flow of 44 TW [23].

While composite DM is most naturally bosonic, in the case of a multiparticle DM sector with fermion χ , our result can be extended to decays such as $\chi \to \nu H$. In this case, the decay can result in thermal energy release. Conservatively, if we assume that the χ rest mass energy goes into standard model particles upon decay of each DM particle, with the energy given up to heat the Earth, the rate of heating is $\Gamma_{\text{heat}} = m_{\chi} N_{\chi} \Gamma_{\chi}$, where $\tau_{\chi} = 1/\Gamma_{\chi}$, and N_{χ} is the number of DM particles in the Earth. Taking $m_{\chi} N_{\chi} = \epsilon_{\rho} M_{\oplus}$, the heating rate is

$$\Gamma_{\text{heat}} = \epsilon_{\rho} \left(\frac{10^{28} \text{ s}}{\tau_{\chi}} \right) \times 54 \text{ TW} < 20 \text{ TW}.$$
(1)

The constraints below are relevant to $\epsilon_{\rho} \sim 10^{-10}$ and $\tau_{\chi} \sim 10^{28}$ s, so the heating rate of the Earth is not relevant to our scenario.

III. NEUTRINOS FROM DARK MATTER DECAY IN THE EARTH

We evaluate the number of tau (anti)neutrino-induced charged leptons produced in or arriving at a detector a distance d below the surface of the Earth, so a distance $R_D = R_{\oplus} - d$ from the Earth's center, as shown in Fig. 1. We assume that $d \ll R_{\oplus}$. Tau neutrinos come from the decays of DM particles distributed throughout the Earth.

The discussion here focuses on neutrinos. While at lower energies, the neutrino and antineutrino cross sections differ. For the energy range of interest here ($\geq 5 \times 10^6$ GeV), the cross sections are essentially equal [52], so the event rates are also equal. In Sec. IV, all of our results include both neutrino and antineutrino induced events.

We begin with an evaluation of signals of upward-going taus, so DM decays can occur a distance $r \le R_D$ at angles θ_E relative to the direction of the nadir of the detector. We label the line-of-sight distance from the detector to the decaying χ by v, where

$$v^2 = r^2 + R_D^2 - 2rR_D \cos \theta_E.$$
 (2)

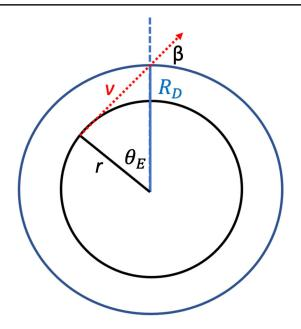


FIG. 1. Dark matter decay a distance r from the Earth's center, with detector at radial distance $R_D = R_{\oplus} - d$, where d is the detector distance below the Earth's surface. The distance from the decay point to the detector is denoted v.

The total number of τ 's that can be detected depends on the DM number density in the Earth, $n_\chi(r) = \rho_{\chi, \rm Earth}(r)/m_\chi$, the total decay probability over the lifetime T_0 of the detector $P_{\chi \to \nu_\tau}(T_0)$, and the probability that the τ is detected, $P^{\nu_\tau \to \tau}$. The probability $P^{\nu_\tau \to \tau}$ depends on the location of the DM decay and on the neutrino energy, determined by the mass of the DM particle. Suppressing the energy dependence, the number of events is

$$N_{\tau} = \int d^3 r n_{\chi}(r) P_{\chi \to \nu_{\tau}}(T_0) P^{\nu_{\tau} \to \tau}(r, \theta_E) \frac{\Delta \Omega_{\rm obs}}{4\pi}. \quad (3)$$

The factor $\Omega_{\rm obs}/(4\pi)$ accounts for the fraction of the isotropic χ decays that arrive at the detector. For a detector with cross sectional area of radius r_d , the fraction χ decays that occur a distance v and have neutrinos that point to the detector is

$$\frac{\Delta\Omega_{\rm obs}}{4\pi} \simeq \frac{r_d^2}{4v^2}.\tag{4}$$

The probability for DM decay to ν_{τ} is

$$P_{\chi \to \nu_{\tau}} = B_{\chi \to \nu_{\tau}} \frac{T_0}{\tau_{\chi}} = B_{\chi \to \nu_{\tau}} \Gamma_{\chi} T_0, \tag{5}$$

and
$$P_{\chi \to \bar{\nu}_{\tau}} = P_{\chi \to \nu_{\tau}}$$
. Here $B_{\chi \to \nu_{\tau}} \equiv B(\chi \to \nu_{\tau} \bar{\nu}_{\tau})$.

In what follows, we use an analytic or semianalytic approximation of $P^{\nu_{\tau} \to \tau}$. For ν_{τ} interactions that occur inside the detection region (labeled with "start"), for example, in IceCube, $P^{\nu_{\tau} \to \tau}$ depends on the neutrino charged current

cross section, Avogadro's number, the length of the detector ℓ , and the density of the detector ρ_{det} . It also depends on the neutrino attenuation S(v) that depends on the location of the DM decay,

$$P^{\nu_{\tau} \to \tau} \simeq S(v) \sigma_{\rm CC} N_A \ell \rho_{\rm det} P_{\rm detect}. \tag{6}$$

The neutrino attenuation factor is approximated by

$$S(v) \simeq \exp(-\sigma_{\rm CC} N_A \rho_{\rm avg,E} v),$$
 (7)

where v, defined in Eq. (2), is a function of r and θ_E . For near surface detectors, almost all of the signal will come from decays in the upper half of the Earth. Consequently, we assign to $\rho_{\text{avg},E}$ the average density of the Earth along a vertical trajectory from decay point r to r_{max} . The quantity P_{detect} is the detection probability. For through-going taus or taus that decay in the detector, P_{detect} depends on the tau lifetime, energy, and the size of the detector.

When τ 's are produced outside of the detector, we use approximate formulas for the tau survival probability once it is produced. We can reasonably approximate the exit probability as discussed in Ref. [53]. We assume that the distribution of tau energy E_{τ}^{i} from the neutrino charged current interaction can be approximated by a δ function with $E_{\tau}^{i}=0.8E_{\nu}$. With continuous energy loss characterized by

$$\left\langle \frac{dE_{\tau}}{dz'} \right\rangle = -b_{\tau}\rho E_{\tau},\tag{8}$$

the distance z'=v-z that the tau propagates relates the initial and final tau energy, where the tau is produced at point z along the chord of length v. A constant energy loss parameter b_{τ} gives a particularly simple form of the probability of the neutrino to produce a tau that arrives at the detector and is detected; this for a detector in water or ice is

$$P^{\nu_{\tau} \to \tau} \simeq \int_{E_{\tau}^{\min}}^{E_{\tau}^{i}} dE_{\tau} S(z) \frac{N_{A} \sigma_{CC}(E_{0})}{b_{\tau} E_{\tau}} \times \exp \left[-\frac{m_{\tau}}{c \tau b_{\tau} \rho_{vv}} \left(\frac{1}{E_{\tau}} - \frac{1}{E_{\tau}^{i}} \right) \right] P_{\text{detect}}(E_{\tau}), \quad (9)$$

where $E_{\tau}^{i} = 0.8E_{0}$, $E_{\tau}^{\min} \geq E_{\tau}^{i} \exp(-b_{\tau}\rho_{w}v)$ for water density ρ_{w} , and $z = v - \ln(E_{\tau}^{i}/E_{\tau})/(b_{\tau}\rho_{\text{avg,E}})$ is the distance the neutrino travels before it interacts to produce a τ with energy E_{τ} . For the taus that do arrive at a detector in water or ice, they are mainly produced in the last 5–10 km of the neutrino trajectory, which except for near vertical angles is water. Thus, we use the water density in the exponential written explicitly in Eq. (9).

For our results, we use

$$b_{\tau} = b_{\tau}(E_{\tau}^{i})$$

= $(1.2 + 0.16 \ln(E_{\tau}^{i}/10^{10} \text{ GeV})) \times 10^{-6} \text{ cm}^{2}/\text{g}, (10)$

for $E_{\tau}^{i} > 10^{8}$ GeV and $b = b(10^{8}$ GeV) for lower energies where, in any case, the decay of the tau dominates over electromagnetic energy loss.

To illustrate how well the approximation of Eq. (9) works, we show a comparison of a Monte Carlo evaluation of $P^{\nu_{\tau} \to \tau}$ (solid curves) to the approximate expression (dashed curves) for three shells of DM decays with $R_D = R_E$ with $P_{\text{detect}} = 1$. In Fig. 2, thin DM density shells are fixed at $r = R_{\oplus} \cos(\beta_{\min})$, where $\beta_{\min} = 15^{\circ}$, 25°, and 30° refer to the minimum angles β relative to the horizon of an Earthemerging tau that comes from a shell of DM decays a distance r from the center of the Earth. These angles correspond to DM shells of distances $0.966R_{\oplus}$, $0.906R_{\oplus}$, and $0.866R_{\oplus}$. As the DM decays are deeper in the Earth, tau neutrino regeneration plays a role. For $\beta_{\min} = 30^{\circ}$, the dotted-dashed curve shows the Monte Carlo result without regeneration processes in which $\nu_{\tau} \to \tau \to \nu_{\tau} \to \tau$ in a series of neutrino interactions and tau decays. The analytic approximation does well neglecting regeneration and will yield conservative bounds on the DM matter density fraction in the Earth, ϵ_o .

For reference, for muon neutrinos that produce muons in neutrino interactions outside of the detector,

$$P^{\nu_{\mu} \to \mu} \simeq \int_{E_{\mu}^{\text{min}}}^{E_{\mu}^{i}} dE_{\mu} S(z) \frac{N_{A} \sigma_{CC}(E_{0})}{b_{\mu} E_{\mu}} P_{\text{detect}}(E_{\mu}), \qquad (11)$$

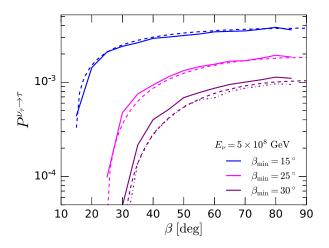


FIG. 2. $P^{\nu_{\tau} \to \tau}$ for neutrinos or antineutrinos with energy 5×10^8 GeV, originating on a shell a distance $r = R_{\oplus} \cos(\beta_{\min})$, as a function of angle β of the trajectory relative to the tangent to the Earth's surface, from Monte Carlo evaluations (solid curve) and the approximate formula in Eq. (9) (dashed curve). The dotted-dashed curve for $\beta_{\min} = 30^{\circ}$ shows the Monte Carlo result without regeneration.

with the energy loss parameter approximated as

$$b_{\mu} = b_{\mu}(E_{\mu}^{i})$$

= $(2.2 + 0.195 \ln(E_{\mu}^{i}/\text{GeV})) \times 10^{-6} \text{ cm}^{2}/\text{g}.$ (12)

Equation (3) shows that the unknown parameters, the DM mass fraction of the Earth ϵ_{ρ} , and the DM lifetime and branching fraction to tau neutrinos through the combination

$$\epsilon_{\rho} \frac{B_{\chi \to \nu_{\tau}}}{\tau_{\gamma}} = \epsilon_{\rho} B_{\chi \to \nu_{\tau}} \Gamma_{\chi}.$$

We set limits on this combination of unknown parameters based on a lack of tau neutrino plus antineutrino events in this energy range. Corresponding limits are set for muon neutrino plus antineutrino events.

IV. DISCOVERY REACH

A. Events in an IceCube-like detector

The IceCube detector with ~1 km³ of instrumented ice can be used to constrain $\epsilon_\rho B_{\chi \to \nu_\tau} \Gamma_\chi$. We approximate IceCube as an isotropic detector of cross sectional area of $\pi (f_D \times 0.5 \text{ km})^2$ and length $\ell = f_D \times 1 \text{ km}$. Thus, the fiducial volume is ~0.8 $f_D^3 \text{ km}^3$. The average detection efficiency over the $T_0 = 10$ years of running time is denoted by ε_{det} .

When signals are through-going tau tracks from taus produced by tau neutrinos and antineutrinos outside of the detector, the integrand of the probability $P^{\nu_{\tau} \to \tau}$ in Eq. (9) has $P_{\text{detect}} = \varepsilon_{\text{det}} \exp[-\ell/(\gamma c \tau_{\tau})]$ accounting for the tau lifetime τ with $\gamma = E_{\tau}/m_{\tau}$. For tracks that convert to showers (decay within IceCube, "decay" events), we take $P_{\text{detect}} = \varepsilon_{\text{det}} (1 - \exp[-\ell/(\gamma c \tau_{\tau})])$ in the integrand of Eq. (9). When neutrinos produce taus inside the detector, we take $P_{\text{detect}} = \varepsilon_{\text{det}}$.

For this energy range of $\nu_{\tau} + \bar{\nu}_{\tau}$, between 5×10^6 and 5×10^9 GeV ($E_{\nu_{\tau}} = E_{\bar{\nu}_{\tau}} = E_0 = m_{\chi}/2$), we set limits on $\epsilon_{\rho} B_{\chi \to \nu_{\tau}} \Gamma_{\chi}$ assuming $f_D = 0.5$ and $\epsilon_{\text{det}} = 1$ to illustrate IceCube's capability to constrain the DM density in the Earth. As noted above, we take the DM mass density distributed uniformly in the Earth according to the Earth's average density, $\rho_{\chi} = \epsilon_{\rho} \rho_{\oplus}^{\text{avg}} = \epsilon_{\rho} (5.5 \text{ g/cm}^3)$ and a distribution that follows the PREM density, $\rho_{\chi} = \epsilon_{\rho} \rho_{\oplus}^{\text{PREM}}$.

As a first demonstration of our results, we show in Fig. 3 the number of events with these approximations of the detector for $\rho_{\chi} = \epsilon_{\rho}(5.5 \text{ g/cm}^3))$, $\epsilon_{\rho} = 10^{-10}$, and $B_{\chi \to \nu_{\tau}} \Gamma_{\chi} = 10^{-28} \text{ s}^{-1}$. The number of events has two types of $m_{\chi} = 2E_0$ dependence. The green curve shows the number of events as a function of m_{χ} for events that start with a ν_{τ} or $\bar{\nu}_{\tau}$ interaction in the detector. The energy dependence associated with the neutrino comes through the neutrino interaction cross section, which grows as

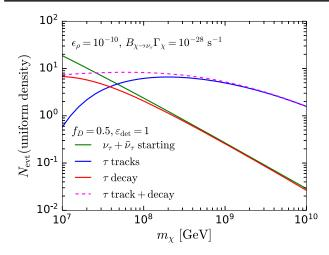


FIG. 3. The number of events for $\nu_{\tau} + \bar{\nu}_{\tau}$ interactions in the detector ($\nu_{\tau} + \bar{\nu}_{\tau}$ starting) and τ 's produced outside the detector in ice that pass through the detector (τ tracks) or decay in the detector (τ decay). We take $\epsilon_{\rho} = 10^{-10}$ for constant density dark matter $\epsilon_{\rho}(5.5 \text{ g/cm}^3)$, $B_{\chi \to \nu_{\tau}} \Gamma_{\chi} = 10^{-28} \text{ s}^{-1}$, detection efficiency $\epsilon_{\text{det}} = 1$, fiducial volume fraction $(f_D)^3 = (0.5)^3$, and observing time of 10 years.

 $\sim E^{0.3}$ with energy and the neutrino attenuation factor which suppresses the $P^{\nu_{\tau} \to \tau}$ as energy increases in Eq. (6). An additional dependence on v in the factor $\Delta\Omega/(4\pi)$ complicates a simple discussion; however, the green line in Fig. 3 demonstrates the dominant dependence on mass in this case. The number of events scales roughly as $\sim 1/m_{\chi}$ because we have fixed $n_{\chi} = \epsilon_{\rho} \rho_{\rm Earth}/m_{\chi}$. An increase in the mass of m_{χ} has a commensurate decrease in n_{χ} that appears in Eq. (3).

With the approximations used here for $P^{\nu_{\tau} \to \tau}$, neglecting neutrino attenuation, it is straightforward to show that at high energy, the number of events for $\nu_{\tau} \to \tau$ outside the detector that have tau decays in the detector equals the number of events for the ν_{τ} to produce a tau directly in the detector. The approximate equality holds at high energy as long as the detection efficiencies are equal for ν_{τ} starting and τ decay events.

The number of events for through-going taus has a different energy behavior than for decaying taus, but the combined number of tau events, shown with the dashed curve, is roughly constant at the lower end of the mass scale, then begins to decrease with increasing mass. At low energies, the probability that a tau is produced outside the detector and makes it into the detector scales with the time dilated decay length $\gamma c \tau$, so it increases with $E_0 = m_\chi/2$. This directly compensates for the decrease in n_χ that scales as $1/m_\chi$. $E_\tau \sim$ a few times 10^8 GeV, so for m_χ at twice the scale, the tau range is modified by electromagnetic energy loss [54] so the range grows more slowly than linearly with energy, thus the turnover in the number of events.

Figures 4 and 5 show the distribution of events coming from dark matter $\chi \to \nu_{\tau} \bar{\nu}_{\tau}$ decays as a function of radial

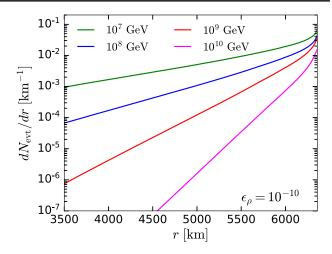


FIG. 4. The number of events for $\nu_{\tau} + \bar{\nu}_{\tau}$ interactions in the detector and tau tracks and decays, all combined, from $\chi \to \nu_{\tau} + \bar{\nu}_{\tau}$ as a function of radius for $\epsilon_{\rho} = 10^{-8}$ and for constant density dark matter $\epsilon_{\rho}(5.5 \text{ g/cm}^3)$, $B_{\chi \to \nu_{\tau}} \Gamma_{\chi} = 10^{-28} \text{ s}^{-1}$, detection efficiency $\epsilon_{\text{det}} = 1$, fiducial volume fraction $(f_D)^3 = (0.5)^3$, and observing time of 10 years.

distance and $\sin \beta$ where β is the angle of the trajectory relative to the tangent to the Earth's surface. We have only considered upward events. Because of neutrino attenuation, the total number of events (starting, tracks, and decays) decreases with energy. Higher energies are dominated by χ decays closer to the detector. Figure 5 shows that except for nearly horizontal incident particles, the angular distribution is nearly isotropic for the upward event rate.

An exclusion region for $\epsilon_{\rho}B_{\chi\to\nu_{\tau}}\Gamma_{\chi}$ that is achievable by an IceCube-like detector is shown in Fig. 6. It is obtained by setting $N_{\rm evt}=2.44$, the number of events associated with a

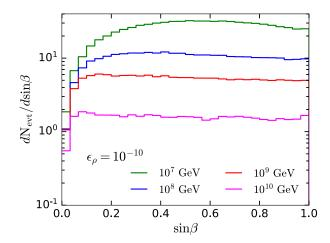


FIG. 5. The number of events for $\nu_{\tau} + \bar{\nu}_{\tau}$ interactions in the detector and tau tracks and decays, all combined, from $\chi \to \nu_{\tau} + \bar{\nu}_{\tau}$ as a function of $\sin \beta$ for $\epsilon_{\rho} = 10^{-10}$ and for constant density dark matter $\epsilon_{\rho}(5.5 \text{ g/cm}^3)$, $B_{\chi \to \nu_{\tau}} \Gamma_{\chi} = 10^{-28} \text{ s}^{-1}$, detection efficiency $\epsilon_{\text{det}} = 1$, fiducial volume fraction $(f_D)^3 = (0.5)^3$, and observing time of 10 years.

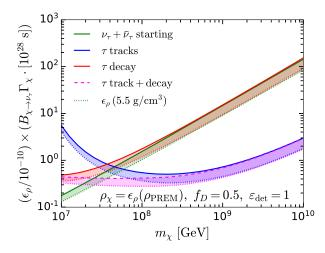


FIG. 6. Constraints on the $(\epsilon_{\rho}/10^{-10}) \times B_{\chi \to \nu_{\tau}} \Gamma_{\chi} [10^{28} \text{ s}]$ for constant density dark matter $\epsilon_{\rho} \times 5.5 \text{ g/cm}^3$ (dotted curves) and for the dark matter density that is proportional to the PREM density model of the Earth (solid and dashed curves) for an isotropic detector in ice with a fiducial volume of $f_D^3 \times 0.8 \text{ km}^3$ for $f_D = 0.5$ and detection efficiency $\varepsilon_{\text{det}} = 1$. The neutrino and antineutrino energies that produce these events are assumed to be $E_0 = m_{\chi}/2 \text{ in } \chi \to \nu_{\tau} \bar{\nu}_{\tau}$. Allowed parameters are below the curves in the figure. An observing time of 10 years is assumed.

90% C.L. limit assuming no background. The regions below the solid curves for each of the detection channels are allowed, for example, for $B_{\chi \to \nu_\tau} \Gamma_\chi = 10^{-28} \ {\rm s}^{-1}$, for $m_\chi = 10^8 \ {\rm GeV}$, $\epsilon_\rho \lesssim 10^{-10}$ if the distribution of dark matter in the Earth mirrors the Earth matter density, scaled by ϵ_ρ . For the low mass region, the tau events will appear as starting events or decays in the detector. At higher masses, the high energy tau track will have a similar energy loss profile in the detector as lower energy muons. We have $b_\tau/b_\mu \simeq 0.08$ for charged lepton energy $10^8 \ {\rm GeV}$, so a $10^8 \ {\rm GeV}$ tau will appear to be a $\sim 8 \times 10^6 \ {\rm GeV}$ muon of the basis of $\langle dE_\tau/dX \rangle$. Better modeling of muon stochastic energy losses [55] may ultimately help distinguish high energy taus from high energy muons.

The density distribution of DM in the Earth is unknown. Figure 7 shows the potential constraints on the contributions to a tau neutrino signal from a 500 km shell of DM. For each 500 km interval in r, a predicted number of events of 2.44 sets the limits shown in the figure.

We show the corresponding results for $\chi \to \nu_\mu \bar{\nu}_\mu$ in Figs. 8 and 9. We set $E_\mu^{\rm min} = 10^7$ GeV to avoid an energy region with background events. The muon track sensitivity is better than the ν_μ starting event sensitivity because the muon range is larger that $f_D \ell = 0.5$ km for the whole range of m_χ shown. For larger m_χ , a higher energy muon neutrino emerges, which in turn produces a higher energy muon with a longer range. The muon range scales as $\sim 1/b_\mu \cdot \ln(E_\mu^i/E_\mu^{\rm min})$. The sensitivity curves are slightly lower for $\chi \to \nu_\mu \bar{\nu}_\mu$ than for $\chi \to \nu_\tau \bar{\nu}_\tau$ for $m_\chi = 10^8$ GeV

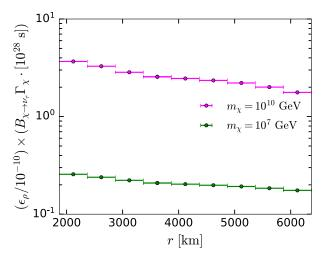


FIG. 7. For two DM masses, constraints on the $\epsilon_{\rho} \times B_{\chi \to \nu_{\tau}} \Gamma_{\chi}$ as in Fig. 6 for constant density dark matter $\epsilon_{\rho} \times 5.5 \text{ g/cm}^3$ for DM in radial shells, for an isotropic detector in ice with a volume of $f_D^3 \times 0.8 \text{ km}^3$ for $f_D = 0.5$, and detection efficiency $\epsilon_{\text{det}} = 1$. The neutrino and antineutrino energies that produce these events are assumed to be $E_0 = m_{\chi}/2$ in $\chi \to \nu_{\tau} \bar{\nu}_{\tau}$. Allowed parameters are below the curves in the figure. An observing time of 10 years is assumed.

because the muon range is larger than the tau range at these energies. For high m_{χ} , the tau range is longer. The relative sensitivities for layers of constant density dark matter in the Earth for $\chi \to \nu_{\mu} \bar{\nu}_{\mu}$ compared to $\chi \to \nu_{\tau} \bar{\nu}_{\tau}$ also show this

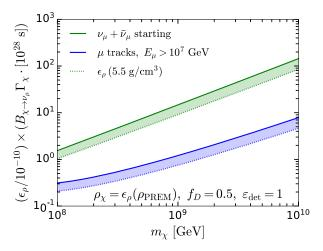


FIG. 8. Constraints on the $(\epsilon_{\rho}/10^{-10}) \times B_{\chi \to \nu_{\mu}} \Gamma_{\chi} [10^{28} \text{ s}]$ for constant density dark matter $\epsilon_{\rho} \times 5.5 \text{ g/cm}^3$ (dotted curves) and for the dark matter density that is proportional to the PREM density model of the Earth (solid and dashed curves) for an isotropic detector in ice with a fiducial volume of $f_D^3 \times 0.8 \text{ km}^3$ for $f_D = 0.5$ and detection efficiency $\epsilon_{\text{det}} = 1$. The neutrino and antineutrino energies that produce these events are assumed to be $E_0 = m_{\chi}/2 \text{ in } \chi \to \nu_{\mu} \bar{\nu}_{\mu}$. Allowed parameters are below the curves in the figure. An observing time of 10 years is assumed, and the muon energy at the detector is required to be above 10^7 GeV .

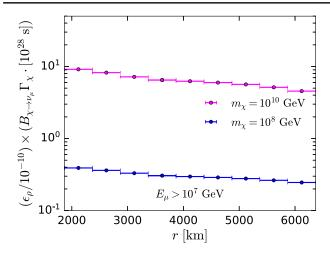


FIG. 9. For two DM masses, constraints on the $\epsilon_{\rho} \times B_{\chi \to \nu_{\mu}} \Gamma_{\chi}$ as in Fig. 8 for constant density dark matter $\epsilon_{\rho} \times 5.5$ g/cm³ for DM in radial shells, for an isotropic detector in ice with a volume of $f_D^3 \times 0.8$ km³ for $f_D = 0.5$, and detection efficiency $\epsilon_{\rm det} = 1$. The neutrino and antineutrino energies that produce these events are assumed to be $E_0 = m_{\chi}/2$ for $\chi \to \nu_{\mu} \bar{\nu}_{\mu}$. Allowed parameters are below the curves in the figure. An observing time of 10 years is assumed, and $E_{\mu} > 10^7$ GeV at the detector.

effect, as seen in the comparison of the results shown for $m_{\gamma} = 10^{10}$ GeV in Figs. 7 and 9.

B. Constraints from the Galactic Center observations

IceCube observations of the Galactic Center (GC) provide an alternative probe of SHDM decay [56]. If the lifetime of the SHDM particle is longer than the age of the Universe, $\tau_{\chi} > t_{\rm U}$, the differential $\nu + \bar{\nu}$ flux per flavor from SHDM decay in a cone of half-angle ψ around the GC, covering a field of view $\Delta\Omega = 2\pi(1-\cos\psi)$, is given by

$$\frac{d\Phi}{dE_{\nu}} = \frac{\Delta\Omega}{4\pi} \mathcal{J}_{\Delta\Omega} \frac{R_{\rm sc} \rho_{\rm DM,gal} \Gamma_{\chi \to \nu\bar{\nu}}}{m_{\chi}} \frac{1}{3} \frac{dN}{dE_{\nu}}, \quad (13)$$

where $dN/dE_{\nu}=2\delta(m_{\chi}/2-E_{\nu})$ is the $\nu+\bar{\nu}$ spectrum produced per decay, $R_{\rm sc}=8.5$ kpc the solar radius circle, $\Gamma_{\chi\to\nu\bar{\nu}}$ the partial decay width to three flavors, $\rho_{\rm DM,gal}$ the normalizing DM density introduced in Sec. II (which is equal to the commonly quoted DM density at $R_{\rm sc}$), and $\mathcal{J}_{\Delta\Omega}$ the average in the field of view (around the GC) of the line-of-sight integration of the DM density, which is found to be

$$\mathcal{J}_{\Delta\Omega} = \frac{2\pi}{\Delta\Omega} \frac{1}{R_{\rm sc} \rho_{\rm DM,gal}} \int_{\cos\psi}^{1} \int_{0}^{l_{\rm max}} \rho(r) dl \, d(\cos\psi'), \quad (14)$$

where $l_{\rm max} = \sqrt{R_{\rm halo}^2 - R_{\rm sc}^2 \sin^2 \psi} + R_{\rm sc} \cos \psi$, and $\rho_{\rm DM}(r)$ is the DM density as a function of the distance from the GC, with $r = \sqrt{R_{\rm sc}^2 - 2lR_{\rm sc}\cos \psi' + l^2}$ [57].

For $R_{\rm halo} \gtrsim 10$ kpc, Eq. (14) barely depends on the size of the halo. The IceCube Collaboration adopted as the benchmark a dark matter distribution which follows the Burkert halo profile [58] with best-fit parameters from [59]. Other halo profiles (e.g., Navarro-Frenk-White [60]) were considered as systematic uncertainties. An in-depth analysis of the uncertainty in the DM distribution and the implications for the potential sensitivity to DM annihilation or decay in the GC appears in Ref. [61].

The null result from IceCube searches can be used to set an upper bound on $d\Phi/dE_{\nu}$, which can be translated into an upper bound on the partial decay width as a function of m_{γ} . The limit from IceCube null results is approximately $B_{\chi \to \nu \bar{\nu}} \Gamma_{\chi} \lesssim 1-2 \times 10^{-28} \text{ s}^{-1}$ [56] for $m_{\chi} \simeq 10^{7}$ GeV, with the exception at the energy of the $\bar{\nu}_e$ Glashow resonance, where the limit is an order of magnitude better. From the nonobservation of upward going neutrinos originated in the decay of SHDM trapped inside the Earth shown in Fig. 6, for $m_{\gamma} = 10^7$ GeV, the limit is $(\epsilon_{\rho}/10^{-10}) \times (B_{\gamma \to \nu_{\tau}} \Gamma_{\gamma}) \lesssim$ $2 \times 10^{-29} \text{ s}^{-1}$. For a nominal value of $\epsilon_{\rho} = 10^{-10}$, this gives $B_{\chi \to \nu_{\tau}} \Gamma_{\chi} \lesssim 2 \times 10^{-29} \ {
m s}^{-1},$ comparable to or better than IceCube's GC all flavor limits. Our calculation of starting events when ν_{τ} interacts in the detector applies equally well to starting events for $\chi \to \nu_e \bar{\nu}_e$ and $\chi \to \nu_\mu \bar{\nu}_\mu$. Limits from muon tracks from $\chi \to \nu_u \bar{\nu}_u$ are more stringent than from starting events. For $m_{\chi} = 10^8$ GeV, $(\epsilon_{\rho}/10^{-10}) \times$ $(B_{\gamma \to \nu_n} \Gamma_{\gamma}) \lesssim 3 \times 10^{-29} \text{ s}^{-1}$. The limit weakens with m_{γ} according to $\sim (m_{\gamma}/10^8 \text{ GeV})^{0.7}$ Should SHDM signals from the GC be observed, ϵ_{ρ} can be extracted.

V. DISCUSSION AND SUMMARY

While not achieved with a specific model, recent interest in DM models that predict that heavy DM will not immediately sink to the center of the Earth have motivated our investigation of signals of dark matter decay from a nonstandard DM density profile in the Earth. Achieving such a distribution of DM throughout the Earth requires large DM cross sections with nuclei, a topic that has been reopened [43] as discussed in the Appendix. While challenging to address astrophysical and cosmological constraints on cross sections together with requirements for DM drift time to the center of the Earth, model dependence leaves open the possibility for unusual DM density profiles. Anomalous events such as those observed by ANITA [38,39] prompt a more expansive consideration of where DM may reside within the Earth. We have investigated the potential for an underground detector like IceCube to constrain the fraction of the Earth's matter density comprised of DM, distributed throughout the Earth, in a scenario where DM has a long lifetime and has a twobody decay to a neutrino and antineutrino, with our main focus on tau neutrino signals.

Our assumptions that the distribution of DM mass is either a fixed fraction of the Earth's density as a function of radius or a uniform density yield similar results. The limits on $(\epsilon_{\rho}/10^{-10})B_{\chi\to\nu_{\tau}}\Gamma_{\chi}$ are within a factor of ~1.6 of each other. The characteristic constraints lie in the range of $(\epsilon_{\rho}/10^{-10})B_{\chi\to\nu_{\tau}}\Gamma_{\chi}\lesssim 3\times 10^{-29}-3\times 10^{-28}~{\rm s}^{-1}~{\rm for}~m_{\chi}\sim 10^{7}-10^{10}~{\rm GeV}.$ For a DM mass range of $10^{8}-10^{10}~{\rm GeV}$, we find that the constraints range between $(\epsilon_{\rho}/10^{-10})B_{\chi\to\nu_{\mu}}\Gamma_{\chi}\lesssim 6\times 10^{-29}-1.4\times 10^{-27}~{\rm s}^{-1}.$ This paper proposes a starting point for measurements of upward-going events, complementary to Galactic Center observations, to constrain $\epsilon_{\rho}\times B_{\chi\to\nu}\Gamma_{\chi}$.

ACKNOWLEDGMENTS

We thank J. Beacom and E. Mayotte for helpful discussions. This work is supported in part by U.S. Department of Energy Grants No. DE-SC-0010113 (M. H. R.) and No. DE-SC-0009913 (I. S.), U.S. National Science Foundation NSF Grant No. PHY-2112527 (L. A. A.), the National Aeronautics and Space Administration NASA Grants No. 80NSSC18K0464 (L. A. A., T. P.), No. 80NSSC18K0246 (J. E., A. V. O.), No. 80NSSC19K0626 (J. F. K.), and No. 17-APRA17-0066 (T. M. V.), the Neil Gehrels Prize Postdoctoral Fellowship (C. G.), and the Fonds de la Recherche Scientifique-FNRS, Belgium, Grant No. 4.4503.19 (A. B.).

APPENDIX: DARK MATTER-NUCLEON CROSS SECTION CONNECTIONS

We have taken a model independent approach in our analysis to constrain $\epsilon_{\rho} \times B_{\chi \to \nu_{\ell}} \Gamma_{\chi}$ with DM decays distributed throughout the Earth. The quantity ϵ_{ρ} depends on the capture rate of DM by the Earth. While there are other more complicated scenarios of DM accumulation that can depend on a complex DM sector as well as DM interaction with nucleons, in this Appendix, we discuss the status of constraints on large DM cross sections that arise when the dominant accumulation of DM is via DM scattering with nucleons and nuclei.

As noted in Sec. II, large cross sections are required to slow the drift of DM to the center of the Earth, thus allowing a distribution of DM outside of the core of the Earth. For large cross sections, the capture rate by the Earth is independent of cross section. For a local dark matter density $\rho_{\rm DM}=0.3~{\rm GeV/cm^3}$ and fraction of local dark matter density that is superheavy, $f_\chi\equiv\rho_\chi/\rho_{\rm DM}$, the capture rate of DM by the Earth is [22,23]

$$C_{\chi}^{\oplus} \simeq 2.45 \times 10^{25} \text{ s}^{-1} \frac{\text{GeV}}{m_{\chi}} f_{\chi}.$$
 (A1)

The SHDM accumulation in the Earth over the age of the Earth $t_{\oplus} \simeq 4.5 \times 10^9$ yr, with the very long DM lifetimes considered here, yields

$$M_{\chi}^{\oplus} = f_{\chi} C_{\chi}^{\oplus} t_{\oplus} m_{\chi} \simeq f_{\chi} (3.5 \times 10^{42} \text{ GeV})$$
$$\simeq f_{\chi} (6 \times 10^{15} \text{ kg}). \tag{A2}$$

This translates to a cross section and lifetime independent result.

$$\epsilon_{\rho} \simeq f_{\gamma} \times 10^{-9},$$
(A3)

given the Earth's mass, $M_{\oplus}=5.97\times 10^{24}$ kg, as long as the χ cross section with nucleons and nuclei are sufficiently large and the lifetime is long compared to t_{\oplus} . Our results which can be scaled to account for any f_{χ} are normalized by $\epsilon_{\rho}=10^{-10}$ where $f_{\chi}=0.1$.

The cross sections required to achieve a cross section independent capture rate depend on how χ interactions with nuclei depend on mass number A. The isotope dependent, spin independent cross sections for SHDM scattering with nucleus A are usually assumed to scale to with a power of A^4 relative to the χ -nucleon cross section. For the definition of $\sigma_{\chi N}$ according to $\sigma_{\chi A} = A^4 \sigma_{\chi N}$, Eq. (A1) is valid for [22,23]

$$\sigma_{\chi N} \gtrsim 6 \times 10^{-32} \text{ cm}^2 \left(\frac{m_{\chi}}{10^7 \text{ GeV}}\right).$$
 (A4)

An important component of the capture rate is DM scattering with iron (A = 56), so the $\sigma_{\chi N}$ is increased by a factor of $\sim 10^7$ to get $\sigma_{\chi A}$.

It has been emphasized, however, that for large $\sigma_{\chi N}$ and $\sigma_{\chi A}$ the DM particle cannot be treated as a point particle [43]. In particular, the assumed model independent scaling relation $\sigma_{\chi A} \propto A^4 \sigma_{\chi N}$ for contact interactions breaks down. For $10^{-31}~{\rm cm}^2 \gtrsim \sigma_{\chi N} \gtrsim 10^{-25}~{\rm cm}^2$, the scaling of $\sigma_{\chi N}$ constraints on lower cross sections to higher cross sections is uncertain, and for cross sections larger than $10^{-25}~{\rm cm}^2$, the DM cannot be a point particle [43].

Composite dark matter with a physical scale larger than the nuclear size is one possibility to overcome the limitations on $\sigma_{\chi N}$. With large intrinsic radii, composite dark matter cross sections with nuclei could be independent of A. Following Ref. [43], we consider an A independent SHDM cross section. We denote this composite dark matter cross section with nuclei and nucleons by $\sigma_c = \sigma_{\chi N} = \sigma_{\chi A}$. The condition on an isotope independent cross section such that Eq. (A1) applies is [22]

TABLE I. Notation to distinguish different treatments of SHDM cross sections with nuclei and free nucleons. Here, the reduced mass of the χA system is $\sim A m_p$ for proton mass m_p .

| Notation | Application for SHDM |
|--|---|
| $\sigma_{\chi N} \ \sigma_{\chi} \ \sigma_{c}$ | Related to $\sigma_{\chi A}$ by $\sigma_{\chi A} \simeq A^4 \sigma_{\chi N}$ Free nucleons $\sigma_{\chi} = \sigma_{\chi p} = \sigma_{\chi n}$ A independent $\sigma_{c} = \sigma_{\chi A} = \sigma_{\chi p}$ |

$$\sigma_c \gtrsim 4 \times 10^{-25} \text{ cm}^2 \left(\frac{m_\chi}{10^7 \text{ GeV}}\right).$$
 (A5)

As emphasized in Ref. [43], the scaling with A of a composite dark matter cross section with nuclei can be model dependent. Constraining a specific composite dark matter model is beyond the scope of this paper. Instead, we use the A^4 dependent result for $\sigma_{\chi N}$ and the A independent result for σ_c to bracket the range of DM cross sections with nucleons and nuclei in the following discussion. We also make the distinction of scattering of SHDM with the protons in hydrogen or with neutrons in the early Universe. The cross section with free nucleons is denoted by σ_{χ} . Table I lists our notation to distinguish SHDM interactions with nucleons/nuclei.

To achieve significant SHDM densities outside of the core of the Earth, cross sections even larger than the lower limits in Eqs. (A4) and (A5) are required. The cross section of DM with nuclei determines the drift velocity, so $\sigma_{\chi N}$ and σ_c can be constrained. For large cross sections, the DM drift toward the center of the Earth is strongly affected by a viscous drag force. Setting the drift time $t_{\rm drift} \gtrsim 10^9$ yr gives [22]

$$\sigma_{\chi N} \gtrsim 10^{-21} \text{ cm}^2 \left(\frac{m_{\chi}}{10^7 \text{ GeV}}\right),$$
 (A6)

for the isotope dependent cross section with nucleons scaled to nuclei, assuming drift times in the Earth's core dominate. The isotope independent limit comes from multiplying by A^4 so

$$\sigma_c \gtrsim 10^{-14} \text{ cm}^2 \left(\frac{m_\chi}{10^7 \text{ GeV}}\right).$$
 (A7)

Thus, Eqs. (A6) for $\sigma_{\chi N}$ and (A7) for σ_c should bracket the minimum SHDM cross sections with protons, σ_{γ} .

At first sight, large $\sigma_{\chi N}$ and σ_c appear to be excluded by cosmological and astrophysical constraints and by terrestrial experiments. However, many of the constraints come assuming long χA interaction lengths. For example, a cross section limited by Eq. (A7) would imply that SHDM interaction lengths are very short, independent of material composition since the target number density scales as 1/A and $m_A = Am_N$. Limits on SHDM from underground

experiments will not apply, as SHDM thermalization in the atmosphere means they cannot not provide the recoils needed for detection in underground experiments. For smaller (but still large) cross sections σ_c where DM energy loss is not complete, constraints from shallow underground detectors have recently been reported [62], but they are limited by SHDM energy loss in the atmosphere and the 6 m.w.e. of cement above the detector. Attenuation of SHDM in the atmosphere does not permit them to make constraints for $\sigma_c \gtrsim 10^{-20} \text{ cm}^2(m_\gamma/10^7 \text{ GeV})$ [62].

We focus the remaining discussion of constraints on σ_{χ} , the cross section of SHDM with protons or very low A nuclei, from astrophysics and cosmology. In astrophysics, some constraints come from limits on heating. One example is the constraint from limits on cooling rates of H I regions in the interstellar medium. The limits are [27]

$$\sigma_{\chi} \lesssim 10^{-16} \text{ cm}^2 \left(\frac{m_{\chi}}{10^7 \text{ GeV}}\right) \frac{1}{f_{\chi}},$$
 (A8)

using the average of the energy loss per nucleon in H I regions, $\lambda = (8.1 \pm 4.8) \times 10^{-14} \ {\rm eV/s}$. More stringent limits on σ_χ have been set based Galactic Halo infall times, so as not to disrupt the normal matter disk of the Milky Way [28,29], on the order of $\sigma_\chi \lesssim 5 \times 10^{-18} \ {\rm cm}^2 (m_\chi/10^7 \ {\rm GeV})$; however, these limits assume $f_\chi = 1$.

DM heating of cold gas clouds near the Galactic Center provide additional constraints [26]. In Ref. [26], limits on $\sigma_{\chi N}$ can be set by requiring that the heating from DM scattering be less than the average volumetric cooling rate of cold gas clouds near the Galactic Center. The limits assumed A^4 scaling, so even with an iron mass fraction in the cloud of $f_{\rm Fe}=0.0014$, DM scattering with iron dominates over DM scattering with hydrogen by a factor of 4×10^4 . For reference, depending on the cloud, cloud model, and metallicity, $\sigma_{\chi N}$ is constrained to be approximately

$$\sigma_{\chi N} \lesssim (2 \times 10^{-25} - 2 \times 10^{-22}) \text{ cm}^2 \left(\frac{m_{\chi}}{10^7 \text{ GeV}}\right) \frac{1}{f_{\chi}}.$$
 (A9)

It is assumed that the DM loses at most half of its kinetic energy in transit to the center of the cold gas cloud, a distance of order $R \sim 10$ pc. This means that for $\sigma_{\chi N}$ larger than $10^{-18} - 4 \times 10^{-16}$ cm², the bounds are not valid.

Following the same constraints, one can determine the corresponding limits on $\sigma_c \simeq \sigma_\chi$ with the volumetric cooling limit. The σ_χ cross section is approximately σ_c for these gas clouds because $f_H = 0.71$, in contrast to the Earth which is more than 1/3 iron by mass. The range of upper bounds from cooling limits is

$$\sigma_{\chi} \simeq \sigma_{c} \lesssim (3 \times 10^{-21} - 6 \times 10^{-18}) \text{ cm}^{2} \left(\frac{m_{\chi}}{10^{7} \text{ GeV}}\right) \frac{1}{f_{\chi}}.$$
(A10)

The approximations break down for $\sigma_c \gtrsim (6 \times 10^{-14} - 5 \times 10^{-13})$ cm². The most stringent limits come from the coldest cloud modeled, labeled as "preliminary" because of on-going characterization of the average cloud temperature. This means that the interactions and energy loss occur on the outer edges of the cold gas clouds where the limits are not applicable. It is noted in Ref. [26] that the gas clouds have hot exteriors, with volumetric cooling rates as much as two to three orders of magnitude larger than the average for the cloud. Dedicated modeling of DM heating of the clouds for large cross sections may be required [26].

Constraints on dark matter cross sections with nuclei from big bang nucleosynthesis come primarily from DM inelastic, rather than elastic, scattering with deuterium. The constraint on the DM deuterium break-up cross section is very weak [25], in any case. Constraints from the flux of gamma rays from cosmic ray interactions with DM [25] are not clearly applicable here, as the necessary interaction is one that produces π^0 's that decay to photons, not the elastic cross section we discuss here.

Cosmological limits are the most constraining of the DM-baryon cross section σ_{χ} . Cosmological constraints are based on modeling density perturbations in the early Universe with the inclusion of DM-baryon interactions. Limits from data from the Planck satellite and Sloan Digital Sky Survey yield [30]

$$\sigma_{\chi} \lesssim 5 \times 10^{-20} \text{ cm}^2 \left(\frac{m_{\chi}}{10^7 \text{ GeV}} \right),$$
 (A11)

assuming all of the dark matter is superheavy. Recently, a new evaluation of constraints from modeling the cosmic microwave background and baryon acoustic oscillations (CMB + BAO) yield [31]

$$\sigma_{\chi} \lesssim 8 \times 10^{-22} \text{ cm}^2 \left(\frac{m_{\chi}}{10^7 \text{ GeV}}\right) \text{ for } f_{\chi} = 1,$$
 (A12)

$$\sigma_{\chi} \lesssim 2 \times 10^{-19} \text{ cm}^2 \left(\frac{m_{\chi}}{10^7 \text{ GeV}} \right) \text{ for } f_{\chi} = 0.01. \quad \text{(A13)}$$

These CMB + BAO constraints are among the most stringent on DM-baryon cross sections.

A DM-baryon cross section of $\sigma_{\chi} \sim 10^{-20}$ cm² would permit efficient capture of SHDM by the Earth such that C_{χ}^{\oplus} is independent of the cross section. With $f_{\chi} \sim 0.01$ –0.1, such a large cross section is acceptable from the astrophysical and cosmological points of view. A sufficiently long Earth drift time for SHDM to allow for a DM distribution throughout the Earth is more difficult to achieve. The breakdown of the A^4 scaling relation between $\sigma_{\chi N}$ and $\sigma_{\chi A}$ make it difficult to conclusively exclude or admit $\sigma_{\chi} \sim 10^{-20}$ cm², absent a specific DM composite model. Furthermore, given the very slow drift velocities, a more complete treatment of Earth dynamics including convection in the mantle may be required.

- [13] M. G. Aartsen *et al.* (IceCube Collaboration), Search for annihilating dark matter in the Sun with 3 years of IceCube data, Eur. Phys. J. C 77, 146 (2017); Erratum, Eur. Phys. J. C 79, 214 (2019).
- [14] M. G. Aartsen *et al.* (IceCube Collaboration), Search for neutrinos from decaying dark matter with IceCube, Eur. Phys. J. C **78**, 831 (2018).
- [15] G. Renzi (IceCube Collaboration), Search for dark matter annihilation in the center of the Earth with 8 years of

^[1] E. W. Kolb and M. S. Turner, *The Early Universe*, 1st ed. (CRC Press, Boca Raton, 1990), 10.1201/9780429492860.

^[2] G. Bertone, D. Hooper, and J. Silk, Particle dark matter: Evidence, candidates and constraints, Phys. Rep. 405, 279 (2005).

^[3] J. L. Feng, Dark matter candidates from particle physics and methods of detection, Annu. Rev. Astron. Astrophys. **48**, 495 (2010).

^[4] T. M. Undagoitia and L. Rauch, Dark matter direct-detection experiments, J. Phys. G 43, 013001 (2016).

^[5] J. M. Gaskins, A review of indirect searches for particle dark matter, Contemp. Phys. **57**, 496 (2016).

^[6] B. Penning, The pursuit of dark matter at colliders—an overview, J. Phys. G 45, 063001 (2018).

^[7] S. Rappoccio, The experimental status of direct searches for exotic physics beyond the standard model at the Large Hadron Collider, Rev. Phys. 4, 100027 (2019).

^[8] O. Buchmueller, C. Doglioni, and L. T. Wang, Search for dark matter at colliders, Nat. Phys. **13**, 217 (2017).

^[9] A. Gould, Resonant enhancements in WIMP capture by the earth, Astrophys. J. **321**, 571 (1987).

^[10] A. Gould, Cosmological density of WIMPs from solar and terrestrial annihilations, Astrophys. J. 388, 338 (1992).

^[11] A. R. Zentner, High-energy neutrinos from dark matter particle self-capture within the sun, Phys. Rev. D 80, 063501 (2009).

^[12] A. H. G. Peter, Dark matter in the solar system I: The distribution function of WIMPs at the Earth from solar capture, Phys. Rev. D **79**, 103531 (2009).

- IceCube data, *Proc. Sci.*, ICRC2019 (2020) 541 [arXiv: 1908.07255].
- [16] A. Albert *et al.* (ANTARES, IceCube Collaboration), Combined search for neutrinos from dark matter self-annihilation in the Galactic Center with ANTARES and IceCube, Phys. Rev. D **102**, 082002 (2020).
- [17] S. Chang, C. Coriano, and A. E. Faraggi, Stable superstring relics, Nucl. Phys. B477, 65 (1996).
- [18] V. A. Kuzmin and I. I. Tkachev, Ultrahigh-energy cosmic rays and inflation relics, Phys. Rep. 320, 199 (1999).
- [19] D. J. H. Chung, P. Crotty, E. W. Kolb, and A. Riotto, On the gravitational production of superheavy dark matter, Phys. Rev. D 64, 043503 (2001).
- [20] K. Griest and M. Kamionkowski, Unitarity Limits on the Mass and Radius of Dark Matter Particles, Phys. Rev. Lett. 64, 615 (1990).
- [21] M. G. Aartsen *et al.* (IceCube Collaboration), First search for dark matter annihilations in the Earth with the IceCube Detector, Eur. Phys. J. C 77, 82 (2017).
- [22] J. F. Acevedo, J. Bramante, A. Goodman, J. Kopp, and T. Opferkuch, Dark matter, destroyer of worlds: Neutrino, thermal, and existential signatures from black holes in the Sun and Earth, J. Cosmol. Astropart. Phys. 04 (2021) 026.
- [23] G. D. Mack, J. F. Beacom, and G. Bertone, Towards closing the window on strongly interacting dark matter: Far-reaching constraints from Earth's heat flow, Phys. Rev. D **76**, 043523 (2007).
- [24] K. K. Boddy and V. Gluscevic, First cosmological constraint on the effective theory of dark matter-proton tnteractions, Phys. Rev. D 98, 083510 (2018).
- [25] R. H. Cyburt, B. D. Fields, V. Pavlidou, and B. D. Wandelt, Constraining strong baryon dark matter interactions with primordial nucleosynthesis and cosmic rays, Phys. Rev. D 65, 123503 (2002).
- [26] A. Bhoonah, J. Bramante, F. Elahi, and S. Schon, Galactic Center gas clouds and novel bounds on ultralight dark photon, vector portal, strongly interacting, composite, and super-heavy dark matter, Phys. Rev. D 100, 023001 (2019).
- [27] R. S. Chivukula, A. G. Cohen, S. Dimopoulos, and T. P. Walker, Bounds on Halo Particle Interactions From Interstellar Calorimetry, Phys. Rev. Lett. 65, 957 (1990).
- [28] G. D. Starkman, A. Gould, R. Esmailzadeh, and S. Dimopoulos, Opening the window on strongly interacting dark matter, Phys. Rev. D **41**, 3594 (1990).
- [29] P. Natarajan, A. Loeb, J.-P. Kneib, and I. Smail, Constraints on the collisional nature of the dark matter from gravitational lensing in the cluster a2218, Astrophys. J. Lett. 580, L17 (2002).
- [30] C. Dvorkin, K. Blum, and M. Kamionkowski, Constraining dark matter-baryon scattering with linear cosmology, Phys. Rev. D 89, 023519 (2014).
- [31] M. A. Buen-Abad, R. Essig, D. McKeen, and Y.-M. Zhong, Cosmological constraints on dark matter interactions with ordinary matter, arXiv:2107.12377.
- [32] D. A. Neufeld, G. R. Farrar, and C. F. McKee, Dark matter that interacts with baryons: Density distribution within the Earth and new constraints on the interaction cross-section, Astrophys. J. 866, 111 (2018).
- [33] M. Pospelov and H. Ramani, Earth-bound millicharged relics, Phys. Rev. D 103, 115031 (2021).

- [34] M. Pospelov, S. Rajendran, and H. Ramani, Metastfable nuclear isomers as dark matter accelerators, Phys. Rev. D 101, 055001 (2020).
- [35] B. Lehnert, H. Ramani, M. Hult, G. Lutter, M. Pospelov, S. Rajendran, and K. Zuber, Search for Dark Matter Induced Deexcitation of ¹⁸⁰Ta^m, Phys. Rev. Lett. **124**, 181802 (2020).
- [36] S. Rajendran and H. Ramani, A composite solution to the neutron bottle anomaly, Phys. Rev. D 103, 035014 (2021).
- [37] L. A. Anchordoqui, V. Barger, J. G. Learned, D. Marfatia, and T. J. Weiler, Upgoing ANITA events as evidence of the CPT symmetric universe, Lett. High Energy Phys. 1, 13 (2018).
- [38] P. W. Gorham *et al.* (ANITA Collaboration), Characteristics of Four Upward-Pointing Cosmic-Ray-Like Events Observed with ANITA, Phys. Rev. Lett. **117**, 071101 (2016).
- [39] P. W. Gorham *et al.* (ANITA Collaboration), Observation of an Unusual Upward-Going Cosmic-Ray-Like Event in the Third Flight of ANITA, Phys. Rev. Lett. **121**, 161102 (2018).
- [40] L. A. Anchordoqui, Ultra-high-energy cosmic rays, Phys. Rep. 801, 1 (2019).
- [41] P. W. Gorham *et al.* (ANITA Collaboration), Unusual Near-Horizon Cosmic-Ray-Like Events Observed by ANITA-IV, Phys. Rev. Lett. **126**, 071103 (2021).
- [42] J. L. Feng, J. Smolinsky, and P. Tanedo, Dark photons from the center of the earth: Smoking-gun signals of dark matter, Phys. Rev. D 93, 015014 (2016); Erratum, Phys. Rev. D 96, 099901 (2017).
- [43] M. C. Digman, C. V. Cappiello, J. F. Beacom, C. M. Hirata, and A. H. G. Peter, Not as big as a barn: Upper bounds on dark matter-nucleus cross sections, Phys. Rev. D 100, 063013 (2019).
- [44] R. Foot, Hidden sector dark matter explains the DAMA, CoGeNT, CRESST-II and CDMS/Si experiments, Phys. Rev. D 88, 025032 (2013).
- [45] C. Patterson, G. Tilton, and M. Inghram, Age of the earth, Science **121**, 69 (1955).
- [46] O. Bienaymé *et al.*, Weighing the local dark matter with RAVE red clump stars, Astron. Astrophys. **571**, A92 (2014).
- [47] T. Piffl *et al.*, Constraining the Galaxy's dark halo with RAVE stars, Mon. Not. R. Astron. Soc. **445**, 3133 (2014).
- [48] C. F. McKee, A. Parravano, and D. J. Hollenbach, Stars, gas, and dark matter in the solar neighborhood, Astrophys. J. 814, 13 (2015).
- [49] S. Sivertsson, H. Silverwood, J. I. Read, G. Bertone, and P. Steger, The localdark matter density from SDSS-SEGUE G-dwarfs, Mon. Not. R. Astron. Soc. 478, 1677 (2018).
- [50] R. Garani and S. Palomares-Ruiz, Evaporation of dark matter from celestial bodies, arXiv:2104.12757.
- [51] A. M. Dziewonski and D. L. Anderson, Preliminary reference earth model, Phys. Earth Planet, Inter. 25, 297 (1981).
- [52] R. Gandhi, C. Quigg, M. H. Reno, and I. Sarcevic, Neutrino interactions at ultrahigh-energies, Phys. Rev. D 58, 093009 (1998).
- [53] S. I. Dutta, Y. Huang, and M. H. Reno, Tau neutrino propagation and tau energy loss, Phys. Rev. D 72, 013005 (2005).
- [54] S. I. Dutta, M. H. Reno, I. Sarcevic, and D. Seckel, Propagation of muons and taus at high-energies, Phys. Rev. D 63, 094020 (2001).

- [55] R. Abbasi et al. (IceCube Collaboration), A muon-track reconstruction exploiting stochastic losses for largescale Cherenkov detectors, J. Instrum. 16, P08034 (2021).
- [56] M. G. Aartsen *et al.* (IceCube Collaboration), Search for neutrinos from decaying dark matter with IceCube, Eur. Phys. J. C 78, 831 (2018).
- [57] S. Palomares-Ruiz, Model-independent bound on the dark matter lifetime, Phys. Lett. B 665, 50 (2008).
- [58] A. Burkert, The Structure of dark matter halos in dwarf galaxies, Astrophys. J. Lett. **447**, L25 (1995).

- [59] F. Nesti and P. Salucci, The dark matter halo of the Milky Way, AD 2013, J. Cosmol. Astropart. Phys. 07 (2013) 016.
- [60] J. F. Navarro, C. S. Frenk, and S. D. M. White, The structure of cold dark matter halos, Astrophys. J. **462**, 563 (1996).
- [61] C. Guépin, R. Aloisio, L. A. Anchordoqui, A. Cummings, J. F. Krizmanic, A. V. Olinto, M. H. Reno, and T. M. Venters, Indirect dark matter searches at ultrahigh energy neutrino detectors, Phys. Rev. D 104, 083002 (2021).
- [62] C. V. Cappiello, J. I. Collar, and J. F. Beacom, New experimental constraints in a new landscape for composite dark matter, Phys. Rev. D 103, 023019 (2021).