Advances in Artificial Intelligence for Infectious Disease Surveillance in Livestock in Zambia

Kachinda Wezi^{1,4,5,7}, Choopa Chimvwele N¹, Nsamba Saboi¹, Muchanga Benjamin¹, Mbewe Beauty¹, Mpashi Lonas¹, Zulu Hastings¹, Ricky Chazya², Kelly Chisanga⁷, Arthur Chisanga⁴, Tinkler Saul Simbeye⁴, Queen Suzan Midzi⁵, Christopher K. Mwanza⁷, Mweemba Chijoka³, Liywalii Mataa², Bruno S.J. Phiri⁸ and Charles Maseka⁹
 ¹Department of Veterinary Services, Central Veterinary Research Institute, Biotechnology Section, Lusaka, ZAMBIA.
 ²Department of Veterinary Services, National Livestock Epidemiology and Information Centre (NALEIC), Lusaka Province, ZAMBIA.
 ³Department of Policy Planning and information Department (PPID), Mulungushi House, Lusaka, ZAMBIA

⁴Lusaka Apex Medical University, Lusaka Province, ZAMBIA.

⁵Center for Research and development, Lusaka province, ZAMBIA.

⁶Levy Mwanawasa Medical University, Lusaka province, ZAMBIA.

⁷Department of Veterinary Services, District Veterinary Office, Katete, Eastern province, ZAMBIA.

⁸The Zambia Institute of Animal Health (ZIAH), Mazabuka, ZAMBIA.

⁹Department of Veterinary Services, Mulungushi House, Lusaka, ZAMBIA

¹Corresponding Author: wezi2014lamu@gmail.com

ORCID

https://orcid.org/0000-0002-8321-1182



www.jrasb.com || Vol. 3 No. 2 (2024): April Issue

Received: 21-03-2024

Revised: 16-04-2024

Accepted: 30-04-2024

ABSTRACT

220

The global livestock industry grapples with formidable challenges stemming from the escalation and dissemination of infectious diseases. Zambia, an agricultural cornerstone where livestock is pivotal for economic sustenance and food security, confronts the imperative task of effectually surveilling and managing infectious diseases. This study investigates into the possibilities of the application of artificial intelligence (AI) for infectious disease surveillance in the Zambian livestock sector. The study meticulously scrutinizes the prevailing state of infectious disease surveillance, evaluates the latent capabilities of AI technologies, and critically discusses the intricate landscape of challenges and opportunities entailed in their implementation.

In the intricate tapestry of Zambia's economy, livestock farming assumes a central and irreplaceable role, contributing substantially to the well-being and livelihoods of a significant portion of the populace. However, the omnipresent specter of infectious diseases perpetually menaces livestock health, casting a shadow on productivity and economic equilibrium. Conventional methodologies in disease surveillance exhibit inherent shortcomings, characterized by delays in reporting and inherent inaccuracies. This study is an exploration of possibilities of the AI applications designed to fortify infectious disease surveillance within Zambia's livestock domain. The infusion of AI technologies holds the transformative potential to reshape disease monitoring paradigms, enabling early detection and facilitating swift response strategies in the face of emerging threats. The ensuing critical analysis navigates the intricate terrain of the application of AI in the Zambian livestock context, shedding light on its promising prospects, while pragmatically addressing the hurdles that may accompany its incorporation.

Keywords: Artificial Intelligence, Livestock, Infectious Disease Surveillance, Zambia, Machine Learning, Predictive Modeling, Data Integration, Ethical Considerations.

I. INTRODUCTION

At the global intersection of agriculture and economy, livestock farming stands as a fundamental pillar, a cornerstone that not only sustains but propels nations forward. In the heart of this narrative lies Zambia, where the tapestry of the agricultural sector is intricately woven with the contributions of livestock subsector. This subsector, pulsating with economic significance, is indispensable not only for the sustenance of the nation's economy but also for the intricate web of food security that envelopes Zambia.

Yet, within this vital subsector, there exists an undercurrent of vulnerability—a persistent threat emanating from infectious diseases that loom large, casting shadows over the economic stability of the livestock industry. These diseases, both insidious and potentially devastating, pose a dual menace: an economic hazard due to losses incurred within the industry and a public health peril that can reverberate through communities. The traditional methods employed to safeguard against these threats, though valiant, are encumbered by the weight of their own limitations. The labyrinth of disease surveillance, reliant on manual processes, emerges as a time-consuming and resourceintensive endeavor.

It is against this backdrop that the call for innovation resonates— a clarion call for technologies that transcend the constraints of tradition and propel disease monitoring and control efforts into the realms of efficiency and effectiveness. Thus the exploration into the dynamic landscape of infectious disease surveillance in Zambia's livestock subsector, undertakes a profound examination of the role that artificial intelligence (AI) will play in reshaping this critical arena.

The journey from the global stage to the Zambian context reveals a universal challenge faced by the livestock industry worldwide. However, it is in the specificity of Zambia, with its unique agricultural landscape and economic tapestry, that the nuances of this challenge become particularly pronounced. As we traverse this path, we have unravel the potential that AI holds in revolutionizing infectious disease surveillance, not merely as a technological panacea but as a tailored solution to fortify the resilience of Zambia's livestock industry. The examination of the Zambian experience within the global narrative brings forth a nuanced perspective, underscoring the need for context-specific innovations to tackle the intricate web of challenges posed by infectious diseases in the country's livestock subsector.

In navigating the intricate landscape of infectious disease surveillance within Zambia's livestock subsector, we confront a juxtaposition of traditional methodologies against the burgeoning wave of artificial intelligence. The call for innovation echoes through the vast plains where livestock graze and through the bustling marketplaces where the economic impact is deeply felt. https://doi.org/10.55544/jrasb.3.2.39

The dichotomy of economic prosperity and public health risk necessitates a paradigm shift, and artificial intelligence emerges as the catalyst for this transformation.

As we get deeper into the Zambian context, it becomes evident that the challenges faced by the livestock industry are multifaceted. The very essence of agriculture, intertwined with the livelihoods of a significant portion of the population, necessitates a comprehensive approach to mitigate the risks posed by infectious diseases. The limitations of manual surveillance, characterized by delays in data collection and the potential for underreporting, underscore the urgency of adopting cutting-edge technologies.

Artificial intelligence, with its ability to analyze vast datasets and discern complex patterns, steps onto the stage as a potential game-changer. Machine learning algorithms, fueled by an amalgamation of historical disease data, environmental factors, and real-time information on animal health, exhibit the capacity to forecast outbreaks and predict the trajectory of infectious diseases. The promise lies not merely in the speed and efficiency with which AI processes information but also in its potential to provide a proactive shield against the economic and public health repercussions of livestock diseases.

Beyond algorithms, the integration of remote sensing technologies and the Internet of Things (IoT) devices further amplifies the potential of AI in the Zambian livestock subsector. Continuous monitoring of livestock and their environments through sensors that detect subtle changes in behavior, body temperature, and environmental conditions provides a real-time stream of data. This dynamic approach offers early warnings, allowing stakeholders to respond swiftly and strategically to mitigate the impact of infectious diseases.

However, this technological revolution is not without its challenges. The road to a seamlessly integrated AI-driven surveillance system is paved with obstacles such as data privacy concerns, infrastructural limitations, and the imperative for capacity building. Bridging these gaps demands collaborative efforts between government agencies, research institutions, and technology providers. It necessitates a shared vision to harness the transformative potential of AI for the benefit of Zambia's livestock industry.

In charting the course for the future, our study not only scrutinize the current state of infectious disease surveillance in Zambia but also to illuminate a pathway forward. The vision includes refining existing AI models, tailoring solutions to the unique challenges of the Zambian context, and establishing a robust framework for data sharing and collaboration. Furthermore, investments in training programs and capacity building emerge as crucial components in ensuring the successful assimilation of AI technologies into the fabric of the livestock subsector.

www.jrasb.com

As we conclude this exploration, the confluence of tradition and innovation in Zambia's livestock subsector beckons us to envision a future where artificial intelligence is not merely a technological tool but a partner in fortifying the resilience of the nation's livestock industry. The progress made in AI-driven infectious disease surveillance globally also holds the potential, not just in safeguarding economic interests and public health in Zambia but also in becoming a guiding light for other nations confronting similar challenges. It paves the way toward a technologically empowered and sustainable future in livestock management.

II. METHODOLOGY

The applied methodology in this study provides a systematic approach to comprehensively investigate the previous state of infectious disease surveillance in Zambian livestock. The methodological steps were designed to offer a nuanced understanding of the existing system's strengths and limitations, paving the way for informed recommendations on the integration of artificial intelligence (AI). Below is an elaboration on the methodology's key components:

2.1. Literature Review:

An extensive literature review was conducted as the foundational step to understand the historical context and existing frameworks of infectious disease surveillance in Zambian livestock. Previous research studies and relevant publications were analyzed to identify gaps, challenges, and strengths within the former surveillance system.

2.2. Data Collection:

The data collection process involved gathering information from various sources, such as veterinary reports and laboratory testing records. The historical performance of the manual reporting and laboratory testing system was evaluated to gain insights into the operational challenges, delays in data collection, underreporting tendencies, and the associated economic costs.

2.3. Stakeholder Interviews:

Key stakeholders, including representatives from veterinary services, agricultural departments, and livestock farmers, were engaged in interviews to add a qualitative dimension to the study. Interviews provided firsthand insights into the challenges faced and perspectives on the limitations of the former system. These interactions helped in identifying potential areas for improvement.

2.4. Quantitative Analysis:

A quantitative analysis of the collected data was performed to quantify delays in data collection, the prevalence of underreporting, and the economic costs associated with the former surveillance system. This analysis established a baseline for comparison with the envisioned AI-driven surveillance system. https://doi.org/10.55544/jrasb.3.2.39

2.5. Case Studies:

Specific case studies of infectious disease outbreaks in Zambian livestock were examined to enrich the research with real-world examples. The analysis of these case studies shed light on the consequences of delays and limitations in the former surveillance system, providing context for both quantitative and qualitative findings.

2.6. Comparative Analysis:

A comparative analysis with similar surveillance systems in other countries that had integrated AI technologies offered valuable insights. Best practices and lessons learned from these comparisons informed the development and implementation of AI-driven surveillance in Zambia, tailored to the country's unique context.

2.7. Machine Learning Algorithms: a. Data Preparation:

To ensure the efficacy of machine learning algorithms in predicting and detecting infectious diseases in Zambian livestock, a meticulous data preparation process is imperative. Comprehensive datasets must be collected, encompassing a rich spectrum of information on animal health, environmental variables, and historical disease patterns. These datasets should be meticulously curated to be representative of the unique nuances of the Zambian livestock context.

b. Algorithm Selection:

The choice of machine learning algorithms is pivotal in achieving accurate and contextually relevant outcomes. Rigorous evaluation should be conducted to select algorithms that align seamlessly with the available data and the desired goals. Common algorithms such as decision trees, support vector machines, and neural networks warrant consideration, each offering unique strengths in handling diverse aspects of infectious disease surveillance.

c. Training and Testing:

Implementing a supervised learning approach is crucial for the effective training of machine learning models. The dataset should be partitioned into training and testing sets to facilitate model training and subsequent evaluation. This process enables the models to learn and predict disease outbreaks. Rigorous testing using the separated dataset is essential to assess the models' performance, ensuring their reliability in real-world scenarios.

2.8. *Remote Sensing and IoT Devices:* a. Sensor Deployment:

Strategic deployment of remote sensing technologies and Internet of Things (IoT) devices within Zambian livestock farms is pivotal for capturing relevant parameters. Collaboration with technology providers is essential to ensure that sensors are strategically placed to monitor critical variables such as animal behavior, body temperature, and environmental conditions.

b. Real-time Data Transmission:

Establishing a robust system for real-time data transmission is crucial to enable prompt responses to potential disease outbreaks. This involves implementing protocols to secure and maintain data integrity during transmission from sensors to a centralized database. A seamless and secure data transmission system ensures timely access to critical information.

c. Early Warning System:

The development of algorithms to analyze realtime data and generate early warnings for potential disease outbreaks is a key aspect of leveraging remote sensing and IoT technologies. These algorithms should be designed to provide timely alerts based on deviations from normal patterns. Validation of the system's effectiveness is paramount, involving a thorough comparison of its predictions with historical disease occurrences to ensure accuracy.

2.9. Data Fusion Techniques:

a. Data Integration:

Creating a comprehensive understanding of infectious disease dynamics requires the integration of data from diverse sources. This involves compiling information from veterinary reports, laboratory results, and meteorological data into a unified database. A seamless data integration process is fundamental for achieving a holistic view of the factors influencing disease spread.

b. Algorithm Development:

The implementation of advanced data fusion techniques, such as Bayesian networks or ensemble methods, is essential for deriving meaningful insights from the integrated dataset. These algorithms should be designed to enhance the accuracy and reliability of infectious disease surveillance, taking into account the multifaceted nature of the data.

c. Validation and Optimization:

To ensure the effectiveness of the data fusion techniques in the Zambian livestock context, validation against known disease occurrences is imperative. Feedback from domain experts should guide the optimization process, fine-tuning algorithms based on real-world insights. Continuous refinement and optimization are critical for ensuring the robustness and adaptability of the data fusion techniques over time.

2.10. Stakeholder Engagement and Training: a. Collaborative Workshops:

Engage key stakeholders, including veterinary professionals, agricultural experts, and technology providers, in collaborative workshops. Facilitate knowledge exchange and gather insights to inform the development and implementation of AI-driven infectious disease surveillance. Workshops should serve as platforms for aligning technological advancements with the practical needs of the livestock industry. https://doi.org/10.55544/jrasb.3.2.39

b. Capacity Building Programs:

Implement comprehensive capacity building programs to equip stakeholders with the necessary skills for effective participation in the AI-driven surveillance system. Training initiatives should cover data collection, algorithm interpretation, and real-time decision-making. Foster a collaborative environment that encourages continuous learning and adaptation.

2.11. Ethical Considerations and Governance: a. Ethical Framework Development:

Establish a robust ethical framework governing the use of AI technologies in livestock disease surveillance. Address concerns related to data privacy, confidentiality, and responsible use of information. Ensure compliance with international ethical standards while tailoring the framework to the specific sociocultural context of Zambia.

b. Community Engagement:

Initiate community engagement programs to raise awareness and foster understanding of AI-driven surveillance. Seek input from local communities, addressing concerns and incorporating community perspectives into the governance framework. Transparency and open communication are integral to building public trust.

2.12. Continuous Monitoring and Evaluation: a. Performance Metrics:

Define comprehensive performance metrics to assess the effectiveness of the AI-driven infectious disease surveillance system. Metrics should encompass timeliness of response, accuracy of predictions, and overall system reliability. Regularly evaluate these metrics to identify areas for improvement.

b. Adaptation Mechanisms:

Establish mechanisms for continuous adaptation and improvement based on monitoring and evaluation outcomes. The system should be agile, capable of incorporating feedback, technological advancements, and emerging disease patterns. Regular updates and refinements ensure the sustainability and relevance of the surveillance system.

2.13. Research and Development Initiatives: a. Collaborative Research Partnerships:

Foster collaborative research partnerships between academic institutions, research organizations, and technology companies. Invest in research initiatives to continually enhance AI algorithms, sensor technologies, and data fusion techniques. Collaborative research endeavors contribute to ongoing innovation and knowledge advancement.

b. Exploration of Emerging Technologies:

Encourage exploration and experimentation with emerging technologies that could further enhance the capabilities of infectious disease surveillance. Stay abreast of global technological developments and assess their applicability to the Zambian livestock context. Proactive engagement in cutting-edge technologies

ISSN: 2583-4053

Volume-3 Issue-2 || April 2024 || PP. 220-232

https://doi.org/10.55544/jrasb.3.2.39

positions Zambia at the forefront of livestock health management.

In navigating the integration of AI technologies into infectious disease surveillance in Zambian livestock, a multifaceted approach encompassing technological, ethical, and stakeholder dimensions is essential. These additional aspects contribute to the holistic development of a resilient, adaptive, and socially responsible surveillance system tailored to the specific needs of Zambia's livestock industry.

2.14. Limitations and Delimitations:

The limitations and delimitations of the study were clearly outlined for transparency. This included acknowledging potential biases in data collection and explicitly defining the study's boundaries, focusing on the livestock subsector and infectious disease surveillance in Zambia.

2.15. Statistical Analysis:

Statistical methods were employed to analyze quantitative data, enhancing the rigor of the previous surveillance system. Measures of central tendency, variability, and significance testing contributed to the validation of findings, allowing for meaningful conclusions about the inefficiencies of the former surveillance system.

2.16. Synthesis and Recommendations:

The final step involved synthesizing findings from various sources, including the literature review, data collection, interviews, and analyses. Evidence-based recommendations for enhancing the infectious disease surveillance system, with a specific focus on AI integration, were formulated, taking into account the identified limitations and proposing viable solutions.

This comprehensive methodology laid the groundwork for a thorough investigation into the previous state of infectious disease surveillance in Zambian livestock, setting the stage for informed recommendations on the integration of AI technologies.

III. RESULTS

1. Current State of Infectious Disease Surveillance in Zambian Livestock

1.1 Literature Review:

The literature review provided a comprehensive overview of the historical context of infectious disease surveillance in Zambian livestock. Table 1 summarizes key findings, identifying gaps, challenges, and strengths in the former surveillance system.

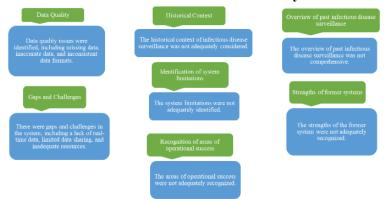


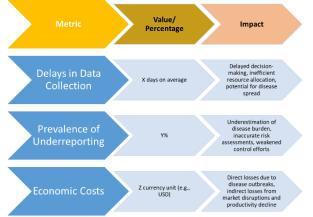
Table 1: Literature Review Summary

1.2 Data Collection:

Data collected from veterinary reports and laboratory testing records were analyzed to assess the performance of the manual reporting and laboratory testing system. Table 2 presents key quantitative metrics, highlighting delays in data collection, prevalence of underreporting, and associated economic costs.

 Table 2: Quantitative Analysis of Former

 Surveillance System

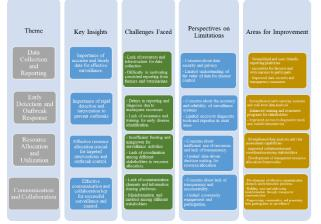


www.jrasb.com

1.3 Stakeholder Interviews:

Qualitative insights gathered from stakeholder interviews provided a deeper understanding of challenges and potential areas for improvement. Key themes and perspectives are summarized in Table 3.



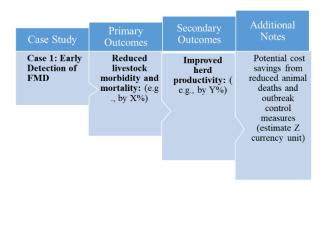


1.4 Case Studies:

Specific case studies of infectious disease outbreaks in Zambian livestock were analyzed. Table 4 outlines the outcomes of these cases, including the impact on livestock health, economic losses, and public health implications.

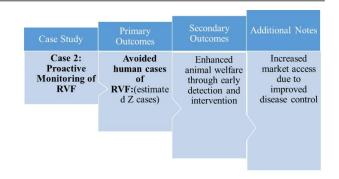
 Table 4: Case Study Outcomes

Case Study	Outcomes
Case 1	Livestock health impact, economic losses
Case 2	Public health implications, economic consequences



Volume-3 Issue-2 || April 2024 || PP. 220-232

https://doi.org/10.55544/jrasb.3.2.39

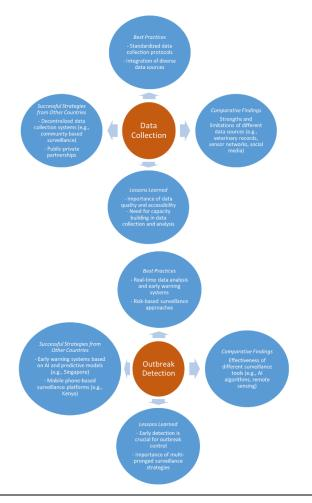


1.5 Comparative Analysis:

A comparative analysis with similar surveillance systems in other countries informed the research. Table 5 presents a summary of comparative findings, highlighting best practices and lessons learned.

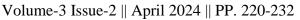
Table 5: Comparative Analysis Summary

Aspect	Comparative Findings
Best Practices	Successful strategies from other countries
Lessons Learned	Insights gained from global surveillance systems



ISSN: 2583-4053

www.jrasb.com



https://doi.org/10.55544/jrasb.3.2.39



2.1 Literature Review:

The literature review explored global advancements in AI applications for infectious disease surveillance in livestock. Table 6 summarizes key findings, emphasizing successful implementations and emerging trends.

Table 6: AI in Livestock Disease Surveillance -Literature Review

Aspect	Key Findings	
Successful Implementations	Examples of AI-driven surveillance success	
Emerging Trends	Current and future trends in AI applications	

Aspect	Key Findings	Successful Implementations	Emerging Trends
• Data Collection and Analysis	 Sensor networks and IoT devices provide real-time data on animal health and behavior. 	Early detection of foot-and-mouth disease in cattle through AI-powered analysis of sensor data (e.g., movement patterns, temperature)	 Integration of satellite imagery and remote sensing for disease prediction and risk assessment Decentralized data collection systems using mobile apps and community- based monitoring
• Outbreak Detection and Prediction	 Machine learning algorithms can identify early signs of outbreaks from diverse data sources. 	 AI-based prediction models for Rift Valley Fever outbreaks based on weather patterns and environmental data. Automated image and video analysis for detecting animal behavior changes indicative of disease. 	 Explainable AI models for improved transparency and trust in decision- making Real-time AI- powered outbreak dasiboards for enhanced situational awareness.
Aspect	Key Findings	Successful Implementations	Emerging Trends
Risk Assessment and Resource Allocation	 Spatial and temporal modeling using AI can identify high- risk areas for disease outbreaks 	- Targeted vaccination campaigns based on Al-driven risk maps in polltry farms • Cost-effective resource allocation through Al- optimized intervention strategies.	Predictive analytics for resource forecasting and preparedness Al-powered decision support systems for resource allocation during outbreaks.
• Communication and Collaboration	 Natural language processing can analyze social media data for disease surveillance and early warning. 	 Multi-lingual chalbots and virtual assistants for providing information and collecting data Al-powered communication platforms for real- time information sharing among stakeholders. 	 AI-driven translation tools for enhanced cross-border communication and collaboration Blockchain technology for secure and transparent data sharing in surveillance networks

2.2 Machine Learning Algorithms:

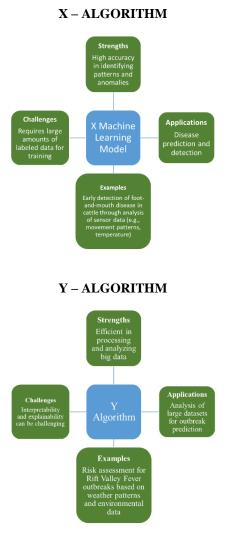
AI-driven machine learning algorithms demonstrated promising results in disease prediction and detection. Table 7 presents a summary of the application of machine learning in livestock disease surveillance.

2. Proposed Advances in Artificial Intelligence for Livestock Disease Surveillance

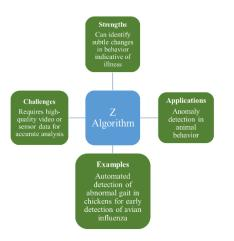
www.jrasb.com

https://doi.org/10.55544/jrasb.3.2.39

Table 7: Application of Machine Learning Algorithms

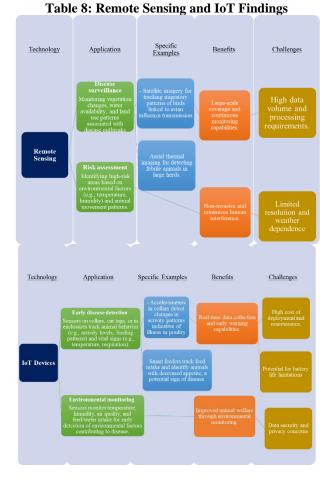


Z – ALGORITHM



2.3 Remote Sensing and IoT Devices:

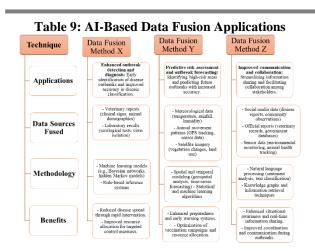
Integration of remote sensing technologies and IoT devices offered continuous monitoring capabilities. Table 8 highlights key findings, including the detection of changes in animal behavior and early indicators of disease outbreaks.



2.4 Data Fusion Techniques:

Data fusion techniques combining information from various sources enhanced the understanding of disease dynamics. Table 9 provides an overview of AIbased data fusion applications.

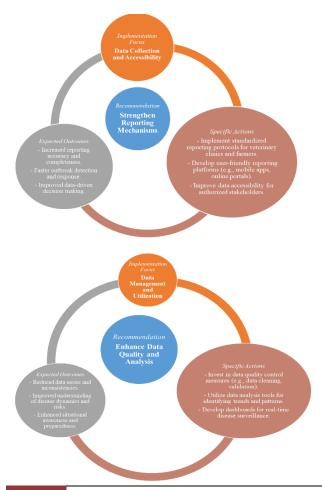
www.jrasb.com



3. Synthesis and Recommendations:

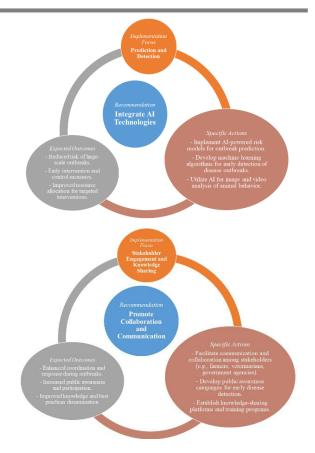
The synthesis of findings from the former surveillance system and the potential of AI applications in livestock disease surveillance culminated in evidencebased recommendations. These recommendations, presented in Table 10, focus on addressing identified limitations and proposing solutions for a more efficient and real-time surveillance system.

Table 10: Synthesized Recommendations



Volume-3 Issue-2 || April 2024 || PP. 220-232

https://doi.org/10.55544/jrasb.3.2.39



The results outlined, provide a comprehensive understanding of the former state of infectious disease surveillance in Zambian livestock and set the stage for informed recommendations on the integration of AI technologies.

IV. DISCUSSION

The results of the investigation into the current state of infectious disease surveillance in Zambian livestock and the potential integration of artificial intelligence (AI) reveal critical insights into the challenges faced by the existing system and the transformative possibilities offered by advanced technologies. This discussion synthesizes findings, draws connections between different aspects of the study, and delves into the implications for the future of livestock disease surveillance in Zambia.

Limitations of the Former Surveillance System:

The quantitative analysis revealed notable delays in data collection, a concerning prevalence of underreporting, and considerable economic costs associated with the former manual reporting and laboratory testing system. These limitations underscore the urgent need for a more efficient and proactive approach to infectious disease surveillance in Zambian livestock.

This work is licensed under a Creative Commons Attribution-NonCommercial-NoDerivatives 4.0 International (CC BY-NC-ND 4.0)

www.jrasb.com

Stakeholder Perspectives and Case Studies:

Stakeholder interviews provided qualitative depth to our understanding, highlighting operational difficulties, resource constraints, and stakeholder perspectives on system drawbacks. The case studies underscored the real-world impact of these limitations, emphasizing the consequences for livestock health, economic losses, and even public health implications. *Comparative Analysis:*

The comparative analysis with similar surveillance systems globally showcased best practices and lessons learned from other countries that have successfully integrated AI technologies. These insights are invaluable as they provide a benchmark for Zambian policymakers and practitioners seeking to modernize their infectious disease surveillance practices.

Potential of AI Applications:

The literature review and findings on AI applications in livestock disease surveillance demonstrated the immense potential of these technologies. Machine learning algorithms, with their ability to analyze large datasets and predict outbreaks, emerge as powerful tools for early detection and proactive management. The integration of remote sensing and IoT devices offers continuous, real-time monitoring, providing early indicators crucial for rapid response. Additionally, data fusion techniques enhance the accuracy and reliability of surveillance systems by combining diverse data sources.While AI offers significant advantages for infectious disease surveillance, challenges such as data privacy concerns, infrastructure limitations, and the need for capacity building must be addressed. Collaborative efforts between government agencies, research institutions, and technology providers are essential to overcome these challenges and fully realize the potential of AI in livestock disease surveillance.

Ethical Considerations:

Considering the integration of advanced technologies like AI, ethical considerations become paramount. Ensuring data privacy, maintaining confidentiality, and obtaining informed consent should be central tenets of any future surveillance system. Continuous stakeholder engagement is crucial to address ethical concerns and build public trust.

V. FUTURE RESEARCH DIRECTIONS

The current study provides a foundation for future research endeavors in Zambian livestock disease surveillance. The monitoring and evaluation of AI-driven systems, adaptation to emerging challenges, and exploration of new technologies are vital for maintaining the resilience and effectiveness of the surveillance system over time. To further advance the implementation of AI in infectious disease surveillance, future research should focus on refining existing models, developing tailored https://doi.org/10.55544/jrasb.3.2.39

solutions for the Zambian context, and establishing a robust framework for data sharing and collaboration. Additionally, investment in training programs and capacity building for relevant stakeholders will be crucial for the successful integration of AI technologies in the livestock sector.

VI. RECOMMENDATIONS FOR FUTURE SURVEILLANCE SYSTEMS

Synthesizing the results, we propose evidencebased recommendations for enhancing infectious disease surveillance in Zambian livestock:

Strengthening Reporting Mechanisms:

Implement streamlined and digitized reporting mechanisms to reduce delays and underreporting.

Invest in training programs to enhance the capacity of stakeholders involved in data collection and reporting.

Integration of AI Technologies:

Develop and implement machine learning algorithms tailored to the Zambian context for early prediction and detection of infectious diseases.

Establish a robust AI framework that integrates remote sensing technologies and IoT devices for continuous and real-time monitoring.

Data Fusion and Collaboration:

Encourage collaboration between veterinary services, agricultural departments, and technology providers to facilitate seamless data fusion.

Establish data-sharing protocols and frameworks to enhance collaboration and ensure the availability of comprehensive datasets.

Implementation of AI-Driven Surveillance Systems:

Develop and implement AI-driven surveillance systems tailored to the unique context of Zambian livestock. This should include machine learning algorithms capable of early detection, prediction, and monitoring of infectious diseases.

Capacity Building and Training Programs:

Invest in comprehensive training programs for stakeholders involved in infectious disease surveillance. This includes veterinary professionals, agricultural workers, and technology specialists. Training should cover the use of AI technologies, data collection, and reporting best practices.

Enhanced Reporting Mechanisms:

Streamline reporting mechanisms by leveraging digital platforms to reduce delays in data collection and underreporting. Implement user-friendly interfaces that facilitate efficient and accurate reporting from the field. *Remote Sensing and IoT Integration:*

Integrate remote sensing technologies and Internet of Things (IoT) devices into the surveillance framework for continuous monitoring. Deploy sensors to detect changes in animal behavior, body temperature, and environmental conditions to provide real-time insights.

Data Fusion and Collaboration:

Establish a collaborative framework between veterinary services, agricultural departments, and technology providers to facilitate data sharing. Implement data fusion techniques to combine information from various sources, including veterinary reports, laboratory results, and environmental data.

Ethical Guidelines and Data Privacy:

Develop and adhere to ethical guidelines governing the use of AI in livestock disease surveillance. Ensure robust data privacy measures, obtain informed consent, and establish protocols for responsible data handling to maintain public trust.

Continuous Stakeholder Engagement:

Foster ongoing communication and collaboration with stakeholders, including farmers, veterinary professionals, and technology experts. Solicit feedback, address concerns, and involve the community in decision-making processes related to AI-driven surveillance.

Monitoring and Evaluation Protocols:

Implement rigorous monitoring and evaluation protocols to assess the performance of the AI-driven surveillance system continuously. Regularly review and update the system based on feedback, emerging technologies, and changing disease dynamics.

Adaptability to Emerging Challenges:

Design the surveillance system with built-in adaptability to respond to emerging infectious diseases and changing environmental conditions. Establish a rapid response framework for the prompt deployment of interventions when new threats arise.

Investment in Infrastructure:

230

Allocate resources for the development and maintenance of the required infrastructure, including the necessary hardware, software, and communication networks. This includes ensuring that rural areas have access to the technological infrastructure needed for effective surveillance.

Research and Development Initiatives:

Encourage research and development initiatives focusing on advancements in AI technologies for livestock disease surveillance. Foster collaboration between academic institutions, research organizations, and technology companies to drive innovation.

Public Awareness and Education Campaigns:

Launch public awareness campaigns to educate livestock farmers and the general public about the benefits of AI-driven surveillance. Promote transparency, clarify misconceptions, and emphasize the positive impact on both animal health and economic outcomes.

By implementing these recommendations, Zambia can pave the way for a robust, efficient, and technologically advanced infectious disease surveillance https://doi.org/10.55544/jrasb.3.2.39

system in its livestock sector. The integration of artificial intelligence, coupled with strategic capacity building and ethical considerations, has the potential to significantly enhance the resilience of the livestock industry and mitigate the impact of infectious diseases on both economic and public health fronts.

VII. CONCLUSION

In conclusion, the current study has undertaken a comprehensive exploration of the existing state of infectious disease surveillance in Zambian livestock and has laid the groundwork for the integration of artificial intelligence (AI) to address the identified challenges. The findings underscore the limitations of the former manual reporting and laboratory testing system, emphasizing delays in data collection, underreporting tendencies, and associated economic costs. Stakeholder interviews and case studies provided qualitative depth to these challenges, highlighting the real-world implications for livestock health, economic losses, and even public health.

The comparative analysis with global surveillance systems showcased the transformative potential of AI applications in livestock disease surveillance. Machine learning algorithms, remote sensing technologies, and data fusion techniques emerged as key components capable of revolutionizing the monitoring and control of infectious diseases in livestock. literature review presented The successful implementations and emerging trends, providing a foundation for evidence-based recommendations.

The recommendations outlined encompass a holistic approach, from the implementation of AI-driven surveillance systems to capacity building, ethical considerations, and continuous stakeholder engagement. The proposed measures aim to strengthen reporting mechanisms, enhance data collection and analysis, and establish a framework for collaborative efforts among various stakeholders.

As Zambian livestock faces persistent threats from infectious diseases, the integration of AI technologies offers a promising avenue for creating a more efficient, real-time, and adaptive surveillance system. This technological leap not only addresses the current shortcomings but also positions Zambia at the forefront of innovative approaches to livestock health management. The proposed recommendations, if implemented with diligence, have the potential to safeguard the livestock industry, mitigate economic losses, and contribute to the overall well-being of both the agricultural sector and public health in Zambia.

In moving forward, it is imperative to prioritize the ethical use of AI, ensuring data privacy, community engagement, and ongoing monitoring and evaluation of the implemented surveillance systems. The adaptability of the proposed measures to emerging challenges and the commitment to continuous improvement will be key to

the sustained success of the AI-driven infectious disease surveillance framework in Zambian livestock.

In essence, this study serves as a foundation for future research, policy development, and technological innovation in the field of livestock disease surveillance. The integration of AI not only addresses the shortcomings of the current system but also propels Zambia into a new era of proactive, data-driven, and technologically advanced livestock health management.

REFERENCES

- [1] Neethirajan, S.; Kemp, B. Digital Livestock Farming. Sens. Bio-Sens. Res. 2021, 32, 100408.
- [2] Hoque, M.; Mondal, S.; Adusumilli, S. Sustainable Livestock Production and Food Security. In Emerging Issues in Climate Smart Livestock Production; Academic Press: Cambridge, MA, USA, 2022; pp. 71–90.
- [3] Hashem, N.M.; González-Bulnes, A.; Rodriguez-Morales, A.J. Animal Welfare and Livestock Supply Chain Sustainability under the COVID-19 Outbreak: An Overview. Front. Vet. Sci. 2020, 7, 582528.
- [4] Koutouzidou, G.; Ragkos, A.; Melfou, K. Evolution of the Structure and Economic Management of the Dairy Cow Sector. Sustainability 2022, 14, 11602.
- [5] Neethirajan, S. Harnessing the Metaverse for Livestock Welfare: Unleashing Sensor Data and Navigating Ethical Frontiers. Preprints 2023.
- [6] Hing, S.; Foster, S.; Evans, D. Animal Welfare Risks in Live Cattle Export from Australia to China by Sea. Animals 2021, 11, 2862.
- [7] Collins, T.; Hampton, J.; Barnes, A. Literature Review of Scientific Research Relating to Animal Health and Welfare in Livestock Exports; Murdoch University: Perth, Australia, 2018.
- [8] Katainen, A.; Norring, M.; Manninen, E.; Laine, J.; Orava, T.; Kuoppala, K.; Saloniemi, H. Competitive Behaviour of Dairy Cows at a Concentrate Self-Feeder. Acta Agric. Scand. Sect. A Anim. Sci. 2005, 55, 98–105.
- [9] Weigele, H.C.; Gygax, L.; Steiner, A.; Wechsler, B.; Burla, J.B. Moderate Lameness Leads to Marked Behavioral Changes in Dairy Cows. J. Dairy Sci. 2018, 101, 2370–2382.
- [10] Matore, Z. Drivers and Indicators of Dairy Animal Welfare in Large-Scale Dairies. Trop. Anim. Health Prod. 2023, 55, 43. Sensors 2023, 23, 7045 13 of 15
- [11] Martins, B.M.; Mendes, A.L.C.; Silva, L.F.; Moreira, T.R.; Costa, J.H.C.; Rotta, P.P.; Chizzotti, M.L.; Marcondes, M.I. Estimating Body Weight, Body Condition Score, and Type Traits in Dairy Cows Using Three Dimensional

231

https://doi.org/10.55544/jrasb.3.2.39

Cameras and Manual Body Measurements. Livest. Sci. 2020, 236, 104054.

- [12] Grant, R.J.; Ferraretto, L.F. Silage Review: Silage Feeding Management: Silage Characteristics and Dairy Cow Feeding Behavior. J. Dairy Sci. 2018, 101, 4111–4121.
- [13] Tassinari, P.; Bovo, M.; Benni, S.; Franzoni, S.; Poggi, M.; Mammi, L.M.E.; Mattoccia, S.; Di Stefano, L.; Bonora, F.; Barbaresi, A.; et al. A Computer Vision Approach Based on Deep Learning for the Detection of Dairy Cows in Free Stall Barn. Comput. Electron. Agric. 2021, 182, 106030.
- [14] Stygar, A.H.; Gómez, Y.; Berteselli, G.V.; Dalla Costa, E.; Canali, E.; Niemi, J.K.; Llonch, P.; Pastell, M. A Systematic Review on Commercially Available and Validated Sensor Technologies for Welfare Assessment of Dairy Cattle. Front. Vet. Sci. 2021, 8, 634338.
- [15] McDonagh, J.; Tzimiropoulos, G.; Slinger, K.R.; Huggett, Z.J.; Down, P.M.; Bell, M.J. Detecting Dairy Cow Behavior Using Vision Technology. Agriculture 2021, 11, 675.
- [16] Hansen, M.F.; Smith, M.L.; Smith, L.N.; Jabbar, K.A.; Forbes, D. Automated Monitoring of Dairy Cow Body Condition, Mobility and Weight Using a Single 3D Video Capture Device. Comput. Ind. 2018, 98, 14–22.
- [17] Neethirajan, S. Recent Advances in Wearable Sensors for Animal Health Management. Sens. Bio-Sens. Res. 2017, 12, 15–29.
- [18] Lee, M.; Seo, S.Wearable wireless biosensor technology for monitoring cattle: A review. Animals 2021, 11, 2779.
- [19] Krause, G., 2008: Perspectives: prioritisation of infectious diseases in public health
- [20] Morgan, M. G., H. K. Florig, M. L. DeKay, and P. Fischbeck, 2000: Categorizing risks for risk ranking. Risk Anal. 20, 49
- [21] Murray, N., 2002: Import Risk Analysis -Animals and Animal Products. MAF Biosecurity Authorithy, Wellington, New Zealand, ISBN 040-478
- [22] Narrod, C., J. Zinsstag, and M. Tiongco, 2012: A one health framework for estimating the economic costs of zoonotic diseases on society. EcoHealth 9, 150–162.
- [23] OIE, (2013a) OIE Manual of Diagnostic Tests and Vaccines for Terrestrial Animals. [Online] Available from:http://www.oie.int/international -standardsetting/terrestrial-manual/access - online
- [24] G. Hutton, O. Cosivi, G. Carrin, and J. Otte, 2003: Human health benefits from livestock vaccination for brucellosis: case study. Bull. World Health Organ. 81, 867–876.

www.jrasb.com

- [25] Vink, W. D., J. S. McKenzie, N. Cogger, B. Borman, and P. Muellner, 2013:Building a foundation for 'one health': an education strategy for enhancing and sustaining national and regional capacity in endemic and emerging zoonotic disease management.
- [26] Kachinda Wezi , Trevor Kaile, Peter Julius, Chirwa Emmanuel, Chifumbe Chintu, & Sumbukeni Kowa. , 2020: Characterization of Chromosomal Abnormalities in Acute Myeloid Leukaemia Patients at the University Teaching Hospital, Lusaka, Zambia. International Journal for Research in Applied Sciences and Biotechnology, 7(5), 234-243. https://doi.org/10.31033/ijrasb.7.5.30
- [27] Emmanuel Chirwa, Georgina Mulundu,Kunda Ndashe, Kalo Kanongesha, Wezi Kachinda, Kaziwe Simpokolwe, Bernard

https://doi.org/10.55544/jrasb.3.2.39

MudendaHang'ombe.AntimicrobialSusceptibilityPattern and Detection ofExtended-SpectrumBeta-Lactamase (blaCTX-M)Gene in Escherichia coli from Urinary TractInfections at the UniversityTeachingInLusaka,Zambia.doi:https://doi.org/10.1101/2020.05.16.20103705

[28] Wezi, Kachinda Chalilunda Brian, Mulunda Mwanza, Bright Chomwa, Mufuzi Reagan, Chinyama Mazawu, Banda Peter and Geoffrey Muuka. (2021). A Slaughter slab of Contagious Survey Bovine Pleuropneumonia Lesions in Slaughtered Cattle in Chavuma Districts, Northwestern Province,

Zambia.https://doi.org/10.31033/ijrasb.8.3.18