ORIGINAL RESEARCH ARTICLE

Population dynamics of European honey bee



genotypes under different environmental conditions

Fani Hatjina^{1+*}, Cecilia Costa²⁺, Ralph Büchler³, Aleksandar Uzunov⁴, Maja Drazic⁵, Janja Filipi⁶, Leonidas Charistos¹, Lauri Ruottinen⁷, Sreten Andonov⁴, Marina D Meixner³, Malgorzata Bienkowska⁸, Gerula Dariusz⁸, Beata Panasiuk⁸, Yves Le Conte⁹, Jerzy Wilde¹⁰, Stefan Berg¹¹, Maria Bouga¹², Winfried Dyrba¹³, Hrisula Kiprijanovska⁴, Seppo Korpela⁷, Per Kryger¹⁴, Marco Lodesani², Hermann Pechhacker¹⁵, Plamen Petrov¹⁶ and Nikola Kezic¹⁷

¹Hellenic Institute of Apiculture - Hellenic Agr. Org. 'DEMETER', Nea Moudania, Greece.

²Consiglio per la sperimentazione e la Ricerca in agricoltura – Unità di ricerca di apicoltura e bachicoltura (CRA-API), Via di Saliceto 80, 40128 Bologna, Italy.

³LLH, Bee Institute, Erlenstrasse 9, 35274 Kirchhain, Germany.

⁴Faculty for Agricultural Science and Food, bul. Aleksandar Makedonski b.b., 1000 Skopje, Republic of Macedonia.

⁵Croatian Agricultural Agency, Ilica 101, 10000 Zagreb, Croatia.

⁶The University of Applied Sciences Marko Marulic in Knin, Croatia.

⁷MTT, Agrifood research Finland, 31600 Jokioinen, Finland.

⁸Research Institute of Horticulture, Apiculture Division, 24-100 Puławy, Poland.

⁹INRA, UR 406 Abeilles et Environnement, Laboratoire Biologie et Protection de l'abeille, Site Agroparc, 84914 Avignon, France.

¹⁰Apiculture Division, Warmia and Mazury University, Sloneczna 48, 10-710 Olsztyn, Poland.

¹¹Bayerische Landesanstalt für Weinbau und Gartenbau, Bee Division, An der Steige 15, 97209 Veitshöchheim, Germany. ¹²Agricultural University of Athens, Laboratory of Agricultural Zoology and Entomology, 75 Iera Odos St., Athens 11855 Greece.

¹³Bee breeding centre Bantin, Dorfstrasse 50, 19246 Bantin, Germany.

¹⁴University of Århus, DJF, Research Centre Flakkebjerg, 4200 Slagelse, Denmark.

¹⁵Austrian Carnica Association, Sulzbach 1, 3293 Lunz am See, Austria.

¹⁶Agricultural University of Plovdiv, 12, Mendeleev Str, Plovdiv 4000, Bulgaria.

¹⁷Faculty of Agriculture, University of Zagreb, Svetosimunska 25, 10000 Zagreb, Croatia.

Received 8 January 2014, accepted subject to revision 7 March 2014, accepted for publication 28 March 2014.

[†]shared first author

*Corresponding author: Email: fhatjina@instmelissocomias.gr _fani.hatjina@yahoo.com

Summary

Adaptation of honey bees to their environment is expressed by the annual development pattern of the colony, the balance with food sources and the host - parasite balance, all of which interact among each other with changes in the environment. In the present study, we analyse the development patterns over a period of two years in colonies belonging to 16 different genotypes and placed in areas grouped within six environmental clusters across Europe. The colonies were maintained with no chemical treatment against varroa mites. The aim of the study was to investigate the presence of genotype - environment interactions and their effects on colony development, which we use in this study as a measure of their vitality. We found that colonies placed in Southern Europe tend to have lower adult bee populations compared to colonies placed in colder conditions, while the brood population tends to be smaller in the North, thus reflecting the shorter longevity of bees in warmer climates and the shorter brood rearing period in the North. We found that both genotype and environment significantly affect colony development, and that specific adaptations exist, especially in terms of adult bee population and overwintering ability.

Dinámica poblacional de los genotipos de abejas europeas en diferentes condiciones ambientales

Resumen

La adaptación de las abejas melíferas a su entorno se expresa por el patrón anual de desarrollo de la colonia, el equilibrio con las fuentes de alimentos y el equilibrio parásito-hospedador, todos los cuales interactúan entre sí con los cambios en el medio ambiente. En el presente estudio, se analizan los patrones de desarrollo en un período de dos años en las colonias pertenecientes a 16 genotipos diferentes colocadas en áreas agrupadas en seis grupos ambientales por Europa. Las colonias se mantuvieron sin tratamiento químico contra el ácaro varroa. El objetivo del estudio fue investigar la presencia de interacciones genotipo - medio ambiente y sus efectos sobre el desarrollo de colonias, que fueron utilizadas en este estudio como una medida de su vitalidad. Encontramos que las colonias situadas en el sur de Europa tienden a tener poblaciones de abejas adultas menores en comparación con las colonias situadas en condiciones más frías, mientras que la población de cría tiende a ser menor en el Norte, lo que refleja la menor longevidad de las abejas en los climas más cálidos y el periodo más corto de cría en el Norte. Se encontró que tanto el genotipo como el ambiente afectan de manera significativa al desarrollo de la colonia, y que existen adaptaciones específicas sobre todo en términos de la población de abejas adultas y la capacidad de invernar.

Keywords: COLOSS, Genotype-Environment Interactions Experiment, Apis mellifera L., honey bee, population, development

Introduction

Honey bees (Apis mellifera L.) are increasingly in demand as pollinators for various key agricultural food crops, but globally their populations are in decline, and honey bee colony failure rates have increased (EFSA, 2008; van der Zee et al., 2012, 2014; Spleen et al., 2013; Steinhauer et al., 2014; VanEngelsdorp et al., 2012). There is now consensus among scientists that the causes for these colony losses are multifactorial, with the major culprits being identified as diseases and parasites (Higes et al., 2006; Cox-Foster et al., 2007; de Miranda and Genersch, 2010; de Miranda et al., 2010; Johnson et al., 2009; Genersch et al., 2010; Nazzi et al., 2013; Neumann and Carreck, 2010), the use of pesticides (Desneux et al., 2007; Di Prisco et al., 2013; Hatjina et al., 2013; Nguyen et al., 2009; Frazier et al., 2008; vanEngelsdorp et al., 2009; Chauzat et al., 2009) and changes in land use (Foley et al., 2005; Kremen et al., 2007; Bartomeus et al., 2013). Our working hypothesis was that loss of adaptation to local environment may also play a role in reducing colony survival by decreasing genetic variation for resistance to infections and other stressors (Meixner et al., 2010).

The development of a honey bee colony is the result of a wide range of physiological and behavioural changes, which start from the individual bee level and then reflect on the whole colony. A single worker bee starts its existence as an egg, goes through a series of larval and pupal stages, and emerges as an adult 21 days later, with some variation (from a minimum of 16 days to a maximum of 24) (Winston, 1987) due to external factors, mainly temperature and nutrition, and to genotype (for example, bees of African descent have a shorter development time). The life span of the worker bee is mainly influenced by the season: the general pattern in temperate climates is that worker bees are short-lived in summer and long-lived in winter.

The longevity of summer bees ranges from 15 to 38 days, while the mean longevity for a winter bee is 140 days, with peaks of up to 320 days (Farrar, 1937; Sakagami and Fukuda, 1968; Winston, 1979). Intermediate longevities have been observed for spring and autumn bees. The longevity of worker bees may also be strongly influenced by health status, as many pathogens (such as *Varroa destructor, Nosema* spp.) are known to shorten their lifespan (Malone and Gatehouse, 1998; Downey and Winston, 2001). The longevity of individual bees is one of the factors that affect the size of a colony throughout the season: the number of adult bees in a colony plays a role on the amount of brood that can be reared, in turn, the adult bee population and the brood interact via pheromones with a feedback system which regulates colony functions according to its need (reviewed by Bortolotti and Costa, 2014).

The size of the colony population (the amount of brood and the number of adult bees) and its interaction with the environment around it, determine the amount of food (nectar and pollen), which is collected, and the amount of food which is consumed. In other terms, the ability of a colony to make the most of the available floral resources, defined in apicultural terms as the productivity of a colony (honey yield and annual food balance), is related to the adult bee population force and to the annual cycle of the colony.

On the other hand, food availability and diseases may impose limits on colony development. Adaptation of honey bees to their environment is expressed by the annual development pattern, the balance with food sources and the host – parasite balance, all of which interact among each other and with changes in the environment. The honey bee colony shows a wide range of developmental patterns, which correspond to the wide range of *Apis mellifera*'s geographical distribution. Availability of food sources and the length of the active flying season are probably some of the most important environmental factors affecting the dynamics of population growth. It is known that honey bees are not active when the outside temperature is below 10°C and when it rains, and that activity decreases with high temperatures (above 30°C) (Heinrich, 1996). pressure (Fries *et al.*, 2006; Le Conte *et al.*, 2007). Adaptations can be recognised by genotype – environment interactions (GEI), in which distinct genotypes vary in the degree to which their phenotypes are affected by environmental conditions (Falconer and Mackay, 1996).

Apiculturists long ago realized that knowledge of the colony's population dynamics could be an important tool for understanding its functions, and to make choices in beekeeping. A booklet from the end of the 19th century described "the basic law of brood and colony development", under the assumption that such information was essential for anyone wishing to keep bees (Gerstung, 1890). Since then, many bee scientists have recognized the truth of this, and many studies have investigated how colony population size affects colony growth, behaviour, and survivorship. To perform these studies, different ways of assessing colony population size have been used and are extensively reviewed in Imdorf et al. (2011) and Delaplane et al. (2013). Models have also been constructed for estimating the population and brood size of a colony based on actual data (Harris, 1985). The size or "strength" of a colony is greatly influenced by geographical factors (such as latitude and altitude), by the quality and amount of pollen and nectar producing flora, and by its genotype, and has been reported to vary from a maximum population of 60,000 thousand bees (Farrar, 1937) to just a few thousand bees in an overwintering colony (Harbo, 1986). In a temperate climate, the population is typically at its lowest during the winter and then grows rapidly in the spring leading to a peak in size at the beginning of the summer, followed by a gradual reduction through the rest of summer and autumn into the winter. This annual development pattern is determined to a greater extent by the environment, but several studies have shown that the genetic makeup of the colony also has an influence on the dynamic of its development (Louveaux, 1966; Costa et al., 2012a; Uzunov, 2013). For example, African colonies respond more rapidly with increased brood rearing when foraging conditions become favourable (Rinderer and Hellmich, 1991) when compared to honey bees from temperate climates.

Population growth is the best predictor of a colony's ability to survive over the winter and to reproduce by swarming (Michener, 1964; Winston, 1979, 1980; Winston *et al.*, 1981; Seeley and Visscher, 1985; Lee and Winston, 1985, 1987; Harris, 2010). The ability to store honey, which is the basis of the survival of the honey bee colony during winter, shows natural variation among and within honey bee populations, and has also represented the main selection trait even in the simplest breeding programmes (Bar-Cohen *et al.*, 1978; Guzman-Novoa and Page, 1999). The environmental conditions that allow a honey bee colony to be active are of great importance when we consider the colony productivity in terms of population, as well as of collected food.

Thus, long-term adaptations express suitable population dynamics of the bee colony, which enable the colony to make the most of the available resources and to successfully resist threats like unfavourable seasonal living conditions (Parker *et al.*, 2010), disease and parasite

pressure (Fries et al., 2006; Le Conte et al., 2007). Adaptations can distinct genotypes vary in the degree to which their phenotypes are affected by environmental conditions (Falconer and Mackay, 1996). GEI are known to occur in many organisms (plants and animals) and this concept has been applied to the study of different quantitative traits such as longevity (Vieira et al., 2000), immunity and fecundity (Lazzaro et al., 2008), and productivity (Hammami et al., 2008). To the plant or animal breeder, GEI have in the past represented a problem, for they limit the application of results from varietal or performance tests, as one genotype may perform better than another in a first environment but worse in a second (Burdon, 1977). In honey bees, a few studies have found GEI at the colony level: Louveaux et al. (1966), showed that different ecotypes of honey bee colonies maintain the adaptation to the annual cycle of floral availability of their native environment when moved out of it; Recently, similar findings were reported by Uzunov (2013) for two genotypes of A. m. macedonica, by Charistos (2013) for three genotypes of A. m. macedonica and a genotype of A. m. cecropia which maintained their annual colony developmental trajectories in non-local conditions and by Rasic (2013) for 4 genotypes of A.m. carnica. Costa et al. (2012a) suggest the presence of GEI in Italian honey bee populations when considering their spring development and honey production.

Following these reports, the aim of this study was to comprehensively investigate the effects of genotype, of the environment, and the interaction of the two factors, on the colony development of different European honey bee genotypes, thereby gaining further insight into the complex process of adaptation. We included 16 different genotypes coming from different backgrounds (some from breeding programmes with strong focus on specific traits, others from conservation programmes with little selection) in the experiment and tested their development and performance in different environments, represented by 21 locations in 11 countries across Europe.

Material and method

Honey bee genotypes and locations

The experiment was set up in the late summer of 2009 and ran until March 2012. It included 597 colonies from 16 different genetic origins belonging to five *Apis mellifera* subspecies (*carnica, ligustica, macedonica, mellifera, siciliana*), located in 20 apiaries/ locations, distributed in 11 European countries, ranging from Scandinavia to the Mediterranean, across Central Europe and the Balkans (see Table 1 in Büchler *et al.*, 2014). A detailed map showing the distribution of genotypes at the experimental locations across Europe is shown in Francis *et al.* (2014). At each location the local strain of bees was tested together with at least two "foreign" origins. No chemical treatments against varroa or other pathogens were applied during the experiment. A detailed

description of the distribution of the strains across the locations can be found in Costa *et al.* (2012b) and is graphically depicted in Francis *et al.* (2014).

Environmental conditions

In the experimental set up, each location represented not just a geographic area, but a sum of characteristics, related to local environmental conditions, management practice, management techniques, influence from neighbouring apiaries, flowering plants etc. Given the above, areas with similar environmental conditions suitable for bee activity might have the same impact on colony development and production. Therefore, in this study we considered the different locations with similar environmental conditions, as clusters of similar climatic conditions, as we assume that food availability can influence both the number of brood successfully reared to adulthood, therefore population and the time of the year the population will reach its maximum.

Meteorological data (mean, minimum and maximum daily temperature, rain fall and humidity) were collected for the experimental locations from local meteorological stations. The weather parameters for the year 2010 were used for statistical analysis (for this year we had complete data for all locations). Daily temperatures (average, minimal, maximal) and days with rain were used to obtain for each location the number of days with minimum temperature below 0°C, maximum temperature above 30°C, average temperature below and above 10°C, and number of days with rainfall for each location. These data together with average annual temperatures and latitude positions of the locations were used as dataset in order to group the locations with similar environmental conditions. Locations were clustered by Ward's minimum variance method using proc CLUSTER, and a dendrogram was produced by *proc* TREE (SAS, 2009). Following cluster-analysis, the 20 different locations were grouped into six distinct clusters (Fig. 1) and the average values for each location as well as for each cluster are given in Table 1. The six environmental clusters were named according to length of the active season (defined on the basis of average number of days with temperatures above 10°C) and were used for analysis instead of the 20 locations, for ease of interpretation.

Assessment of colony development traits

Colony development was assessed by considering several parameters, based on the assumption that a honey bee colony is 'productive' not only for its honey yield but also as a whole (bees, brood and food stores): a) population (=number of adult bees); b) amount of brood (=number of brood cells); c) overwintering index, estimated as the ratio between number of adult bees in spring to number of adult bees in the previous autumn; d) **pollen storage;** e) **honey yield.** A complete census for each experimental colony was performed in autumn, spring and summer from autumn 2009 until summer 2011 (two complete years). Colony size was determined by estimating the adult bee

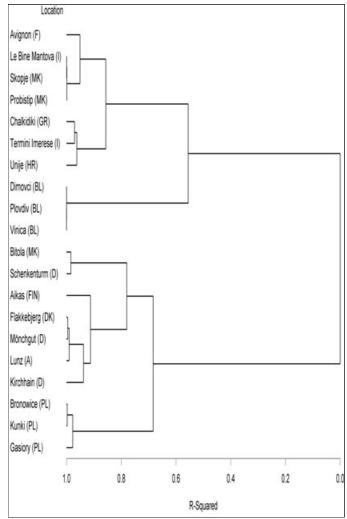


Fig. 1. Clustering of the 20 locations according to environmental conditions shown in Table 1.

population and the amount of brood present in the colony in accordance with the "Liebefeld method" (Imdorf *et al.*, 1987; Delaplane *et al.*, 2013). The amount of pollen in the colony was evaluated by assigning a score, based on the amount of pollen in relation to the amount of brood. Harvested honey was weighed and any supplementary feeding or placement/removal of honey combs was also noted. The testers were trained to assure uniform measuring (for more details on colony assessment methods see Costa *et al.*, 2012b).

Statistical analysis

A General Linear Model (GLM) was used to examine statistical difference among the considered factors; genotype (n = 16), origin of breed (local vs. non-local), environmental cluster (n = 6), season (spring, summer and autumn) and year (2010 and 2011) were used as fixed effect factors and pollen storage was used as a covariate. Differences among factors were assessed by applying post-hoc analysis using a Bonferroni test. Pearson's correlation coefficients (r) were calculated using the SPSS software package, release 19.0, as for all the above analysis.

Cluster name	Location	GPS N	Average T°C	Days with average T > 10°C	Days with average T < 10°C	Days with MinT < 0°C	Days with Max T > 30°C	Days with rain
	Chalkidiki	40°22'0"	16.95	293	72	16	64	109
Long season	Termini Imerese	37°58'3.42"	16.65	313	52	0	25	118
-	Unije	44°38'58.3	15.40	272	93	2	36	145
	Average		16.15	293	72	6	42	124
	Avignon	43°56'58"	13.84	246	119	50	54	89
	Le Bine Mantova	45° 8'18.85"	13.27	235	130	55	58	142
Medium-	Skopje	41°59'06.8"	13.00	243	122	61	60	144
long season	Probistip	41°59'40.0"	13.00	243	122	61	60	130
	Average		13.28	242	123	57	58	126
	Dimovci	42°66'07"	13.02	234	131	83	67	43
Medium	Plovdiv	42°13'54"	13.02	234	131	83	67	43
season	Vinica	42°9'67"	13.02	234	131	83	67	43
	Average		13.02	234	131	83	67	43
	Bitola	41°02'20.64"	11.15	215	150	45	14	180
Medium-	Schenkenturm	49°48'53.31	8.65	176	189	52	0	199
short season	Average		9.90	195	109 170	49	7	190
	Bronowice	51°25'	9.37	182	183	120	40	99
	Kunki	50°26'	8.78	186	179	119	21	107
Short season	Gasiory	53°40'40.8	7.98	172	193	119	16	139
	Average		8.71	180	185	119	26	115
	Äikäs	60°49.732'	2.69	124	241	174	F	229
+	Flakkebjerg	55°19'32"	3.68 7.08	124 145	241	114	5	164
	Monchqut	53°1932 54°19'34,6"	7.08	145	220	113	6	164
Very short season	Lunz	47°50'981''	7.12	159	206	108	6	182
	Kirchhain	47°50'981 50°44'089''	8.02	150	215	137	16	231
+	Average	50 FF 00	6.73	100 148	203 217	114	7	200

Table 1. Average values of the meteorological data for each location and cluster. All parameters were used in the cluster analysis apart from 'Days with average $T > 10^{\circ}$ C' which is reported to illustrate length of the active flight season.

Results

Adult bee population

The size of the adult honey bee population was significantly affected by all considered factors: the genotype, origin (local or non-local), the environmental cluster, the year and the season (Table 2). In general, the number of adult bees was lower in spring than in autumn and much higher in the summer (Fig. 2). Environmental conditions significantly affected the development of the honey bee populations with the colonies in the countries near the Mediterranean region having the lowest overall numbers of adult bees, along with the highest numbers of days with T >10°C (Table 3). The two full years of data collection were different to each other, as most of the colonies were alive and strong in the first year while in the second year many of them had collapsed or were collapsing (average number of adult honey bees were 15,055 \pm 389 for the first year and 11,351 \pm 386 for the second year of

assessment; see also Fig. 1 in Büchler *et al.*, 2014). Colonies of local origin had significantly higher numbers of bees than colonies placed outside their area of origin $(14,734 \pm 651 \text{ and } 11,672 \pm 378 \text{ honey})$ bees respectively).

Number of brood cells

The number of brood cells was significantly influenced by most considered factors (Table 4). The general trend was that brood production was lower in autumn than in spring, opposite to what happens with the adult bee population, and higher in the summer, as for the number of adult bees (Fig. 3). The environmental conditions significantly affected the brood development of the honey bee colonies, but differently from the adult bee population we found that the lowest overall numbers of brood cells were in the colonies placed in the colder locations or in the clusters with very short active period (and low numbers of days with T > 10°C respectively) (Table 5). We did not find a significant difference in number of brood cells according to the origin (local or non-local) while similar to the adult bee population we found that the year of the test significantly affected brood production with average brood cells reaching $15,138 \pm 482$ in the first year and $10,566 \pm 477$ in the second year.

Table 2. GLM analysis of adult bee population using 'genotype', 'cluster', 'season', 'origin' and 'year' as fixed effect factors and 'pollen' as a covariate. a. R Squared = 0.858 (Adjusted R Squared = 0.849).

Source	df	Mean Square	F	Sig.
Model	84	4.351E9	97.148	0.000
Cluster	5	8.563E8	19.120	0.000
Genotype	15	1.906E8	4.256	0.000
Origin	1	5.689E8	12.704	0.000
Year	1	3.018E9	67.394	0.000
Season	2	6.854E9	153.035	0.000
Pollen	1	3.324E9	74.212	0.000
Cluster * Genotype	28	4.551E8	10.162	0.000
Genotype * Season	30	1.891E8	4.222	0.000
Error	1351	44784117.605		
Total	1435			

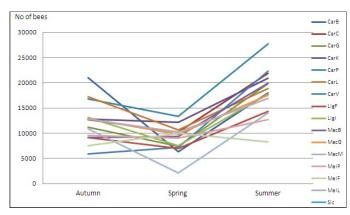


Fig. 2. Number of adult bees of each genotype in the three seasonal censuses. Data are reported as LS means of the two years considered, adjusted for the effects of year, origin and environmental cluster and their interactions.

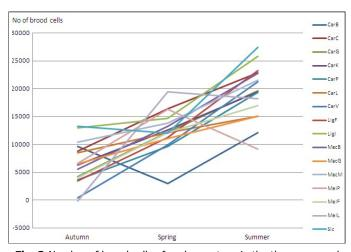


Fig. 3. Number of brood cells of each genotype in the three seasonal censuses. Data are reported as LS means of the two years considered, adjusted for the effects of year, origin and environmental cluster.

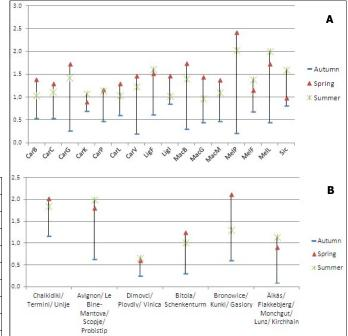


Fig. 4. Brood to adult bee ratio: values across the seasons (mean of both years); **A.** in the different genotypes; **B.** in the different environmental clusters.

Relation between developmental stages

The ratio of brood to adult bees was higher in spring compared to autumn for all genotypes, and higher than 1 in most cases (indicating a higher level of brood compared to adult bees), with values ranging from 0.91 in CarK to 2.42 in MelP (Fig. 4A). In autumn the ratio was always lower than 1 (indicating a higher level of adult bees compared to brood) and ranged from 0.21 in MeIP to 0.86 in LigL. Values in the summer were mostly intermediate and closer to 1, ranging from 0.97 in MacG to 2.03 in MeIP, showing the greater balance between adult bees and brood in the summer (Fig. 4A). When considering the ratios according to the environmental conditions, it is notable that the warmest regions had higher autumn and summer ratios, confirming the higher production of brood in the summer and showing how brood production continues longer into the autumn, compared to the colder regions. As can be observed in Fig. 4B, the autumn ratio ranged from 0.10 in / Äikäs Flakkebjerg / Monchgut / Lunz / Kirchhain to 1.17 in Chalkidiki / Termini / Unije. In spring the ratio was higher than 1 in all clusters apart from the coldest region and Bulgaria, ranging from 0.60 in Dimovci / Plovdiv / Vinica to 2.10 in Bronowice / Kunki / Gasiory. In the summer the ratio was higher than 1 in all clusters apart from Bulgaria, ranging from 0.66 in Dimovci / Plovdiv / Vinica to 2.0 in Avignon / Le Bine Mantova / Scopje / Probistip (Fig. 4B).

Overwintering ability

The environmental conditions, but not the year, significantly affected the overwintering ability of the various genotypes (Table 6). Also, the genotypes had a different overwintering ability depending on whether they were in their local environment or not, as highlighted by the significant interaction between genotype and origin in the GLM analysis

Table 3. Adult bee population of each honey bee genotype (expressed as LS Mean \pm S.E) in the different environmental clusters adjusted for the effect of origin and year (significant differences among clusters after Bonferroni post hoc analysis are indicated under the clusters, Mean values with *= p < 0.05; **= p < 0.01 and ***= p < 0.001).

Location	Chalkidiki/ Termini Imerese/ Unijie	Avignon/ Le Bine Mantova/ Skopje/ Probistip	Dimovci/ Plovdiv/Vinica	Bitola/ Schenkenturm	Bronowice/ Kunki/Gasiory	Äikäs/ Flakkebjerg/ Monchgut/Lunz/ Kirchhain	
Cluster name	Long season	Medium-long season	Medium	Medium-short	Short	Very short	
No. of days with average T > 10°C	293	242	234	196	180	148	
CarB				11,635 ± 1,636		18,550 ± 996	
CarC	10,619 ± 1,438	13,401 ± 1,984		18,600 ± 1,912	17,135 ± 945		
CarG			17,904 ± 1,903	11,196 ± 1,415	14,416 ± 842		
CarK	11,698 ± 1,467				16,849 ± 1,189	17,318 ± 1,236	
CarP			19,560 ± 1,943		16,071 ± 651	23,196 ± 1,143	
CarL	12,994 ± 1,230				16,162 ± 1,109	17,611 ± 947	
CarV	7,205 ± 1,666			7,091 ± 1,515	21,040 ± 1,109		
LigF	13,640 ± 1,334	13,598 ± 1,923				3,284 ± 1,571	
LigI	$11,217 \pm 1,044$	14,344 ± 1,279					
MacB	$11,766 \pm 1,335$	1,344 ± 2,594	23,376 ± 1,289		14,652 ± 1,325		
MacG	12,867 ± 1,198	$10,168 \pm 1,788$	21,523 ± 2,423	17,415 ± 1,787		7,121 ± 1,610	
MacM	13,149 ± 1,176	9,153 ± 1,998		14,395 ± 2,273		17,064 ± 1,290	
MelP	•	105 ± 4,246			11,218 ± 2,372	15,839 ± 5,634	
MelF	$11,861 \pm 1,496$	423 ± 3,044				19,103 ± 1,270	
MelL	$10,555 \pm 1,878$					6,665 ± 2,377	
Sic	11,573 ± 1,117	14,768 ± 2,624				13,630 ± 1,993	
MEAN	11,595 ± 438	8,565 ± 840	20,661 ± 954	13,388 ± 719	15,942 ± 495	14,489 ± 676	
MEAN	*	*	***	*	*	**	

Table 4. GLM analysis of number of brood cells using 'genotype', 'cluster', 'season', 'origin' and 'year' as fixed effect factors and 'pollen' as a covariate. a. R Squared = 0.828 (Adjusted R Squared = 0.817).

Source	df	Mean Square	F	Sig.
Model	84	5.325E9	77.341	0.000
Cluster	5	1.833E9	26.625	0.000
Genotype	15	2.184E8	3.173	0.000
Origin	1	2.585E8	3.754	0.053
Year	1	4.631E9	67.258	0.000
Season	2	7.506E9	109.013	0.000
Pollen	1	1.014E10	147.254	0.000
Cluster * Genotype	28	4.163E8	6.046	0.000
Genotype * Season	30	2.236E8	3.247	0.000
Error	1353	68854106.769		
Total	1437			

(Table 6). Illustration of the differences between the genotypes in local vs non local areas are shown in Fig. 5A. Significant differences were also observed between the environmental clusters, which are shown in Fig. 5B, where numbers of spring bees were plotted against numbers of autumn bees. When data is above the diagonal line of the graph, thus the overwintering ability is >1 the number of spring bees is higher

than autumn bees, while when the data is below the diagonal line the number of spring bees is lower than autumn bees, indicating a poor development or large loss of bees in the winter. Interestingly, the clusters with shorter active season tend to have an overwintering index <1.

Honey yield

The collected data showed great differences in honey yield among the considered factors (Table 7). The overall average honey yield in our experiment was 23.4 kg. Genotypes belonging to the commercially used subspecies *A. m. ligustica* and *A. m. carnica* tended to have higher honey yields compared to the genotypes belonging to *A. m. mellifera* and *A. m. macedonica* (ranging from 40 kg in CarK and LigI to 15.2 in MelL) (Fig. 6A), although care must be placed in interpretation of these data, as significant differences among environmental clusters were also observed, with the most Southern locations (longer active season) having the highest honey yields (Fig. 6B). Overall, local genotypes collected higher amounts of honey than non-local ones (with 24.5 and 22.7 kg of honey respectively); although this difference was not significant, the interaction between genotype and origin was. The strong influence of environmental conditions is evident also by the

Table 5. Number of brood cells of each honey bee genotype (expressed as LS Mean \pm S.E) in the different environmental clusters adjusted, for the effect of origin and year (significant differences among clusters after Bonferroni post hoc analysis are indicated under the clusters, Mean values with *= p < 0.05; **= p < 0.01 and ***= p < 0.001).

Location	Chalkidiki/ Termini Imerese/ Unije	Avignon/ Le Bine Mantova/ Skopje/Probistip	Dimovci/ Plovdiv/Vinica	Bitola/ Schenkenturm	Bronowice/ Kunki/ Gasiory	Äikäs/ Flakkebjerg/ Monchgut/Lunz/ Kirchhain
Cluster name	Long season	Medium-long season	Medium	Medium-short	Short	Very short
No. of days with average T < 10°C	293	242	234	196	180	148
CarB				6,573 ± 2,029		9,887 ± 1,234
CarC	22,341 ± 1,752	10,982 ± 2,461		16,130 ± 2,371	14,620 ± 1,172	
CarG			5,085 ± 2,355	6,138 ± 1,755	17,908 ± 1,044	
CarK	15,430 ± 1,819				12,621±1,474	10,253±1,533
CarP			10,192 ± 2,404		17,031 ± 809	8,291 ± 1,418
CarL	17,833 ± 1,525				11,819 ± 1,376	6,035 ± 1,175
CarV	5,940 ± 2,066			4,547 ± 1,879	20,977 ± 1,376	
LigF	19,143 ± 1,654	15,245 ± 2,384				3,552 ± 1,948
LigI	14,939 ± 1,294	20,727 ± 1,586				
MacB	10,390 ± 1,656	14,919 ± 3,216	13,580 ± 1,599		16,452 ± 1,643	
MacG	17,696 ± 1,472	7,943 ± 2,217	12,135 ± 3,003	12,524 ± 2,216		4,211 ± 1,995
MacM	17,564 ± 1,458	14,941 ± 2,477		18,333 ± 2,818		10,191 ± 1,599
MelP		17,217 ± 5,264			13,032 ± 2,941	1,757 ± 6,986
MelF	18,352 ± 1,855	9,548 ± 3,775				5,098 ± 1,575
MelL	18,271 ± 2,372					6,762 ± 2,971
Sic	24,119 ± 1,385	15,734 ± 3,253				12,807 ± 2,354
MEAN	16,834 ± 544	14,139 ± 1042	10,981 ± 1,249	10,707 ± 892	15,557 ± 613	7,167 ± 837
	***	**	*	*	***	*

Table 6. GLM analysis of overwintering index (ratio of spring bees to autumn bees) using 'genotype', 'cluster', 'origin' and 'year' as fixed effect factors. a. R Squared = 0.478 (Adjusted R Squared = 0.431).

Source	df	Mean Square	F	Sig.
Model	51	28.931	10.268	0.000
Genotype	15	4.352	1.545	0.085
Cluster	5	32.629	11.581	0.000
Origin	1	0.666	0.236	0.627
Year	1	4.227	1.500	0.221
Genotype * origin	13	6.786	2.408	0.004
Genotype * Year	15	10.290	3.652	0.000
Error	572	2.818		
Total	623			

Table 7. GLM analysis of honey yield from the colonies using 'genotype', 'cluster', 'origin', and 'year' as fixed effect factors. a. R Squared = 0.765 (Adjusted R Squared = 0.747).

Source	df	Mean Square	F	Sig.
Model	33	11524.604	42.611	0.000
Genotype	14	1657.718	6.129	0.000
Cluster	4	3833.318	14.173	0.000
Origin	1	39.755	0.147	0.700
Year	1	1491.137	5.513	0.019
Genotype * Origin	12	1852.690	6.850	0.000
Error	431	270.459		
Total	464			

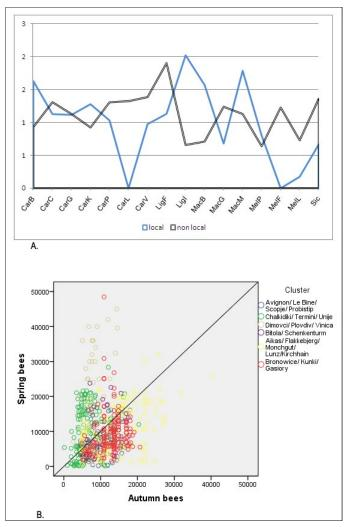
difference between the two years. Although colonies were weaker in the second year, having lower amounts of bees and brood, the honey harvested was higher than in the first year (25.5 kg and 21.5 kg respectively).

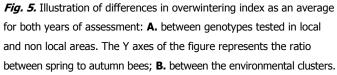
Relations between development parameters, varroa infestation and colony survival

The complete data set gave us the possibility of investigating relations between parameters: we thus found that:

- the number of adult bees in the autumn of both 2010 and 2011 was negatively correlated to varroa infestation level in July, August, and September of the same year (r =-0.218, P < 0.005; r = -0.247, P < 0.005; r = -0.516, P < 0.001, respectively for 2010; and r = -0.348, P < 0.001; r = -0.445, P < 0.001; r = -0.675, P < 0.001, respectively for 2011);
- the number of bees in spring 2010 was negatively correlated with varroa infestation levels in the previous October (r =-0.405; P = < 0.005) (for varroa infestation levels see: Meixner *et al.*, 2014);
- varroa infestation levels during June and July were positively correlated with the number of adult bees and number of brood cells during the previous spring (r = 0.209, P < 0.005; r = 0.409, P < 0.001 for the number of bees and r = 0.325, P < 0.001; r = 0.135, P < 0.05 for the brood cells);

- varroa infestation levels during September were also found to be positively correlated with number of bees and number of brood cells during summer (r = 0.139, P < 0.05; r = 0.151, P < 0.05, for number of bees and number of brood cells respectively);
- the survival duration of the honey bee colonies was positively correlated to the number of bees and brood cells in summer and to the number of bees in autumn of the first year (r = 0.299, P < 0.001; r = 0.340, P < 0.001; r = 0.428, P < 0.001, respectively for summer bees, summer brood and autumn bees of 2010) (for details on duration of survival see Büchler *et al.*, 2014);
- the overwintering ability of the colonies was positively correlated to honey yield in the next season (r = 0.368, P < 0.000);
- survival days were not correlated to overwintering index (r = 0.084; P > 0.05).





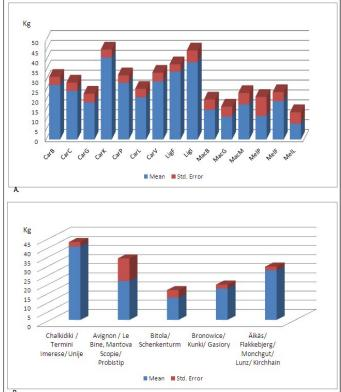


Fig. 6. Graphical illustrations of the honey (kg) harvested from: **A.** each specific genotypes; **B.** in each environmental cluster.

Discussion

Along the distribution range of honey bees, the ecosystem circumstances can vary from extremely hot deserts in southern regions to long and hard winters with temperatures of -45°C in northern European forests. Accordingly, the annual active flight and forage season can be the whole year round or be restricted to just a few months (in Northern Europe the bees are forced to stay in winter cluster for almost seven months). The annual cycle of colony development of European honey bees has been described in many independent studies from America (Avitabile, 1978; Harris, 2008; 2009; 2010) to Europe (Wille and Gerig, 1976; Liebig, 1996) and Asia (Gong, 1980). Honey bees display a great range of behavioural and morphological differences resulting from adaptation to such diverse environments.

During our experiment the average annual temperature ranged from 3.68°C in Äikäs, Finland to 16.95°C in Chalkidiki, Greece, with the lowest number of days < 10°C in Termini Imerese, Italy; Unije, Croatia and Chalkidiki, Greece (52, 53 and 72 respectively) and highest number of days < 10°C in Äikäs, Finland followed by Flakkebjerg, Denmark (241 and 220 days, respectively). The opposite trend was found for the days with T > 10°C and with T > 30°C (Table 1). These parameters clearly demonstrate the high differences in the climatic conditions and the consequence in terms of possible bee-active days among the European locations considered in our experiment.

The most striking effect of the different environmental conditions on colony development was the lower number of adult bees in southern Europe (longer active season) compared to northern Europe (shorter active season). This value, which refers to the whole two years of the experiment, could reflect the tendency of the colonies placed in cold climates to keep high numbers of bees to increase probability of survival during the long inactive season. The fact that local genotypes had higher adult bee populations in their area of origin than outside, could indicate specific adaptations to environmental conditions that allow individual bees to survive longer and thus to generate a larger colony population. This hypothesis finds confirmation in the fact that the same differences were not observed in the brood population, which was actually highest in the southern-most cluster: thus the number of bees is lower and the number of brood cells is higher in locations with longer active season. The above difference and its relationship with the number of days with $T > 10^{\circ}$ C indicates one of the following two factors: 1. shorter life-span of bees in areas of longer active season; 2. a higher proportion of foraging bees (not considered in the estimation). It has indeed been shown that reductions in colony population are associated with shorter worker life spans, younger worker foraging ages, and increased rates of comb building, brood rearing, and population growth (Winston and Fergusson, 1985; Winston et al., 1985). The second hypothesis could be due to a more precocious onset of foraging, which can be the result of pathological conditions - it is well known that bees infected by Nosema spp. start foraging earlier (Wang and Moller, 1970a, b; Tofilski, 2009) or simply to a higher number of beeactive days and general better foraging conditions – the active flight season and the honey yield were indeed highest in the most southern cluster. An indication of large differences in adult bee life-span come from the ratio between the two developmental stages: if the ratio is multiplied by the length of development in days we find that the estimation of life-span ranges from 12 to 42 days, showing a strong influence of the cluster (environment) with the tendency of a higher average life expectancy in the colder regions.

It is also important to state that the number of bees developed in a specific location is also the result of parameters such as management techniques and measuring accuracy, parameters that we tried to keep as constant as possible (e.g. self-evaluation of measuring accuracy; see Costa *et al.*, 2012b), but still subject to error and variation. However, we feel that these estimates are more accurate than estimates made by measuring brood area and then making assumptions on adult bee life. For example, a study by Hauser and Lensky (1994) reports for a Mediterranean location an average population of *A. m. ligustica* adult bees of 66,000, a value much greater than the ones found in our study at any location. It is true that in our study we applied no chemical treatment to control varroa mites, and thus our colonies were smaller in the second year than what they probably would have been with treatment, thus lowering the overall mean value. However, it must also be noted that Hauser and Lensky did not use the 'Liebefeld method'

or a similarly accurate one for estimating the actual number of adult bees; rather, they calculated the number of adult bees based on the brood area and on an assumption of the duration of adult bee life-span.

As mentioned above, the colonies were found to be weaker during the second year of the experiment, in terms of both adult bee population and number of brood cells, probably as a result of increased varroa infestation during the second year, and maybe the increased age of the queens (Woyke, 1984; Genç, 1992; Kostarelou-Damianidou et al., 1995; Akyol et al., 2008). Indeed we found significant negative correlations between mite infestation levels and the number of adult bees in the following months, and after the winter. Previous studies have shown that colony losses are linked to varroa infestation levels, but also to the age of the gueen and the size of the colony in the autumn (Genersch et al., 2010). An increased number of brood cells and adult bees in the summer also results in an increased number of varroa mites, which in turn may result in a higher virus titers of the bees (see also Genersch et al., 2010; Meixner et al., 2014). It is therefore interesting to know or even to predict the survival of a colony according to varroa levels and population in summer and autumn. Our strategy of not treating the colonies allowed us to observe the natural interactions between genotype and environment and their effects on colony vitality. The same can also be measured by the ability of the colony to overwinter with a high number of adult bees, which probably will result in a more successful spring development, as has been shown by Harris (2008, 2010). Locations with long active season tend to have higher numbers of spring bees compared to autumn bees (thus higher overwintering index) but lower numbers of bees as an overall. We also found that the various genotypes performed differently in local or in non-local environments, thus demonstrating the adaptation of the local populations to their specific area of origin. Similar effects have been demonstrated with dairy cattle (Hammami et al., 2008).

The performance of a honey bee colony can also be described by its ability to collect honey and be productive. Although the management of the colonies during this experiment did not allow normal practice for honey production, and it was not specifically orientated to honey production, we collected data in order to see the effect of the GEI on this important apicultural characteristic. Under the restrictions of the limited data available, the local genotypes showed a trend to collect more honey than the non-local ones, which shows their ability to develope higher adult bee populations (as we found in the present study) and better ability to forage on the local flora. This adaptation and their longer survivorship (see Büchler et al., 2014) could also explain the fact that the survived colonies (most of them of local genotypes) had higher honey production during the second year. GEI which resulted in higher honey production, linked to higher spring development, have also been shown by Costa et al. (2012a) on different Italian honey bee populations. Although our experiment did not show any relationship between survival duration and overwintering ability, is very possible that colonies which survive have also higher number of

bees in spring compared to autumn and they can probably develope quicker and stronger in order to produce higher amounts of honey. And indeed this was found in our experiment: colonies with higher overwintering ability produce more honey.

However, we should always keep in mind that in our experimental conditions colony assessments, both in spring and autumn, were performed when it was permitted by the environmental conditions. Furthermore, each genotype was tested in different environmental conditions/locations, and it is possible that some genotypes were tested in more favourable conditions than others, especially in terms of honey production. This might explain the overall not significant effect of the factor 'origin' but the significant effect of the interaction between 'genotype' and 'origin'.

Based also on the correlations performed between the survival for Greek locations was provided by Regio and Quality Control of Thessaloniki. Finall state that high numbers of bees in spring leads to high number of bees in summer, which leads to high levels of varroa in summer and autumn and eventually in low number of bees in autumn and probably low survival for next spring.

Pollen storage levels may also have a direct effect on colony fitness as they are related to immediate colony growth rates via brood production (Brodschneider and Crailsheim, 2010; Odoux *et al.*, 2014). However, pollen storage in this study was recorded in a way to show shortage or levels of abundance only. Therefore, although it showed significant influence on all characters determined, this was not enough to be analysed further for its specific differentiated effects on colony growth.

Intensive breeding activities during the last decades are limiting the number of subspecies or ecotypes as they favour specific breeds or commercial lines. However, it is well documented that high diversity of honey bee populations still exists in Europe (De la Rua *et al.*, 2009; Bouga *et al.*, 2011; Ivanova *et al.*, 2012). Therefore, the questions to be answered are: why does this high diversity exist? Do we need to preserve it for specific reasons? The results from the colony development in the European GEI experiment show that there are good reasons to believe that the diversity is the result of natural selection favouring specific phenotypes with important local adaptations, resulting in improved fitness of each population. Furthermore, the data highlights the significance of using local populations in breeding programmes.

Acknowledgements

The Genotype and Environment Interactions experiment and this Special Issue of the *Journal of Apicultural Research* were conceived at meetings and workshops organised by COLOSS. The COLOSS (Prevention of honey bee COlony LOSSes) association (http://coloss.org/) is an international, non-profit association based in Bern, Switzerland that is focussed on improving the well-being of bees at a global level.

Between 2008 and 2012, COLOSS was funded by COST (European Cooperation in Science and Technology) through the COST Action FA0803. We gratefully acknowledge COLOSS, not only for funding numerous workshops during the course of the experiment which facilitated the exchange of samples and ideas, and the analyses described in this paper, but also for the excellent collaboration and warm working atmosphere. COLOSS is now supported by the Ricola Foundation - Nature & Culture and has funded Open Access for this paper. We wish to thank all the technical staff involved in the experiment and contributing beekeepers. Research in the Italian locations was performed in the framework of the APENET project. Meteorological data for Italian locations was kindly provided by ARPA Lombardia and Servizio Agrometeorologico Informativo Siciliano. Meteorological data for Greek locations was provided by Regional Centre of Plant Protection and Quality Control of Thessaloniki. Finally we wish to thank the two referees for their constructive comments.

References

- AKYOL, E; YENINAR, H; KORKMAZ, A; ÇAKMAK, I (2008) An observation study on the effects of queen age on some characteristics of honey bee colonies. *Italian Journal of Animal Sciences* 7: 19-25. http://dx.doi.org/10.4081/ijas.2008.19
- AVITABILE, A (1978) Brood rearing in honey bee colonies from late autumn to early spring. *Journal of Apicultural Research*, 17: 69-73.
- BARTOMEUS, I; ASCHER, J S; GIBBS, J; DANFORTH, B N; WAGNER, D L; HEDTKE, S M; WINFREE, R (2013) Historical changes in north-eastern US bee pollinators related to hared ecological traits. *Proceedings of National Academy of Sciences* 110(12): http://dx.doi.org/10.1073/pnas.1218503110
- BAR-COHEN, R; ALPERN, G; BAR-ANAN, R (1978) Progeny testing and selecting Italian queens for brood area and honey production. *Apidologie*, 9: 95-100.
- BORTOLOTTI, L; COSTA, C (2014) Chemical communication in the honey bee society. In *C Mucignat; C Caretta (Eds). Neurobiology* of chemical communication. Taylor & Francis Group; Boca Raton, FL, USA. pp. 143-206.
- BOUGA, M; ALAUX, C; BIENKOWSKA, M; BÜCHLER, R; CARRECK, N L;
 CAUIA, E; CHLEBO, R; DAHLE, B; DALL'OLIO, R; DE LA RÚA, P;
 GREGORC, A; IVANOVA, E; KENCE, A; KENCE, M; KEZIC, N;
 KIPRIJANOVSKA, H; KOZMUS, P; KRYGER, P; LE CONTE, Y;
 LODESANI, M; MURILHAS, A M; SICEANU, A; SOLAND, G; UZUNOV,
 A; WILDE, J (2011) A review of methods for discrimination of honey
 bee populations as applied to European beekeeping. *Journal of Apicultural Research* 50(1): 51-84.
 http://dx.doi.org/10.3896/ibra.1.50.1.06

243

BRODSCHNEIDER, R; CRAILSHEIM, K. (2010) Nutrition and health in honey bees. Apidologie 41: 278-294.

http://dx.doi.org/10.1051/apido/2010012

- BÜCHLER, R; COSTA, C; HATJINA, F; ANDONOV, S; MEIXNER, M D; LE CONTE, Y; UZUNOV, A; BERG, S; BIENKOWSKA, M; BOUGA, M; DRAZIC, M; DYRBA, W; KRYGER, P; PANASIUK, B; PECHHACK-ER, H; PETROV, P; KEZIC, N; KORPELA, S; WILDE, J (2014) The influence of genetic origin and its interaction with environmental effects on the survival of Apis mellifera L. colonies in Europe. Journal of Apicultural Research 53(2): 205-214. http://dx.doi.org/10.3896/IBRA.1.53.2.03
- BURDON, R D (1977) Genetic correlation as a concept for studying genotype-environment interaction in forest tree breeding. Silvae Genetica 26: 5-6.
- CHARISTOS, L (2013) Morphological, genetical and productive characteristics of honey bee (Apis mellifera L.) populations in the phytosociological composition of North and Central Greece. [Morfološke, genetske i proizvodne karakteristike populacija medonosnih pčela (Apis mellifera I.) u zavisnosti od sastava fitocenoza severne i centralne Grčke] PhD Thesis. Faculty of Agriculture, University of Belgrade, Serbia. 131 pp.
- CHAUZAT, M P; CARPENTIER, P; MARTEL, A C; BOUGEARD, S; COUGOULE, N; PORTA, P (2009) Influence of pesticide residues on honey bee (Hymenoptera: Apidae) colony health in France. Environmental Entomology 38: 514-523. http://dx.doi.org/10.1603/022.038.0302
- phenotypes across different origins and locations: evidence for 241 genotype by environment interactions in the Italian honey bee (Apis mellifera ligustica). Apidologie 43(6): 634-642. http://dx.doi.org/10.1007/s13592-242 012-0138-9 243
- COSTA, C; BERG, S; BIENKOWSKA, M; BOUGA, M; BUBALO, D; BÜCHLER, R; CHARISTOS, L; LE CONTE, Y; DRAZIC, M; DYRBA, W; FILLIPI, J; HATJINA, F; IVANOVA, E; KEZIC, N; KIPRIJANOVSKA, H; KOKINIS, M; KORPELA, S; KRYGER, P; LODESANI, M; MEIXNER, M; PANASIUK, B; PECHHACKER, H; PETROV, P; OLIVERI, E; RUOTTINEN, L; UZUNOV, A; VACCARI, G; WILDE, J (2012) A Europe-wide experiment for assessing the impact of genotypeenvironment interactions on the vitality of honey bee colonies: methodology. Journal of Apicultural Science, 56: 147-158. http://dx.doi.org/10.2478/v10289-012-0015-9
- COX-FOSTER, D L; CONLAN, S; HOLMES, E C; PALACIOS, C; EVANS, J D; MARTINSON, V; VANENGELSDORP, D; KALKSTEIN, A L; DRYSDALE, A; HUI, J; ZHAI, J; CUI, L; HUTCHISON, S K; SIMONS, J F; EGHOLM, M; PETTIS, J S; LIPKIN, W I (2007) A metagenomic survey of microbes in honey bee Colony Collapse Disorder. Science 318: 283-287. http://dx.doi.org/10.1126/science.1146498

- DELAPLANE, K S; VAN DER STEEN, J; GUZMAN, E (2013) Standard methods for estimating strength parameters of Apis mellifera colonies. In V Dietemann; J D Ellis; P Neumann (Eds) The COLOSS BEEBOOK, Volume I: standard methods for Apis mellifera research. Journal of Apicultural Research 52(1): http://dx.doi.org/10.3896/IBRA.1.52.1.03
- DE LA RÚA, P; JAFFÉ, R; DALL'OLIO, R; MUÑOZ, I; SERRANO, J (2009) Biodiversity, conservation and current threats to European honey bees. Apidologie 40(3): 263-284. http://dx.doi.org/10.1051/apido/2009027
- DE MIRANDA, J R; GENERSCH, E (2010) Deformed wing virus. Journal of Invertebrate Pathology 103: 48-61. http://dx.doi.org/10.1016/j.jip2009.06.012
- DE MIRANDA, J R; CORDONI, G; BUDGE, G (2010) The acute bee paralysis virus-Kashmir bee virus-Israeli acute paralysis virus complex. Journal of Invertebrate Pathology 103: 30-47. http://dx.doi.org/10.1016/j.jip2009.06.014
- DESNEUX, N; DECOURTYE, A; DELPEUCH, J M (2007) The sub lethal effects of pesticides on beneficial arthropods. Annual Review of Entomology 52: 81-106.
- DI PRISCO, G; CAVALIERE, V; ANNOSCIA, D; VARRICCHIO, P; CAPRIO, E; NAZZI, F; GARGIULO, G; PENNACCHIO, F (2013) Neonicotinoid clothianidin adversely affects insect immunity and promotes replication of a viral pathogen in honey bees. Proceedings of National Academy of Science 110(46): 1-6. http://dx.doi.org/10.1073/pnas.1314923110
- COSTA, C; LODESANI, M; BIENEFELD, K (2012a) Differences in colony DOWNEY, D L; WINSTON, M L (2001) Honey bee colony mortality and productivity with single and dual infestations of parasitic mite species. Apidologie 32(6): 567-575. http://dx.doi.org/10.1051/apido:2001144
 - EFSA (2008) Bee mortality and bee surveillance in Europe. The Efsa
 - Journal 154: 1-28.
 - FALCONER, D S; MACKAY, T F C (1996) Introduction to quantitative genetics (4th Ed.). Longman Scientific and Technical; New York, USA.
 - FARRAR, C L (1937) The influence of colony populations on honey production. Journal of Agricultural Research 54(12): 945-954.
 - FOLEY, J A; DEFRIES, R; ASNER, G P; BARFORD, C; BONAN, G; CARPENTER, S R; CHAPIN, F S; COE, M T; DAILY, G C; GIBBS, H K; HELKOWSKI, J H; HOLLOWAY, T; HOWARD, E A; KUCHARIK, C J; MONFREDA, C; PATZ, J A; PRENTICE, I C; RAMANKUTTY, N; SNYDER, P K (2005) Global consequences of land use. Science 309: 570-4. http://dx.doi.org/10.1126/science.1111772
 - MORGAN, N A; QUAN, P L; BRIESE, T; HORNING, M; GEISER, D M; FRANCIS, R M; KRYGER, P; MEIXNER, M; BOUGA, M; IVANOVA, E; ANDONOV, S; BERG, S; BIENKOWSKA, M; BÜCHLER, R; CHARISTOS, L; COSTA, C; DYRBA, W; HATJINA; F; PANASIUK, B; PECHHACKER, H; KEZIĆ, N; KORPELA, S; LE CONTE, Y; UZUNOV, A; WILDE, J (2014b) The genetic origin of honey bee colonies used in the Genotype-Environment-Interactions experiment: a comparison of methods. Journal of Apicultural Research 53(2): 188-204. http://dx.doi.org/10.3896/IBRA.1.53.2.02

- FRAZIER, M; MULLIN, C; FRAZIER, J; ASHCRAFT, S (2008) What have HAUSER, H; LENSKY, Y (1994) The effect of the honey bee (Apis pesticides got to do with it? American Bee Journal 148: 521-523.
- FRIES, I; IMDORF, A; ROSENKRANZ, P (2006) Survival of mite infested (Varroa destructor) honey bee (Apis mellifera) colonies in a Nordic climate. Apidologie 37(5): 564-570.

http://dx.doi.org/10.1051/apido:2006031

- GENC, F (1992) A study on determination of the effects of rising different ages queens on colony performance. Proceedings of 1st Beekeeping Seminar East Anatolia, Erzurum, Turkey. pp. 76-95.
- GENERSCH, E; VON DER OHE, W; KAATZ, H; SCHROEDER, A; OTTEN, C; BÜCHLER, R; BERG, S; RITTER, W; MÜHLEN, W (2010) The German bee monitoring project: a long term study to understand periodically high winter losses of honey bee colonies. Apidologie 41: 332-352. http://dx.doi.org/10.1051/apido/2010014
- GERSTUNG, F (1890) Das Grundgesetz der Brut- und Volksentwicklung der Bienen. Druck und Verlag von Mar Rössler; Bremen, Germany. pp. 3-50.
- Press, Fuzhou, Japan.
- GUZMÁN-NOVOA, E; PAGE, R E (1999) Selective breeding of honey bees (Hymenoptera: Apidae) in Africanized areas. Journal of Economic Entomology 92: 521-525.
- N (2008) Genotype X environment interaction for milk yield in Holsteins using Luxembourg and Tunisian populations. Journal of Dairy Science 91: 3661-3671.
- HARBO, J R (1986) Effect of population size on brood production, worker survival and honey gain in colonies of honey bees. Journal KOSTARELOU-DAMIANIDOU, M; THRASYVOULOU, A; TSELIOS, D; of Apicultural Research 25(1): 22-29.
- HARRIS, J L (1985) A model of honey bee colony population-dynamics. Journal of Apicultural Research 24(4): 228-236.
- HARRIS, J L (2008) Development of honey bee colonies initiated from package bees on the northern Great Plains of North America. Journal of Apicultural Research 47(2): 141-150. http://dx.doi.org/10/3896/IBRA.1.47.2.10
- HARRIS, J L (2009) Development of honey bee colonies on the Northern Great Plains of North America during confinement to winter quarters. Journal of Apicultural Research 48(2): 85-90. http://dx.doi.org/10.3896/IBRA.1.48.2.01
- colony development on the Northern Great Plains of north America after removal from an indoor winter storage facility. Journal of Apicultural Research 49(2): 159-169.

http://dx.doi.org/10.3896/IBRA.1.49.2.04

HATJINA, F; PAPAEFTHIMIOU, C; CHARISTOS, L; DOGAROGLU, T; BOUGA, M; EMMANOUIL, C; ARNOLD, G (2013) Sublethal doses of rhythm of honey bees in vivo. Apidologie 44(4): 467-480. http://dx.doi.org/10.1007/S13592-013-0199-4

- mellifera L.) queen age on worker population, swarming and honey yields in a subtropical climate. Apidologie 25: 566-578. http://dx.doi:10.1051/apido:19940607
- HEINRICH, B (1996) How the honey bee regulates its body temperature. Bee World 77: 130-137.
- HIGES, M; MARTIN, R; MEANA, A (2006) Nosema ceranae, a new microsporidian parasite in honey bees in Europe. Journal of Invertebrate Pathology 92: 93-95. http://dx.doi.org/10.1016/j.jip.2006.02.005
- IMDORF, A; RUOFF, K; FLURI, P (2011) Sviluppo delle colonie di api mellifere. ALP Forum, 68.
- IMDORF, A; BUEHLMANN, G; GERIG, L; KILCHENMANN, V; WILLE, H (1987) Überprüfung der Schätzmethode zur Ermittlung der Brutfläche und der Anzahl Arbeiterinnen in freifliegenden Bienenvölkern. Apidologie 18: 137-146. http://dx.doi.org/10.1051/apido/2010029
- GONG, Y F (1980) Apiculture. Fujian Agricultural Science and Technology IVANOVA, E; BOUGA, M; STAYKOVA, T; MLADENOVIC, M; RASIC, S; CHARISTOS, L; HATJINA, F; PETROV, P (2012) The genetic variability of honey bees from the Southern Balkan Peninsula, based on alloenzimyc data. Journal of Apicultural Research 51(4): 329-335. http://dx.doi.org/10.3896/IBRA.1.51.4.06
- HAMMAMI, H; REKIK, B; SOYEURT, H; BASTIN, C; STOLL, J; GENGLER, JOHNSON, R M; EVANS, J D; ROBINSON, G E; BERANBAUM, M R (2009) Changes in transcript abundance relating to Colony Collapse Disorder in honey bees (Apis mellifera). Proceedings of the National Academy of Sciences 106: 14790-14795.

http://dx.doi.org/10.1073/pnas.0906970106

- BLADENOPOULOS, K (1995) Brood and honey production of honey bee colonies requeened at various frequencies. Journal of Apicultural Research 34(1): 9-14.
- KREMEN, C; WILLIAMS, N M; AIZEN, M A; GEMMILL-HERREN, B; LEBUHN, G; MINCKLEY, R; PACKER, L; POTTS, S G; ROULSTON, T; STEFFAN-DEWENTER, I; VAZQUEZ, D P; WINFREE, R; ADAMS, L; CRONE, E E; GREENLEAF, S S; KEITT, T H; KLEIN, A-M; REGETZ, J; RICKETTS, T H (2007) Pollination and other ecosystem services produced by mobile organisms: a conceptual framework for the effects of land-use change. Ecology Letters 10: 299-314. http://dx.doi.org/10.1111/J.1461-0248.2007.01018.X
- HARRIS, J L (2010) The effect of requeening in late July on honey bee LAZZARO, B P (2008) Natural selection on the Drosophila antimicrobial immune system. Current Opinion in Microbiology 11: 284-289. http://dx.doi.org/10.1016/j.mib.2008.05.001
 - LIEBIG, G (1996) Entwicklung von Bienenvölkern. In der Fressensäckern 10, D-74321 Bietigheim-Bissingen, Festschrift der Gesellschaft der Freunde der landesanstalt für Bienenkunde der Universität Hohenheim, Germany.
 - imidacloprid decreased size of hypopharyngeal glands and respiratory LE CONTE, Y; DE VAUBLANC, G; CRAUSER, D; JEANNE, F; ROUSSELLE, J C; BECARD, J M (2007) Honey bee colonies that have survived Varroa destructor. Apidologie 38(6): 566-572. http://dx.doi.org/10.1051/apido:2007040

- LEE, P C; WINSTON, M L (1985) The influence of swarm size on brood production and emergent worker weight in newly founded honey bee colonies (Apis mellifera L.). Insects Sociaux 32: 96-103.
- LEE, P C; WINSTON, M L (1987). Effects of reproductive timing and colony size on the survival, offspring colony size and drone production in the honey bee (Apis mellifera). Ecological Entomology RINDERER, T E; HELLMICH, R L (1991) The process of Africanization. 12: 187-195.
- LOUVEAUX, J; ALBISETTI, M; DELANGUE, M; THEURKAUFF, J (1966) Les modalitées de l'adaptation des abeilles (Apis mellifera L.) au milieu naturel. Annales de l'Abeilles, 9: 323-350.
- MALONE, L A; GATEHOUSE, H S (1998) Effects of Nosema apis infection on honey bee (Apis mellifera) digestive proteolytic enzyme activity. Journal of Invertebrate Pathology 71(2): 69-174.
- MEIXNER, M D; COSTA, C; KRYGER, P; HATJINA, F; BOUGA, M; IVANOVA, E; BÜCHLER, R (2010) Conserving diversity and vitality for honey bee breeding. Journal of Apicultural Research 49(1): 85-92. SPLEEN, A M; LENGERICH, E J; RENNICH, K; CARON, D; ROSE, R; http://dx.doi.org/10.3896/IBRA.1.49.1.12
- MEIXNER, M D; FRANCIS, R M; GAJDA, A; KRYGER, P; ANDONOV, S; UZUNOV, A; TOPOLSKA, G; COSTA, C; AMIRI, E; BERG, S; BIENKOWSKA, M; BOUGA, M; BÜCHLER, R; DYRBA, W; GURGULOVA, K; HATJINA, F; IVANOVA, E; JANES, M; KEZIC, N; KORPELA, S; LE CONTE, Y; PANASIUK, B; PECHHACKER, H; TSOKTOURIDIS, G; VACCARI, G; WILDE, J (2014) Occurrence of parasites and pathogens STEINHAUER, N A; RENNICH, K; WILSON, M E; CARON, D M; in honey bee colonies used in a European genotype - environment - interactions experiment. Journal of Apicultural Research 53(2): 215-229. http://dx.doi.org/10.3896/IBRA.1.53.2.04
- MICHENER, C D (1964) Evolution of the nests of bees. American Zoologist 4: 227-239.
- NAZZI, F; BROWN, S P; ANNOSCIA, D; DEL PICCOLO, F; DI PRISCO, G TOFILSKI, A (2009) Shorter-lived workers start foraging earlier. Insects (2012) Synergistic parasite-pathogen interactions mediated by host immunity can drive the collapse of honey bee colonies. PLoS Pathogens 8(6): e1002735.

http://dx.doi.org/10.1371/journal.ppat.1002735

NEUMANN, P; CARRECK, N L (2010) Honey bee colony losses. Journal of Apicultural Research 49(1): 1-6.

http://dx.doi.org/10.3896/IBRA.1.49.1.01

- NGUYEN, B K; SAEGERMAN, C; PIRARD, C; MIGNON, J; WIDART, J; TUIRIONET, B; VERHEGGEN, F J; BERKVENS, D; PAUW, E; HAUBRUGE, E (2009) Does imidacloprid seed-treated maize have an impact on honey bee mortality? Journal of Economic Entomology 102: 616-623. http://dx.doi.org/10.1603/029.102.0220
- ODOUX, J F; AUPINEL, P; GATEFF, S; REQUIER, F; HENRY, M; BRETAGNOLLE, V (2014) ECOBEE: a tool for long-term bee colony monitoring at landscape scale in west European intensive agrosystems. Journal of Apicultural Research 53(1): 57-66. http://dx.doi.org/10.3896/IBRA.1.53.1.05
- PARKER, R; MELATHOPOULOS, A P; WHITE, R; PERNAL, S F; GUARNA, M M; FOSTER, L J (2010) Ecological adaptation of diverse honey bee (Apis mellifera) Populations. PLoS ONE 5(6): e11096. http://dx.doi.org/10.1371/journal.pone.0011096

- RAŠIĆ, B S (2013) Morphological, genetical and productive characteristics of selected lines of honey bee(Apis mellifera carnica) [Morfološke, genetske i proizvodne karakteristike selekcionisanih linija medonodne pčele (Apis mellifera carnica)]. PhD Thesis. Faculty of Agriculture, University of Belgrade, Serbia. 156 pp.
- In M Spivak; D J Fletcher; M D Breed (Eds), The "African" honey bee. Westview Press; Boulder, CO, USA. pp. 95-117.
- SAKAGAMI, S F; FUKUDA, H (1968) Life tables for worker honey bees. Researches on Population Ecology 10(2): pp. 127-139.
- SAS INSTITUTE (2009) The SAS System for Windows. Version 9.2. SAS Institute, Inc.; Cary, NC, USA.
- SEELEY, T D; VISSCHER, P K (1985) Survival of honey bees in cold climates: the critical timing of colony growth and reproduction. Ecological Entomology 10: 81-88.
- PETTIS, J S; HENSON, M; WILKES, J T; WILSON, M; STITZINGER, J; LEE, K; ANDREE, M; SNYDER, R; VANENGELSDORP, D (2013) A national survey of managed honey bee 2011-12 winter colony losses in the United States: results from the Bee Informed Partnership. Journal of Apicultural Research 52(2): 44-53. http://dx.doi.org/10.3896/IBRA.1.52.2.07
- LENGERICH, E J; PETTIS, J S; ROSE, R; SKINNER, J A; TARPY, D R; WILKES, J T; VANENGELSDORP, D (2014) A national survey of managed honey bee 2012-2013 annual colony losses in the USA: results from the Bee Informed Partnership. Journal of Apicultural *Research* 53(1): 1-18. http://dx.doi.org/10.3896/IBRA.1.53.1.01
- Sociaux 56: 359-366. http://dx.doi.org/10.1007/s00040-009-0031-3
- UZUNOV, A [Узунов, A] (2013) Biological and productive characteristics of native honey bee (Apis mellifera macedonica) on the territory of Republic of Macedonia. [Биолошки и производни карактеристики на автохтоната медоносна пчела (Apis mellifera *macedonica*) на територијата на Република Македонија. Докторска дисертација, Факултет за земјоделски науки и храна - Скопје, Република Македонија] PhD thesis, Faculty for Agricultural Sciences and Food, Skopje, Macedonia. 107 pp.
- VAN DER ZEE, R; PISA, L; ANDONOV, S; BRODSCHNEIDER, R; CHARRIERE, J-D; CHLEBO, R; COFFEY, M F; CRAILSHEIM, K; DAHLE, B; GAJDA, A; GRAY, A; DRAZIC, M; HIGES, M; KAUKO, L; KENCE, A; KENCE, M; KEZIC, N; KIPRIJANOVSKA, H; KRALJ, J; KRISTIANSEN, P; MARTIN-HERNANDEZ, R; MUTINELLI, F; NGUYEN, B K; OTTEN, C; ÖZKIRIM, A; PERNAL, S F; PETERSON, M; RAMSAY, G; SANTRAC, V; SOROKER, V; TOPOLSKA, G; UZUNOV, A; VEJSNÆS, F; WEI, S; WILKINS, S (2012) Managed honey bee colony losses in Canada, China, Europe, Israel and Turkey, for the winters of 2008-2009 and 2009-2010. Journal of Apicultural Research 51(1): 100-114. http://dx.doi.org/10.3896/IBRA.1.51.1.12

- J-D; CHLEBO, R; COFFEY, M F; DAHLE, B; DRAZIC, M M; KAUKO, L; KRETAVICIUS, J; KRISTIANSEN, P; MUTINELLI, F; OTTEN, C; PETERSON, M; RAUDMETS, A; SANTRAC, V; SEPPÄLÄ, A; SOROKER, V; TOPOLSKA, G; VEJSNÆS, F; GRAY, A (2014) Results of international standardised beekeeper surveys of colony losses for winter 2012-2013: analysis of winter loss rates and mixed effects modelling of risk factors for winter loss. Journal of Apicultural Research 53(1): 19-34. http://dx.doi.org/10.3896/IBRA.1.53.1.02
- VANENGELSDORP, D; CARON, D; HAYES, J; UNDERWOOD, R; HENSON, M; RENNICH, K; SPLEEN, A; ANDREE, M; SNYDER, R; LEE, K; ROCCASECCA, K; WILSON, M; WILKES, J; LENGERICH, E; PETTIS, J (2012) A national survey of managed honey bee 2010-11 winter colony losses in the USA: results from the Bee Informed Partnership. Journal of Apicultural Research 51(1): 115-124. http://dx.doi.org/10.3896/IBRA.1.51.1.14
- VIEIRA, C; PASYUKOVA, E G; ZENG, Z B; HACKETT, J B; LYMAN R F; MACKAY, T F (2000) Genotype-environment interaction for Genetics 154: 213-227.
- WANG, D; MOELLER, F (1970a) Comparison of the free amino acid composition in the haemolymph of healthy and Nosema-infected female honey bees. Journal of Invertebrate Pathology 15: 202-206. WOYKE, J (1984) Correlation and interaction between population,
- WANG, D; MOELLER, F (1970b) The division of labour and queen attendance behaviour of Nosema-infected worker honey bees. Journal of Economic Entomology 63: 1539-1541.

- VAN DER ZEE, R; BRODSCHNEIDER, R; BRUSBARDIS, V; CHARRIÈRE, WILLE, H; GERIG, L (1976) Massenwechsel des Bienenvolkes. IV. Zusammenspiel der Eilegetätigkeit der Königin, der Bienenschlupfrate der Arbeiterinnen, Schweizerische Bienen-Zeitung, 99: 16-25, 125 -140, 245-257.
 - WINSTON, M L (1979) Intra-colony demography and reproductive rate of the Africanized honey bee in South America. Behavioral Ecology and Sociobiology 4: 279-292.
 - WINSTON, M L (1980) Swarming, afterswarming, and reproductive rate of unmanaged honey bee colonies (Apis mellifera). Insects Sociaux 27: 391-398.
 - WINSTON, M L (1987) The biology of the honey bee. Harvard University Press; USA. 281 pp.
 - WINSTON, M L; DROPKIN, J A; TAYLOR, O R (1981) Demography and life-history characteristics of two honey bee races (Apis mellifera). Oecologia 48: 407-413.
 - WINSTON, M L; FERGUSSON, L A (1985) The effect of worker loss on temporal caste structure in colonies of the honey bee (A. mellifera L.). Canada Journal of Zoology 63: 777-780.
 - quantitative trait loci affecting life span in Drosophila melanogaster. WINSTON, M L; MITCHELL, S R; PUNNETT, E N (1985) Feasibility of package honey bee (Hymenoptera: Apidae) production in southwestern British Columbia, Canada. Journal of Economic Entomology 78: 1037-1041.
 - length of worker life and honey production by honey bees in a temperate region. Journal of Apicultural Research 23: 148-156.