Design Monitoring Electrical Power Consumtion at Computer Cluster

Submission date: 09-Mar-2021 06:00PM (UTC+0800) Submission ID: 1528284950 File name: siding-semester-genap-2019-2020-design_monitoring_electrical.pdf (604.76K) Word count: 2265 Character count: 12282 Journal of Physics: Conference Series

Design Monitoring Electrical Power Consumtion at Computer Cluster

Enggar Alfianto⁽¹⁾, Siti Agustini⁽¹⁾, Syahri Muharom⁽²⁾, Febdian Rusydi⁽³⁾, Ira Puspitasari⁽⁴⁾

1445 (2020) 012027

¹Department of Computer System, Institut Teknologi Adhi Tama Surabaya, Jl. Arief Rachman Hakim No 100, Surabaya, Indonesia

²Electrical Engineering Department, Institut Teknologi Adhi Tama Surabaya Jl. Arief Rachman Hakim No 100, Surabaya, Indonesia

³Theoretical Physics Research Group, Dep. of Physics, Fac. of Science and Technology, Airlangga University, Jl. Mulyorejo, Surabaya, Indonesia 60115

⁴Dep. of the information system, Fac. of Science and Technology, Airlangga University, Jl. Mulyorejo, Surabaya, Indonesia 60115

Email: Enggar@itats.ac.id

Abstract Electricity is one of the basic needs in the era of technological development, where all equipment must use electricity to operate such as computer, so that it requires a system that can monitor power consumption at computer cluster. To monitoring power consumption using WCS1800 to current sensor and microcontroller Atmega32 to data sensor process, and serial communication to send data to display at personal computer. From test system having two result, first is power consumption at computer cluster starting, where current value range is 0 to 38A with power consumption is 0 to 8360 watt. And second is power consumtion at computer cluster execution program, current value is 27 to 40 A, with power consumption 5940 to 8800 watt. From this system has been design, the power consumption at computer cluster can be monitored and known value of energy consumption.

1. Introduction

Electricity is one of the basic needs in the era of technological development, where all equipment must use electricity to operate such as mobile phones, computers and others. Electrical power is energy value which is absorbed or produced a circuit, energy sources such as electricity will produce electrical power, while the load connected, the system will absorb the electricity. Electrical power is the level of energy consumption in an electric circuit, and the higher watt value will be effect to the grather of power consumed. While electric power is the amount of electrical energy consumtion used every second. And to calculation current, power and voltage using.[1]



Content from this work may be used under the terms of the Creative Commons Attribution 3.0 licence. Any further distribution of this work must maintain attribution to the author(s) and the title of the work, journal citation and DOI. Published under licence by IOP Publishing Ltd 1

IOP Publishing

doi:10.1088/1742-6596/1445/1/012027



International Symposium on Nanoscience &	Nanotechnology in Life Scie	ences 2017	IOP Publishing
Journal of Physics: Conference Series	1445 (2020) 012027	doi:10.1088/17	42-6596/1445/1/012027

Where:

I = Current (Ampere) P = Power (Watt) V = Voltage (Volt)

High performance computing (HPC) is a PC group that are strung together using local area network (LAN) with high-speed to getting better computer performance. The purpose of making HPC is for user to using multiple processor at once when computer is working, in this way computer performance becomes faster because it can working in parallel[2]. Computers-clusters are very closely related to parallel performance that uses multiple processors at once. Cluster performance improvements compared to the number of processors added by Gene Amdahl in 1967[3].

Where SLaten is the addition of speed theoretically, while laten is addition speed at the time execution, and p is the percentage of execution time. The law provides that the number of additions to the processor is not linearly proportional to the increase in speed produced[4]. Excessive processor addition results in the high cost of computational processes[5]. So that efficiency is obtained, for some processes it should be calculated how many of the most efficient processors that can be used[6].

The Winson WCS1800 current sensor provides economical and precise solution for both DC and AC current sensing in industrial, commercial and communications systems. The unique package provides easy implementation without breaking original system and makes current sensing possible. Typical applications include motor control, load detection and management, over-current fault detection and any intelligent power management system.[7]

Microcontroller Atmega32 having flash memory capacity is 32kb (kilobyte), and microcontroller 10-bit CMOS series created by Atmel. In general, the AVR having several class, Attiny, AT-Mega and other. To identify AVR class is the memory, peripheral, function, from architecture and instruction all same AVR series[8]. Many aplication that use microcontroller like robotics[9], sensor instrumentation, temperature control and monitoring system[10].

Electronic equipment such as computers is very important in the world of industry and education, where all processes can be monitored and simulated in computers. The example is parallel computer cluster where the computer is able to process data very quickly, because used of computers in parallel, the consumes a lot of electricity. In this problem, how can the power consumption of cluster computers be known and monitored for power usage. From this, the researcher creates a system that can monitor electrical power consumption on a computer cluster.

2. Design and Method

Design system from this research having several parameters to getting characteristic and data, and figure 1 is design computer cluster.

International Symposium on Nanoscience & Nanotechnology in Life Sciences 2017IOP PublishingJournal of Physics: Conference Series1445 (2020) 012027doi:10.1088/1742-6596/1445/1/012027



Figure 1. Design computer cluster

Design system to electrical power consumtion at figure 2, the system has several components, including transformator AC to DC having fungtion to convert the AC voltage to DC voltage, minimum system Atmega32 as processor, current sensor WCS1800, Liquid crystal Display (LCD), Serial Communication to send data from system to display at personal computer (PC).



Figure 2. Design system

To optimally system of electrical power consumtion at computer cluster, the researcher makes a block system. And at the figure 3 is diagram block system of electrical power consumtion at computer cluster.

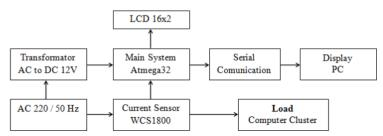



Figure 3. Diagram Block System

Diagram block system at figure 3, can giving information how to electrical power monitoring. Transformator AC to DC will convert AC voltage 220 to DC voltage 12, and the main system of minimum system Atmega32 will be active. Current sensor WCS1800 will capture the current from AC 220 to load computer cluster, sensor sending data information to main system Atmega32. Data will be process at main system, and the data will sending to LCD 16x2 to display current value, and serial communication to display graph at personal computer. And at figure 4 is flowchart from system of electrical power consumtion at computer cluster.



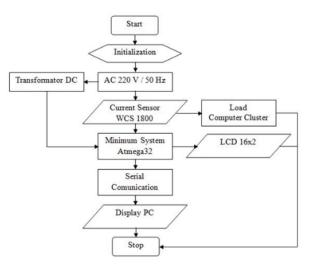


Figure 4. Flowchart System

From flowchart a figure 4, the current sensor getting value of current from cable AC 220 V to load computer cluster. Data will send to main system Atmega32, and data will process to getting electrical power value, main system will convert data from current to be power consumption. Data will display at LCD 16x2, and the data will send to serial communication to monitoring value of power consumption.

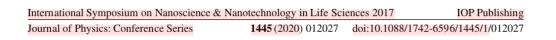
3. Result and Discussion

From this reseach having several result to optimally electrical power comsumption monitoring at computer cluster. First is WCS1800 sensor testing, from it to find out the current consumption, and find out difference batween calculation and measurement. To calculation current using formula 1. And at the tabel 1 is testing result.

Table 1. Difference current calculation and measurement

No	Input	Power	Current	Current	Difference
	voltage	(Watt)	Calculation	Measurement	Calculatin and
	(AC)		(Ampere)	(Ampere)	Measurement (A)
1	220	5	0,023	0,019	0,004
2	220	10	0,045	0,038	0,007
3	220	40	0,182	0,174	0,008
4	220	100	0,455	0,451	0,004
5	220	350	1,591	1,588	0,003
6	220	600	2,727	2,717	0,010
7	220	1000	4,545	4,538	0,007
8	220	1800	8,182	8,185	0,003
9	220	6000	27,273	27,182	0,091

Result from table 1 is current calculation and measurement, where the greater power usage the more current is needed. Data result at the power is 5 watt, the current calculation is 0,023 A and from measurement is 0,019 A,difference current calculation and measurement is 0,004 A. and the power is 600 watt the current calculation is 2,72 A and current measurement is 2,717 A, and the all result can see at the table 1. Figure 5 is graph difference current calculation and measurement.



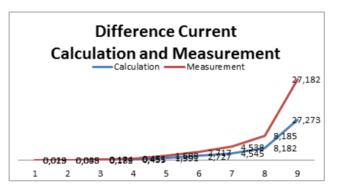
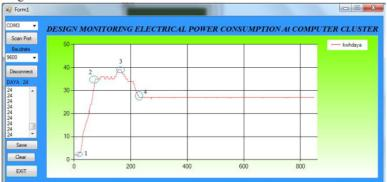


Figure 5. Graph current calculation and measurement

WCS1800 sensor measurement and calculation result, getting difference value between 0,003 to 0,091 A, this is caused by environmental factors such as, temperature and humidity which effect sensor read. The next test is computer starting, figure 6 is display monitoring power consumption at komputer starting.





From result at the figure 6 is graph computer cluster starting, where number 1,2,3 and 4 is current value. Current value at computer cluster starting is 38 A, it because all the system computer is running. At the table 2 is the result of current, and to getting result power consumption using formula 2.

	Table 2. value of current and power consumiton at computer starting				
No	Computer Cluster	Current	Power	Keterangan	
	(condition)	(A)	(Watt)		
1	Off	0	0	Computer Off	
2	Starting	34	7480	Computer first starting	
3	Booting	38	8360	Booting computer	
4	Ready	27	5940	Computer ready	

Table 2. value of current and power consumtion at computer starting

Result current and power consumption at the table 2 is computer cluster condition starting, booting and ready. Where at starting condition current value is 34 A and power consumption 7480 watt, at computer booting, current value is 38 A and power consumption is 8360 watt. And current value 27 A and power consumption 5940 watt when computer is ready. The next test is computer cluster running or execution program, result can see at the figure 7 and table 3.

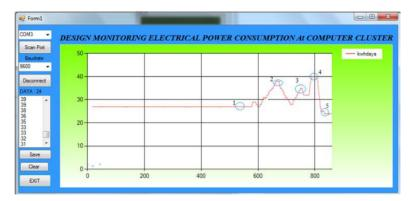


Figure 7. Graph execution program at computer cluster

From test getting several result, when computer cluster is ready position the current is 27A, and when computer cluster running program for executing program, current result is 37 to 40 A, wit power consumption is 8140 to 8800 watt. And table 3 is value of power consumption when computer cluster execution program.

	Table 3. Value of curren and power consumption at computer cluster execution program				
No	Computer Cluster	Current Consumtion	Power	Keterangan	
	(condition)	(A)	(Watt)		
1	Ready	27	5940	Computer ready	
2	Running Program	37	8140	Computer execution program	

34

40

25

From result at the table 3, value of current and power consumption at computer cluster execution program, where can see the greater the current, the greater the power consumption. From this system testing, the cluster computer power consumption is obtained when running and executing the program.

7480

8800

5500

Computer execution program

Computer execution program

Finish execution program

4. Conclusion

Running Program

Running Program

Finish Running

3

4

5

This research having several result to find out value of power consumption on computer custer, where using WCS1800 to current detector. From result getting current value at computer cluster ready is 27A and power consumption is 5940 watt, at computer starting current value is 38A and power consumption is 8360 watt, and at computer execution program current value is 40A with power consumption is 8800 watt. From this research, the system can monitor of power consumption at computer cluster.

5. Reference

- C.L.Wadhwa "Electrical Power System (six edition)" new age international publishers, ISBN: 9788122428391.
- [2] Alfianto, E., F. Rusydi, N. D. Aisyah, R. N. Fadilla, H. K. Dipojono, and M. A. Martoprawiro. "Implementation of density functional theory method on object-oriented programming (C++) to calculate energy band structure using the projector augmented wave (PAW)." In *Journal* of *Physics: Conference Series*, vol. 853, no. 1, p. 012043. IOP Publishing, 2017..
- [3] Pfister. Gregory, 1998, In Search of cluster, Upper Saddle River NJ, Prentice hall p.36 ISBN:0-13-899709-8
- [4] A. Plaza, D. Valencia, J. Plaza, P. Martinez, "Commodity cluster-based parallel processing of hyperspectral imagery", in Journal of Parallel and Distributed Computing, 2006, vol 66, page

International Symposium on Nanoscience & Na	notechnology in Life Sci	ences 2017	IOP Publishing
Journal of Physics: Conference Series	1445 (2020) 012027	doi:10.1088/1742	-6596/1445/1/012027

345-356.

- A. Fava, E. Fava, M. Bertozzi, MPIPOV: A Parallel Implementation of POV-Ray Based on [5] MPI, in Recent Advances in Parallel Virtual Machine and Message Passing Interface Lecture Notes in Computer Science, 2002, Volume 1697, 1999, pp 426-433.
- [6] Ralph. D. Meeker, Comparative system performance for a Beowulf cluster, in Journal of Computing Sciences in Colleges, 2005, Volume 21 Issue 1, Pages 114-119, Consortium for Computing Sciences in Colleges, USA.
- Winson "Hall Effect Base Linear Current Sensor WCS1800" winson reserves, 2017.
- [7] [8] David Zier "AVR Studio and Atmega A Beginer's Guide" Oregon State University TekBots. 2003.
- Syahri Muharom, Tukadi, T Odinanto, S Fahmiah, DPP Siwi. "Design of Wheelchairs Robot [9] Based on ATmega128 to People with Physical Disability" IOP conference Series: Material Science and Engineering, ISSN: 1742-6588, 2018.
- [10] Temy Nusa , Sherwin R.U.A. Sompie, Meita Rumbayan "Sistem Monitoring Konsumsi Energi Listrik Secara Real Time Berbasis Mikrokontroler" E-Jurnal Teknik Elektro dan komputer, vol 4 no 5, ISSN: 2301-8402. 2015.

Design Monitoring Electrical Power Consumtion at Computer Cluster

ORIGINA	ALITY REPORT			
SIMILA	7% ARITY INDEX	11% INTERNET SOURCES	9% PUBLICATIONS	17% STUDENT PAPERS
PRIMAR	Y SOURCES			
1	Submitt Student Pape	ed to Universita	s Airlangga	8%
2	WWW.Wi	nson.com.tw		3%
3	vital.lib.			3%
4	K Dipojo "Implen methoc (C++) to the proj	to, F Rusydi, N D ono, M A Martop nentation of den l on object-orien calculate energ jector augmente of Physics: Conf	orawiro. Isity functional ted programm y band structu ed wave (PAW)	I theory ning ure using ",
5	Submitt Pakistai Student Pape		ucation Comm	nission 1%
6	journal. Internet Sour	portalgaruda.or	g	1 %

Lafitiara Gita Arisha, Enggar Alfianto, Febdian Rusydi. "Implementation of Go language to calculate ground state energy of atoms based on Density Functional Theory (DFT)", Journal of Physics: Conference Series, 2020 Publication

1%

<1%



7

Exclude quotes	Off	Exclude matches	Off
Exclude bibliography	On		

Design Monitoring Electrical Power Consumtion at Computer Cluster

GRADEMARK REPORT	
FINAL GRADE	GENERAL COMMENTS
/0	Instructor
PAGE 1	
PAGE 2	
PAGE 3	
PAGE 4	
PAGE 5	
PAGE 6	
PAGE 7	