1. Screencasts

1.1 System of Units/LearnChemE (CC BY-SA 4.0 DEED)

https://www.youtube.com/watch?v=rFS9wtB4KM0



Figure 1 - System of Units by LearnChemE is licensed under CC BY-SA 4.0- LearnChemE

1.2 Unit Conversion (practice)/LearnChemE (CC BY-SA 4.0 DEED)

https://www.youtube.com/watch?v=mgR6egNSoJc




Figure 2 - Unit Conversion by LearnChemE is licensed under CC BY-SA 4.0- LearnChemE

1.3 Unit Conversion (Example)/LearnChemE (CC BY-SA 4.0 DEED)

https://youtu.be/laMyHmqsTUo

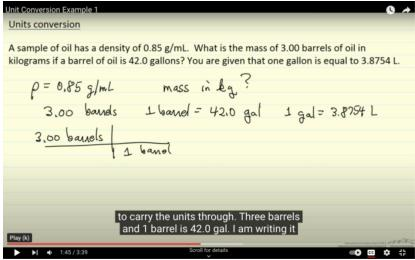


Figure 3 - Unit conversion Example by LearnChemE is licensed under CC BY-SA 4.0- LearnChemE

1.4 Molecular Mass/LearnChemE (CC BY-SA 4.0 DEED)

https://www.youtube.com/watch?v=V5zzzzWuwzE

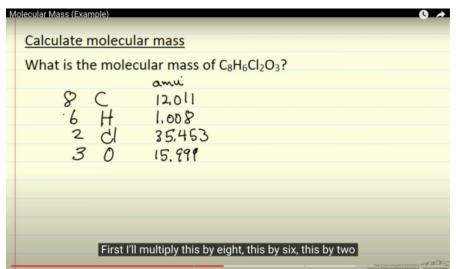


Figure 4 - Molecular Mass (Example) by LearnChemE is licensed under CC BY-SA 4.0-LearnChemE

1.5 Number of Subatomic particles/LearnChemE (**CC BY-SA 4.0 DEED**)

https://www.youtube.com/watch?v=oHAuPT3Mk3Y

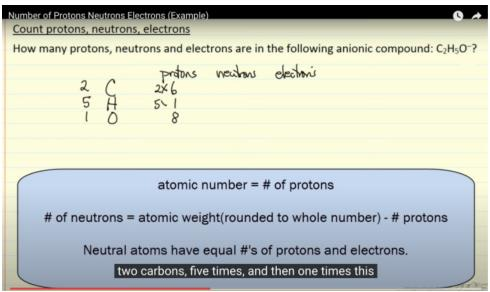


Figure 5 - Subatomic particles by LearnChemE is licensed under CC BY-SA 4.0- LearnChemE

1.6 Isotopic Abundance Example/LearnChemE (**CC BY-SA 4.0 DEED**)

https://www.youtube.com/watch?v=agUT0ekgs A

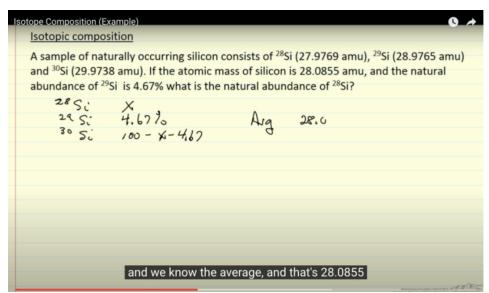


Figure 6 - Isotope composition by LearnChemE is licensed under CC BY-SA 4.0- LearnChemE

1.7 Empirical formula from mass percentage/LearnChemE (CC BY-SA 4.0 DEED)

https://www.youtube.com/watch?v=SGyj0sySvhM

Figure 7 - Empirical formula by LearnChemE is licensed under CC BY-SA 4.0- LearnChemE

1.8 Empirical formula from combustion analysis example/LearnChemE (**CC BY-SA 4.0 DEED**)

https://www.youtube.com/watch?v=aonEmARxw8M




Figure 8 - Empirical formula from combustion analysis by LearnChemE is licensed under CC BY-SA 4.0- LearnChemE

1.9 Empirical formula from combustion analysis 2/LearnChemE (CC BY-SA 4.0 DEED)

https://www.youtube.com/watch?v=tbMfvgu191Y

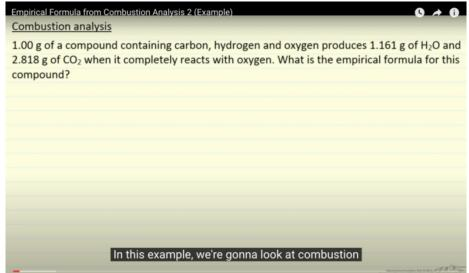


Figure 9 - Empirical formula from combustion analysis by LearnChemE is licensed under CC BY-SA 4.0- LearnChemE

1.10 Mass composition from molar composition/LearnChemE (CC BY-SA 4.0 DEED)

https://www.youtube.com/watch?v=S4Jzn4Iyc6k

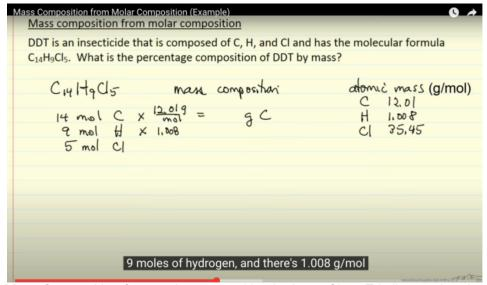


Figure 10 - Mass Composition from molar composition by LearnChemE is licensed under CC BY-SA 4.0- LearnChemE

1.11 Balance an equation/LearnChemE (CC BY-SA 4.0 DEED)

https://www.youtube.com/watch?v=a0Gvh JvJgY

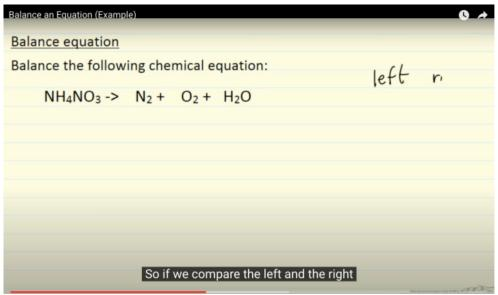


Figure 11 - Balance on Equation by LearnChemE is licensed under CC BY-SA 4.0- LearnChemE

1.12 Calculate the amount of reactant needad/LearnChemE (CC BY-SA 4.0 DEED)

https://www.youtube.com/watch?v=zNP0-2w6qrs

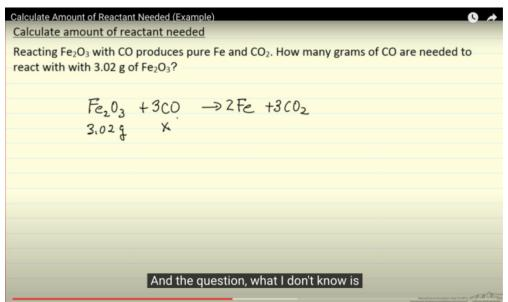


Figure 12 - Calculate the amount of reactant needed LearnChemE is licensed under CC BY-SA 4.0-LearnChemE

1.13 Stoichiometry/LearnChemE (CC BY-SA 4.0 DEED)

https://www.youtube.com/watch?v=e8cUyGBt8e8

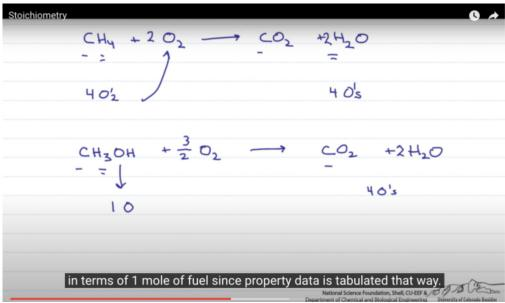


Figure 13 - Stoichiometry by LearnChemE is licensed under CC BY-SA 4.0- LearnChemE

1.14 Reaction stoichiometry (interactive)/LearnChemE (**CC BY-SA 4.0 DEED**)

https://www.youtube.com/watch?v=s7AYHkMbFNs

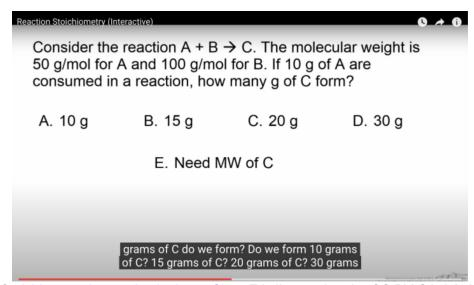


Figure 14 - Stoichiometry interactive by LearnChemE is licensed under CC BY-SA 4.0- LearnChemE

1.15 Calculate concentration (example)/LearnChemE (CC BY-SA 4.0 DEED)

https://www.youtube.com/watch?v=nvjoBkH8 qQ




Figure 15 - Stoichiometry interactive by LearnChemE is licensed under CC BY-SA 4.0- LearnChemE

1.16 Calculate concentration (example)/LearnChemE (CC BY-SA 4.0 DEED)

https://www.youtube.com/watch?v=nvjoBkH8_qQ

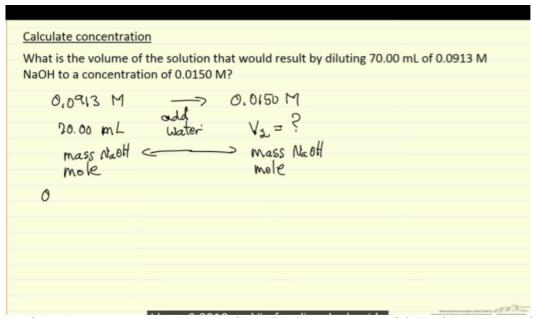


Figure 16 - Calculate concentration by LearnChemE is licensed under CC BY-SA 4.0- LearnChemE

1.17 - Create diluted solution (example)/LearnChemE (CC BY-SA 4.0 DEED)

https://www.youtube.com/watch?v=MybrJJdx_Gw

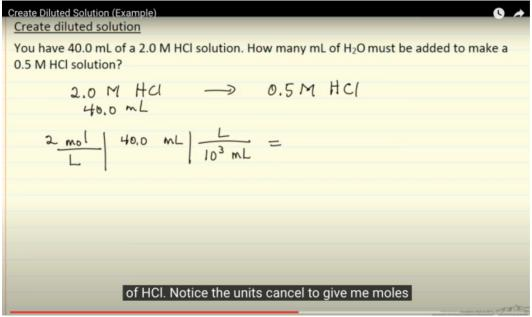


Figure 17 - Create diluted solution by LearnChemE is licensed under CC BY-SA 4.0- LearnChemE

1.18 - Precipitation reaction (Spectator Ions)/LearnChemE (CC BY-SA 4.0 DEED)

https://www.youtube.com/watch?v=R6wwlsYCR6c

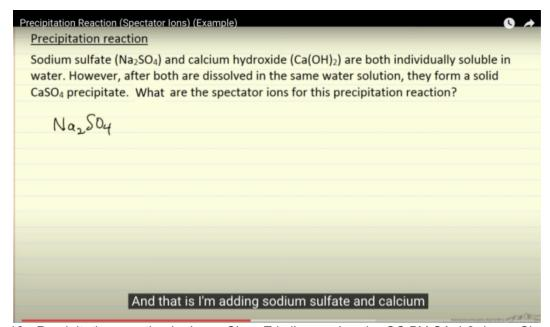


Figure 18 - Precipitation reaction by LearnChemE is licensed under CC BY-SA 4.0- LearnChemE

1.19 Titration (example)/LearnChemE (CC BY-SA 4.0 DEED)

https://www.youtube.com/watch?v=OZv2qi1NoPc

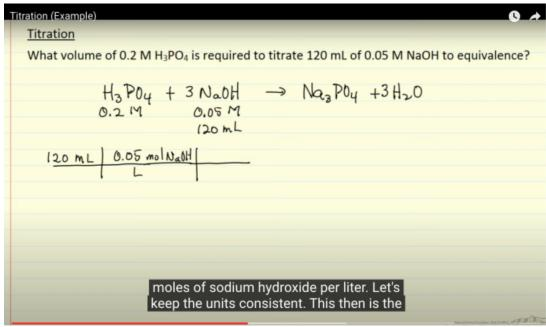


Figure 19 - Titration by LearnChemE is licensed under CC BY-SA 4.0- LearnChemE

1.20 Titrate Base with acid (example)/LearnChemE (CC BY-SA 4.0 DEED)

https://www.youtube.com/watch?v=h-RIXX9UnfM

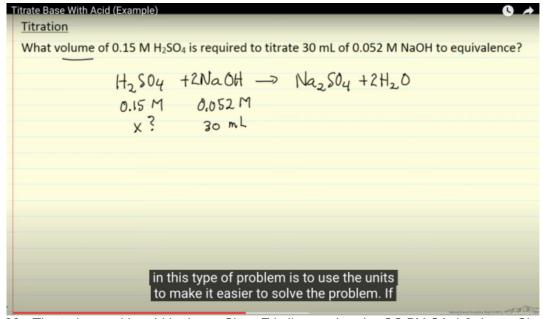


Figure 20 - Titrate base with acid by LearnChemE is licensed under CC BY-SA 4.0- LearnChemE

1.21 Oxidizing and reducing agents (example)/LearnChemE (CC BY-SA 4.0 DEED)

https://www.youtube.com/watch?v=142KSemCU0k

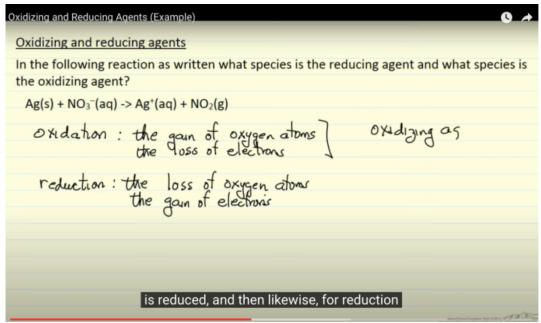


Figure 21 - Oxidizing and reducing agents by LearnChemE is licensed under CC BY-SA 4.0-LearnChemE

1.22 Oxidation number (example)/LearnChemE (CC BY-SA 4.0 DEED)

https://www.youtube.com/watch?v=OT9SxW8IsBg

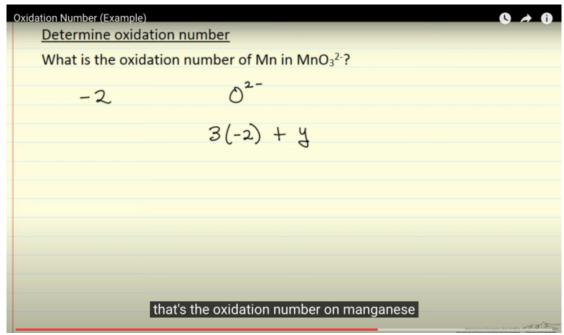


Figure 22 - Oxidation number by LearnChemE is licensed under CC BY-SA 4.0- LearnChemE

1.23 Oxidation number 2 (example)/LearnChemE (CC BY-SA 4.0 DEED)

https://www.youtube.com/watch?v=-K-2f0g2wro

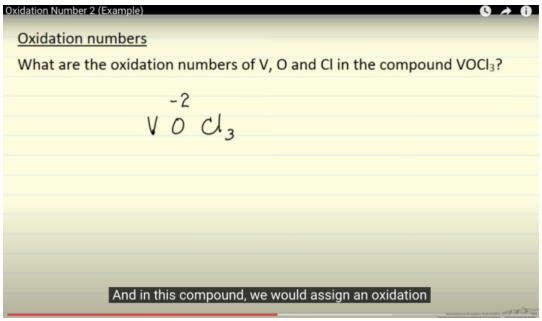


Figure 23 - Oxidation number 2 by LearnChemE is licensed under CC BY-SA 4.0- LearnChemE

1.24 Balance redox reaction (acidic solution)/LearnChemE (**CC BY-SA 4.0 DEED**) https://youtu.be/EE8fjXiX-Lc

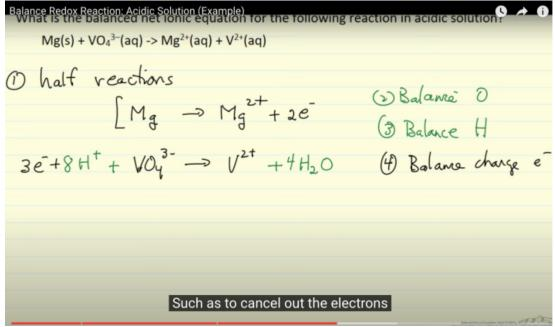


Figure 24 - Balance redox reaction by LearnChemE is licensed under CC BY-SA 4.0- LearnChemE

1.25 Balance redox reaction (acidic solution 2)/LearnChemE (**CC BY-SA 4.0 DEED**) https://youtu.be/94T84t8Xjzw

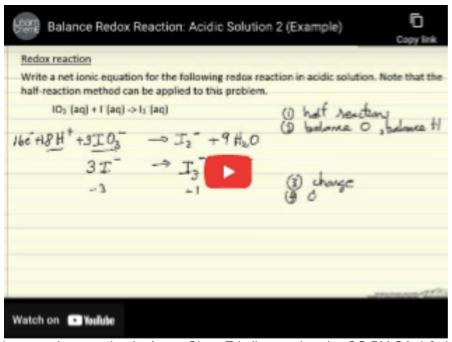


Figure 25 - Balance redox reaction by LearnChemE is licensed under CC BY-SA 4.0- LearnChemE

1.26 Balance redox reaction (basic solution)/LearnChemE (**CC BY-SA 4.0 DEED**)

https://youtu.be/bCQt0rVJe8c

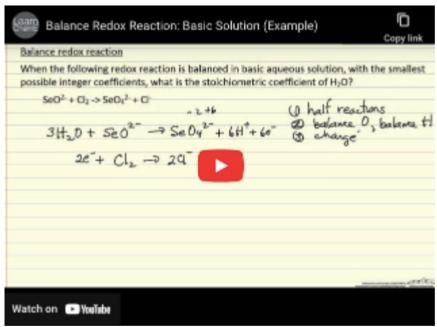


Figure 26 - Balance redox reaction by LearnChemE is licensed under CC BY-SA 4.0- LearnChemE

1.27 Ideal gas properties (example)/LearnChemE (CC BY-SA 4.0 DEED)

https://youtu.be/cBTaIZFIEG4

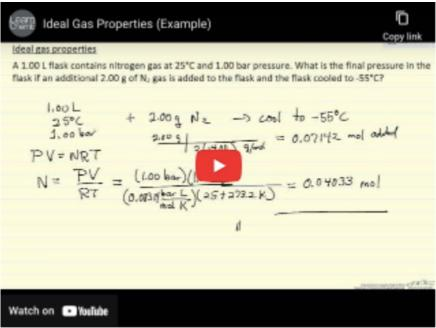


Figure 27 - Ideal gas properties by LearnChemE is licensed under CC BY-SA 4.0- LearnChemE

1.28 Ideal gas law example/LearnChemE (CC BY-SA 4.0 DEED)

https://youtu.be/lgUS4 0m9Zc

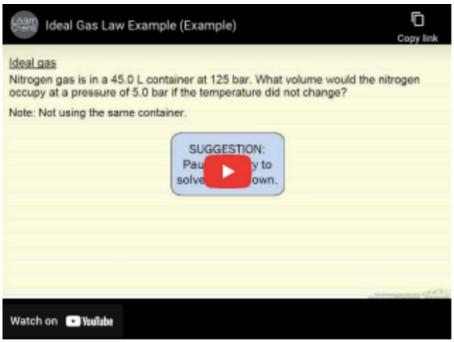


Figure 28 - Ideal gas law example by LearnChemE is licensed under CC BY-SA 4.0- LearnChemE

1.29 Molar mass of a gas/LearnChemE (CC BY-SA 4.0 DEED)

https://youtu.be/mF8RdjDiuu8

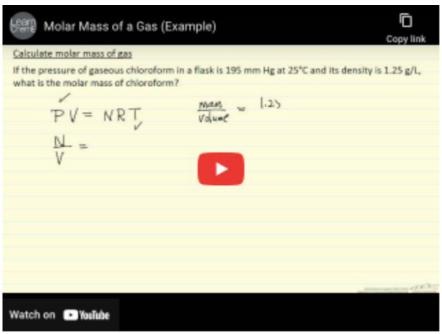


Figure 29 - Molar mass of a gas by LearnChemE is licensed under CC BY-SA 4.0- LearnChemE

1.30 Gas density/LearnChemE (CC BY-SA 4.0 DEED)

https://youtu.be/EhPxE3La Zg

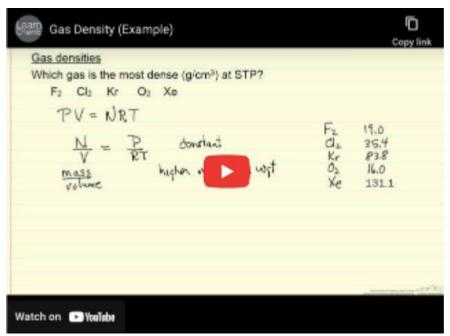


Figure 30 - Gas density by LearnChemE is licensed under CC BY-SA 4.0- LearnChemE

1.31 Partial pressure/LearnChemE (CC BY-SA 4.0 DEED)

https://youtu.be/iCTnUFlakNo

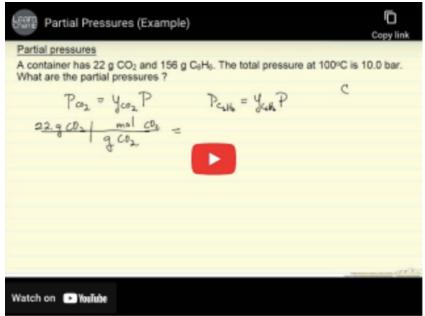


Figure 31 - Partial pressure reaction by LearnChemE is licensed under CC BY-SA 4.0- LearnChemE

1.32 Amount of gas product formed/LearnChemE (CC BY-SA 4.0 DEED)

https://youtu.be/LXYdJN1V p0

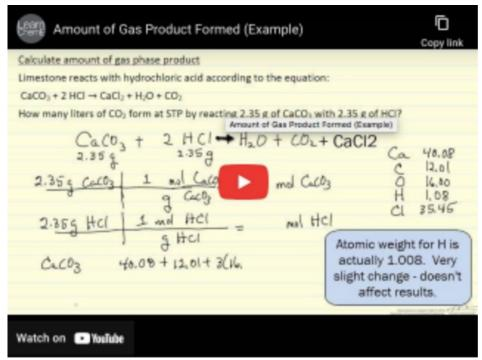


Figure 32 - Amount of gas formed by LearnChemE is licensed under CC BY-SA 4.0- LearnChemE

1.33 Changes in enthalpy and internal energy/LearnChemE (CC BY-SA 4.0 DEED)

https://youtu.be/W0zUnmr9r4U

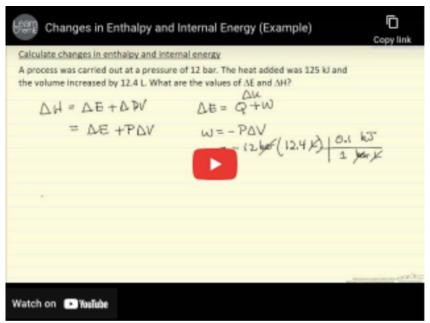


Figure 33 - Changes in enthalpy and internal energy by LearnChemE is licensed under CC BY-SA 4.0- LearnChemE

1.34 Enthalpy and internal energy changes/LearnChemE (CC BY-SA 4.0 DEED)

https://youtu.be/p mmzNtqidl

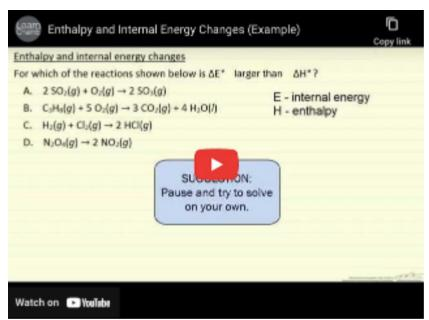


Figure 34 - Enthalpy and internal energy changes by LearnChemE is licensed under CC BY-SA 4.0-LearnChemE

1.35 Heat absorbed during a reaction/LearnChemE (CC BY-SA 4.0 DEED)

https://youtu.be/D3Vh4eVN87M




Figure 35 - Heat absorbed during a reaction by LearnChemE is licensed under CC BY-SA 4.0-LearnChemE

1.36 Heat of reaction/LearnChemE (CC BY-SA 4.0 DEED)

https://youtu.be/gYZroO3mAlw

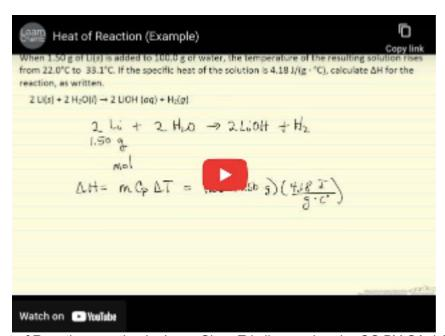


Figure 36 - Heat of Reaction reaction by LearnChemE is licensed under CC BY-SA 4.0-LearnChemE

1.37 Hess's law/LearnChemE (CC BY-SA 4.0 DEED)

https://youtu.be/OHptjNxKNXs

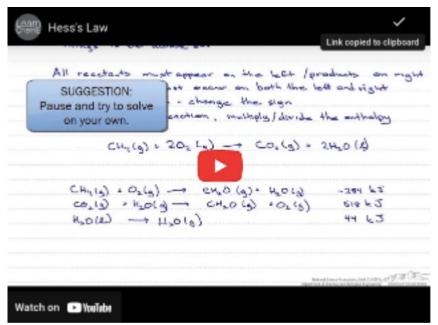


Figure 37 - Hess's law by LearnChemE is licensed under CC BY-SA 4.0- LearnChemE

1.38 Heat of reaction (Hess's law)/LearnChemE (CC BY-SA 4.0 DEED)

https://youtu.be/e5J8oNMFRtE

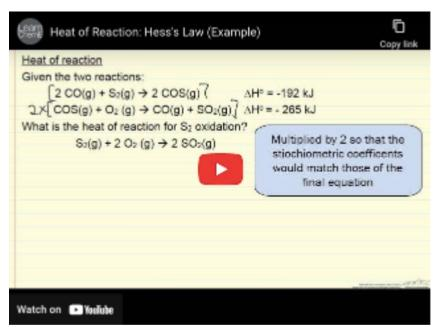


Figure 38 - Heat of reaction by LearnChemE is licensed under CC BY-SA 4.0- LearnChemE

1.39 Heat of reaction (Hess's law 2)/LearnChemE (CC BY-SA 4.0 DEED)

https://youtu.be/gohO4DlpqQE

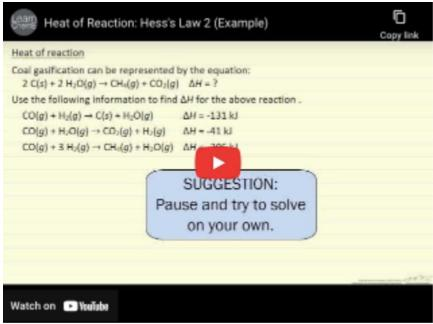


Figure 39 - Heat of reaction by LearnChemE is licensed under CC BY-SA 4.0- LearnChemE

1.40 Lewis structure (octet rule)/LearnChemE (CC BY-SA 4.0 DEED)

https://youtu.be/gQ7Uwd4NZXk

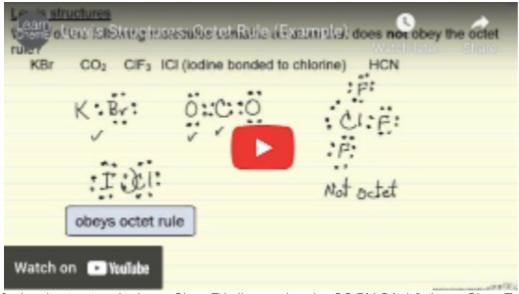


Figure 40 - Lewis structure by LearnChemE is licensed under CC BY-SA 4.0- LearnChemE

1.41 Lattice Energy/LearnChemE (CC BY-SA 4.0 DEED)

https://youtu.be/ConTsQHnN6Q

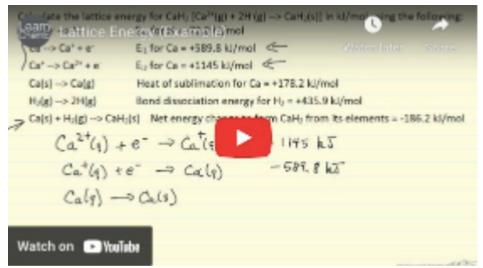


Figure 41 - Lattice energy by LearnChemE is licensed under CC BY-SA 4.0- LearnChemE

1.42 Lewis dot structure example/LearnChemE (**CC BY-SA 4.0 DEED**)

https://youtu.be/cMubkwFUEDA




Figure 42 - Lewis dot structure by LearnChemE is licensed under CC BY-SA 4.0- LearnChemE

1.43 Lewis dot structure (molecular geometry)/LearnChemE (**CC BY-SA 4.0 DEED**)

https://youtu.be/V1iM_GwTlys

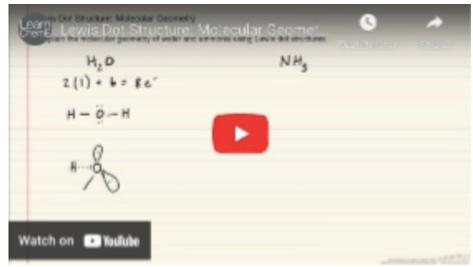


Figure 43 - Lewis dot structure by LearnChemE is licensed under CC BY-SA 4.0- LearnChemE

1.44 Lewis dot structure (triple bond)/LearnChemE (**CC BY-SA 4.0 DEED**)

https://youtu.be/6WklC9e M10



Figure 44 - Lewis dot structure by LearnChemE is licensed under CC BY-SA 4.0- LearnChemE

1.45 Formal Charge/LearnChemE (CC BY-SA 4.0 DEED)

https://youtu.be/ wYtocFdgGc

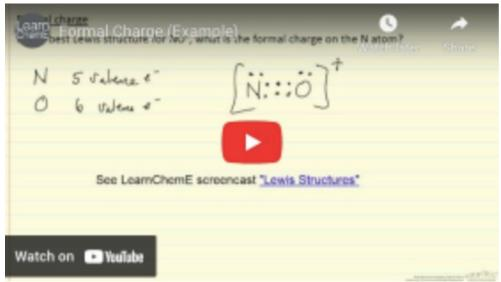


Figure 45 - Formal charge by LearnChemE is licensed under CC BY-SA 4.0- LearnChemE

1.46 Determining favored resonance structure/LearnChemE (**CC BY-SA 4.0 DEED**)

https://youtu.be/ILhTrWvGrZ8



Figure 46 - Determining favored resonance structure by LearnChemE is licensed under CC BY-SA 4.0- LearnChemE

1.47 Molecular shape (VSEPR)/LearnChemE (**CC BY-SA 4.0 DEED**)

https://youtu.be/vZ2Im4bxa4M

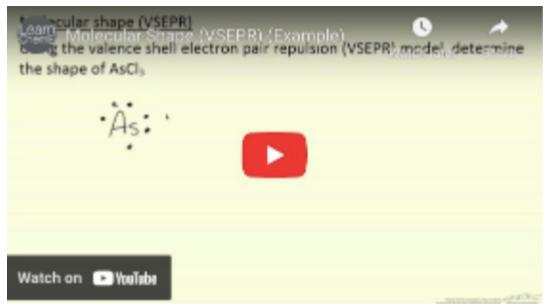


Figure 47 - VSEPR by LearnChemE is licensed under CC BY-SA 4.0- LearnChemE

1.48 Molecular geometry/LearnChemE (**CC BY-SA 4.0 DEED**)

https://youtu.be/Cc88wFkW aA



Figure 48 - Molecular geometry by LearnChemE is licensed under CC BY-SA 4.0- LearnChemE

1.49 Which molecule is non-polar?/LearnChemE (CC BY-SA 4.0 DEED)

https://youtu.be/ -nNBt19yTA




Figure 49 - Which molecule is non-polar? by LearnChemE is licensed under CC BY-SA 4.0-LearnChemE

1.50 Ranking vapor pressure/LearnChemE (**CC BY-SA 4.0 DEED**)

https://youtu.be/Fd6eqNyPSgI



Figure 50 - Ranking vapor pressure by LearnChemE is licensed under CC BY-SA 4.0- LearnChemE

1.51 Heat of vaporization from vapor pressure/LearnChemE (**CC BY-SA 4.0 DEED**)

https://youtu.be/OGAxPWUB8H8

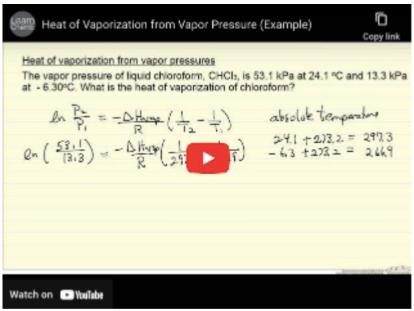


Figure 51 - Heat of Vaporization by LearnChemE is licensed under CC BY-SA 4.0- LearnChemE

1.52 Boiling point from PVT diagram/LearnChemE (CC BY-SA 4.0 DEED)

https://youtu.be/jZESbugbnWw

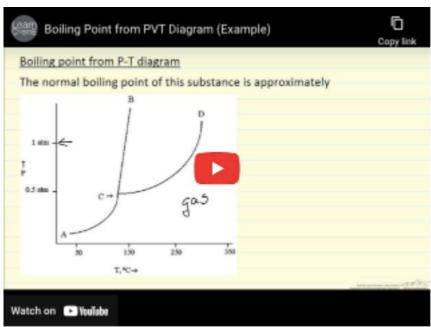


Figure 52 - Boiling point from PVT by LearnChemE is licensed under CC BY-SA 4.0- LearnChemE

1.53 Density of Iron (example)/LearnChemE (CC BY-SA 4.0 DEED)

https://youtu.be/s8MHZQpZOjc




Figure 53 - Density of iron by LearnChemE is licensed under CC BY-SA 4.0- LearnChemE

1.54 Density of an element/LearnChemE (CC BY-SA 4.0 DEED)

https://youtu.be/Cwdef3TIOtE

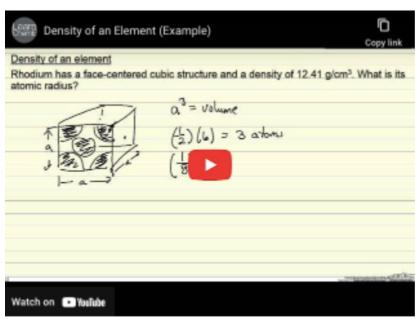


Figure 54 - Density of an element by LearnChemE is licensed under CC BY-SA 4.0- LearnChemE

2. Textbook Mapping

2.1 Chapter 1: Matter, measurements, and problem solving (CC BY-NC-SA 4.0)

https://chem.libretexts.org/Bookshelves/General_Chemistry/Map%3A_A_Molecular_Approach_(Tro)/01%3A_Matter_Measurement_and_Problem_Solving



Matter,
 Measurement, and
 Problem Solving

Figure 55 - Text: Chapter 1: Matter, measurements, and problem solving, by Libretext, CC BY-NC-SA 4.0- Author:Tro

2.2 Chapter 2: Atoms and Elements (CC BY-NC-SA 4.0)

https://chem.libretexts.org/Bookshelves/General Chemistry/Map%3A A Molecular Approach (Tro)/02%3A Atoms and Elements

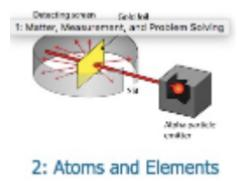
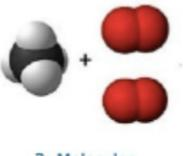


Figure 56 - Text: Chapter 2: Atoms and Elements, by Libretext, CC BY-NC-SA 4.0 Author: Tro

2.3 Chapter 3: Molecules, Compunds and Chemical Equations (CC BY-NC-SA 4.0)

https://chem.libretexts.org/Bookshelves/General_Chemistry/Map%3A_A_Molecular_Approach_(Tro)/03%3A_Molecules_Compounds_and_Chemical_Equations_



 Molecules, Compounds and Chemical Equations

Figure 57 - Text: Chapter 3: Molecules, Compunds and Chemical Equations , by Libretext, CC BY-NC-SA 4.0 Author:Tro

2.4 Chapter 4: Chemical Reactions and aqueous solution (CC BY-NC-SA 4.0)



4: Chemical Reactions and Aqueous Reactions

Figure 58 - Text: Chapter 4: Chemical Reactions and aqueous solution , by Libretext, CC BY-NC-SA 4.0 Author:Tro

2.5 Text: Chapter 5: Gases (CC BY-NC-SA 4.0)

https://chem.libretexts.org/Bookshelves/General_Chemistry/Map%3A_A_Molecular_Approach_(Tro)/05%3A_Gases




Figure 59 - Text: Text: Chapter 5: Gases, by Libretext, CC BY-NC-SA 4.0 Author:Tro

2.6 Chapter 6: Thermochemistry (CC BY-NC-SA 4.0)

https://chem.libretexts.org/Bookshelves/General_Chemistry/Map%3A_A_Molecular_Approach_(Tro)/06%3A_Thermochemistry




Figure 60 - Text: Chapter 6: Thermochemistry, by Libretext, CC BY-NC-SA 4.0 Author: Tro

2.7 Chapter 7: The Quantum Mechanic Model of the Atom (CC BY-NC-SA 4.0)

https://chem.libretexts.org/Bookshelves/General Chemistry/Map%3A A Molecular Approach (Tro)/07%3A The Quantum-Mechanical Model of the Atom

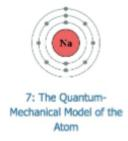


Figure 61 - Text: Chapter 7: The Quantum Mechanic Model of the Atom , by Libretext, CC BY-NC-SA 4.0 Author:Tro

2.8 Chapter 8: Periodic Properties of the Elements (CC BY-NC-SA 4.0)

https://chem.libretexts.org/Bookshelves/General_Chemistry/Map%3A_A_Molecular_Approach_(Tro)/08%3A_Periodic_Properties_of_the_Elements




Figure 62 - Text: Chapter 8: Periodic Properties of the Elements, by Libretext, CC BY-NC-SA 4.0 Author:Tro

2.9 Chapter 9: Chemical Bonding I - Lewis Structure (CC BY-NC-SA 4.0)

https://chem.libretexts.org/Bookshelves/General Chemistry/Map%3A A Molecular Approach (Tro)/09%3A Chemical Bonding I- Lewis Structures and Determining Molecular Shapes




Figure 63 - Text: Chapter 9: Chemical Bonding I - Lewis Structure , by Libretext, CC BY-NC-SA 4.0 Author:Tro

2.10 Chapter 10: Chemical Bonding I - Valence Bond Theory and Molecular Orbital Theory (CC BY-NC-SA 4.0)

https://chem.libretexts.org/Bookshelves/General Chemistry/Map%3A A Molecular Approach (Tro)/10%3A Chemical Bonding II- Valance Bond Theory and Molecular Orbital Theory

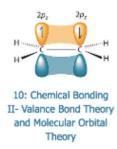


Figure 64 - Text: Chapter 10: Chemical Bonding I - Valence Bond Theory and Molecular Orbital Theory, by Libretext, CC BY-NC-SA 4.0 Author:Tro

2.11 Chapter 11: Liquids, Solids, and intermolecular forces (CC BY-NC-SA 4.0)

https://chem.libretexts.org/Bookshelves/General_Chemistry/Map%3A_A_Molecular_Approach_(Tro)/11%3A_Liquids_Solids_and_Intermolecular_Forces





Figure 65 - Text: Chapter 11: Liquids, Solids, and intermolecular forces, by Libretext, CC BY-NC-SA 4.0 Author:Tro

2.12 Chapter 12: Solids and Modern Material (CC BY-NC-SA 4.0)

https://chem.libretexts.org/Bookshelves/General_Chemistry/Map%3A_A_Molecular_Approach_(Tro)/12%3A_Solids and Modern Materials



 Solids and Modern Materials

Figure 66 - Text: Chapter 12: Solids and Modern Material, by Libretext, CC BY-NC-SA 4.0 Author:Tro

2.13 Chapter 13: Solutions (CC BY-NC-SA 4.0)

https://chem.libretexts.org/Bookshelves/General_Chemistry/Map%3A_A_Molecular_Approach_(Tro)/13%3A_Solutions



13: Solutions

Figure 67 - Text: Chapter 13: Solutions , by Libretext, CC BY-NC-SA 4.0 Author:Tro

3. PhET Simulations

3.1 PhET Simulation: Atomic Interaction (CC BY 4.0 DEED)

https://phet.colorado.edu/en/simulations/atomic-interactions

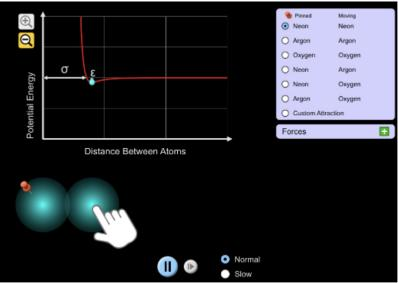


Figure 68 – Atomic interaction, Simulation by PhET Interactive Simulations, University of Colorado Boulder, licensed under CC-BY-4.0 (https://phet.colorado.edu).

3.2 PhET Simulation: Build a Nucleus (CC BY 4.0 DEED)

https://phet.colorado.edu/en/simulations/build-a-nucleus



Figure 69 - Build a Nucleus, Simulation by PhET Interactive Simulations, University of Colorado Boulder, licensed under CC-BY-4.0 (https://phet.colorado.edu).

3.3 PhET Simulation: Density (CC BY 4.0 DEED)

https://phet.colorado.edu/en/simulations/density

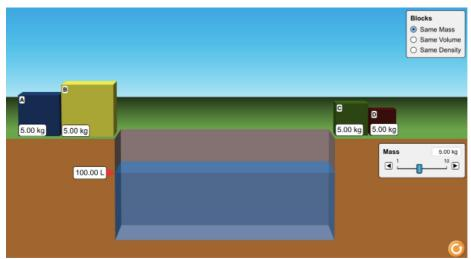


Figure 70 – Density, Simulation by PhET Interactive Simulations, University of Colorado Boulder, licensed under CC-BY-4.0 (https://phet.colorado.edu).

3.4 PhET Simulation: Normal Modes (CC BY 4.0 DEED)

https://phet.colorado.edu/en/simulations/normal-modes

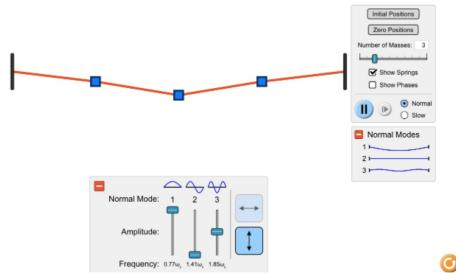


Figure 71 – Normal modes, Simulation by PhET Interactive Simulations, University of Colorado Boulder, licensed under CC-BY-4.0 (https://phet.colorado.edu).

3.5 PhET Simulation: Fourier Making Waves (CC BY 4.0 DEED)

https://phet.colorado.edu/en/simulations/fourier-making-waves

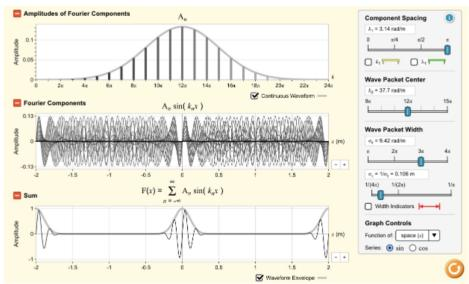


Figure 72 - Fourier Making Waves, Simulation by PhET Interactive Simulations, University of Colorado Boulder, licensed under CC-BY-4.0 (https://phet.colorado.edu).

3.6 PhET Simulation: Wave Interference (CC BY 4.0 DEED)

https://phet.colorado.edu/en/simulations/wave-interference




Figure 73 – Wave interference, Simulation by PhET Interactive Simulations, University of Colorado Boulder, licensed under CC-BY-4.0 (https://phet.colorado.edu).

3.7 PhET Simulation: collision-lab (CC BY 4.0 DEED)

https://phet.colorado.edu/en/simulations/collision-lab

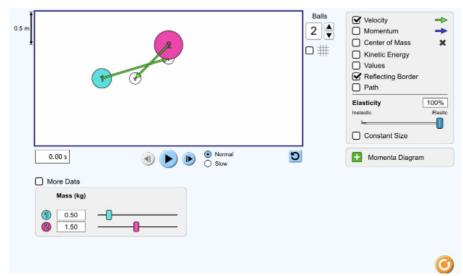


Figure 74 – Collision lab, Simulation by PhET Interactive Simulations, University of Colorado Boulder, licensed under CC-BY-4.0 (https://phet.colorado.edu).

3.8 PhET Simulation: build-a-molecule (CC BY 4.0 DEED)

https://phet.colorado.edu/en/simulations/build-a-molecule

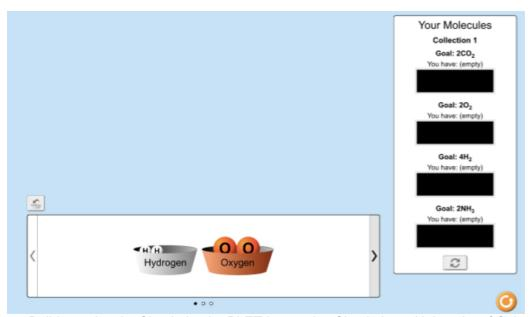


Figure 75 – Build a molecule, Simulation by PhET Interactive Simulations, University of Colorado Boulder, licensed under CC-BY-4.0 (https://phet.colorado.edu).

3.9 PhET Simulation: vector-addition (CC BY 4.0 DEED)

https://phet.colorado.edu/en/simulations/vector-addition

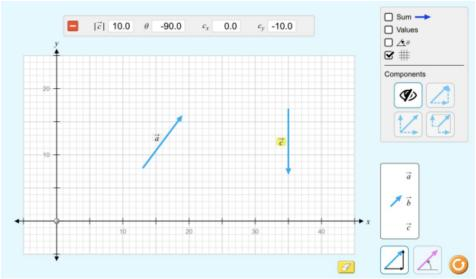


Figure 76 – Vector addition, Simulation by PhET Interactive Simulations, University of Colorado Boulder, licensed under CC-BY-4.0 (https://phet.colorado.edu).

3.10 PhET Simulation: curve-fitting (CC BY 4.0 DEED)

https://phet.colorado.edu/en/simulations/curve-fitting

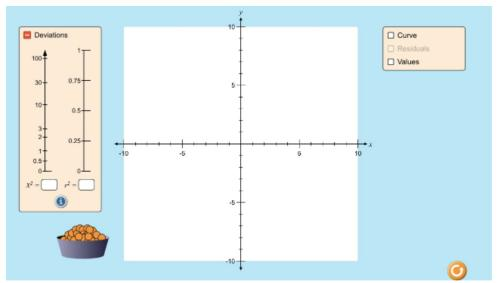


Figure 77 – Curve fitting, Simulation by PhET Interactive Simulations, University of Colorado Boulder, licensed under CC-BY-4.0 (https://phet.colorado.edu).

3.11 PhET Simulation: gravity-force-lab-basics (CC BY 4.0 DEED)

https://phet.colorado.edu/en/simulations/gravity-force-lab-basics

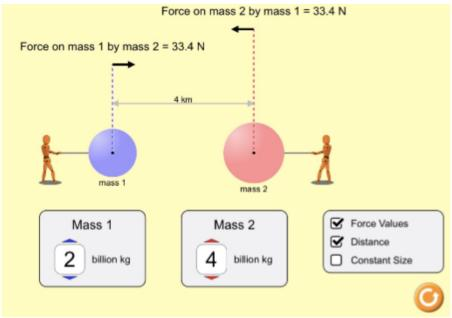


Figure 78 - gravity-force-lab-basics, Simulation by PhET Interactive Simulations, University of Colorado Boulder, licensed under CC-BY-4.0 (https://phet.colorado.edu).

3.12 PhET Simulation: waves-intro (CC BY 4.0 DEED)

https://phet.colorado.edu/en/simulations/waves-intro

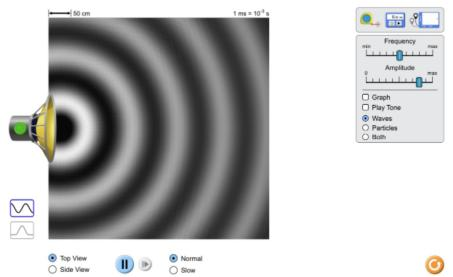


Figure 79 – Waves intro, Simulation by PhET Interactive Simulations, University of Colorado Boulder, licensed under CC-BY-4.0 (https://phet.colorado.edu).

3.13 PhET Simulation: diffusion (CC BY 4.0 DEED)

https://phet.colorado.edu/en/simulations/diffusion

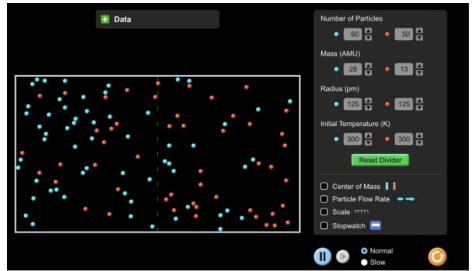


Figure 80 – Diffusion, Simulation by PhET Interactive Simulations, University of Colorado Boulder, licensed under CC-BY-4.0 (https://phet.colorado.edu).

3.14 PhET Simulation: gas-properties (CC BY 4.0 DEED)

https://phet.colorado.edu/en/simulations/gas-properties

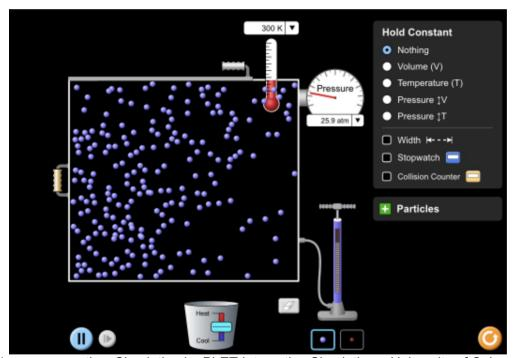


Figure 81 - gas-properties, Simulation by PhET Interactive Simulations, University of Colorado Boulder, licensed under CC-BY-4.0 (https://phet.colorado.edu).

3.15 PhET Simulation: energy-forms-and-changes (CC BY 4.0 DEED)

https://phet.colorado.edu/en/simulations/energy-forms-and-changes

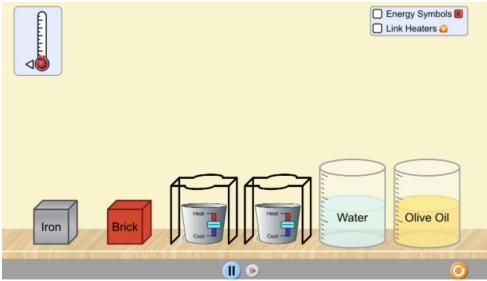


Figure 82 - energy-forms-and-changes, Simulation by PhET Interactive Simulations, University of Colorado Boulder, licensed under CC-BY-4.0 (https://phet.colorado.edu).

3.16 PhET Simulation: forces-and-motion-basics (CC BY 4.0 DEED)

https://phet.colorado.edu/en/simulations/forces-and-motion-basics

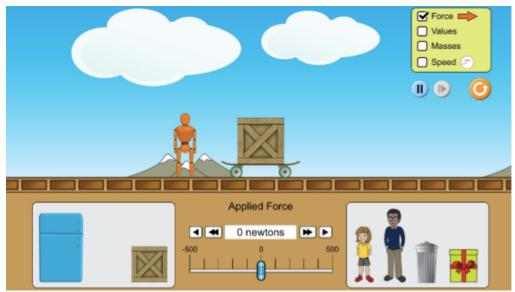


Figure 83 - forces-and-motion-basics, Simulation by PhET Interactive Simulations, University of Colorado Boulder, licensed under CC-BY-4.0 (https://phet.colorado.edu).

3.17 PhET Simulation: coulombs-law (CC BY 4.0 DEED)

https://phet.colorado.edu/en/simulations/coulombs-law

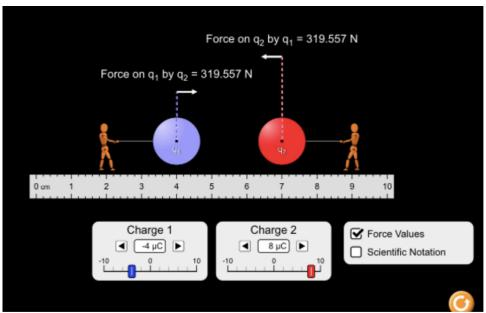


Figure 84 - coulombs-law, Simulation by PhET Interactive Simulations, University of Colorado Boulder, licensed under CC-BY-4.0 (https://phet.colorado.edu).

3.18 PhET Simulation: molecule-polarity (CC BY 4.0 DEED)

https://phet.colorado.edu/en/simulations/molecule-polarity

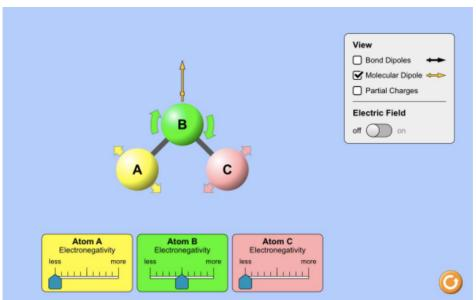


Figure 85 - molecule-polarity, Simulation by PhET Interactive Simulations, University of Colorado Boulder, licensed under CC-BY-4.0 (https://phet.colorado.edu).

3.19 PhET Simulation: states-of-matter-basics (CC BY 4.0 DEED)

https://phet.colorado.edu/en/simulations/states-of-matter-basics

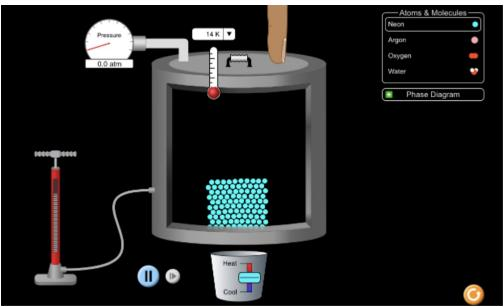


Figure 86 - states-of-matter-basics, Simulation by PhET Interactive Simulations, University of Colorado Boulder, licensed under CC-BY-4.0 (https://phet.colorado.edu).

3.20 PhET Simulation: states-of-matter (CC BY 4.0 DEED)

https://phet.colorado.edu/en/simulations/states-of-matter

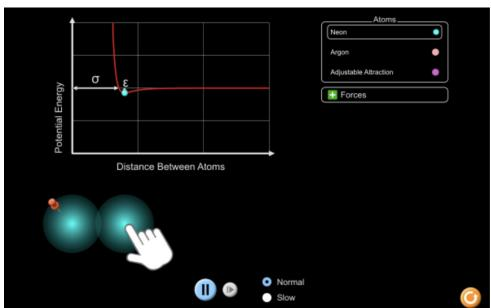


Figure 87 - states-of-matter, Simulation by PhET Interactive Simulations, University of Colorado Boulder, licensed under CC-BY-4.0 (https://phet.colorado.edu).

3.21 PhET Simulation: isotopes-and-atomic-mass (CC BY 4.0 DEED)

https://phet.colorado.edu/en/simulations/isotopes-and-atomic-mass

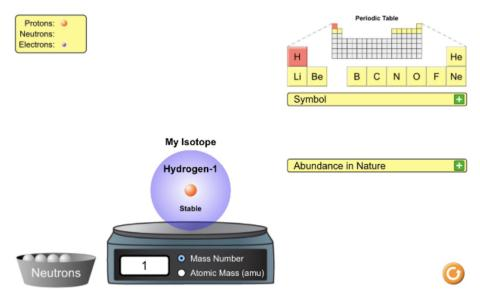


Figure 88 - isotopes-and-atomic-mass, Simulation by PhET Interactive Simulations, University of Colorado Boulder, licensed under CC-BY-4.0 (https://phet.colorado.edu).

3.22 PhET Simulation: molecule-shapes (CC BY 4.0 DEED)

https://phet.colorado.edu/en/simulations/molecule-shapes

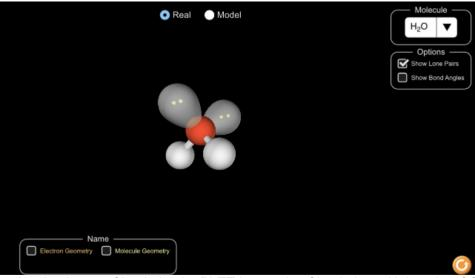


Figure 89 - molecule-shapes, Simulation by PhET Interactive Simulations, University of Colorado Boulder, licensed under CC-BY-4.0 (https://phet.colorado.edu).

3.23 PhET Simulation: molecule-shapes-basics (CC BY 4.0 DEED)

https://phet.colorado.edu/en/simulations/molecule-shapes-basics

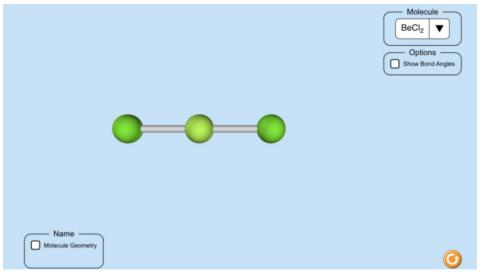


Figure 90 - molecule-shapes-basics, Simulation by PhET Interactive Simulations, University of Colorado Boulder, licensed under CC-BY-4.0 (https://phet.colorado.edu).

3.24 PhET Simulation: molecules-and-light (CC BY 4.0 DEED)

https://phet.colorado.edu/sims/html/molecules-and-light/latest/molecules-and-light all.html

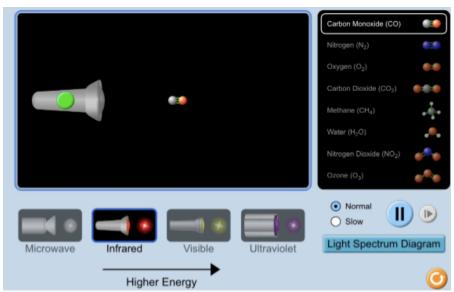


Figure 91 - molecules-and-light, Simulation by PhET Interactive Simulations, University of Colorado Boulder, licensed under CC-BY-4.0 (https://phet.colorado.edu).

3.25 PhET Simulation: reactants-products-and-leftovers (CC BY 4.0 DEED)

https://phet.colorado.edu/en/simulations/reactants-products-and-leftovers



Figure 92 - reactants-products-and-leftovers, Simulation by PhET Interactive Simulations, University of Colorado Boulder, licensed under CC-BY-4.0 (https://phet.colorado.edu).

3.26 PhET Simulation: balancing-chemical-equations (CC BY 4.0 DEED)

https://phet.colorado.edu/en/simulations/balancing-chemical-equations

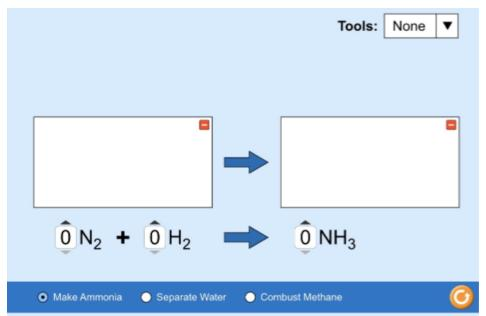


Figure 93 – Balancing Chemical Equations, Simulation by PhET Interactive Simulations, University of Colorado Boulder, licensed under CC-BY-4.0 (https://phet.colorado.edu).

3.27 PhET Simulation: ph-scale-basics (CC BY 4.0 DEED)

https://phet.colorado.edu/en/simulations/ph-scale-basics

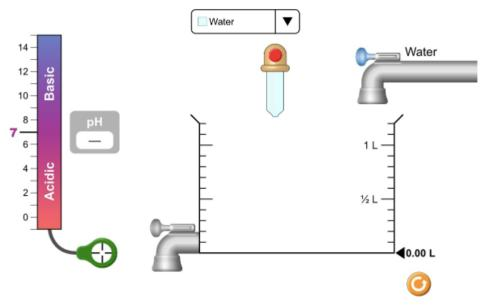


Figure 94 - ph-scale-basics, Simulation by PhET Interactive Simulations, University of Colorado Boulder, licensed under CC-BY-4.0 (https://phet.colorado.edu).

3.28 PhET Simulation: ph-scale-basics (CC BY 4.0 DEED)

https://phet.colorado.edu/en/simulations/ph-scale

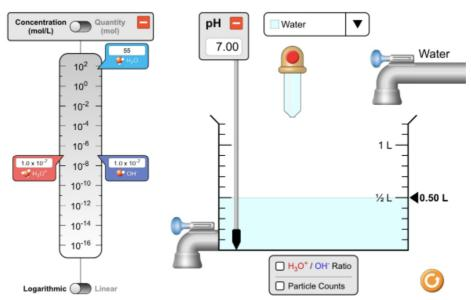


Figure 95 - pH-scale-basics, Simulation by PhET Interactive Simulations, University of Colorado Boulder, licensed under CC-BY-4.0 (https://phet.colorado.edu).

3.29 PhET Simulation: acid-base-solutions (CC BY 4.0 DEED)

https://phet.colorado.edu/en/simulations/acid-base-solutions

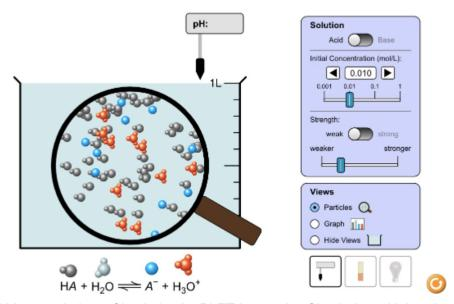


Figure 96 - acid-base-solutions, Simulation by PhET Interactive Simulations, University of Colorado Boulder, licensed under CC-BY-4.0 (https://phet.colorado.edu).

3.30 PhET Simulation: concentration (CC BY 4.0 DEED)

https://phet.colorado.edu/en/simulations/concentration

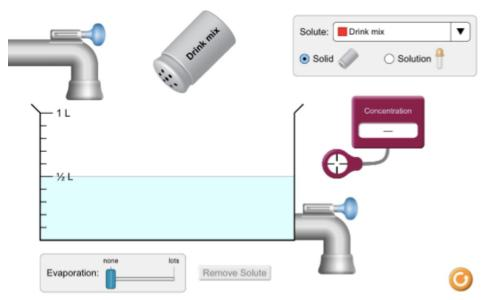


Figure 97 – Concentration, Simulation by PhET Interactive Simulations, University of Colorado Boulder, licensed under CC-BY-4.0 (https://phet.colorado.edu).

3.31 PhET Simulation: molarity (CC BY 4.0 DEED)

https://phet.colorado.edu/en/simulations/molarity

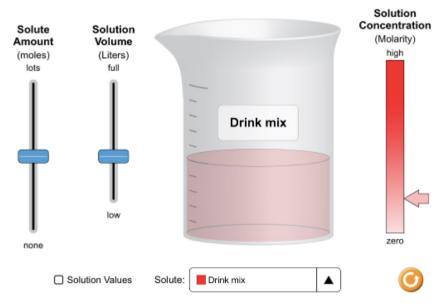


Figure 98 – Molarity, Simulation by PhET Interactive Simulations, University of Colorado Boulder, licensed under CC-BY-4.0 (https://phet.colorado.edu).

3.32 PhET Simulation: Build an atom (CC BY 4.0 DEED)

https://phet.colorado.edu/en/simulations/build-an-atom

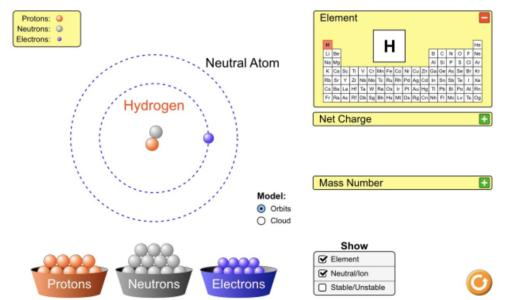


Figure 99 - Build an atom, Simulation by PhET Interactive Simulations, University of Colorado Boulder, licensed under CC-BY-4.0 (https://phet.colorado.edu).

This work is licensed under a <u>Creative Commons Attribution-ShareAlike-NonCommercial 4.0 International License.</u>

The creation of this work "OER-Based General Chemistry Content for Engineers" was supported by OpenCU Boulder 2023-2024, a grant funded by the Colorado Department of Higher Education with additional support from the CU Office of the President, CU Office of Academic Affairs, CU Boulder Office of the Provost, and CU Boulder University Libraries.