QUALITY OF LIFE IN EUTHYMIC BIPOLAR PATIENTS: A SYSTEMATIC REVIEW AND METAANALYSIS¹

Ana Pascual-Sanchez^{a*}, Cristina Jenaro^b, Jose Manuel Montes-Rodriguez^c

Abstract

Background: Patients with bipolar disorder, even euthymic, could suffer an impairment in their quality of life compared to healthy controls. Since no previous systematic review and meta-analysis has been conducted, the aim of the current study is to conduct a systematic review and meta-analysis of cross-sectional studies with matched cases and controls on quality of life in adult Euthymic Bipolar Disorder patients. Methods: A systematic review and meta-analysis that followed the Preferred Reporting Items for Systematic Review and Meta-Analysis (PRISMA) was conducted. Major electronic databases were searched on August 2018 to assess the variables associated with quality of life in euthymic bipolar disorder patients. After selecting the studies, data collection, quality assessment and subsequently statistical analysis were done. Results: Sixteen studies were finally selected for systematic review and metaanalysis. Four different quality of life instruments were used among the different studies. Effect size analysis showed that there were significant differences in quality of life outcomes between euthymic bipolar disorder patients and healthy controls (d=0.997; SE=0.33; 95%CI=-1.64 to -0.36), with lower quality of life in the euthymic patients. Furthermore, time since euthymia explained 15.62% of variability, and age of control group explained 28.39% of variability. No other moderators were statistically significant. Limitations: The instruments used were heterogeneous. Moreover, the role of other clinical moderators could not be included due to the lack of this information in most of the articles. Conclusions: Quality of life is lower in euthymic bipolar patients than in healthy controls. However, longer time in euthymia is associated with better outcomes.

https://www.sciencedirect.com/science/article/abs/pii/S0165032718332270?via%3 Dihub

This article may be used for non-commercial purposes

^a Service of Psychiatry, University Hospital Ramón y Cajal, Ctra. Colmenar Viejo km. 9.1, 28034 Madrid, Spain. Corresponding author. E-mail:anapascualsan@gmail.com

^b Faculty of Psychology/INICO, University of Salamanca, Spain

^c Service of Psychiatry, University Hospital Ramón y Cajal, CIBERSAM, IRYCIS, University of Alcala, Madrid, Spain

¹ This is the accepted version of the following article: Pascual-Sánchez, A., Jenaro, C., & Montes-Rodríguez, J. M. (2019). Quality of life in euthymic bipolar patients: A systematic review and meta-analysis. *Journal of Affective Disorders, 255,* 105-115. https://doi.org/https://doi.org/10.1016/j.jad.2019.05.032, which has been published in final form at:

1. INTRODUCTION

Bipolar disorder (BD) is an affective disorder characterized by episodes of depression, mania or hypomania, alternating with periods of euthymia (APA, 2013; WHO, 1992). It affects more than 1% of the world's population (Grande et al., 2016). Given its severity and chronicity, patients with BD need to deal with different issues from its early onset. Such issues impose significant levels of burden to these patients. In fact, BD is one of the top 20 causes of disability and one of the top five mental disorders in terms of burden (Ferrari et al., 2016).

There is strong evidence that bipolar disorder patients could suffer a significant degree of functional impairment and low Quality of life (QoL) (Martín-Subero et al., 2014; Michalak et al., 2005a; Michalak et al., 2005b; Vojta et al., 2001). A large population-based study (Jansen et al., 2013) assessing the QoL of young adults across mood episodes found higher impairment in quality of life during mood episodes as compared to the general population. They also found more impact on quality of life among the young people who were experiencing a mixed episode, followed by depression. Nevertheless, some studies suggest that these outcomes may be experienced even when they are euthymic (Henry et al., 2013; Kusznir et al., 2000). Quality of life (QoL) has been defined in existing literature as a multidimensional concept that includes physical, emotional, social, and spiritual well-being (WHOQOL Group). It refers to a person's individual perception of physical, emotional, and social status (Dickerson, et al. 2011; Jing et al., 2018). It is mostly a subjective experience, as achieving a good level of QoL depends on how the individual perceives that he or she has reached a good level of satisfaction in those different domains.

Studies have focused on a wide range of sociodemographic and clinical variables to explain the reduced QoL in euthymic bipolar disorder (EBD) patients. For instance, the number of previous episodes has a significant impact on functioning and wellbeing, with worse effects being associated to depressive episodes (MacQueen et al., 2000; Zhang et al., 2006). This effect could be even worse in women (Altshuler et al., 2010; Robb et al., 1998), since they tend to have longer depressive periods than men.

Cognitive deficits have also been found associated to poorer QoL outcomes in EBD patients (Sánchez-Morla et al., 2009). This effect is more significant when aging is taken into account (Weisenbach et al., 2014). In fact, cognitive reserve is positively associated with higher levels of functioning and quality of life in different domains (Anaya et al., 2016).

Physical comorbidity has also been studied. Illnesses such as viral infections can affect EBD patients at a cognitive level, with subsequent impairment in functioning

and QoL (Gerber et al., 2012). Pre-diabetes and type 2 diabetes have also been found in a third of EBD patients, which could also affect their QoL (Leopold et al., 2016). In addition, disruption in circadian rhythms could lead to worse quality of life in these patients (Cudney et al., 2016). In terms of psychopatological comorbidity, disorders such as anxiety (Albert et al., 2008; Maina et al., 2007; Simon et al., 2004), attention deficit hyperactivity disorder (Koc & Kesebir, 2014; Sentissi et al., 2008) have also been found associated with less time in euthymia and lower outcomes in functioning and QoL. Moreover, having a history of suicide attempts is also associated with worse QoL (de Abreu et al., 2012).

Other variables, such as high impulsitity (Kim et al., 2013) and early adverse experiences in childhood (Erten et al., 2014) have been shown to negatively affect the prognosis and QoL outcomes. In contrast, factors, such as religiosity, when used as a coping mechanism (Stroppa et al., 2018) are associated to better QoL and prognosis.

In terms of clinical practice, rather than focusing on symptoms as a target for treatments, QoL should be considered in the assessment and intervention in BD. In fact, there has been a strong interest in measuring QoL outcomes, and different scales have been developed to assess distress and QoL in EBD patients (Hayhurst et al., 2006; Michalak & Murray, 2010; Pascual-Sánchez et al., 2018), in order to achieve a better comprehension of how those patients perceive their life. EBD patients with high acceptance of the treatment, could have good life satisfaction, regardless the type of stabilizer used (Quante et al., 2010). Psychoeducation, as part of combined treatment in EBD patients can also improve QoL (Faridhosseini et al., 2017; Husain et al., 2017; Michalak et al., 2005b). Furthermore, cognitive remediation therapy can not only improve cognitive functions and even prevent mood symptoms but can also promote and improve QoL outcomes (Strawbridge et al., 2016). In sum, achieving a better understanding of predictors of QoL will allow them to be taken into account for facilitating treatment and improving prognosis (Robb et al., 1997).

Based on the aforementioned, there is evidence that euthymic patients with BD are influenced by different variables which may impact their quality of life. Yet, there is no systematic review and meta-analysis to clarify what variables are relevant, how its impact differs from general population, and what are the most utilized measures to assess QoL in this population.

Thus, the aim of the current study is to conduct a systematic review and metaanalysis of cross-sectional studies with matched cases and controls on QoL in EBD adult patients (EBD). Specifically, the aims are: (1) To examine differences in total scores of QoL outcomes between EBD adult patients and healthy controls (both screened individuals and individuals recruited from the general population); (2) To determine which QoL measures are included in the studies and how QoL is conceptualized; (3) To identify potential moderators of QoL in EBD patients, such as sociodemographic and clinical variables.

2. METHODS

The protocol of the current systematic review is available through International Prospective Register of Systematic Reviews (PROSPERO) (https://www.crd.york.ac.uk/prospero/); registration number: CRD42018108873.

2.1. Eligibility criteria

A modified version of the PICOS approach for observational cross-sectional studies with matched cases and controls, as defined in the PRISMA guidelines (Shamseer et al., 2015) was used. Criteria for inclusion of the studies were the following.

- a) Characteristics of participants. Studies were included if they were conducted on euthymic adult patients with a primary diagnosis of Bipolar disorder, and if the diagnosis was made through a semi-structured interview based on standardized diagnostic criteria, such as the Structured Clinical Interview for DSM-IV, or if the diagnosis method was detailed. Euthymia state assessment had to also be specified. Studies were included if they used adult samples, and if samples were over 10 subjects. Studies where all the patients have another comorbidity were excluded. However, studies where some of the patients have some comorbid disorders were included.
- b) Characteristics of outcomes. Studies were included if they used outcome measures of QOL with known psychometric properties, either self-report questionnaires or interviews.
- c) Characteristics of comparators. Studies were included if they used healthy control groups consisting of screened participants who have not reported any psychiatric disorder during a clinical interview or unscreened participants, such as undergraduates and individuals recruited from the general population.
- d) Characteristics of design. Studies were included if they used an observational cross-sectional research design with matched cases and controls, where groups of patients with a primary BD diagnosis and euthymic state were compared with healthy control groups on QoL outcomes. Studies without healthy control group were excluded from the meta-analysis.

2.2. Information sources and search strategy

Sources of information included the following databases: CIHAHL, MedLine, PsycINFO, PubMed, The Cochrane Central Register of Controlled Trials, Web of Science, and EMBASE. Neither date nor language restrictions were applied.

Searches were made using the following keywords or their combination in PubMed, accessed on 6 August 2018: ('bipolar disorder':ab,ti OR 'manic-depressive disorder':ab,ti OR 'bipolar affective disorder':ab,ti OR 'hypomania or mania':ab,ti) AND 'quality of life':ab,ti AND 'euthymic':ab,ti [Title/Abstract]

2.3. Data collection process

Two authors (AP and CJ) conducted a two-step literature search, in order to assess the articles on eligibility criteria. During the first stage, studies were examined with regard to inclusion criteria after the reading the title and the abstract. During this stage, studies were retained when there was no agreement on inclusion between the reviewers. During the second stage, the remaining studies were assessed on

eligibility criteria after reading the full-text. After data collection and extraction (during which the authors were blind to each other's results), the appointed authors compared their results to reach a final consensus based on consensual inclusion and exclusion criteria. Potential discrepancy in the judgement were addressed during meetings with another independent reviewer (JM) with the aim to obtain a shared pool of included studies for the meta-analysis.

After these stages, data were collected on the following characteristics: participants, outcomes and study design. Specifically, the recorded variables for each article included were: author(s), year of publication, study design, sample size, age and gender, diagnosis criteria, comorbidities, euthymic time required to be enroll in the study, QoL measure, QoL outcomes.

2.4. Risk of bias in individual studies

Potential major confounding biases in the studies were identified at the study level, focusing on the following: measurement/diagnostic bias, lack of accurate operational definitions or measures for "quality of life", confounding bias (e.g. lack of stratification and multivariate control for specific sociodemographic or clinical variables), information bias (e.g. role of funding sources that may lead to publication bias), unrepresentativeness or heterogeneity of the sample or lack of a healthy control group.

2.5. Quality assesment

Evaluated data were handled and compared by two independent authors (AP and CJ) using the checklist developed by Berra et al. (2008) It provides a 27-item checklist appraising a range of methodological features of the study, such as the objective definition, the sample size, the recruitment methods, the reliability of the methodological definitions, the comparability between groups, statistical analysis and results, and the implications and overall generalizability of the results. Disagreement between the independent raters was resolved by consensus among them.

2.6. Moderators coding

When inconsistency analyses indicated large and significant heterogeneity between the effect sizes, the role of moderators was investigated. Two independent reviewers (AP and CJ) coded the moderators, extracted the data from primary studies and inserted them in an excel worksheet. Each potential discrepancy was discussed and resolved with a third reviewer (JM). The following variables were coded as moderators: (1) mean age of the sample; (2) gender of the sample (coded as percentage of female participants); (3) time since euthymic to enroll the study.

2.7. Meta-analysis

The meta-analysis was performed using Jamovi software (jamovi, 2018) and Open-Meta (Wallace et al., 2012).

2.7.1. Data extraction and summary measures

As we expected heterogeneity across the included studies, effect sizes were calculated using random-effect models. Data requested for the calculation of the effect sizes were extracted independently by two meta-analysts (AP and CJ). Effect sizes were estimated using a 95%-confidence interval and interpreted according to criteria suggested by Cohen (1988). Thus, effect sizes of 0.80 or more were assumed to be large, 0.50 moderate, and 0.20 small.

A global effect size was calculated as a mean effect size obtained by combining effect sizes related to different QoL measures. For those studies using QoL measures related to different QoL domains (e.g., social functioning and subjective well-being), a mean effect size was calculated for each study as a global QoL outcome. Subsequently, effect sizes were calculated separately for specific domains related to QoL.

2.7.2. Inconsistency analysis

In order to assess between-studies heterogeneity, two complementary indices: the I² index (Higgins et al., 2003), and the Q statistic (Lipsey & Wilson, 2001), respectively, were used. A value of approximating to zero suggests homogeneity, whereas values of 25–50%, 50–75% and 75–100% represent low, medium and large heterogeneity, respectively (Higgins et al., 2003).

2.7.3. Analysis of moderators

Given that inconsistency analysis suggested large heterogeneity, an analysis of the above-mentioned moderators was conducted using mixed model-ANOVA and weighted least squares meta regressions.

2.7.4. Publication bias

In order to investigate likelihood that effect sizes are subjected to a publication bias, the Duval and Tweedie's trim and fil procedure (Duval & Tweedie, 2000), and the visual inspection of the funnel plot were used.

3. RESULTS

3.1 Selection and descriptive characteristics of the studies

The electronic search produced 137 records after duplicates were removed. Of those studies, 83 were excluded at title or at abstract, as they were focused on constructs not related to the aims of the current study. Thus, 66 studies were screened at full-text for inclusion. Of those studies, 11 studies were excluded as they did not use measures of QoL, and 33 were excluded as they did not use a cross-sectional research design with matched cases and controls. Therefore, 23

studies remained for the systematic review and meta-analysis. Next, another 6 studies were excluded as they did not report enough data to calculate effect sizes (e.g., mean or standard deviations of QoL), and the authors did not reply when they were contacted to request the necessary data. An overview of the study procedure is provided in a flow chart in Figure 1.

All the included studies had been published in peer-reviewed journals. Twelve studies compared EBD patients QoL outcomes with screened healthy participants as controls, while five studies used unscreened control participants recruited from the general population. Four studies were conducted in India, three studies in Portugal, three studies in China, two studies in Spain, one study in the United States, one study in Germany and the Netherlands, one study in Brazil, one in Denmark and one study in Korea. Total sample sizes ranged from 20 to 1250 participants. Publication date of the studies ranged from 2005 to 2018. Regarding instruments used for QoL outcome, eleven studies (Brissos et al., 2008a; Brissos et al., 2008b; Chand et al., 2004; Dias et al., 2008; Goossens et al., 2008; Lee et al., 2017; Miskowiak et al., 2016; Pattanayak et al., 2012; Singh et al., 2005; Studart et al., 2017; Xiang et al., 2014) used WHOQOL-BREF, three studies (Ng & Johnson, 2013; Xiao et al., 2016a; Xiao et al., 2016b) used QoL BD-SF, two studies (Costa et al., 2018; Sierra et al., 2005) used SF-36, and one study (Chand et al., 2004) used Q-LES-Q. For further details, the characteristics of the included studies in the metaanalysis are reported in Table 1.

Not only were QoL instruments different regarding their names, but they were also different concerning their factorial structure. In other words, despite having a common definition on the whole, QoL was conceptualized in different ways depending on the instrument used. Regarding the most common instruments used in analysed studies, while WHOQOL-BREF assesses four different domains (physical, psychological, social relationships and environment) (WHOQOL Group, 1998), the QoL.BD-SF assesses 12 domains (physical health, sleep, mood, cognitive, leisure, social, spirituality, finances, household, self-esteem, independence, and identity) (Michalak et al., 2010). The SF-36 assesses eight different domains (physical functioning, role limitations due to physical health problems, bodily pain, general health, vitality, social functioning, role limitations due to emotional problems, and mental health, as well as two different indexes: physical component and mental component (Ware & Sherbourne, 1992; Ware, 2000). This measure is more focused on health-related quality of life, so it stresses physical issues rather than mental issues. Finally, the measure least utilized in selected studies, the Q-LES-Q, assesses eight dimensions (physical health, subjective feeling of well-being, leisure activity, work, household duties, school/course, social relationship, and general activity (Endicott et al., 1993). Although each measure is composed by different subscales, all of them assess physical, psychological and social issues.

3.2. Comparison on global QoL between EBD patients and healthy controls The analysis included 17 studies. Results showed a large effect size (d=-0.922; SE=0.316; 95%CI=-1.541 to -0.303; p=.004), suggesting that EBD patients had significantly lower scores on perceived QoL compared with healthy controls. Evidence for large heterogeneity was found (I^2 =98, $Q_{(16)}$ = 608.831, p<.001). The largest effect sizes were identified in studies with unscreened controls (Costa et al., 2018; Xiao et al., 2016a), although studies with screened controls also obtained

large effect size (Brissos et al., 2008a). These previously mentioned studies utilized different measures of QoL.

When it comes to compare these results by instruments, three subgroups were done: WHOQOL-BREF, SF-36 and QoL.BD-SF. Results showed a large effect size in all of them: 1) WHOQOL-BREF: d=-0.510; SE=0.186; 95%Cl=-0.875 to -0.146; p=.006; 2) SF-36: d=-2.187; SE=1.197; 95%Cl=-4.533 to 0.159; p=.068; 3. QoL.BD-SF: d=-2.164; SE=1.091; 95%Cl=-4.302 to -0.027; p=0.047. The overall effect size taking together the three subgroups was also large (d=-1-067; SE=0.303; 95%Cl=-1.661 to -0.473; p<.001), These results suggest that EBD patients had significantly lower scores on perceived QoL compared with healthy controls, regardless of the instrument used to assess it.

Taking together all the included studies, the forest plot with study difference means and confidence intervals comparing QoL outcomes with EBD patients and healthy controls is provided in Figure 2. An additional forest plot with the selected studies for the three subgroups of measures is provided in Figure 3.

Significant factors associated with QoL in EBD patients were reported in the selected studies. For example, both impaired objective and subjective cognitive function were associated to poorer QoL outcomes in EBD patients (Brissos et al., 2008b; Xiao et al., 2016b). Regarding illness awareness, although some differences in QoL, depending on the degree of insight, have been found, these differeces were not statistically significant (Dias et al., 2008). However, one of the studies suggests that patients stabilized on lithium could have comparable levels of QoL to healthy controls (Chand et al., 2004). Regarding affective temperaments, anxious and cyclothymic temperaments seem to be associated with lower QoL, while hyperthymic temperament is associated with better outcomes (Costa et al., 2018). On the other hand, resilience has also been found as a predictor of QoL: the more resilient the person, the better the QoL (Lee et al., 2017). Other variables, such as daily stress (Chand et al., 2004) and rejection sensitivity (Ng et al., 2013), are associated with less QoL and could explain significant percentages of variance in terms of different QoL domains.

3.3. Quality of the results

Funnel plots did not present significant asymmetry. In addition, regression and rank correlation tests for funnel plot asymmetry were not significant either. In sum, the results obtained did not seem to be attributable to publication bias. Funnel plot of publication bias for comparison between EBD patients and healthy controls QoL outcomes is presented in Figure 4.

3.4. Analyisis of moderators

Since significant heterogeneity was found across effect sizes of the studies on global QoL, age, gender and time since euthymic for BD patients were assessed as moderators. Neither age nor gender were significantly correlated to effect sizes. Time euthymic helps explain 15.62% of variability.

What is more, time since euthymia was correlated with effect sizes (β =0.142, SE=0.077, 95% CI: -0.011 to 0.294, p=0.049), suggesting that participants with longer time since euthymia, have higher QoL scores. Meta-regression of this finding is provided in Figure 5.

Concerning control group, age and gender were also included as covariables. Only the age of control group was significant and explained 29.6% of variability. Age of control group was correlated with effect sizes (β =-0.104, SE =0.0390, 95% CI: -0.181 to -0.028, p=0.008), suggesting that older control group participants, have lower QOL scores.

4. DISCUSSION

Findings in this study suggest that, as expected, EBD patients have lower QoL than healthy controls. These findings are consistent with several matched case-control studies, in which lower scores in QoL were reported in EBD patients compared to healthy controls studies (Brissos et al., 2008a; Brissos et al., 2008b; Chand et al., 2004; Dias et al., 2008; Goossens et al., 2008; Lee et al., 2017; Ng et al., 2013; Pattanayak et al., Sierra et al., 2005; Studart et al., 2016; Xiao et al., 2016a; Xiao et al., 2016b) Neverthless, some studies have found inconsistent results (Chand et al., 2004; Singh et al., 2005; Xiand et al., 2014), by showing no differences between both groups. Different explanations are given for these inconsistencies. Chand et al. (2004) explained that patients in their sample have achieved a relevant degree of stabilization, which would also be consistent with our results: the longer the euthymia period, the better the QoL. In turn, Singh et al. (2005) reported no differences between both groups in psychological and social domains, while worse QoL in physical domain and global QoL were obtained. The study by Goossens et al. (2008) reported no differences between both groups, as the global score showed that EBD patients and healthy controls could be comparable in terms of QoL. Yet, it is important to note that although they reported similar QoL in the psychological domain, the overall QoL, as well as the scores in physical and social domains, were lower. The authors claim that despite being euthymic, BD patients may present subthreshold symptoms that could have a negative impact on their QoL, and that could explain differences across the sample. Finally, Xiang et al. (2014) argued that there might be a consequence of sociocultural factors. In this sense, this study could overcome that limitation, as different cultures have been included in the meta-analysis.

Several measures have been utilized to assess QoL outcomes. Although more than a decade ago, different literature reviews (Leidy et al., 1998; Michalak et al., 2005a) showed that the MOS in its different versions: MOS-20 (Cooke et al., 1996), SF-36 (Ware, 2000), SF-12 (Rebollo, 2008; Pickard et al., 2005) was the most used instrument to assess QoL. We have identified that, in recent years, the WHOQOL-BREF (WHOQOL Group, 1998) has been the most used instrument to measure QoL in EBD patients, as it has been used in 11 out of the 17 selected studies. Only three studies (Ng et al., 2013; Xiao et al., 2016a; Xiao et al., 2016b) utilized an instrument specifically designed for BD patients, namely the QoL.BD-SF. Regarding differences in effect sizes in the studies, the results showed that the three aforementioned studies were part of the eight studies which reported more differences between both groups. This could be explained as an easier differentiation between groups while using a specific measure for BD. However, the WHOQOL-BREF, which was used in the majority of the studies, showed results in different directions, for the previously explanations given. Future research will clarify if recent developed

instruments (Michalak et al., 2010; Pascual-Sánchez et al., 2018; Xiao et al., 2016b) that assess QoL and related outcomes in BD, are more usefull than general purpose QoL scales.

Even though current instruments are composed of different domains (Endicott et al., 1993; Michalak et al., 2010; Ware et al., 1992; WHOQOL Group, 1998), all of them claim to share a common conception of QoL, and to assess physical, psychological and social domains. It would be interesting to assess the adequacy of their content from clinicians' and patients' perspective, to plan interventions and to promote better adjustment and quality of life.

Regarding the analysis of potential moderators of QoL, previous studies have found inconsistent results in terms of the impact of gender and age. Some studies find that being female and older is associated to worse QoL outcome (Thomas et al., 2016), while other studies do not find differences in QoL based on age and gender (Sierra et al., 2005). In this study, findings suggest that neither age nor gender seem to be related to QoL outcomes in EBD patients. Yet, age was significantly associated with poorer QoL outcomes in control group. The pervasive impact of EBD patients could be overshadowing the impact of age in QoL. Further studies will help shed light on these results.

This study has some practical implications. The fact that EBD patients have lower QoL than healthy controls deserves strong attention from a clinical practice standpoint. First, it underscores the need to assess this multidimensional concept inBD, even when they are euthymic. Second, and in line with this, is the importance of helping these patients to reach the euthymic state and to keep it as long as possible. That is, EBD patients might reach a comparable level of QoL if a maintained state of euthymia is achieved, as the more time euthymic, the better the QoL. Third, multidimensional measures with a solid psychometric and conceptual foundation should be utilized when assessing QoL outcomes, for both clinical and research purposes.

4.1. Limitations

Even though this is the first systematic review and meta-analysis study analyzing quality of life in EBD patients, it has several limitations that should be noted. Firstly, although the main data bases which are more focused in the topic under study have been searched, the current study did not include documents from conference proceedings, and doctoral dissertations, so it is possible that some relevant studies could be missing. Second, the instruments included in the study were heterogeneous. Even though this limitation was overcome by using the global score means and effect sizes, as well as by performing separate analyses of effect sizes for the most common utilized measures, some separate analyses could not being performed due to the lack of enough studies with a specific measure (e.g. study by Gerber et al. 2012) . Thirdly, as explained before, some studies included unescrenned controls, and it is not clear how they guaranteed that healthy controls were not psychiatric patients. This finding calls for better description of the

samples included in the studies, and also should be taken into account when interpreting the current findings. Finally, the role of other clinical moderators, such as occurrence of comorbid disorders, severity of the symptoms, predominant polarity, could not be included in the current study due to the lack of this information in most of the articles. It is advisable to include these variables in further studies to determine their impact on prognosis and QoL outcomes.

REFERENCES

References marked with an asterisk indicate studies included in the meta-analysis.

- Albert, U., Rosso, G., Maina, G., & Bogetto, F., 2008. Impact of anxiety disorder comorbidity on quality of life in euthymic bipolar disorder patients: differences between bipolar I and II subtypes. J Affect Disord. 105(1-3), 297-303. doi:10.1016/j.jad.2007.05.020
- Altshuler, L. L., Kupka, R. W., Hellemann, G., Frye, M. A., Sugar, C. A., McElroy, S. L., . . . Suppes, T., 2010. Gender and depressive symptoms in 711 patients with bipolar disorder evaluated prospectively in the Stanley Foundation bipolar treatment outcome network. Am J Psychiatry. 167(6), 708-715. doi:10.1176/appi.ajp.2009.09010105
- American Psychiatric Association, 2013. Diagnostic and Statistical Manual of Mental Disorders DSM-5. Arlington, VA.
- Anaya, C., Torrent, C., Caballero, F. F., Vieta, E., Bonnin, C. D. M., & Ayuso-Mateos, J. L., 2016. Cognitive reserve in bipolar disorder: relation to cognition, psychosocial functioning and quality of life. Acta Psychiatrica Scandinavica. 133(5), 386-398. doi:10.1111/acps.12535
- Berra, S., Elorza-Ricart, J.M., Estrada, M.D., Sánchez, M., 2008. Instrumento para la lectura crítica y la evaluación de estudios epidemiológicos transversales. Gac Sanit. 22(5), 492-7.
- *Brissos, S., Dias, V. V., Carita, A. I., & Martinez-Arán, A., 2008. Quality of life in bipolar type I disorder and schizophrenia in remission: Clinical and neurocognitive correlates. Psychiatry Research. 160(1), 55-62. doi:10.1016/j.psychres.2007.04.010
- *Brissos, S., Dias, V. V., & Kapczinski, F., 2008. Cognitive performance and quality of life in bipolar disorder. Can J Psychiatry. 53(8), 517-524. doi:10.1177/070674370805300806
- *Chand, P. K., Mattoo, S. K., & Sharan, P., 2004. Quality of life and its correlates in patients with bipolar disorder stabilized on lithium prophylaxis. Psychiatry Clin Neurosci. 58(3), 311-318. doi:10.1111/j.1440-1819.2004.01237.x

- Cohen, J., 1988 Statistical Power Analysis for the Behavioral Sciences. New York: Routledge.
- Cooke, R.G., Robb, J.C., Young, L.T., Joffe, R.T., 1996. Well-being and functioning in patients with bipolar disorder assessed using the MOS 20-ITEM short form (SF-20). J Affect Disord. 39, 93-97.
- *Costa, J., García-Blanco, A., Cañada, Y., García-Portilla, M. P., Safont, G., Arranz, B., . . . Sierra, P., 2018. Are affective temperaments determinants of quality of life in euthymic patients with bipolar disorder? Journal of Affective Disorders. 230, 101-107. doi:10.1016/j.jad.2018.01.007
- Cudney, L. E., Frey, B. N., Streiner, D. L., Minuzzi, L., & Sassi, R. B., 2016. Biological rhythms are independently associated with quality of life in bipolar disorder. Int J Bipolar Disord. 4(1), 9. doi:10.1186/s40345-016-0050-8
- de Abreu, L. N., Nery, F. G., Harkavy-Friedman, J. M., de Almeida, K. M., Gomes, B. C., Oquendo, M. A., & Lafer, B., 2012. Suicide attempts are associated with worse quality of life in patients with bipolar disorder type I. Compr Psychiatry. 53(2), 125-129. doi:10.1016/j.comppsych.2011.03.003
- *Dias, V. V., Brissos, S., Frey, B. N., & Kapczinski, F., 2008. Insight, quality of life and cognitive functioning in euthymic patients with bipolar disorder. J Affect Disord. 110(1-2), 75-83. doi:10.1016/j.jad.2008.01.010
- Dickerson F, Wohlheiter K, Medoff D, et al. Predictors of quality of life in type 2 diabetes patients with schizophrenia, major mood disorder, and without mental illness. Qual Life Res. 2011;20(9):1419–25.
- Duval, S., Tweedie, R., 2000. Trimm and fill: a simple funnel-plot-based method of testing and adjusting for publication bias in meta-analysis. Biometrics. 56(2), 455–463.
- Endicott, J., Nee, J., Harrison, W., Blumenthal, R., 1993. Quality of Life Enjoyment and Satisfaction Questionnaire: a new measure. Psychopharmacol Bull. 29, 321–326.
- Erten, E., Funda Uney, A., Saatçioğlu, Ö., Özdemir, A., Fıstıkçı, N., & Çakmak, D., 2014. Effects of childhood trauma and clinical features on determining quality of life in patients with bipolar I disorder. Journal Of Affective Disorders. 162, 107-113. doi:10.1016/j.jad.2014.03.046
- Faridhosseini, F., Baniasadi, M., Fayyazi Bordbar, M. R., Pourgholami, M., Ahrari, S., & Asgharipour, N., 2017. Effectiveness of Psychoeducational Group Training on Quality of Life and Recurrence of Patients with Bipolar Disorder. Iran J Psychiatry. 12(1), 21-28.

- Ferrari, A.J., Stockings, E., Khoo, J.P., Erskine, H.E., Degenhardt, L., Vos, T., Whiteford, H.A., 2016. The prevalence and burden of bipolar disorder: findings from the Global Burden of Disease Study 2013. Bipolar Disord. 18, 440–450. doi:10.1111/bdi.12423
- Gerber, S. I., Krienke, U. J., Biedermann, N. C., Grunze, H., Yolken, R. H., Dittmann, S., & Langosch, J. M., 2012. Impaired functioning in euthymic patients with bipolar disorder--HSV-1 as a predictor. Prog Neuropsychopharmacol Biol Psychiatry. 36(1), 110-116. doi:10.1016/j.pnpbp.2011.09.003
- *Goossens, P. J. J., Hartong, E. G. T., Knoppert-van der Klein, E. A. M., & van Achterberg, T., 2008. Self-reported psychopathological symptoms and quality of life in outpatients with bipolar disorder. Perspectives in Psychiatric Care. 44(4), 275-284.
- Grande, I., Berk, M., Birmaher, B., Vieta, E., 2016. Bipolar Disorder. Lancet. 9;387(10027), 1561-72. doi:10.1016/S0140-6736(15)00241-X
- Hayhurst, H., Palmer, S., Abbott, R., Johnson, T., & Scott, J., 2006. Measuring health-related quality of life in bipolar disorder: relationship of the EuroQol (EQ-5D) to condition-specific measures. Qual Life Res. 15(7), 1271-1280. doi:10.1007/s11136-006-0059-z
- Henry, B. L., Minassian, A., & Perry, W., 2013. Everyday functional ability across different phases of bipolar disorder. Psychiatry Research. 210(3), 850-856. doi:10.1016/j.psychres.2013.04.006
- Higgins, J.P.T., Thompson, S.G., Deeks, J.J., Altman, D.G., 2003. Measuring inconsistency in meta-analyses. BMJ. 327(7414), 557–560.
- Husain, M. I., Chaudhry, I. B., Rahman, R. R., Hamirani, M. M., Mehmood, N., Haddad, P. M., . . . Husain, N., 2017. Pilot study of a culturally adapted psychoeducation (CaPE) intervention for bipolar disorder in Pakistan. Int J Bipolar Disord. 5(1), 3. doi:10.1186/s40345-017-0074-8
- jamovi project jamovi (Version 0.9) [Computer Software, 2018. Retrieved from https://www.jamovi.org
- Jansen, K., Campos Mondin, T., Azevedo Cardoso, T., Costa Ores, L., Mattos Souza, L.D., Tavares Pinheiro, R., Silva Magalhães, P.V., Silva, R.A., 2013. Quality of life and mood disorder episodes: Community sample. J Affect Disord. 147(1), 123-127. doi: 10.1016/j.jad.2012.10.021
- Jing, X.Y., Chen, J.G., Dong, Y.A., Han, D.L., Zhao, H.Z., Wang, X.Y., Gao, F., Li, C.P., Cui, Z., Liu, Y.Y., Ma, J., 2018. Related factors of quality of life of type 2 diabetes patients: a systematic review and meta-analysis. Health Qual Life Outcomes 16. doi:10.1186/s12955-018-1021-9

- Kim, Y.-S., Cha, B., Lee, D., Kim, S.-M., Moon, E., Park, C.-S., . . . Lee, S., 2013. The Relationship between Impulsivity and Quality of Life in Euthymic Patients with Bipolar Disorder. Psychiatry Investigation. 10(3), 246-252. doi:10.4306/pi.2013.10.3.246
- Koc, I., & Kesebir, S., 2014. The subgroup effect of adult attention deficit hyperactivity on disability and quality of life among bipolar patients. Klinik Psikofarmakoloji Bülteni / Bulletin of Clinical Psychopharmacology. 24(1), 49-54. doi:10.5455/bcp.20121130090435
- Kusznir, A., Cooke, R. G., & Young, L. T., 2000. The correlates of community functioning in patients with bipolar disorder. Journal of Affective Disorders. 61(1-2), 81-85. doi:10.1016/S0165-0327(99)00193-7
- *Lee, D., Cha, B., Park, C.-S., Kim, B.-J., Lee, C.-S., Lee, S.-J., . . . Choi, J.-W., 2017. Effects of resilience on quality of life in patients with bipolar disorder. Journal of Affective Disorders. 207, 434-441. doi:10.1016/j.jad.2016.08.075
- Leidy, N.K., Palmer, C., Murray, M., Robb, J., Revicki, D.A., 1998. Health-related quality of life assessment in euthymic and depressed patients with bipolar disorder. Psychometric performance of four self-report measures. J Affect Disord. 48(2-3), 207-14.
- Leopold, K., Reif, A., Haack, S., Bauer, M., Bury, D., Löffler, A., . . . Pfennig, A., 2016. Type 2 diabetes and pre-diabetic abnormalities in patients with bipolar disorders. Journal Of Affective Disorders. 189, 240-245. doi:10.1016/j.jad.2015.09.041
- Lipsey, M., Wilson, D., 2001. Practical meta-analysis. Thousand Oaks, CA: Sage.
- MacQueen, G. M., Young, L. T., Robb, J. C., Marriott, M., Cooke, R. G., & Joffe, R. T., 2000. Effect of number of episodes on wellbeing and functioning of patients with bipolar disorder. Acta Psychiatr Scand. 101(5), 374-381.
- Maina, G., Albert, U., Bellodi, L., Colombo, C., Faravelli, C., Monteleone, P., . . . Maj, M., 2007. Health-related quality of life in euthymic bipolar disorder patients: differences between bipolar I and II subtypes. J Clin Psychiatry. 68(2), 207-212.
- Martín-Subero, M., Berk, L., Dodd, S., Kamalesh, V., Maes, M., Kulkarni, J., . . . Berk, M., 2014. Quality of life in bipolar and schizoaffective disorder--a naturalistic approach. Comprehensive Psychiatry. 55(7), 1540-1545. doi:10.1016/j.comppsych.2014.05.009
- Michalak, E.E., Murray. G., 2010. Development of the QoL BD: a disorder specific scale to assess quality of life in bipolar disorder. Bipolar Disord. 12(7), 727-40. doi: 10.1111/j.1399-5618.2010.00865.x

- Michalak, E. E., Yatham, L. N., & Lam, R. W., 2005. Quality of life in bipolar disorder: a review of the literature. Health Qual Life Outcomes. 3, 72. doi:10.1186/1477-7525-3-72
- Michalak, E. E., Yatham, L. N., Wan, D. D. C., & Lam, R. W., 2005. Perceived Quality of Life in Patients With Bipolar Disorder. Does Group Psychoeducation Have an Impact? The Canadian Journal of Psychiatry / La Revue canadienne de psychiatrie. 50(2), 95-100.
- *Miskowiak, K. W., Petersen, J.Z., Ott, C.V., Knorr, U., Kessing, L.V., Gallagher, P., Robinson, L., 2016. Predictors of the discrepancy between objective and subjective cognition in bipolar disorder: a novel methodology. Acta Psychiatr Scand. 134, 511–521. doi:10.1111/acps.12649
- *Ng, T. H., & Johnson, S. L., 2013. Rejection sensitivity is associated with quality of life, psychosocial outcome, and the course of depression in euthymic patients with bipolar I disorder. Cognitive Therapy and Research. 37(6), 1169-1178. doi:10.1007/s10608-013-9552-1
- Pascual-Sánchez, A., Montes-Rodríguez, J.M., Jenaro-Río, C, Saiz-Ruiz, J., 2019.

 Validation of a brief scale for the assessment of distress associated to bipolar disorder. Eur J Psychiat. 33 (1), 32-37. doi:10.1016/j.ejpsy.2018.11.001
- *Pattanayak, R. D., Sagar, R., & Mehta, M., 2012. Neuropsychological performance in euthymic Indian patients with bipolar disorder type I: correlation between quality of life and global functioning. Psychiatry Clin Neurosci. 66(7), 553-563. doi:10.1111/j.1440-1819.2012.02400.x
- Pickard, A.S., Wang, Z., Walton, S.M., Lee, T.A., 2005. Are decisions using cost-utility analyses robust to choice of SF-36/SF-12 preference-based algorithm? Health Qual Life Outcomes. 3 (11), 11-2
- Quante, A., Zeugmann, S., Regen, F., Engelhardt, A., Anghelescu, I.G., 2010.

 Psychopharmacological treatment status in outpatients with bipolar disorder: a clinical survey in Germany. Psychiatry Investig. 7 (3), 155-62. doi: 10.4306/pi.2010.7.3.155
- Rebollo, P., 2008. Utilización del «grupo SF» de los cuestionarios de calidad de vida (SF-36, SF-12 y SF-6D) en el marco de ensayos clínicos y en la práctica clínica habitual. Med Clin (Barc). 130 (19), 740-1
- Robb, J. C., Cooke, R. G., Devins, G. M., Young, L. T., & Joffe, R. T., 1997. Quality of life and lifestyle disruption in euthymic bipolar disorder. J Psychiatr Res. 31(5), 509-517.

- Robb, J. C., Young, L. T., Cooke, R. G., & Joffe, R. T., 1998. Gender differences in patients with bipolar disorder influence outcome in the medical outcomes survey (SF-20) subscale scores. J Affect Disord. 49(3), 189-193.
- Sánchez-Morla, E. M., Barabash, A., Martínez-Vizcaíno, V., Tabarés-Seisdedos, R., Balanzá-Martínez, V., Cabranes-Díaz, J. A., . . . Gómez, J. L. S., 2009. Comparative study of neurocognitive function in euthymic bipolar patients and stabilized schizophrenic patients. Psychiatry Research. 169(3), 220-228. doi:10.1016/j.psychres.2008.06.032
- Sentissi, O., Navarro, J. C., De Oliveira, H., Gourion, D., Bourdel, M. C., Baylé, F. J., . . . Poirier, M. F., 2008. Bipolar disorders and quality of life: the impact of attention deficit/hyperactivity disorder and substance abuse in euthymic patients. Psychiatry Research. 161(1), 36-42. doi:10.1016/j.psychres.2007.06.016
- *Singh, J., Mattoo, S. K., Sharan, P., & Basu, D., 2005. Quality of life and its correlates in patients with dual diagnosis of bipolar affective disorder and substance dependence. Bipolar Disord. 7(2), 187-191. doi:10.1111/j.1399-5618.2004.00173.x
- Shamseer, L., Moher, D., Clarke, M., Ghersi, D., Liberati, A., Petticrew, M., Stewart, L.A.m 2015. Preferred reporting items for systematic review and meta-analysis protocols (PRISMA-P) 2015: elaboration and explanation. BMJ. 349, g7647.
- *Sierra, P., Livianos, L., & Rojo, L., 2005. Quality of life for patients with bipolar disorder: Relationship with clinical and demographic variables. Bipolar Disorders. 7(2), 159-165. doi:10.1111/j.1399-5618.2005.00186.x
- Simon, N. M., Otto, M. W., Wisniewski, S. R., Fossey, M., Sagduyu, K., Frank, E., . . . Pollack, M. H., 2004. Anxiety disorder comorbidity in bipolar disorder patients: data from the first 500 participants in the Systematic Treatment Enhancement Program for Bipolar Disorder (STEP-BD). Am J Psychiatry. 161(12), 2222-2229. doi:10.1176/appi.ajp.161.12.2222
- Strawbridge, R., Fish, J., Halari, R., Hodsoll, J., Reeder, C., Macritchie, K., . . . Young, A. H., 2016. The Cognitive Remediation in Bipolar (CRiB) pilot study: study protocol for a randomised controlled trial. Trials. 17, 371. doi:10.1186/s13063-016-1472-4
- Stroppa, A., Colugnati, F. A., Koenig, H. G., & Moreira-Almeida, A., 2018. Religiosity, depression, and quality of life in bipolar disorder: a two-year prospective study. Rev Bras Psiquiatr. 40(3), 238-243. doi:10.1590/1516-4446-2017-2365
- *Studart, P., Galvão-de Almeida, A., Bezerra-Filho, S., Caribé, A., Reis Afonso, N., Daltro, C., & Miranda-Scippa, A. Â., 2016. Is history of suicidal behavior related to social support and quality of life in outpatients with bipolar I disorder? Psychiatry Research. 246, 796-802. doi:10.1016/j.psychres.2016.10.045

- Thomas, S.P., Nisha, A., Varghese, P.J., 2016. Disability and Quality of Life of Subjects with Bipolar Affective Disorder in Remission. Indian J Psychol Med. 38(4), 336–340. doi: 10.4103/0253-7176.185941
- Vojta, C., Kinosian, B., Glick, H., Altshuler, L., & Bauer, M. S., 2001. Self-reported quality of life across mood states in bipolar disorder. Compr Psychiatry. 42(3), 190-195. doi:10.1053/comp.2001.23143
- Wallace, B.C., Dahabreh, I.J., Trikalinos, T.A., Lau, J., Trow, P., Schmid, C.H., 2012. Closing the gap between methodologists and end-users: R as a computational back-end. J Stat Softw. 49(5), 1-15.
- Ware, J.E., 2000 SF-36 health survey update. Spine. 25, 3130-9.
- Ware, J.J., Sherbourne, C.D., 1992. The MOS 36-item short-form health survey (SF-36). I. Conceptual framework and item selection. Med Care. 30, 473–483.
- Weisenbach, S. L., Marshall, D., Weldon, A. L., Ryan, K. A., Vederman, A. C., Kamali, M., . . . Langenecker, S. A., 2014. The double burden of age and disease on cognition and quality of life in bipolar disorder. International Journal Of Geriatric Psychiatry. 29(9), 952-961. doi:10.1002/gps.4084
- WHOQOL Group, 1998. Development of the World Health Organization WHOQOL—BREF quality of life assessment. Psychol. Med. 28, 551–558.
- World Health Organization, 1992. The ICD-10 Classification of Mental and Behavioural Disorders. Clinical Descriptions and Diagnostic Guidelines. Geneva: World Health Organization.
- *Xiang, Y.-T., Li, L.-J., Zhou, J.-J., Wang, C.-Y., Dixon, L. B., Dickerson, F., . . . Chiu, H. F. K., 2014. Quality of life of patients with euthymic bipolar disorder and its associations with demographic and clinical characteristics, psychopathology, and cognitive deficits. Perspectives In Psychiatric Care. 50(1), 44-50.
- *Xiao, L., Gao, Y., Zhang, L., Chen, P., & Sun, X., 2016. The relationship between cognitive function and quality of life in euthymic Chinese patients with bipolar disorder. Psychiatry Res. 246, 427-431. doi:10.1016/j.psychres.2016.10.026
- *Xiao, L., Gao, Y., Zhang, L., Chen, P., Sun, X., & Tang, S., 2016. Validity and reliability of the Brief version of Quality of Life in Bipolar Disorder" (Bref QoL.BD) among Chinese bipolar patients. J Affect Disord. 193, 66-72. doi:10.1016/j.jad.2015.12.074
- Zhang, H., Wisniewski, S. R., Bauer, M. S., Sachs, G. S., & Thase, M. E., 2006.

 Comparisons of perceived quality of life across clinical states in bipolar disorder: Data from the first 2000 Systematic Treatment Enhancement Program

for Bipolar Disorder (STEP-BD) participants. Comprehensive Psychiatry. 47(3), 161-168. doi:10.1016/j.comppsych.2005.08.001

Table 1. Descriptive characteristics of the cross-sectional studies with matched cases and controls included in the meta-analysis (n=17).

Study name	Publicati on date	Country	Sample age and gender*	Recruitment strategies for EBD patients	Recruitment strategies of controls	Design	Screening of controls	n	Instrume nts used to make BD diagnoses	QoL outcom es
Brissos et al1	2008	Portugal	Adults (17-63 years) Gender: BD=60; Controls=68	Patients were consecutively recruited from the Department of Psychiatry of Santarém's Hospital, and and the Association of Bipolar and Depressive	Controls were recruited from patients' acquaintance s and hospital personnel	Cross- section al case- control	Screened controls	EBD patient s (n=55) Control s (n=50)	DSM-IV	WHOQO L-BREF

				Patients						
Brissos et al2	2008	Portugal	Adults (18-63 years) Gender: BD=50; Controls=82.60	Patients were consecutively recruited from the Department of Psychiatry of Santarém's Hospital, and from private practice.	Controls were recruited from patient's spouses or hospital personnel.	Cross- section al case- control	Screened controls	EBD patient s (n=30) Control s (n=23)	DSM-IV	WHOQO L-BREF
Chand et al1	2004	India	Adults (20-50 years)	Patients were consecutively recruited from the	The healthy controls were taken from among the employees of the Panjab	Cross- section al case- control	Screened controls	EBD patient s (n=50) Control s	ICD-10	WHOQO L-BREF

								:		
				outpatient	University			(n=20)		
					located near					
				services of						
				the	PGIMER.					
				Department						
				of Psychiatry,						
				Postgraduate						
				Institute of						
				Medical						
				Education						
				and Research						
				(
				(PGIMER),						
				Chandigarh,						
				India.						
	2004		A L II. (20 50	D	-	•	6	500	100 40	0.150.0
Chand et	2004	India	Adults (20-50	Patients	The healthy	Cross-	Screened	EBD	ICD-10	Q-LES-Q
al2			years)	were	controls	section	controls	patient		
				consecutively	were taken	al case-		S		
				recruited	from among	control		(n=50)		
				from						
					the			Control		
				the	employees of			S		
				outpatient	the Panjab			(n=20)		
					University					
				services of	located near					
				the						

				Department	PGIMER.					
				of Psychiatry,						
				Postgraduate						
				Institute of						
				Medical						
				Education						
				and Research						
				(PGIMER),						
				Chandigarh,						
				India.						
Costa et	2018	Spain	Adults (Mean age:	Patients	Group of	Cross-	Unscreene	EBD	DSM-IV-	SF-36
al.			BD=46.3±12.4;	were		section	d controls	patient	TR (SCID-	
			Controls:	consecutively	healthy	al case-	(they did	S	I)	
			44.5±11.3)		volunteers.	control	not clarify	(n=180		
				recruited	No more		how they)		
			Gender: BD=65;	from	details		confirmed			
			Controls=54.7	Outpatient	reported.		that the	Control		
							controls	S		
				Mental			did not	(n=95)		
				Health			have a			
				Centres at			psychiatric			
				four			disorder)			
				participating						
				Spanish						

				hospitals.						
Dias et al.	2008	Portugal	Adults (17-63) Gender: BD=62.86; Controls=68	Patients were recruited from the Department of Psychiatry of Santarém's Hospital, Júlio de Matos' Psychiatric Hospital, and from the Association of Bipolar and Depressive Patients	Controls were recruited from patients' acquaintance s and hospital Personnel.	Cross- section al case- control	Screened controls	EBD patient s (n=70) Control s (n=50)	DSM-IV	WHOQO L-BREF
Goossen	2008	Deutschla nd &	Adults	Patients were	Controls were	Cross- section	Unscreene d controls	EBD patient	DSM-IV-	WHOQO

s et al.		Netherlan ds	(Mean age BD=50.06)	recruited from the outpatient clinic where they were being treated.	recruited from individuals visiting their general practitioner in	al case- control	(data were collected from the WHOQOL- Bref data of 630 adults from	s (n=108) Control s (n=630)	TR	L-BREF
					the Netherlands and general Dutch population who determined the		a general population in the Netherland s).			
					validity of the SCL-90. Dutch version in the general					
					population.					
Lee et al.	2017	Korea	Adults (Mean age: BD=44.2±38.12;	Patients were	Controls were	Cross- section	Screened	EBD patient	DSM-IV-	WHOQO

Controls=47.06±38 .38)	recruited from an ongoing	recruited from the	al case- control	controls	s (n=68)	TR	L-BREF
Gender: BD=38.12; Controls=38.38	long-term follow-up project investigating the psychological characteristic s of mood	Health Promotion Center at the Gyeongsang National University Medical Center, where they			Control s (n=68)		
	disorder patients	went for a regular					
	in the psychiatric outpatient clinic at Gyeongsang National University Hospital	health check- up.					
	(GNUH) in South Korea.						

Miskowi ak et al.	2016	Denmark	Adults (18-65 years) Gender: BD=40; Controls=43	Participants were recruited from the outpatient	Controls were recruited consecutively from	Cross- section al case- control	Screened controls	EBD patient s (n=109)	ICD-10	WHOQO L-BREF
				clinic	the blood			Control		
				Copenhagen	bank at Copenhagen			s (n=110		
				Clinic for	University)		
				Affective	Hospital,					
				Disorders, Psychiatric	Rigshospitale					
				1 Sy of materies	t.					
				Centre						
				Copenhagen						
Ng et al.	2013	USA	Adults (18-60 years)	Participants were	Control participants were	Cross- section al case-	Screened controls	EBD patient s	DSM-IV (SCID)	QoL.BD- SF
			Gender: BD=35.21; Controls=32.07	recruited from the San	recruited	control		(n=53)		
				Francisco Bay	_			Control		
				Area via	community			S (44)		
				online	flyers and web-based			(n=44)		
				advertiseme						

				nts, flyers forwarded to local mental health	advertising.					
				practitioners, and referrals from treatment centers in the						
				communit						
Pattanay ak et al.	2012	India	Adults (18-55 years) Gender: BD=36.7;	Patients were consecutively	Controls were recruited after proper	Cross- section al case- control	Screened controls	EBD patient s (n=30)	DSM-IV (SCID-CV)	WHOQO L-BREF
			Controls=40	recruited from	screening			Control		
				Outpatient	from			S		
				Clinic,	amongst the non-related			(n=20)		
				Department	attendants of					
				of Psychiatry,	patients,					
				All India Institute of	consenting					
					staff					

				Medical Sciences (AIIMS), New Delhi, India.	members, hospital employees and persons from the community.					
Sierra et al.	2005	Spain	Adults (Mean age: BD=45.14±40; Controls=40±33.25) Gender: BD=40; Controls=33.25	Patients were consecutively recruited from a hospital unit specifically for bipolar patients in the city of Valencia.	Control data came from the validation of the Spanish version of SF-36 which used a representative stratified random sample of 1250 subjects (623 males and 627females) aged 18–64 years drawn from a city's	Cross- section al case- control	Unscreene d controls (Data were collected from mean values in SF-36 Spanish validation. The subjects there were drawn from a city's voting registry).	EBD patient s (n=50) Control s (n=125 0)	DSM-IV	SF-36

					voting registry.					
Singh et al.	2005	India	Adults (20-60 years) Gender: BD=37.5; Controls=50	Patients were recruited from the Department of Psychiatry and the Drug De- addiction and Treatment Centre, Nehru Hospital, PGIMER, Chandigarh, India.	No details reported.	Cross- section al case- control	Unscreene d controls (they did not clarify how they confirmed that the controls did not have a psychiatric disorder)	EBD patient s (n=40) Control s (n=40)	ICD-10	WHOQO L-BREF
Studart et al.	2016	Brazil	Adults (Mean age: BD=47.5±75.5;	Participants were	The healthy control group	Cross- section al case-	Screened controls.	EBD patient s	DSM-IV (SCID-I)	WHOQO L-BREF

	Controls=40±71) Gender: BD=75.5; Controls=71	recruited from an outpatient clinic, which also has a research center, the Mood and Anxiety Program, located at a teaching hospital at Federal University of Bahia-Brazil.	comprised volunteers who were from the same community and were being treated for other medical conditions at the outpatient center.	control		(n=119) Control s (n=63)		
Xiang et 2014 China al.	Adults (16-50 years)	Patients were consecutively recruited from the Outpatient Department	controls were recruited from the community by advertiseme	Cross- section al case- control	Screened controls.	EBD patient s (n=47) Control s (n=47)	DSM-IV	WHOQO L-BREF

				of a university- affiliated psychiatric hospital in Beijing, China.	nts.					
Xiao et al1	2016	China	Adults (16-60 years) Gender: BD=52; Controls=55.7	Patients were consecutively recruited from the psychiatric service of the Second Xiangya Hospital, Changsha	Controls were recruited from staff members (nurses, care workers, cleaner) of the Second Xiangya Hospital and nearby residents.	Cross- section al case- control	Screened controls.	EBD patient s (n=100) Control s (n=115)	DSM-5	QoL.BD- SF
Xiao et al2	2016	China	Adults (Mean age: BD=51.5±26.4;	Patients were	Controls were recruited	Cross- section al case-	Unscreene d controls (healthy	EBD patient s	DSM-5	QoL.BD- SF

Controls=52.3±28)	consecutively	from the	control	controls	(n=101
	recruited	general		were)
Gender: BD=26.4;	from the	population		recruited	
Controls=28	psychiatric	within the		from the	Control
	service of the	catchment		general	S
	Second	area of the		population	(n=130
		Second		and they)
	Xiangya	Xiangya		had no	
	Hospital,	hospital		first-	
	Changsha			degree	
				relatives	
				with BD or	
				other	
				psychiatric	
				disorders	
				and were	
				without	
				physical	
				problems.	
				However,	
				they did	
				not clarify	
				how they	
				did it, if it	
				was by	
				self-report	
				or in other	
				systematic	

ways)
ways).

^{*}gender is expressed as the percentage of women in EBD patients and control groups

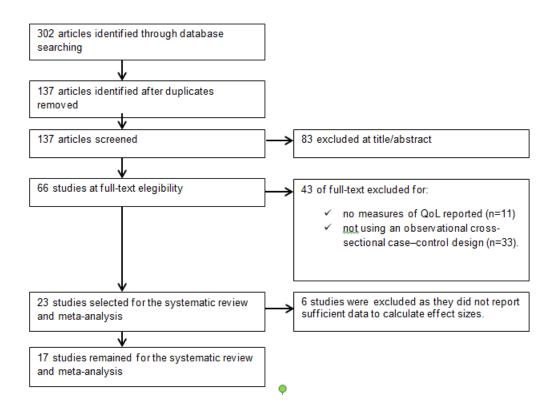


Figure 1. PRISMA flow chart of the study selection.

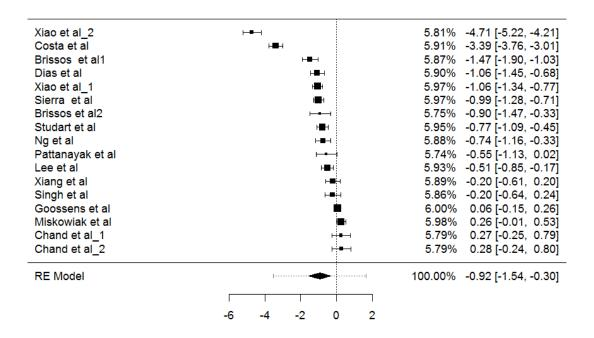


Figure 2. Forest plot of the comparison between EBD patients and healthy controls on QoL outcomes (studies sorted by observed effect sizes).

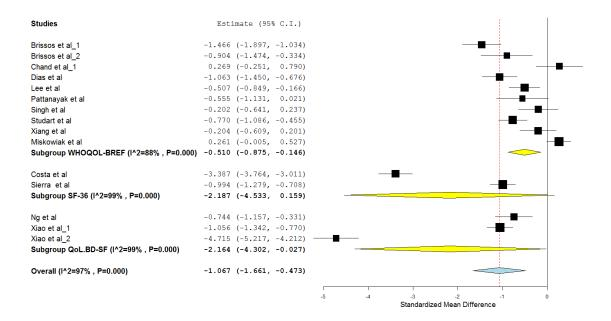


Figure 3. Forest plot of the comparison, by instrument to measure QoL subgroups, between EBD patients and healthy controls on QoL outcomes.

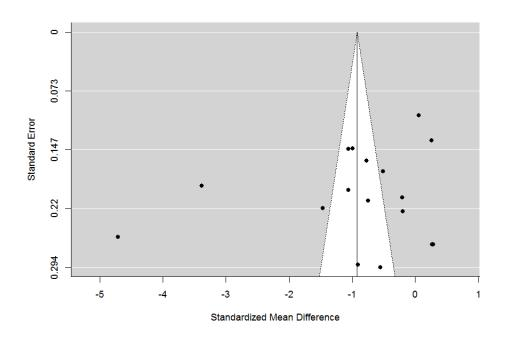


Figure 4. Funnel plot of publication bias for the comparison between EBD patients and healthy controls on QoL outcomes

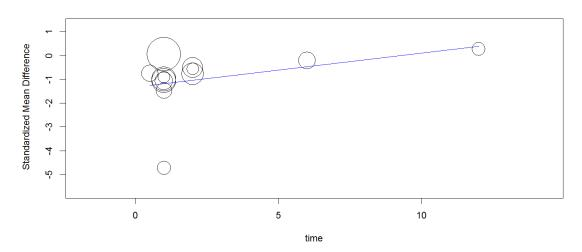


Figure 5. Meta-regression of QoL outcome based on time (in months) since euthymia