



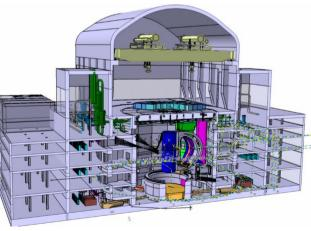
Radiological Protection Design Considerations for DEMO

D. Leichtle^a, D. Chauvin^b, T. Pinna^c ^a Karlsruhe Institute of Technology (KIT), Karlsruhe, Germany ^bEUROfusion – Programme Management Unit, Garching, Germany ^cENEA, FSN Deparatment, Frascati, Italy



This work has been carried out within the framework of the EUROfusion Consortium, funded by the European Union via the Euratom Research and Training Programme (Grant Agreement No 101052200 — EUROfusion). Views and opinions expressed are however those of the author(s) only and do not necessarily reflect those of the European Union or the European Commission. Neither the European Union nor the European Commission can be held responsible for them.





www.kit.edu



Content

- Motivation
- Principles of Radiological Protection
- Approach to Radiological Protection in the Design Phase
- Radiological Protection Design Guideline
- Conclusions

Motivation



- ITER will be the first operating fusion facility under nuclear regulation.
 - Lessons learnt from safety implementation and licensing.
- Radiological protection objectives are key challenges considering plant performance, safety and regulatory constraints.
 - High neutron/gamma radiation fields from various distributed sources, high inventories of Tritium and radioactive substances.
 - Underestimation of radiological protection issues based on preliminary and incomplete design data.
 - Design for shielding provisions complicated by evolving plant/system design.
- Radiological protection objectives and radiation induced issues are potential (safety) design drivers
 - Requires evolving nuclear design process with ALARA integration at early design phase.



Principles of Radiological Protection

Principles of Radiological Protection



Source-related and in all exposure situations

Justification

Any decision which alters the radiation exposure situation should do more good than harm.

Optimization

The likelihood of incurring exposures, the number of people exposed, and the magnitude of their individual doses should all be kept as low as reasonably achievable, taking into account economic and societal factors.

Individual-related and in planned exposure situations

Limitation

The total dose to any individual from regulated sources in planned exposure situations (other than medical exposure of patients) should not exceed the appropriate limits.

Towards a Comprehensive RP Programme



- Comprehensive administrative and technical measures to design, operate, maintain and dismantle the facility from a radiological protection perspective.
- Basis to identify, minimize and limit radiation hazards and exposure to ionizing radiation.
- Covers the full project life-cycle from design to decommissioning.
- > Develop and implement at (early) design phase.
- Provide sound basis to implement principles of radiological protection into organisational and technical processes.



Hazards of Exposure to Ionizing Radiation

- External radiation exposure from various sources
 - Fusion plasma
 - Activated structures
 - Activated liquids (water, PbLi)
 - Activated dust
 - Activated corrosion products
 - Radiological waste
 - Radiation sources from monitoring, diagnostics, H&CD
 - Radon
- Internal radiation exposure from air-borne sources
 - Tritium
 - Activated dust
 - Activated corrosion products



Approach to Radiological Protection in the Design Phase

8 12 Sep 2023 D. Leichtle, Radiological Protection Design Considerations for DEMO

Relevant DEMO Objectives



- Stakeholder requirements define DEMO plant performance objectives, such as
 - Demonstration of electricity production: typically 300 MWe.
 - Extrapolability of availability (DEMO 30%) to commercial FPP: e.g. 60-90%.
 - Estimation of future full life-cylce economic potential of FPP.
- Similarly, favourable safety and environmental protection is to be demonstrated, such as
 - Safety functions are maintained in all situations.
 - Exposure to hazards are controlled, kept below limits and as low as reasonably achievable.

Radiological protection is implemented through the safety function "Limitiation of exposure to ionizing radiation"

Radiological Protection at Design Stage



Normal operation inherently covers preventive maintenance and inspection (M&I) activities to operate and maintain the facility in safe conditions.

Design for Maintenance (as plant driver)

- Few key elements specifically relevant for Radiological Protection
 - Risk and hazard identification
 - Inventory of radiation sources incl. activation sources
 - Radiation and contamination mapping.
 - Maintenance strategy
 - Maintenance inventories
 - Maintenance types (preventive, incl. inspections, corrective and logistics)

Radiological protection design guideline and ALARA design process

Design Implementation of RP Objectives



Radiological protection is a challenge ...

- Impact on plant performance, integration, maintenance, safety, licensing ...
- Complexity of exposure scenarios (sources, configurations, work places ...)
- Requirements affect DEMO plant across PBS
- Plant and functional breakdown structure for identification of transversal functions with dedicated requirements, contraints and interfaces.

Maintenance	Plant availability			
Materials	Material choices (outside civil works)	Fu Trai		
Nuclear Integration	Radiation protection issues			
Vacuum	Vacuum needs (outside fuel cycle)	EMO sversal ctions		
Tritium	Tritium related issues (outside fuel cycle and breeding blanket)			
Radiological protection design is a highly transversal activity				

RP: Maintenance Strategy



Starting point: Maintenance inventory

- Maintenance items: based on DEMO PBS and SSC list
- Maintenance environment: room book data, plant layout (GBS)
- Definition of Maintenance Strategy
 - Preventive Maintenance: any planned and predefined activity aiming to maintain the function of a SSC at the high level of required performance, quality and safety.
 - Corrective Maintenance: any unplanned (and undefined) activity due to failure, aiming to restore the function of the failed SSC at the high level of required performance, quality and safety.

RP: Nuclear Integration



- Starting point: Protection requirements, inventories, shielding architecture
 - Investment and occupational exposure protection
 - Inventories of radiation source terms (including activation sources), SSC with shielding performances
 - Definition of generic shielding architecture (tokamak, nuclear building)

Nuclear design support

- Nuclear analyses (including V&V) in support of plant architecture and system design
- Integration of radiological protection design activities in design processes

Radiological protection design guideline and ALARA design process

- Requirement 5: Radiation protection in design
 - Establishment of acceptable limits consistent with regulatory requirements
- Requirement 9: Proven engineering practices
 - Design of safety important components according to national/international codes and standards.

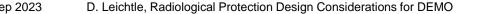
14 12 Sep 2023 D. Leichtle, Radiological Protection Design Considerations for DEMO

Radiological Protection&Shielding Requirements

Generic Safety Requirements

- Requirement 81: Design for radiation protection
 - Identification and control of radiation source
 - Selection of materials to minimize activation ALARP
 - Access control and further prevention/mitigation of exposure
 - Radiological zoning





IAEA Safety Standards for protecting people and the environment

Safety of Nuclear Power Plants: Design

Specific Safety Requirements No. SSR-2/1 (Rev. 1)



DEMO Radiological Protection Req.



Dose limits

Radiological zoning

Maximum annual individual effective dose	As low as reasonably possible and under all circumstances < 10 mSv per year	
Average annual individual effective dose to exposed workers	\leq 2.5 mSv per year	
Individual effective dose due to incident situation	< 10 mSv	

Zone type		Zone identification	Maximum total effective dose (external plus internal)	Maximum external dose to hands, forearms, ankles and feet
Unregulated		White	80 μSv/month	
Supervised		Blue	7.5 μSv/hr	200 µSv/hr
Controlled	Limited	Green	25 μSv/hr	650 μSv/hr
	Specially regulated	Yellow	2 mSv/hr	50 mSv/hr
	Forbidden without specific authorization	Orange	100 mSv/hr	2.5 Sv/hr
		Red	above 100 mSv/hr	above 2.5 Sv//hr



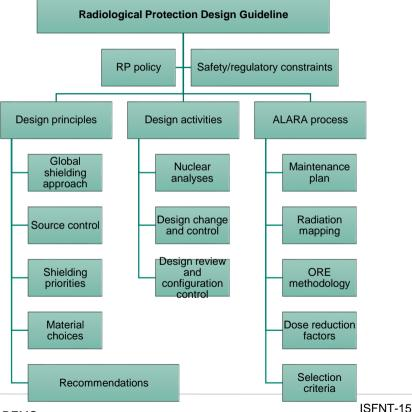
Radiological Protection Design Guideline



Preliminary Items of a DEMO RPD Guideline

Purpose of the guideline

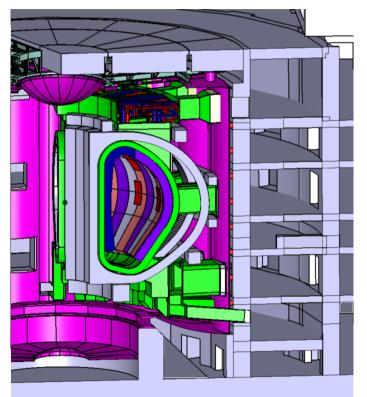
- Introducing a Radiological Protection policy to raise awareness, stipulate commitment to responsibilities and to support the general safety culture.
- Defining relevant high level design principles/recommendations and activities.
- Prepare for a formalized ALARA design process.





General Aspects for Integrated Shielding Design

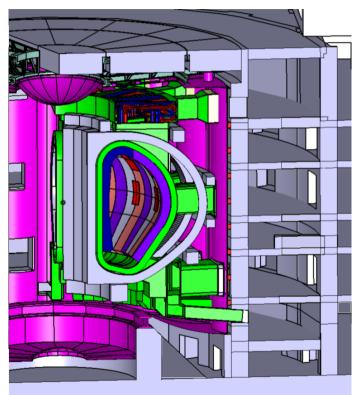
- Identification of all relevant radiation source terms: particle, energy, source strength, location, distribution ...
- Protection priorities and hierarchy
- Shielding from the source(s)
 - Improve weak shield capabilities of the primary shields
 - Apply primary shields to (potentially) all radiation source terms

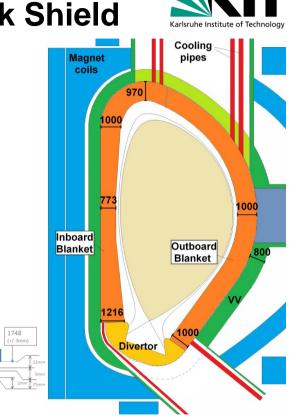




General Aspects for Integrated Shielding Design

- Streaming and leakage mitigation, moderation, absorption, material tailoring and optimization.
 - Shielding of port systems to reduce radiation levels inside the maintenance area.
 - And concurrently: reduce the radiation cross talk and backscattering by enhanced absorption.
 - Use of reduced activation materials.
- Permanent and temporary shields (during interventions)





Shield Design Issues at DEMO Tokamak Shield

1580 1576

- Ports (and port plugs) contribute to the overall shielding objectives of the primary shield assembly.
- Assembly gaps between Blanket Segments.
- Number/size of ports and port openings
- Manufacturing, assembly and maintenance tolerances
- Shielding imperfections due to gaps, penetrations, backfilling, etc. 1620



Some Generic Design Recommendations



Design for Maintainability with Radiological Protection background

- ... start in conceptual design.
- Image: provide respective design margins.
- In the second second
- consider "safety design" broader, include Radiological Protection.
- simplify, optimize and standardize design solutions to improve reliability (decrease maintenance needs).
- Include stakeholders (systems, transverse functions, ...) in the design process.

ALARA Design Implementation



- Practical ALARA implementation by
 - Continuous, predictive and iterative process;
 - Decision-aiding techniques to find the optimized protection solution;
 - Suitable objective means to demonstrate and justify the correct implementation.
- Pre-requisites and inputs
 - RAMI assessment and Maintenance&Inspection needs (as available)
 - Maintenance plans/activities with hands-on work efforts
 - Facility zoning and radiation mapping (room book data)
 - Possible dose reduction factors

ALARA Design Implementation



ALARA process involves

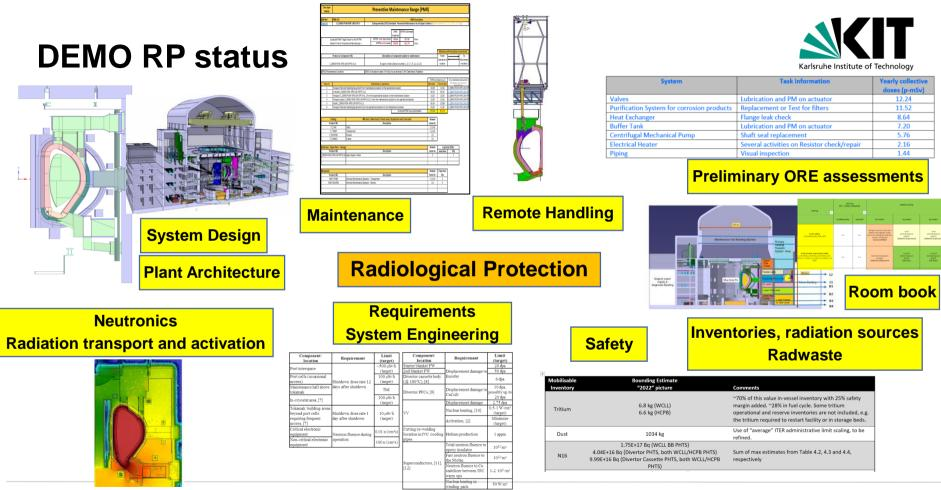
Evaluation of the exposure situation and selection of appropriate dose constraints

Identification of protection options (or dose reduction factors)

Analysis of options and selection of best option under prevailing circumstances

Implementation of selected option

Feedback from design and operations (RoX)



ISFNT-15 September 2023, Las Palmas de Gran Canaria



Conclusions

Conclusions



- Radiological Protection (RP) is a major design driver for fusion facilities due to its global and transversal function and challenging design constraints.
 - Its successful integration supports public acceptance of nuclear fusion technology.
- Implementation of technical and administrative measures at early design phase is instrumental for a qualified life-cycle RP Programme.
- EU DEMO project addresses RP design via dedicated Transversal Functions. Nuclear design issues are adressed in a system engineering approach.
- Main elements are identified and progressively developed. Preliminary RP design guideline and ALARA process are in preparation.



Thank you for your attention!



"This work has been carried out within the framework of the EUROfusion Consortium, funded by the European Union via the Euratom Research and Training Programme (Grant Agreement No 101052200 — EUROfusion). Views and opinions expressed are however those of the author(s) only and do not necessarily reflect those of the European Union or the European Commission. Neither the European Union nor the European Commission can be held responsible for them."

Acknowledgement

Suggestions/Ideas: C. Bachmann, U. Fischer, G. Federici, J. Elbez Uzan, P. Cortes Pictures/Data: Courtesy of C. Gliss, C. Bachmann and EUROfusion project

ISFNT-15 September 2023, Las Palmas de Gran Canaria