

Research Article

A comparative study of soil fertility and biota population under organic, semi-organic, and conventional farming system of rice fields in Giriwoyo District, Wonogiri Regency, Indonesia

Mujiyo* Department of Soil Science, Faculty of Agriculture, University of Sebelas Maret, Surakarta, Indonesia Sefina Fauzia Oryza Department of Soil Science, Faculty of Agriculture, University of Sebelas Maret, Surakarta, Indonesia Suntoro	Article Info https://doi.org/10.31018/ jans.v15i4.5201 Received: October 7, 2023 Revised: December 14, 2023 Accepted: December 18, 2023
Department of Soil Science, Faculty of Agriculture, University of Sebelas Maret, Surakarta, Indonesia Ganjar Herdiansyah Department of Soil Science, Faculty of Agriculture, University of Sebelas Maret, Surakarta, Indonesia	
*Corresponding author. Email: mujiyo@staff.uns.ac.id	

How to Cite

Mujiyo *et al.* (2023). A comparative study of soil fertility and biota population under organic, semi-organic, and conventional farming system of rice fields in Giriwoyo District, Wonogiri Regency, Indonesia. *Journal of Applied and Natural Science*, 15(4), 1768 - 1780. https://doi.org/10.31018/jans.v15i4.5201

Abstract

Continuous use of chemical fertilizers and farming practices in rice fields would reduce nutrient availability and biota population in the soil. Because soil biological linkages are sensitive to changes in soil function, changes in fauna and microbial populations can affect soil fertility. This study aimed to identify the condition of soil fertility and soil biota under various farming systems, namely organic, semi-organic, and conventional, and find the indicators that determine soil fertility index (SFI) in the research area. This research is a survey with the sampling method was purposive on the Land Mapping Unit (LMU) overlaid with thematic maps (land use, soil type, slope, and rainfall). The method analysis of SFI using Principal Component Analysis (PCA) and scoring methods were used for the effect of farming systems using One-way, continued by DMRT, and determinant factor using Pearson's. Correlation. The results illustrated that soil fertility was a moderate category. The highest SFI was in organic rice fields (0.69), then in semi-organic (0.62), and the lowest fertility was in conventional (0.59). Organic farming also showed the best soil biota conditions (0.27 individuals/liter of earthworms and 0.755 μ /g of microbial C biomass) compared to semi-organic (0.15 individuals/liter, 0.508 μ /g microbial C biomass) and conventional farming (0.11 individuals/liter, microbial biomass C 0.325 μ /g). Soil fertility and soil biota are positively correlated, meaning that the higher the soil fertility, the higher the density of soil biota. The soil indicators most determining fertility are total N, P-available, K-available, CEC, and organic C.

Keywords: Determining factors, Earthworm, Microbial C biomass, Plant nutrient, Soil ecosystem

INTRODUCTION

Rice as a staple food in Southeast Asian countries, especially in Indonesia, China, India, Vietnam, Thailand, and Japan, has increased the demand for its production. To obtain maximum production, rice is planted repeatedly after harvest as part of intensive farming operations. Continuously cultivating paddy fields without time and pause, followed by proper management according to land conditions, will decrease soil fertility, beginning with a deficit of nutrients. Soil fertility parameters are key elements of soil chemistry that determine the availability of nutrients for plants and soil microorganisms (AbdelRahman *et al.*, 2022). Soil fertility is essential to plant growth, productivity, quality, and yield. Soil chemical fertility determines crop sustainability and indices nutrient availability to crops (Bhatt *et al.*, 2019). Soil fertility directly influences the essential nutrient content of the soil (Kuppusamy *et al.*, 2017). The research results of Shindo *et al.* (2020) show that rice

This work is licensed under Attribution-Non Commercial 4.0 International (CC BY-NC 4.0). © : Author (s). Publishing rights @ ANSF.

plants that grow in a nutrient-deficient state have slow growth, fewer tillers, low chlorophyll content and lower rice yields (Shindo *et al.*, 2020). Nitrogen deficiency leads to disruption of chlorophyll biosynthesis, which causes inhibition of plant growth and leaf chlorosis. Potassium and phosphorus deficiencies also cause reduced plant growth as well as brown tips on leaves (Sanchez *et al.*, 2020). Another research by Santos *et al.* (2019) showed that nutrient deficiency significantly decreased the number of tillers and grain fertility, reducing grain yield (dos Santos *et al.*, 2020).

Various rice farming systems applied by farmers and policies provided by stakeholders can determine the sustainability of agricultural land use through soil fertility and soil biota density in paddy fields. Pahalvi et al. (2021) stated that chemical fertilizers are often used in modern agriculture, which aims to increase production. However, in the end, chemical fertilizers negatively impact ecological balance and reduce productivity and soil sustainability. Applying chemical fertilizers causes environmental problems such as soil acidification, decreased biodiversity and soil biota populations, and damage to soil biological, physical and chemical characteristics (Iqbal et al., 2023). Organic farming systems show greater earthworm density than conventional rice fields (Solomou et al., 2013). The application of organic systems can increase the activity and diversity of soil microbes, which increases soil fertility compared to conventional systems (Bonanomi et al., 2017).

Research results by Chauhan (2014) conclude that Earthworms help farmers improve soil fertility through activities that mix the top layer with the bottom layer of soil so that nutrients from the bottom layer are carried to the root penetration area to be absorbed by plants. According to Subin et al. (2015), the presence of earthworms supports the availability of macronutrients such as phosphorus and potassium. The total P and exchangeable K content in the soil will be higher if there is a high population of earthworms compared to no earthworms. The results of research on agricultural land with a high earthworm population density showed that the nutrient content was also higher, namely, a total P content of 74.81mg/kg and K availability content of 385.74 mg/kg, while soil with a lower earthworm population density had a total P value of 67.36mg/kg. kg and K are interchangeable 322.03 mg/kg. This certainly increases plant productivity. Soil fertility increases as soil biota density increases. Soils with high organic matter is closely related to a high proportion of microbial communities in the soil and generally show good soil fertility Likus-Cieślik et al., 2023). Changes in fauna and microbial populations can change soil fertility because soil biological bonds are sensitive to changes in the soil functioning environment (Han et al., 2020). Variability in soil fertility can determine the influence that soil biota has on nutrient availability for plants (Gundale

et al., 2014). The population density of soil biota is critical because it can affect soil fertility.

Tóth et al. (2018) showed the importance of soil biota fauna in the maintenance of soil fertility. They did not discuss how much soil biota conditions influence soil fertility (Tóth et al., 2018). Another research (Dai et al., 2017) also stated that the effect of organic matter application on soil biota is very important to understanding how soil fertility and ecosystems change. The existence of soil macrofauna is relatively closely related to organic matter in the soil, which is used as a source of energy to provide nutrients (Kooch et al., 2020). The present research hypothesises that soils with organic farming will have high organic matter content (in organic rice fields), ecosystem biota conditions, and high soil fertility (compared to semi-organic and conventional rice fields). So the objectives of the present study were to determine soil fertility and biota population as the relationship between the two, identify soil indicators that determine soil fertility (determining factors) and serve as a basis for determining management recommendations that are following the condition of rice fields to maintain the sustainability in the future.

MATERIALS AND METHODS

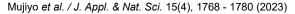
Study area

The research was conducted in Giriwoyo District, Wonogiri Regency, Central Java (Fig., 1) which is geographically located in 7°51'8.71"-7°58'55.90" LS and 110°53'56.59"-111°2'58.78" BT at an altitude of 173-410 meters above sea level (m asl) and has a total area of 10,060 ha with land use distribution including rice fields covering an area of 1,446 ha, dry land covering an area of 7,703 ha and others covering an area of 890 ha. Giriwoyo has Inceptisol soil type and slopes of 0 to 8% and 8 to 15%, with an average rainfall of 1,706 mm/year and 2,276 mm/year. The analysis included chemical and biological analysis of soil conducted at the Laboratory of Chemistry and Soil Fertility, Faculty of Agriculture, Sebelas Maret University of Surakarta.

The farming system of rice fields in the area is organic, semi-organic, and conventional. Fertilization in organic rice fields was done by applying organic manure (5 tons/ha) and liquid organic fertilizer (2.5 ml). Semi-organic rice fields use manure (1 to 2 tons/ha) applied in the initial soil process, petrogenic fertilizer (organic fertilizer) (160 kg/ha), phonska fertilizer (80 kg/ha), urea fertilizer (100 kg/ha). Conventional rice fields use urea fertilizer (150 kg/ha), phonska fertilizer (100 gr/ha), and ZA fertilizer (50 kg/ha).

Soil sampling and analysis

The research was conducted using an exploratory, descriptive method through the field survey approach and laboratory analysis results. Soil sampling was



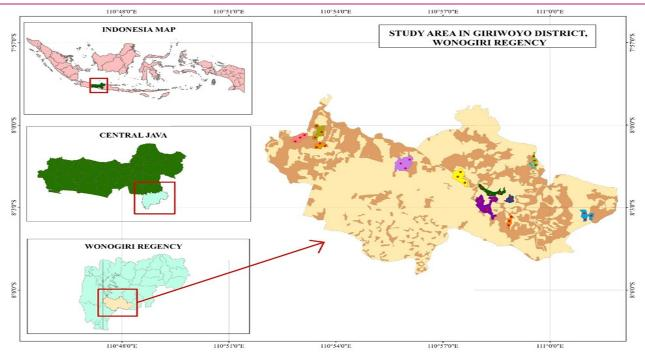


Fig. 1. Map of study area in Giriwoyo District, Wonogiri Regency

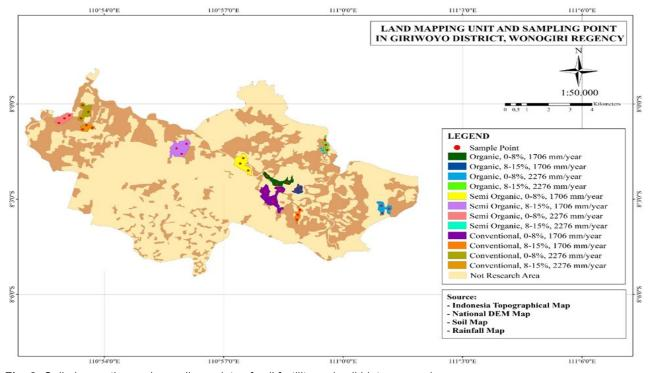


Fig. 2. Soil observation and sampling points of soil fertility and soil biota research. Remark: Different color codes in the legend indicate the characteristics of each LMU

done using the purposive sampling method. Determination of soil sampling points was based on Land Mapping Unit (LMU) through overlaying land use maps, soil type maps, slope maps and rainfall maps which then obtained 12 LMU. The number of sampling points in each land unit was 3 replication points, so there were 16 (Fig., 2). Soil samples were taken at tillage depth (0 to 20 cm). Sampling was carried out using the soil sample method with the help of a soil drill. Soil samples were then analyzed in the laboratory according to the method of each observation parameter. The parameters analyzed in soil samples were soil pH by Electrometric method, total N by Kjeldahl method, Available P by Olsen method, Available K by 1 N ammonium acetate extraction method, Cation Exchange Capacity (CEC) by 1 N ammonium acetate extraction method following (ICALRRD, 2009), Base Saturation (1 N ammonium acetate extraction method, C-organic by Walkey and Black method and C-microbial biomass by fumigation and extraction method (ICALRRD, 2007).

Data analysis

Soil Fertility Index (SFI) assesses soil fertility using chemical indicators, especially in agricultural land such as rice fields (Yang et al., 2017). The first step in calculating the soil fertility index is determining the soil fertility indicator or Minimum Soil Fertility Index (MSFI) through. Determination of the soil fertility index was carried out with Pearson Correlation Analysis the continued with Principal Component Analysis (PCA). PCA analysis was conducted to reduce data to obtain the main data that can explain most of the data variations so that data interpretation could be done quickly. PCA analysis produced Principal Component (PC) (Table 2), which was used as MSFI (Table 3). PC used as MSFI are PC with eigenvalue \geq 1 or at least 60% of the cumulative value (Zhang et al., 2018). PCA analysis produces Principal Component (PC), which was then used as Minimum Soil Fertility Index (MSFI), which was the smallest data set to represent all soil fertility indicator values used. The MSFI obtained is then scored based on the scoring of soil fertility classes (Table 1) from ICALRRD, (2009). The scoring results were then included in calculating the soil fertility index (Mukashema, 2007)

Soil fertility index = $\left(\frac{SCi}{N}\right) \times 10$	1 nc	Eq. 1
from:		
Where:		

SCi	: <u>Cj x pc;</u>
Cj	: wi x si;
рс	:

Description:

SCi : indicator score

- N : number of MSFI indicators
- cj : sum of score weights
- pc: rating value
- nc: number of marks used
- wi: weight index
- si: scoring index

SCi represented the scoring indicator, which is obtained through calculations cj x pc, cj is the class number, which varies from 1 to j depending on the number of classes for the MSFI interpretation, cj is obtained through calculations wi x si, where wi is weight index obtained from the purposive x cumulative equation, while si is the scoring index obtained from the MSFI parameter scoring results (Table 3) based on scoring from ICALRRD (2009) (Table 4); N is the number of MSFI indicators used (Table 3); pc represents the class probability, nc is the number of values used in determining the soil fertility class (Table 1).

The earthworm population density was calculated based on the equation (ICALRRD, 2007).

Table 1. Soil fertility score		
Soil Fertility Value	Category	
0.90-1.00	Very High	
0.75-0.90	High	
0.50-0.75	Moderate	
0.25-0.50	Low	
0.00-0.25	Very Low	

Source: (Bagherzadeh et al., 2018)

Table 2. PCA result	s
---------------------	---

Eigenvalue	4,4651	1,0942	1,0119
Proportion	0.558	0.137	0.126
Cumulative	0.558	0.695	0.821
Variable	PC1	PC2	PC3
Redox	-0.022	0.015	0.967
pН	0.142	-0.880	0.053
Total N	0.362	0.459	0.026
Available P	0.447	-0.081	-0.018
Available K	0.460	-0.057	-0.054
CEC	0.433	0.014	-0.016
Base saturation	0.214	0.065	0.241
C-organic	0.452	0.004	-0.016

Table 3. Minimum soil fertility index

	-	,		
No.	MSFI	Proportion	Cumulative	Wi
1.	Available P	0.558	0.821	0.136
2.	Available K	0.558	0.821	0.136
3.	CEC	0.558	0.821	0.136
4.	C-organic	0.558	0.821	0.136
5.	Base saturation	0.558	0.821	0.136
6.	Total N	0.137	0.821	0.167
7.	Redox	0.126	0.821	0.153

Earthworm population density = number of worms / number or volume of soil sample Eq. 2 Determination of earthworm population density was carried out by dividing the number of earthworm populations found in the area or volume of soil samples taken. Earthworms were collected using a 20 cm high PVC sample ring (ICALRRD, 2007) by immersing it in the ground. The sampling was carried out 3 times in each LMU. The earthworm population is calculated based on the number of worms obtained in each PVC ring. The volume of the soil sample used is the volume of the tube because the shape of the PVC ring is a tube.

Statistical analysis

Statistical analysis of the data was carried out with a one-way Analysis of Variance (ANOVA) test to determine the effect of rice field farming systems on soil fertility and soil biota. Followed by Duncan Multiple Range Test (DMRT) to determine differences in the effect of rice field farming systems on soil fertility index and soil biota. The determining factor is defined as the most dominant factor in influencing soil fertility and is used as a reference for appropriate land management recommendations to improve soil fertility. Determinants were determined through Pearson's correlation tests between parameters and soil fertility.

RESULTS AND DISCUSSION

Soil fertility characteristics and status

The PCA analysis (Table 2) showed that PC 1, PC 2 and PC 3 have an eigenvalue \geq 1 and a cumulative percentage of 82.1% of the overall data to determine soil fertility. The indicators with the greatest and highest correlation values were taken from each selected PC. The 7 indicators as MSFI represented: available P, available K, CEC, base saturation (BS), C organic, total N and redox. MSFI data that were selected and then scored based on the assessment criteria (Table 1) (ICALRRD, 2009) are mentioned in Table 3.

Rice fields in the study area are classified as moderate soil fertility (Table 4). The highest soil fertility value was found in rice fields with an organic farming system with a value range of 0.65 to 0.71 with an average of 0.69. Semi-organic rice fields have a value range of 0.59 to 0.63 with an average of 0.63, while conventional rice fields have a value range of 0.57 to 0.63 with an average value of 0.59 (Fig. 3).

Effect of farming systems on soil fertility index

The application of different types of fertilizers in each farming system would affect the level of soil fertility. The organic rice fields were fertilized by applying 5 tons/ha of manure and 2.5 ml of liquid organic fertilizer. Semi organic rice fields used manure as much as 1 to 2 tons/ha applied in the initial soil process, petroganic ferlitizer as much as 160 kg/ha, phonska fertilizer as much as 80 kg/ha and urea fertilizer as much as 100 kg/ha. Conventional rice fields use urea fertilizer at 150 kg/ha, phonska fertilizer at 50 kg/ha.

The results of ANOVA analysis showed that the rice field farming system significantly affected the soil fertility index in Giriwoyo District, Wonogiri Regency (F-

Table 4. Soil fertility scoring

Indicator of	Wi x Si											
MSFI	1	2	3	4	5	6	7	8	9	10	11	12
P Available	0.14	0.14	0.14	0.14	0.14	0.14	0.14	0.14	0.27	0.27	0.27	0.27
K Available	0.27	0.27	0.27	0.27	0.27	0.27	0.27	0.27	0.36	0.27	0.31	0.27
CEC	0.31	0.31	0.31	0.27	0.49	0.41	0.41	0.41	0.41	0.41	0.41	0.41
Base Saturation	0.27	0.40	0.31	0.27	0.27	0.27	0.31	0.36	0.27	0.27	0.27	0.27
C-organic	0.27	0.27	0.27	0.27	0.27	0.27	0.27	0.27	0.27	0.27	0.27	0.27
Total N	0.34	0.34	0.34	0.34	0.34	0.34	0.4	0.34	0.44	0.44	0.50	0.34
Redox	0.41	0.46	0.41	0.41	0.41	0.35	0.46	0.41	0.41	0.35	0.46	0.46
∑Wi x Si	2.01	2.19	2.06	1.96	2.17	2.05	2.19	2.19	2.44	2.39	2.50	2.29
SFI	0.57	0.63	0.59	0.56	0.62	0.58	0.63	0.62	0.69	0.68	0.71	0.65
Average SFI	0.59 ((Avera	Convent age)	ional)		0.62 (Semi-organic) (Average)				0.69 (0	Organic) (Average)	

Remark: MSFI = Minimum Soil Fertility Index; CEC = Cation Exchange Capacity; SFI = Soil Fertility Index

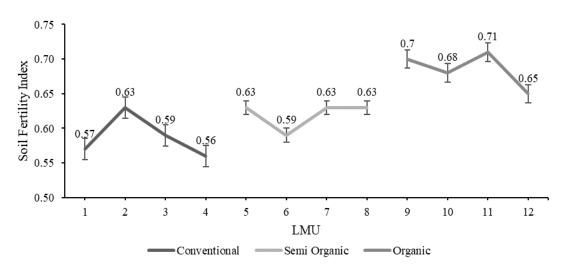


Fig. 3. Distribution of soil fertility index in each land mapping unit

count= 30.595; sig= 0.000). The value of soil fertility index in the organic rice field (0.69) was significantly ($\alpha \leq 0.01$) higher compared to semi organic (0.62) and conventional (0.59). Fertilizers play a significant role in crop production and productivity, but the continuous use of unbalanced chemical fertilizers can decrease soil fertility. Excessively applied chemical fertilizers can decrease organic matter and soil fertility (Lu et al., 2020). The continuous use of chemical fertilizers causes nutrient imbalance in the soil (Ibukunoluwa Moyin-Jesu, 2015). Sharma et al. (2014) showed that applying organic fertilizers can supply many plant nutrients, improve soil fertility and contribute to substantial crop yields. Organic fertilizers can improve soil physical and chemical properties, such as structure, water retention, nutrients, and cation exchange capacity, improve soil biological properties positively, and increase crop yield and guality while lowering the risk of environmental damage (Wan et al., 2021).

Organic tillage has a much higher soil macronutrient content (Herencia and Maqueda, 2016). Adding organic fertilizers increases the organic carbon status and availability of N, P, K and S in the soil (Vasileva and Kostov, 2015). Based on the DMRT test, the soil fertility index value of organic rice field management was significantly higher than that of semi-organic and conventional rice field farming (Fig. 4). Villa et al. (2021) showed that the fertility soil is associated with a high decomposition rate of organic matter; therefore, the recycling of organic nutrients is faster, thus increasing the availability of nutrients in the soil. Long-term application of organic fertilizers can accelerate the activation of soil nutrients, improve soil nutrient content, maintain the balance of available nutrients, and increase soil fertility (Ning et al., 2017). Adding organic matter to a field can increase soil fertility (Ilmiah et al., 2021). Reducing chemical fertilization and increasing organic nutrient sources in to the soil is a sustainable approach to improving the soil's physical, chemical and biological properties. Such practices improve soil fertility and crop productivity in low-fertility soils (Han et al., 2021).

Effect of farming systems on soil biota

Because of its function in the decomposition of organic matter that might produce nutrients in the soil, soil biota is an important aspect of soil fertility. The level of soil fertility from the chemical and biological aspects is beneficial for farmers and for the survival of soil microor-

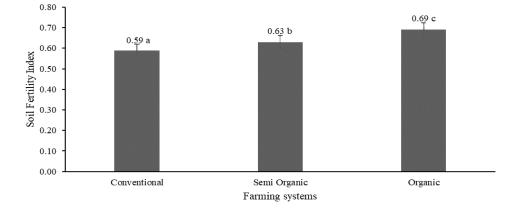


Fig. 4. The distribution of soil fertility in various rice field farming systems

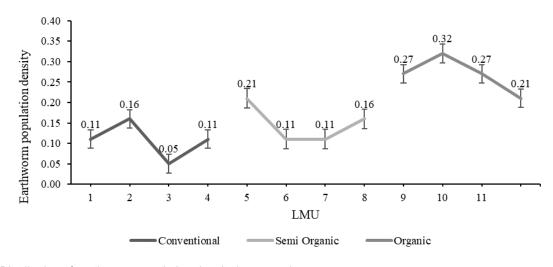


Fig. 5. Distribution of earthworm population density in research area

ganisms and the preservation of the ecosystem. In Giriwoyo district, the soil biota observed and analyzed were earthworms and C microbial biomass. Earthworms play an important role in decomposing organic matter and soil metabolism. Earthworms mineralize organic matter and release nutrients in an available form that plants can absorb (Ansari and Ismail, 2012). Earthworms can aid soil processes by influencing microbial community structure and nutrient mineralization (D. Zhu et al., 2021). The diversity and abundance of soil microbial or biomass plays an important role in soil fertility through carbon turnover and nitrogen cycling (Singh and Gupta, 2018). The highest earthworm population density values were found in rice fields with organic farming systems with a range of values from 0.21 to 0.32 individuals/liter with an average of 0.27 individuals/liter. Semi organic rice fields had a value range of 0.11 to 0.21 individuals/liter with an average of 0.15 individuals/liter, while conventional rice fields have a value range of 0.05 to 0.11 individuals/liter with an

average of 0.11 individuals/liter (Fig. 5). The results of ANOVA analysis showed that the rice field farming system had a very significant or actual effect on worm population density in Giriwoyo Wonogiri Regency (F-count= 7.528; sig= 0.002). The presence and activity of earthworms are influenced by the nature of the soil, land use, and soil management practices such as using fertilizers and pesticides (Hoeffner et al., 2021). The use of chemical fertilizer can have a negative impact on the activity and population of earthworms (Yahyaabadi et al., 2018). Based on the DMRT test, the population density of earthworms in organic rice field management was significantly higher than semi-organic and conventional rice field system (Fig. Earthworm population density is strongly influenced by the food available in an ecosystem. Organic matter is food for earthworms (Capowiez et al., 2021). Contribution of organic matter from organic fertilizer positively influences the activity and population of earthworms in carrying out nutrient cycles and providing nutrients

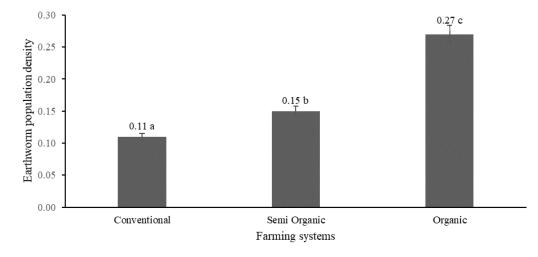


Fig. 6. The average distribution of earthworms population density in rice fields

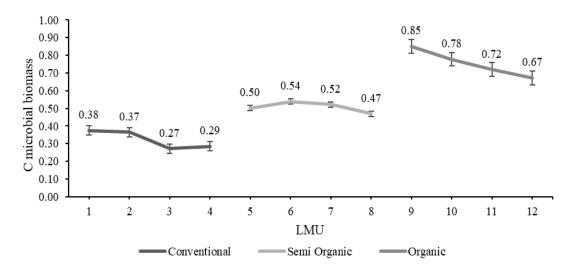


Fig. 7. The distribution of C microbial biomass density in study area

in the soil (Ahmed & Al-Mutairi, 2022).

The highest microbial biomass density value was found in rice fields with an organic farming system with a value range of 0.673 to 0.852 µg/g with an average of 0.755 µg/g. Semi organic rice fields had a value range of 0.470 to 0.538 μ g/g with an average of 0.508 μ g/g, while conventional rice fields had a value range of 0.272 to 0.375 μ g/g with an average of 0.325 μ g/g (Fig. 7). The results of ANOVA analysis showed that the rice field farming system significantly affected C microbial biomass in Giriwoyo District, Wonogiri Regency (Fcount = 145.902; sig = 0.000). The advantage of organic fertilizers is that they stimulate microbial activity and affect nutrient availability in the soil (Ma et al., 2021). Applying organic fertilizers in the soil can increase soil biota and minimize the single use of chemical fertilizers (Bahadur et al., 2014). Based on the DMRT test, C microbial biomass in organic rice field management was significantly higher compared to semi -organic and conventional rice field management (Fig. 8). The fertility effect on organic matter decomposition is directly proportional to the microbial growth rate in the soil, meaning that the more organic matter content, the more C microbial biomass in the soil (Mayer et al., 2021). Long-term application of organic fertilizer results in higher abundance and diversity of soil bacteria and fungi and increases soil fertility in rice fields (Wang et al., 2021). Bioenergy materials such as organic fertilizers can supply available energy to accelerate the multiplication of microorganisms and increase the activity of soil organisms and enzymes (Yang et al., 2015).

Relationship between soil fertility and soil biota

Soil fertility was closely related to the presence of biota in the soil (Table 5). Soil biota and soil fertility are key interact factors (Luo *et al.*, 2017). Soil biota, such as worms and soil microbes, play an important role in the breakdown of organic matter, the improvement of soil structure, and the absorption and supply of nutrients in the soil. Soil animals and microbes are involved in signaling processes that contribute to agroecosystem integrity and maintain soil fertility and crop productivity (Ponge *et al.*, 2013). The diversity and functionality of soil biota are closely related to soil fertility (He *et al.*, 2021). Microorganisms and soil biota regulate nutrient dynamics in the soil (Groffman *et al.*, 2015).

Earthworm population density is significantly and positively correlated with soil fertility indices. Among bioindicators in agriculture, earthworms are one of the most frequently used to evaluate soil fertility (Fusaro et al., 2018). The higher the density value of earthworms, the better the soil fertility index. This is due to the important role of earthworms in increasing the soil fertility index, including spreading organic matter and microorganisms to deeper soil layers and increasing soil aeration. Earthworms play an important role in soil fertility because they influence soil structure, soil aeration and drainage, decomposition of organic matter, and the continuity of soil nutrient cycles (Li et al., 2021). Microbial activity affects the quantity and quality of soil organic matter availability, so an increase in microbial biomass can increase the rate of nutrient cycling and the amount of nutrients that will affect the increase in the soil fertility index. Soil microbial communities play an important role in maintaining soil fertility. They are considered indicators for evaluating soil fertility in a field (Zhu et al., 2020), through mineralization and nutrient availability (Aponte et al., 2013).

Determinants of soil fertility index

Determinants of soil fertility were obtained through a correlation test between soil fertility indicators and the results of the soil fertility index. The determining factor is determined from indicators that are significantly correlated with the soil fertility index (Mujiyo *et al.*, 2022). The determining factor analysis aimed to determine the

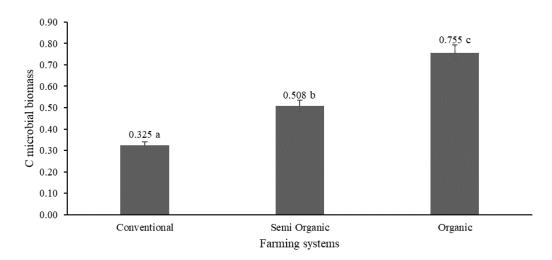


Fig. 8. The average distribution of C microbial biomass density in rice fields

Mujiyo et al. / J. Appl. & Nat. Sci. 15(4), 1768 - 1780 (2023)

	Earthworm population density	C microbal biomass	Soil fertility index
Earthworm population density	1		
C microbial biomass	0.610**	1	
Soil fertility index	0.525**	0.782**	1

Table 6. Relationship between soil fertility index and indicator factors and soil biota

	Total N	Available P	Available K	CEC	C organic	Earthworm population density	C microbial biomass	Soil fertility index
Total N	1							
Available P	0.623**	1						
Available K	0.686**	0.912**	1					
CEC	0.631**	0.839**	0.872**	1				
C organic	0.693**	0.928**	0.932**	0.857**	1			
Earthworm population density	0.443**	0.490**	0.580**	0.465**	0.604**	1		
C microbial biomass	0.621**	0.909**	0.877**	0.815**	0.944**	0.610**		
Soil fertility index	0.780**	0.761**	0.788**	0.702**	0.827**	0.525**	0.782**	1

Description: *= significant correlation at level <0.05; **=significant correlation at level <0.01; the letters written in bold is determinant factors

indicators significantly correlated with changes in the soil fertility index to provide recommendations for improving the soil fertility index (Table 6). In our study, the determinant factors of soil fertility found are C-organic (r=0.827), Total N (r=0.780), Available P (r=0.761), Available K (r=0.788), and CEC (r=0.702). The soil biota as a biological aspect is also significantly correlated with soil fertility, including earthworm population density (r=0.525) and C microbial biomass.

Soil nutrients are the main limiting factor in fertility (Cai *et al.*, 2019). Nitrogen, phosphorus and potassium are the main macronutrients that are closely related to soil fertility and plant growth (Song *et al.*, 2018). The highest values of essential nutrients, CEC and C organic are found in rice fields with organic farming systems, affecting the highest average soil fertility index. The high content of organic matter in organic rice fields plays a role in reducing nutrient loss, this is because organic matter is able to bind nutrients, so that nutrients become available. Organic matter in the soil plays a key role in the nutrient cycle (Chaudhari *et al.*, 2013). Organic matter can provide macronutrients for protein formation in plants and cation exchange capacity to exchange micronutrients (Wood *et al.*, 2018).

Soil biota is positively and significantly correlated with soil fertility determinants. The higher the density of soil biota, the higher the N, P, K, CEC, and C organic values in the soil. The C and N contents in soil are interrelated with earthworms, which play a role in the soil nutrient cycle (Dobson *et al.*, 2017). Earthworms are beneficial for transforming soil nutrients, thereby increasing soil fertility. Earthworm activities facilitate the rate of

transformation of organic P into plant-available forms of P (Wu *et al.*, 2012). Earthworm-mediated decomposition releases plant-available forms of nitrogen, phosphorus, and potassium (Zhou *et al.*, 2021). Most of the mineral soil material digested by earthworms is returned to the soil as nutrients that plants easily utilize. Earthworms can provide N, P, K, Ca, and Mg that directly affect plant growth and yield and improve soil fertility (Nurhidayati *et al.*, 2021).

Soil microbes form soil organic matter to maintain nitrogen and sulful cycling, their role as decomposers and releasing carbon dioxide (CO2) in organic matter (Gougoulias et al. 2014). The presence and structure of soil microbial communities are largely correlated with changes in soil fertility, such as N, P, K, Ca, and Mg (Lammel et al., 2021). Some nutrients in soil, such as carbon, nitrogen, phosphorus, and sulfur cycles, are driven by microbes(Liu et al., 2020). Soil microorganisms can drive nutrient cycling by affecting soil organic matter, soil aggregation, porosity, and nutrient availability, with major implications on organic matter concentration and nutrient availability in the soil (Wen-wen et al., 2019). Soil microbes play a significant role in the decomposition of soil organic matter, nutrient cycling, and enzyme activity associated with soil fertility (Song et al., 2018).

Conclusion

This research not only assesses the soil fertility index in various rice field farming systems, which focus on soil chemical aspects but also evaluates it by considering biological aspects in the form of soil biota populations in terms of earthworm density and microbial biomass in the soil. The present study showed a significant effect of the rice field farming system on the fertility index and soil biota of the case study area, Giriwoyo District, Wonogiri Regency, Indonesia. The soil fertility index was included in the moderate class, with the highest average value in organic rice fields at 0.69, semiorganic rice fields at 0.62, and conventional rice fields at 0.59. Essential soil nutrients (N, P, K), CEC, and C organic are various factors determining soil fertility index. The same thing also happened to the density of soil biota, which had the highest results in organic rice fields. Soil biota, including worm population and C microbial biomass, has the highest average in organic rice fields. Earthworm population density in organic rice fields was 0.27 individuals/liter, while C-microbial biomass was 0.755 µ/g. Numerous suggestions to improve the soil biota and fertility index have been formulated in light of our findings. In organic farming systems, recommendations include utilizing a diverse selection of organic fertilizers and recycling harvest residues. It is necessary to convert inorganic or chemical fertilizers to organic fertilizers and provide organic materials in semi-organic and conventional cultivations. The addition of organic matter and utilizing biofertilizers to increase the density of soil biota. The use of organic fertilizers can promote sustainable agriculture by preserving soil microorganisms.

ACKNOWLEDGEMENTS

The authors want to thanked to the Applied Excellence Research Grant of Universitas Sebelas Maret (Penelitian Unggulan Terapan Universitas Sebelas Maret (PUT–UNS) contract number 228/UN27.22/ PT.01.03/2023, and Institute of Research and Community Services (LPPM) UNS, the Wonoagung Wonogiri Organic Farming Association (PPOWW), and Giriwoyo District, Wonogiri for facilitating the research location. Thanks to Tiara Hardian, Mohammad Rizki Romadhon, Viviana I, Nanda M I, Akas Anggita and Khalyfah Hasanah for their paper elaboration, as well as play a role in supporting the implementation of this research.

Conflict of interest

The authors declare that they have no conflict of interest.

REFERENCES

 Abdel Rahman, M. A. E., Metwaly, M. M., Afifi, A. A., D'Antonio, P. & Scopa, A. (2022). Assessment of soil fertility status under soil degradation rate using geomatics in West Nile Delta. *Land*, 11(8), 1–23. https:// doi.org/10.3390/land11081256.

- Ahmed, N. & Al-Mutairi, K. A. (2022). Earthworms effect on microbial population and soil fertility as well as their interaction with agriculture practices. *Sustainability* (*Switzerland*), 14(13), 1–17. https://doi.org/10.3390/ su14137803.
- Ansari, A. A. & Ismail, S. A. (2012). Role of earthworms in vermitechnology. *Journal of Agricultural Technology*, 8(2), 403–415. https://pdfs.semanticscholar.org/ 44c3/437 da abd421112468ab1c79bc1bc69c4bd9b.pdf.
- Aponte, C., García, L. V. & Marañón, T. (2013). Tree species effects on nutrient cycling and soil biota: a feedback mechanism favouring species coexistence. *Forest Ecology and Management*, 309, 36–46. https://doi.org/10.1016/ j.foreco.2013.05.035.
- Bagherzadeh, A., Gholizadeh, A. & Keshavarzi, A. (2018). Assessment of soil fertility index for potato production using integrated fuzzy and AHP approaches, Northeast of Iran. *Eurasian Journal of Soil Science*, 7(3), 203–212. https://doi.org/10.18393/ejss.399775.
- Bahadur, I., Meena, V. S. & Kumar, S. (2014). Importance and application of potassic biofertilizer in Indian agriculture. *International Research Journal of Biological Scienc*es, 3(12), 80–85. www.isca.me.
- Bhatt, M.K., Labanya, R. & Joshi, H.C. (2019). Influence of long-term chemical fertilizers and organic manures on soil fertility-a review. *Universal Journal of Agricultural Research*, 7(5), 177-188. https://doi.org/10.13189/ ujar.2019.070502
- Bonanomi, G., Cesarano, G., Gaglione, S. A., Ippolito, F., Sarker, T. & Rao, M. A. (2017). Soil fertility promotes decomposition rate of nutrient poor, but not nutrient rich litter through nitrogen transfer. *Plant and Soil*, 412, 397–411. https://doi.org/10.1007/s11104-016-3072-1.
- Cai, A., Xu, M., Wang, B., Zhang, W., Liang, G., Hou, E. & Luo, Y. (2019). Manure acts as a better fertilizer for increasing crop yields than synthetic fertilizer does by improving soil fertility. *Soil and Tillage Research*, 189, 168– 175. https://doi.org/10.1016/j.still.2018.12.022.
- Capowiez, Y., Gilbert, F., Vallat, A., Poggiale, J. C. & Bonzom, J. M. (2021). Depth distribution of soil organic matter and burrowing activity of earthworms-mesocosm study using x-ray tomography and luminophores. *Biology* and *Fertility of Soils*, 57(3), 337–346. https:// doi.org/10.1007/s00374-020-01536-y.
- Chaudhari, P. R., Ahire, D. V., Ahire, V. D., Chkravarty, M. & Maity, S. (2013). Soil bulk density as related to soil texture, organic matter content and available total nutrients of coimbatore soil. *International Journal of Scientific and Research Publications*, 3(1), 2250–3153. www.ijsrp.org.
- 12. Chauhan, R. P. (2014). Role of earthworms in soil fertility and factors affecting their population dynamics: a review. *International Journal of Research*, 1(6), 642–649. www.ijsr.net.
- Dai, H., Chen, Y., Yang, X., Cui, J. & Sui, P. (2017). The effect of different organic materials amendment on soil bacteria communities in barren sandy loam soil. *Environmental Science and Pollution Research*, 24(30), 24019– 24028. https://doi.org/10.1007/s11356-017-0031-1.
- Dobson, A. M., Blossey, B. & Richardson, J. B. (2017). Invasive earthworms change nutrient availability and uptake by forest understory plants. *Plant and Soil*, 421, 175– 190. https://doi.org/10.1007/s11104-017-3412-9.

- dos Santos, M. S., Sanglard, L. M. V. P., Barbosa, M. L., Namorato, F. A., de Melo, D. C., Franco, W. C. G., Pérez-Molina, J. P., Martins, S. C. V. & DaMatta, F. M. (2020). Silicon nutrition mitigates the negative impacts of iron toxicity on rice photosynthesis and grain yield. *Ecotoxicology and Environmental Safety*, 189, 1–8. https:// doi.org/10.1016/j.ecoenv.2019.110008.
- Fusaro, S., Gavinelli, F., Lazzarini, F. & Paoletti, M. G. (2018). Soil biological quality index based on earthworms (QBS-e): a new way to use earthworms as bioindicators in agroecosystems. *Ecological Indicators*, 93, 1276–1292. https://doi.org/10.1016/j.ecolind.2018.06.007.
- 17. Gougoulias, C., Joaanna, M.C. & Liz, J. S. (2014). The role of soil microbes in the global carbon cycle tracking the below ground microbial processing of plant-derived carbon for manipulating carbon dynamics in agricultural systems. *Journal Science Food Agric*, 94, 2362–2371. https://doi.org/10.1002/jsfa.6577.
- Groffman, P. M., Fahey, T. J., Fisk, M. C., Yavitt, J. B., Sherman, R. E., Bohlen, P. J. & Maerz, J. C. (2015). Earthworms increase soil microbial biomass carrying capacity and nitrogen retention in Northern Hardwood forests. *Soil Biology and Biochemistry*, 87, 51–58. https:// doi.org/10.1016/j.soilbio.2015.03.025.
- Gundale, M. J., Kardol, P., Nilsson, M. C., Nilsson, U., Lucas, R. W. & Wardle, D. A. (2014). Interactions with soil biota shift from negative to positive when a tree species is moved outside its native range. *New Phytologist*, 202(2), 415–421. https://doi.org/10.1111/nph.12699.
- Han, J., Dong, Y. & Zhang, M. (2021). Chemical fertilizer reduction with organic fertilizer effectively improve soil fertility and microbial community from newly cultivated land in the Loess Plateau of China. *Applied Soil Ecology*, 165(26), 1–11. https://doi.org/10.1016/ j.apsoil.2021.103966.
- Han, X., Li, Y., Du, X., Li, Y., Wang, Z., Jiang, S. & Li, Q. (2020). Effect of grassland degradation on soil quality and soil biotic community in a semi-arid temperate steppe. *Ecological Processes*, 63(9), 1–11. https://doi.org/10.1186/s13717-020-00256-3.
- He, M., Xiong, X., Wang, L., Hou, D., Bolan, N. S., Ok, Y. S., Rinklebe, J. & Tsang, D. C. W. (2021). A critical review on performance indicators for evaluating soil biota and soil health of biochar-amended soils. *Journal of Hazardous Materials*, 414, 1–18. https://doi.org/10.1016/j.jhazmat.2021.125378.
- Herencia, J. F. & Maqueda, C. (2016). Effects of time and dose of organic fertilizers on soil fertility, nutrient content and yield of vegetables. *Journal of Agricultural Science*, 154(8), 1343–1361. https://doi.org/10.1017/ S0021859615001136.
- Hoeffner, K., Santonja, M., Monard, C., Barbe, L., Moing, M. L.E. & Cluzeau, D. (2021). Soil properties, grassland management, and landscape diversity drive the assembly of earthworm communities in temperate grasslands. *Pedosphere*, 31(3), 375–383. https://doi.org/10.1016/S1002-0160(20)60020-0.
- Ibukunoluwa, M. E. (2015). Use of different organic fertilizers on soil fertility improvement, growth and head yield parameters of cabbage (Brassica oleraceae L). International Journal of Recycling of Organic Waste in Agriculture, 4(4), 291–298. https://doi.org/10.1007/s40093-015-

0108-0.

- Ilmiah, H. H., Sulistyaningsih, E. & Joko, T. (2021). Fruit morphology, antioxidant activity, total phenolic and flavonoid contents of Salacca zalacca (Gaertner) Voss by applications of goat manures and bacillus velezensis B-27. *Caraka Tani: Journal of Sustainable Agriculture*, 36(2), 270-282. https://doi.org/10.20961/carakatani.v36i2.43798.
- 27. Indonesia Center for Agricultural Land Resources Research and Development. (2007)
- 28. Indonesia Center for Agricultural Land Resources Research and Development. (2009)
- Iqbal, A., Tang, X., Ali, I., Yuan, P., Khan, R., Khan, Z., Adnan, M., Wei, S. & Jiang, L. (2023). Integrating low levels of organic fertilizer improves soil fertility and rice yields in paddy fields by influencing microbial communities without increasing CH4 emissions. *Applied Soil Ecology*, 189, 1–11. https://doi.org/10.1016/j.apsoil.2023.104951.
- Kooch, Y., Ehsani, S. & Akbarinia, M. (2020). Stratification of soil organic matter and biota dynamics in natural and anthropogenic ecosystems. *Soil and Tillage Research*, 200, 1–11. https://doi.org/10.1016/j.still.2020.104621.
- Kuppusamy, S., Yoon, Y. E., Kim, S. Y., Kim, J. H. & Lee, Y. B. (2017). Long-term inorganic fertilization effect on the micronutrient density in soil and rice grain cultivated in a South Korean paddy field. *Communications in Soil Science and Plant Analysis*, 48(13), 1603–1615. https:// doi.org/10.1080/00103624.2017.1374401.
- Lammel, D. R., Nüsslein, K., Cerri, C. E. P., Veresoglou, S. D. & Rillig, M. C. (2021). Soil biota shift with land use change from Pristine rainforest and savannah (Cerrado) to agriculture in Southern Amazonia. *Molecular Ecology*, 30 (19), 4899–4912. https://doi.org/10.1111/mec.16090.
- Li, Y., Wang, J. & Shao, M. (2021). Assessment of earthworms as an indicator of soil degradation: a case-study on loess soils. *Land Degradation and Development*, 32(8), 2606–2617. https://doi.org/10.1002/ldr.3928.
- Likus-Cieślik, J., Józefowska, A., Frouz, J., Vicena, J. & Pietrzykowski, M. (2023). Relationships between soil properties, vegetation and soil biota in extremely sulfurized mine soils. *Ecological Engineering*, 186, 1–10. https:// doi.org/10.1016/j.ecoleng.2022.106836.
- Liu, W., Graham, E. B., Zhong, L., Zhang, J., Li, W., Li, Z., Lin, X. & Feng, Y. (2020). Dynamic microbial assembly processes correspond to soil fertility in sustainable paddy agroecosystems. *Functional Ecology*, 34(6), 1244–1256. https://doi.org/10.1111/1365-2435.13550.
- Luo, S., De Deyn, G. B., Jiang, B., & Yu, S. (2017). Soil biota suppress positive plant diversity effects on productivity at high but not low soil fertility. *Journal of Ecology*, 105 (6), 1766–1774. https://doi.org/10.1111/1365-2745.12773.
- Ma, J., Chen, Y., Wang, K., Huang, Y. & Wang, H. (2021). Re-utilization of chinese medicinal herbal residues improved soil fertility and maintained maize yield under chemical fertilizer reduction. *Chemosphere*, 283, 1–8. https://doi.org/10.1016/j.chemosphere.2021.131262.
- Mayer, M., Rewald, B., Matthews, B., Sandén, H., Rosinger, C., Katzensteiner, K., Gorfer, M., Berger, H., Tallian, C., Berger, T. W. & Godbold, D. L. (2021). Soil fertility relates to fungal-mediated decomposition and organic matter turnover in a temperate mountain forest. *New Phytologist*, 231(2), 777–790. https://doi.org/10.1111/ nph.17421.

- Mujiyo, M., Puspito, G. J., Suntoro, S., Rahayu, R. & Purwanto, P. (2022). The effect of change in function from paddy field to dry land on soil fertility index. *Environment and Natural Resources Journal*, 20(1), 42–50. https://doi.org/10.32526/ennrj/20/202100127.
- 40. Mukashema, A. (2007). Mapping and modelling landscape -based soil fertility change in relation to human induction case study: Gishwati Watershed of the Rwandan highlands mapping and modelling landscape-based soil fertility change in relation to human induction. *International Institute For Geo-Information Science and Earth Observation Enschede*. Netherlands. https://webapps.itc.utwente.nl/ librarywww/papers 2007/msc/nrm/mukashema.pdf.
- Ning, C. C, Gao, P. D, Wang, B. Q., Lin, W. P., Jiang, N. H. & Cai, K. Z. (2017). Impacts of chemical fertilizer reduction and organic amendments supplementation on soil nutrient, enzyme activity and heavy metal content. *Journal* of *Integrative Agriculture*, 16(8), 1819–1831. https:// doi.org/10.1016/S2095-3119(16)61476-4.
- 42. Nurhidayati, N., Machfudz, M. & Basit, A. (2021). Yield and nutritional quality of green leafy lettuce (Lactuca sativa L.) under soilless culture system using various composition of growing media and vermicompost rates. *Caraka Tani: Journal of Sustainable Agriculture*, 36(2), 201. https://doi.org/10.20961/carakatani.v36i2.46131.
- Pahalvi, H.N., Rafiya, L., Rashid, S., Nisar, B. & Kamili, A. N. (2021). Chemical fertilizers and their impact on soil health. In *Microbiota and Biofertilizers, Vol 2: Ecofriendly Tools for Reclamation of Degraded Soil Environs*. Springer, Switzerland. https://doi.org/10.1007/978-3-030-61010-4_5.
- 44. Ponge, J. F., Pérès, G., Guernion, M., Ruiz-Camacho, N., Cortet, J. Ô., Pernin, C., Villenave, C., Chaussod, R., Martin-Laurent, F., Bispo, A. & Cluzeau, D. (2013). The impact of agricultural practices on soil biota: a regional study. *Soil Biology and Biochemistry*, 67, 271–284. https:// doi.org/10.1016/j.soilbio.2013.08.026.
- 45. Sanchez, L., Ermolenkov, A., Biswas, S., Septiningsih, E. M. & Kurouski, D. (2020). Raman spectroscopy enables non-invasive and confirmatory diagnostics of salinity stresses, nitrogen, phosphorus, and potassium deficiencies in rice. *Frontiers in Plant Science*, 11, 1–8. https://doi.org/10.3389/fpls.2020.573321.
- 46. Sharma, U., Paliyal, S. S., Sharma, S. P. & Sharma, G. D. (2014). Effects of continuous use of chemical fertilizers and manure on soil fertility and productivity of maize– wheat under rainfed conditions of the western himalayas. *Communications in Soil Science and Plant Analysis*, 45 (20), 2647–2659. https://doi.org/10.1080/ 00103624.2014. 941854.
- Shindo, M., Yamamoto, S., Shimomura, K. & Umehara, M. (2020). Strigolactones decrease leaf angle in response to nutrient deficiencies in rice. *Frontiers in Plant Science*, 11, 1–11. https://doi.org/10.3389/fpls.2020.00135.
- Singh, J. S. & Gupta, V. K. (2018). Soil microbial biomass: a key soil driver in management of ecosystem functioning. *Science of the Total Environment*, 634, 497–500. https:// doi.org/10.1016/j.scitotenv.2018.03.373.
- Solomou, A. D., Sfougaris, A. I., Vavoulidou, E. M. & Csuzdi, C. (2013). Species richness and density of earthworms in relation to soil factors in olive orchard production systems in central greece. *Communications in Soil Sci-*

ence and Plant Analysis, 44, 301–311. https:// doi.org/10.1080/00103624.2013.741904.

- Song, D., Tang, J., Xi, X., Zhang, S., Liang, G., Zhou, W. & Wang, X. (2018). Responses of soil nutrients and microbial activities to additions of maize straw biochar and chemical fertilization in a calcareous soil. *European Journal of Soil Biology*, 84, 1–10. https://doi.org/10.1016/ j.ejsobi.2017.11.003.
- Subin, K., Madan, K. & Udhab, R. K. (2015). Earthworm population in relation to different land use and soil characteristics. *Journal of Ecology and The Natural Environment*, 7(5), 124–131. https://doi.org/10.5897/jene2015.0511.
- Tóth, Z., Hornung, E. & Báldi, A. (2018). Effects of setaside management on certain elements of soil biota and early stage organic matter decomposition in a High Nature Value Area, Hungary. *Nature Conservation*, 29, 1–26. https://doi.org/10.3897/natureconservation.29.24856.
- Vasileva, V. & Kostov, O. (2015). Effect of mineral and organic fertilization on alfalfa forage and soil fertility. *Emirates Journal of Food and Agriculture*, 27(9), 678–686. https://doi.org/10.9755/ejfa.2015.05.288.
- Villa, Y. B., Khalsa, S. D. S., Ryals, R., Duncan, R. A., Brown, P. H. & Hart, S. C. (2021). Organic matter amendments improve soil fertility in almond orchards of contrasting soil texture. *Nutrient Cycling in Agroecosystems*, 120(3), 343–361. https://doi.org/10.1007/s10705-021-10154-5.
- 55. Wan, L. J., Tian, Y., He, M., Zheng, Y. Q., Lyu, Q., Xie, R. J., Ma, Y. Y., Deng, L. & Yi, S. L. (2021). Effects of chemical fertilizer combined with organic fertilizer application on soil properties, citrus growth physiology, and yield. *Agriculture (Switzerland)*, 11(12), 1–15. https://doi.org/10.3390/agriculture11121207.
- 56. Wang, J. L., Liu, K. Lou, Zhao, X. Q., Zhang, H. Q., Li, D., Li, J. J. & Shen, R. F. (2021). Balanced fertilization over four decades has sustained soil microbial communities and improved soil fertility and rice productivity in red paddy soil. *Science of the Total Environment*, 793, 1–10. https://doi.org/10.1016/j.scitotenv.2021.148664.
- Wen-wen, Z., Chong, W., Rui, X. U. E. & Li-jie, W. (2019). Effects of salinity on the soil microbial community and soil fertility. *Journal of Integrative Agriculture*, 18(6), 1360– 1368. https://doi.org/10.1016/S2095-3119(18)62077-5.
- Wood, S. A., Tirfessa, D. & Baudron, F. (2018). Soil organic matter underlies crop nutritional quality and productivity in smallholder agriculture. *Agriculture, Ecosystems and Environment*, 266, 100–108. https://doi.org/10.1016/ j.agee.2018.07.025.
- Wu, F., Wan, J. hon chi, Wu, S. & Wong, M. (2012). Effects of earthworms and plant Growth-Promoting Rhizobacteria (PGPR) on availability of nitrogen, phosphorus, and potassium in soil. *Journal of Plant Nutrition and Soil Science*, 175(3), 423–433. https://doi.org/10.1002/jpln.201100022.
- Wu, L., Jiang, Y., Zhao, F., He, X., Liu, H. & Yu, K. (2020). Increased organic fertilizer application and reduced chemical fertilizer application affect the soil properties and bacterial communities of grape rhizosphere soil. *Scientific Reports*, 10(1), 1–10. https://doi.org/10.1038/s41598-020-66648-9.
- 61. Yahyaabadi, M., Hamidian, A. H. & Ashrafi, S. (2018). Dynamics of earthworm species at different depths of

orchard soil receiving organic or chemical fertilizer amendments. *Eurasian Journal of Soil Science*, 7(4), 318–325. https://doi.org/10.18393/ejss.454506.

- 62. Yang, M., Abul, M., Xiaomin Z. & Xi, G. (2017). Assessment of a soil fertility index using visible and near- infrared spectroscopy in the rice paddy region of southern China. *Eurasian Journal of Soil Science*, 71, 615–626. https://doi.org/10.1111/ejss.12907.
- Yang, L., Zhao, F., Chang, Q., Li, T., & Li, F. (2015). Effects of vermicomposts on tomato yield and quality and soil fertility in greenhouse under different soil water regimes. *Agricultural Water Management*, 160, 98–105. https://doi.org/10.1016/j.agwat.2015.07.002.
- Zhang, X., Zhu, A., Xin, X., Yang, W., Zhang, J. & Ding, S. (2018). Tillage and residue management for long-term wheat-maize cropping in the North China Plain: I. Crop yield and integrated soil fertility index. *Field Crops Research*, 221, 157–165. https://doi.org/10.1016/ j.fcr.2018.02.025.
- Zhou, B., Chen, Y., Zhang, C., Li, J., Tang, H., Liu, J., Dai, J. & Tang, J. (2021). Earthworm biomass and population structure are negatively associated with changes in organic residue nitrogen concentration during vermicomposting. *Pedosphere*, 31(3), 433–439. https://doi.org/10.1016/ S1002-0160(20)60089-3.
- Zhu, D., Delgado B.M., Su, J. Q., Ding, J., Li, H., Gillings, M. R., Penuelas, J. & Zhu, Y. G. (2021). Deciphering potential roles of earthworms in mitigation of antibiotic resistance in the soils from diverse ecosystems. *Environmental Science and Technology*, 55(11), 7445–7455. https://doi.org/10.1021/acs.est.1c00811.
- 67. Zhu, Z., Bai, Y., Lv, M., Tian, G., Zhang, X., Li, L., Jiang, Y. & Ge, S. (2020). Soil fertility, microbial biomass, and microbial functional diversity responses to four years fertilization in an Apple Orchard in North China. *Horticultural Plant Journal*, 6(4), 223–230. https://doi.org/10.1016/ j.hpj.2020.06.003.