Prevalence of Vitamin B₁₂ Deficiency in Patients with type ₂ Diabetes Mellitus on Metformin

Talar M Raqib (MBChB)¹, Ranan K Polus (FIBMS, IFCAP)², Nawsherwan S Mohammad (FIBMS, IFCAP)³

- ^{1,2} Kurdistan Higher Council for Medical Specialties, Erbil, Iraq
- ³ Pathology Department, College of Medicine, Hawler Medical University, Erbil, Iraq

Abstract

OPEN ACCESS

Correspondence Address: Talar M Raqib Kurdistan Higher Council for Medical Specialties, Erbil, Iraq

Email: talarnaqshbandi@yahoo.com Copyright: ©Authors, 2022, College of Medicine, University of Diyala.This is an open access article under the CC BY 4.0 license

(http://creativecommons.org/licenses/by/4.0/) **Website**:https://djm.uodiyala.edu.iq/index.php/djm

Received: 7 April 2022 **Accepted:** 10 May 2022 **Published:** 15 October 2022 **Background:** Type 2 diabetes mellitus (T₂DM) is a common public health problem in metabolism. Metformin is the oral hypoglycemic agent used as a first line together with life style modification in type 2 diabetes patients worldwide. Continuous metformin therapy increases the risk of vitamin B12 insufficiency, and its medical consequences in T₂DM patients.

Objective: To detect the prevalence of serum vitamin B_{12} deficiency in T_2DM who has been treated with metformin in Erbil Province.

Patients and Methods: The study involved 200 cases (100 patients and 100 controls) that met the study's basic criteria. A completed questionnaire, and a blood test for serum vitamin B_{12} levels were performed. A deficiency of vitamin B_{12} is defined as <160 pg/mL in serum vitamin B_{12} .

Results: Deficiency of serum vitamin B12 was found in 48% of patients (n=48), while HbA1c levels had no impact on this finding. In T_2DM level of serum vitamin B_{12} that has been on metformin at a dose of ≤ 1 gm/ day shows a significant difference with those patients with no history of metformin use.

Conclusion: Low levels of serum vitamin B_{12} came as a result of the overdosing of metformin for long period of treatment.

Keywords: Type $_2$ diabetes mellitus, , metformin, serum vitamin B_{12} deficiency

Introduction

Diabetes mellitus is a term used to describe a group of metabolic diseases that all have a hyperglycemic phenotype[1]. A complicated combination between heredity and environmental factors results in several clinically different kinds of diabetes mellitus. Reduced insulin secretion, decreased glucose utilization, and increased glucose production are all factors that contribute to hyperglycemia[2]. Several oral hypoglycemic

medications are used to treat type 2 diabetes mellitus.

Metformin is the first-line oral hypoglycaemic medication because of its low cost, high efficacy, and weight-loss benefits. It is also often used as a dietary modification [2, 3]. Metformin mainly affects the liver by reducing the release of glucose and then increasing the intake of glucose in the peripheral tissues, especially muscles [4]. Metformin inhibits vitamin B₁₂ absorption

via changing intestinal motility, causing bacterial overgrowth, and changing the vitamin B_{12} -IF complex. The likelihood of developing metformin-induced vitamin B_{12} insufficiency is influenced by the patient's age, metformin dosage, and treatment duration [5]. Metformin's side effects include nausea, upset stomach, lactic acidosis, and reduced absorption of vitamin B_{12} [6].

Vitamin B_{12} , also known as cyanocobalamin, is a critical component found in animal diets. It is a necessary cofactor in the creation of deoxyribonucleic acid (DNA) and metabolic processes [5].

Vitamin B_{12} is essential for brain, and neurological system function, as well as the creation of red blood cells. Peripheral neuropathy can be brought on by T_2DM patients who are vitamin B_{12} deficient [7]. B_{12} deficiency is common in patients taking long-term metformin therapy, with rates ranging from 5.8% to 30%.[8] Metformin prevents vitamin B_{12} absorption in the small intestine (ileum) [9], and it causes block of calcium-dependent channels in the ileum [4, 10].

Many metformin users suffer from vitamin B_{12} insufficiency[7], which is frequently ignored and rarely checked, resulting in paraesthesias and anemia that are mistakenly attributed to underlying DM by physicians and hence never addressed [11]. Vitamin B₁₂ essential for the conversion of homocysteine (Hcy) to methionine, and a deficiency can lead to high homocysteinemia, which been associated has with macrovascular issues and may aggravate peripheral neuropathy in T₂DM patients [1]. Deficiency of vitamin B₁₂ usually appears in the form of haematological and neurological

symptoms. Without a haematologic presentation, neurological symptoms may be the only sign of a deficiency [12, 13]. On the other hand, neurological manifestations come before hematological alterations [4].

In Iraq, there are large numbers of diabetes and its consequences; there is little study on vitamin B_{12} deficiency associated with the use of metformin [14, 15]. As a first step in identifying vitamin B_{12} deficiency in T_2DM patients, a serum vitamin B_{12} level should be determined. It is usually indicated by concentrations of less than 200pg/mL [16, 17].

Patients and Methods Design of the research

From April to August 2021, diabetes patients who visited the Layla Qasim diabetic center, Hawler teaching hospital, and Rizgary teaching hospital as outpatients were studied in this cross-sectional study. A total of 200 cases (100 patients and 100 controls) were targeted for the study. The samples gwere gathered after taking a short history from each patient. At the time of the vitamin B_{12} measurement, information about age, gender, weight, height, diabetes mellitus as a medical condition, and metformin (a medication used to treat it; dosage and frequency of administration daily) were gathered. Our patients were split into two groups: 100 cases of diabetes patients who took metformin (Glucophage, 1000 mg tab, Merck Company) and other hypoglycemic drugs, and 100 cases of control patients.

Data collection

Four milliliters of venous blood were obtained using a full aseptic procedure following fasting overnight. Two milliliters of blood were distributed into EDTA tubes,



with the remaining two milliliters going into gel separator tubes. The sample in the EDTA tube was used to determine glycated hemoglobin (HbA1c) using a Cobas c 311 automated analyzer and complete blood counts (CBC) using a Mythic 18 automated analyzer. To get the serum, the gel separator tubes were placed in a centrifuge and spun at 3000 rpm for 5 minutes. Cobas e 411 was used to calculate serum vitamin B₁₂ levels (1). A pathologist then checked the results. The levels of serum vitamin B₁₂ less than considered 160pg/mL were deficient, whereas values of more than 160-220pg/mL and >220 were considered borderline and normal serum vitamin B_{12} , respectively (17). The biodata, serum hemoglobin level, time of diabetes onset, metformin dosage, duration of metformin use were all included in each patient's profile. The work sheet was created, and all of the information was saved. The study was approved by the Kurdistan Board of Medical Specialties.

Statistical Analysis

On an excel sheet, all the information has been entered. Appropriate statistical analysis will be employed in order to analyze all data during the final analysis in order to provide an observer survey by Chi-square and ordinary one-way ANOVA. A P-value of less than 0.05 was considered statistically significant. The prism (graph pad (6.1)) was used in all of the analyses.

Results

The important comparisons of characteristics between cases and controls with and without deficiency of vitamin B_{12} are shown in Table (1). 100 patients with type 2 diabetes mellitus (30 males and 70 females) were recruited for the study, and 100 control cases (48 males and 52 females) were also included. There is a significant difference between patients and case control vitamin serum B_{12} deficiency (p<0.005). The highest rate of serum vitamin B₁₂ deficiency was found in females (34 cases) as compared with normal serum vitamin B_{12} (7 cases) in male diabetic cases. There is a non-significant difference between them. The demographic data was used to determine age, weight, and body mass index (BMI) characteristics linked to serum vitamin B_{12} deficiency as shown in Table (2).

Table (1): Level of serum vitamin B₁₂ according to the gender from patients and control cases

Serum Vitamin B ₁₂ level	Diabetic Case				Control		
	No. of Patients	Gender			No. of	Gender	
		Male	Female	P Value	contro 1	Male	Female
<160 (B ₁₂ deficiency)	48	14 (14%)	34 (34%)	0.932	1	0	1(1%)
160-220 (Border Line)	31	9 (9%)	22 (22%)		8	2 (2%)	6 (6%)
>220 (Normal Vitamin B ₁₂)	21	7 (7%)	14 (14%)		91	46 (46%)	45 (45%)
Total	100	30	70		100	48	52

^{*} P value=0.0001



Table (2): Serum vitamin B₁₂ level according age, weight and BMI

Serum Vitamin B ₁₂ level	Total	Age	weight	BMI	
Serum Vitaliini B ₁₂ level	Patients	Mean±S.D	Mean±S.D	Mean±S.D	P Value
<160 (B12 deficiency)	48	52.96±7.82	83.54±10.9	30.41±4.422	0.1611
160-220(Border Line)	31	51.74±9.903	75.97±16.04	28.26±5.413	
>220(Normal Vitamin B ₁₂)	21	56.43±9.086	77.24±11.29	28.27±4.547	

Figure (1) showed that the level of serum vitamin B_{12} is unrelated to fasting blood sugar and glycosylated hemoglobin (HbA1c). In the borderline of serum

vitamin B_{12} levels, according to T_2DM , FBS and HbA1c were found to be (256.5 ± 133.6) and (8.083 ± 2.274) , respectively.

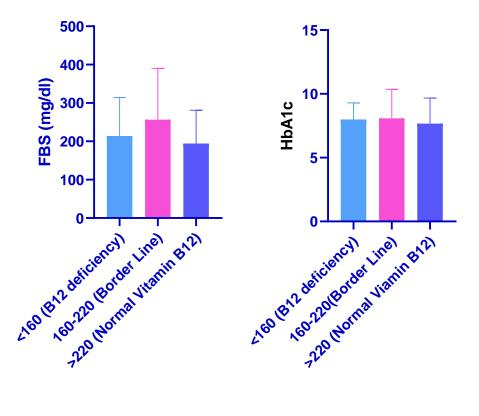


Figure (1): Level of Vitamin B₁₂ in Serum according Fasting blood Sugar (FBS) and HbA1c

Table (3): Level of Serum Vitamin B₁₂ according Fasting blood Sugar (FBS) and HbA1c

Serum Vitamin B ₁₂ level	FBS	HbA1c
Serum Vitainin B ₁₂ level	Mean±S.D	Mean±S.D
<160 (B ₁₂ deficiency)	213.9±100.6	7.998±1.292
160-220(Border Line)	256.5±133.6	8.083±2.274
>220(Normal Vitamin B ₁₂)	194.5±86.52	7.671±1.991

Figure (2) shows the haematological parameters in T2DM patients with a level of serum vitamin B_{12} which aimed to establish the blood marker most responsive to changes

in vitamin B_{12} concentration. Statistically, there is no significant difference between Hb, MCV, and MCH with serum vitamin B_{12} levels.

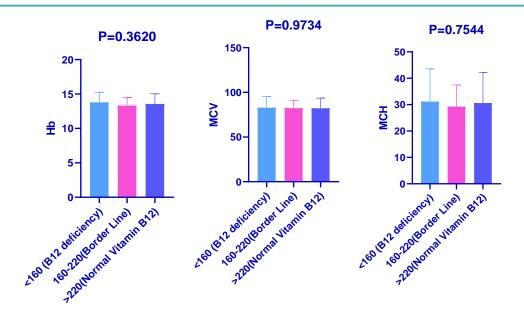


Figure (2): Level of Serum Vitamin B₁₂ according Hemoglobin concentrations (Hb), Mean Corpuscular Volume (MCV) and Mean Corpuscular Hemoglobin (MCH)

Based on levels of serum vitamin B_{12} , all patients were separated into three groups during the duration of type 2 diabetic patients

and metformin therapy, as indicated in Figure (3). Statistically, there is a significant difference between both groups (p < 0.001).

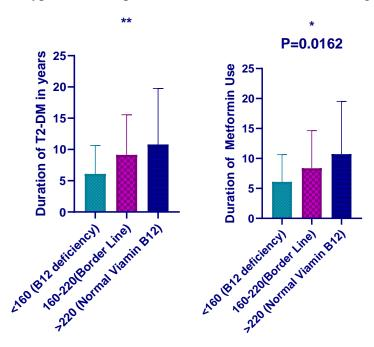


Figure (3): Level of Serum Vitamin B₁₂ in Relation to Various Factors (T₂DM Duration and Metformin Usage time)

Deficiency of vitamin B_{12} (<160 pg/mL) was higher significantly (p=0.0161) in users of metformin 37 (37%), as compared with other medication (glimepride tablets and insulin) 11 (11%), while normal vitamin B_{12} (>220 pg/mL) was higher in users of metformin 11 cases, as compared with other medication users 10 cases Table (4). Patients who used

more than 1000 mg of metformin per day had a lower level of serum vitamin B_{12} than those who took less than 1000mg per day. According to Table (5), there is statistically a significant correlation between the dose of metformin and the range of serum vitamin B_{12} levels in our study.

Table (4): Serum Level of Vitamin B₁₂ according Metformin and other Medication (glimepride tablets and insulin)

Level of Serum Vitamin B ₁₂	Total Patients	Metformin (n= 75)	other O.H (n=25)	P value
<160 (B ₁₂ deficiency)	48 (48%)	37 (37%)	11 (11%)	0.0161
160-220 (Border Line)	31 (31%)	27 (27%)	4 (4%)	
220 (Normal Vitamin B ₁₂)	21 (21%)	11 (11%)	10 (10%)	

Table (5): Characteristics of Level Serum Vitamin B₁₂ based on Metformin Dose

Serum Vitamin B ₁₂ level	Total	>1000mg/day (%)	<1000mg/day (%)	P value
<160 (B ₁₂ deficiency)	37	35 (46.67%)	2 (2.67%)	0.0009
160-220 (Border Line)	27	15 (20%)	12 (16%)	
220 (Normal Vitamin B ₁₂)	11	7 (9.33%)	4 (5.33%)	
Total	75	57 (76%)	18 (24%)	

Discussion

Out of 100 diabetic patients, the highest rate of serum vitamin B₁₂ deficiency was found in females (70 cases) as compared with males (30 cases). These agreed with Yakubu et al., [10] and Krishnan et al., [18], who revealed that the lowest rate was found in males at 59 (30.1%) and 79 (38.5%) as compared to 137 (69.1%) and 126 (61.5%) respectively [10, 18]. compared to male diabetic patients' normal serum vitamin B_{12} levels (7%) in Table (1), female diabetic patients had the highest rate of vitamin B_{12} deficiency (34%). This agrees with Jeetendra et al., [16], who have shown that, in patients with T₂-DM, the level of serum vitamin B₁₂ should be used as an initial screening technique for diagnosing deficiency of vitamin B₁₂ [16]. Deficiency of

usually vitamin B_{12} is indicated concentrations of less than 200 pg/ml, but concentrations greater than 220 pg/mL indicate the absence of vitamin B₁₂ deficiency. As well, Khan et al., [17] explain that the levels of vitamin B12 in the blood ranged from 122 to 2034pg/mL.[17]. Furthermore, concurrent intake of metformin, which lowers stomach acidity and plays a key role in vitamin B₁₂ deficiency, and the parietal cells produce stomach acid, which is necessary for the absorption of vitamin B₁₂ from dietary sources, causes the parietal cells to produce less acid [15, 19].

Patients' demographic data was used to detect potential vitamin B_{12} deficiency-related factors (age, weight, and BMI). There is no significant difference between levels of serum vitamin B_{12} with these factors. These

agreed with Owhin et al., [2] and Krishnan et al., [18], which showed that, there was no significant relationship between age, sex, weight, height, and level of serum vitamin B₁₂ insufficiency. In numerous observational studies, serum vitamin B₁₂ insufficiency was found in 5.8% of T₂DM patients over 50 who received metformin for a median of 5 years, compared to 2.4% of T₂DM patients who did not receive the drug [1, 4, 10, 19]. Figure (1) showed that the level of serum vitamin B₁₂ is unrelated to fasting blood sugar and glycosylated hemoglobin (HbA1c). Based on T₂DM, FBS and HbA1c were discovered (256.5 ± 133.6) and (8.083 ± 2.274) , respectively in the border line of serum vitamin B_{12} Table (3). Keep in mind that HbA1c values are linked to blood glucose levels[20]. In our results, we discovered that HbA1c levels were not associated with vitamin B12 as compared with Zhao et al., and Ko et al., [21, 22]. Metformin-induced vitamin B₁₂ insufficiency in T₂DM patients has been associated with changes in small intestine motility, bacterial flora, competitive inhibition, sluggish vitamin B_{12} absorption, and alterations in intrinsic-factor levels. According to Carrizzo et al., [23] and Lata et al., [24], glycosylated hemoglobin levels in patients prescribed with metformin reduced mean HbA1c levels by 1.1%, and a comparison between low dose and high dose metformin. HbA1c levels were 0.3% lower with high dose therapy [23, 24]. The haematological parameters in T2DM patients with a level of serum vitamin B₁₂ are shown in Figure (2). Alternatively, a deficiency of vitamin B_{12} , as measured by the level of serum vitamin B₁₂, had no effect on the hematological parameters. Previously, similar

findings have been reported [25]. However, total level of serum vitamin B₁₂ may not adequately reflect the body's Vitamin B12 status; therefore biochemical shortage may not always equate to clinical deficiency [10]. Changes in small intestine motility and increased bacterial overgrowth have been linked to metformin-induced B₁₂ deficiency, as has metformin's interference with calciumdependent intrinsic factor release [26]. The elevated incidence of anaemia in this group could be due to a number of reasons. One possible explanation is that our patients are older, as the prevalence of anemia has been found to be higher in older age groups. Our findings revealed that metformin therapy had a considerable impact on vitamin B₁₂ levels in T₂DM patients [11, 27, 28].could indicate a dietary shortage or be the result of metformin use. As well, metformin duration was the most consistent risk factor for vitamin B12 deficiency [9, 13, According to mainstream recommendations, metformin is the first medicine of choice for T₂-DM. When there are contraindications to its usage or patients can't take it due to bad effects, physicians have a choice of additional classes of drugs to hyperglycemia linked with T₂DM. Each type of agent has its own set of advantages and risks. When choosing another to metformin, there are a number of factors such as overall efficacy in lowering HbA1c, adverse effect profile, cost, and patient preference. The number of factors that influence the decisionmaking process is often difficult to determine, and no single specific agent is ideal [29, 30]. On the other hand, Table (5) shows that patients who took more than 1000 mg of metformin per day had a lower level of



serum vitamin B_{12} than those who took less than 1000 mg, as similar results have been discovered [1, 16, 30]. Although the specific mechanism of deficiency of vitamin B_{12} caused by a high dose of metformin is still unknown, in patients using high doses of metformin, we observed a stronger reduction of vitamin B_{12} absorption, which could lead to a rapid depletion of the liver's vitamin B_{12} storage [28].

Conclusions

Based on our current studies, we conclude that vitamin B_{12} is unrelated to gender, age, weight, or height. The HbA1c test provides accurate results and can be a useful tool in determining diabetes diagnosis, although it is unrelated to the level of serum vitamin B_{12} . Vitamin B_{12} deficiency is most common in patients with T_2DM who have been using metformin for a longer period of time and who are taking higher doses of metformin are taking higher doses of metformin.

Recommendations

Our data suggest the need for routine vitamin B_{12} monitoring in patients with type-2 diabetes, especially in metformin users with an average dose of over 1,000 mg per day.

Source of funding: The current study was funded by our charges with no other funding sources elsewhere.

Ethical clearance: Ethical approval for this study was issued by the ethical committee of the Kurdistan higher counsel of medical specialist.

Conflict of interest: Nil References

[1] Miyan Z, Waris N. Association of vitamin B_{12} deficiency in people with type 2 diabetes on metformin and without metformin: a

multicenter study, Karachi, Pakistan. BMJ Open Diabetes Research and Care. 2020;8(1):e001151.

- [2] Owhin SO, Adaja TM, Fasipe OJ, Akhideno PE, Kalejaiye OO, Kehinde MO. Prevalence of vitamin B₁₂ deficiency among metformin-treated type 2 diabetic patients in a tertiary institution, South-South Nigeria. SAGE open medicine. 2019;7:2050312119853433.
- [3] Kim J, Ahn CW, Fang S, Lee HS, Park JS. Association between metformin dose and vitamin B12 deficiency in patients with type 2 diabetes. Medicine. 2019;98(46).
- [4] Nareddy VA, Boddikuri IP, Ubedullah SK, Papareddy A, Miriyam MK. Correlation of Vit B12 levels with metformin usage among type 2 diabetic patients in a tertiary care hospital. 2018.
- [5] Cassinadane AV, Ramasamy R, Lenin M, Velu K, Hussain SA. Association of MTHFR (rs 1801133) gene polymorphism with biochemical markers of B12 deficiency in type 2 diabetes mellitus patients on metformin therapy. Meta Gene. 2021:100938.
- [6] Ahmed MA, Muntingh G, Rheeder P. Vitamin B12 deficiency in metformin-treated type-2 diabetes patients, prevalence and association with peripheral neuropathy. BMC Pharmacology and Toxicology. 2016;17(1):1-10.
- [7] Alharbi TJ, Tourkmani AM, Abdelhay O, Alkhashan HI, Al-Asmari AK, Bin Rsheed AM, et al. The association of metformin use with vitamin B_{12} deficiency and peripheral neuropathy in Saudi individuals with type 2 diabetes mellitus. PloS one. 2018;13(10):e0204420.

- [8] Damião CP, Rodrigues AO, Pinheiro MFMC, Cruz RAd, Cardoso GP, Taboada GF, *et al.* Prevalence of vitamin B₁₂ deficiency in type 2 diabetic patients using metformin: a cross-sectional study. Sao Paulo Medical Journal. 2016;134:473-9.
- [9] Viswa S, Sivasakthi K, Hariharan V. Metformin Induced Vitamin B_{12} Deficiency among Type 2 Diabetes Mellitus Patients. Indian Journal of Pharmacy Practice. 2020;13(1).
- [10] Yakubu M, Laing EF, Nsiah P, Anthony R, Acheampong E, Asamoah SK, et al. Vitamin B₁₂ deficiency in type 2 diabetic patients on metformin: a cross-sectional study from South-Western part of Ghana. Alexandria Journal of Medicine. 2019;55(1):58-67.
- [11] Iftikhar R, Qadir A, Iqbal Z, Usman H. Prevalence of vitamin B_{12} deficiency in patients of type 2 diabetes mellitus on metformin: a case control study from Pakistan. Pan African Medical Journal. 2014;16(1).
- [12] Healton EB, Savage DG, Brust J, Garrett T, Lindenbaum J. Neurologic aspects of cobalamin deficiency. Medicine. 1991;70(4):229-45.
- [13] Wakeman M, Archer DT. Metformin and micronutrient status in type 2 diabetes: does polypharmacy involving acidsuppressing medications affect vitamin B₁₂ levels? Diabetes, Metabolic Syndrome and Obesity: Targets and Therapy. 2020;13:2093. [14] Abubakr GO, Hasan KM, Al-Rawy H, Hamid SF. Prevalence of B₁₂ deficiency among patients with type 2 diabetes mellitus Met-formin using in Sulaimani governorate/Kurdistan region of Iraq. Journal

- of Kurdistan Board of Medical Specialties. 2020;6(1).
- [15] Atabi DF, Qasim AH, Kareem Mohammed SA, Omran Al-Saadawi AI. Association of Metformin Use with Vitamin B12 Deficiency in Iraqi Patients with Type II Diabetes Mellitus. Indian Journal of Forensic Medicine & Toxicology. 2021;15(3):4729.
- [16] Jeetendra S, Tushar B. Metformin use and vitamin B ₁₂ deficiency in patients with type-2 diabetes mellitus. MVP Journal of Medical Sciences. 2016;3(1):67-70.
- [17] Khan A, Shafiq I, Shah MH. Prevalence of vitamin B_{12} deficiency in patients with type II diabetes mellitus on metformin: a study from Khyber Pakhtunkhwa. Cureus. 2017;9(8).
- [18] Krishnan GD, Zakaria MH, Yahaya N. Prevalence of Vitamin B₁₂ Deficiency and its Associated Factors among Patients with Type 2 Diabetes Mellitus on Metformin from a District in Malaysia. Journal of the ASEAN Federation of Endocrine Societies. 2020;35(2):163.
- [19] Romero JMC, Lozano JMR. Vitamin B_{12} in type 2 diabetic patients treated with metformin. Endocrinología y Nutrición (English Edition). 2012;59(8):487-90.
- [20] Sherwani SI, Khan HA, Ekhzaimy A, Masood A, Sakharkar MK. Significance of HbA1c test in diagnosis and prognosis of diabetic patients. Biomarker insights. 2016;11:BMI. S38440.
- [21] Zhao H, Zhen Y, Wang Z, Qi L, Li Y, Ren L, et al. The relationship between vitamin D deficiency and glycated hemoglobin levels in patients with type 2 diabetes mellitus. Diabetes, Metabolic Syndrome and Obesity: Targets and Therapy. 2020;13:3899.

[22] Ko S-H, Ko S-H, Ahn Y-B, Song K-H, Han K-D, Park Y-M, et al. Association of vitamin B₁₂ deficiency and metformin use in patients with type 2 diabetes. Journal of Korean medical science. 2014;29(7):965-72. [23] Carrizzo A, Izzo C, Oliveti M, Alfano A, Virtuoso N, Capunzo M, et al. The main determinants of diabetes mellitus vascular complications: endothelial dysfunction and platelet hyperaggregation. International journal of molecular sciences. 2018;19(10):2968.

[24] Lata Kanyal M, Mujawar A. Status of vitamin B_{12} in type 2 diabetes mellitus patients taking metformin based oral hypoglycemic agent-a cross sectional study. Indian Journal of Basic and Applied Medical Research. 2019;1(9):18-26.

[25] Vashi P, Edwin P, Popiel B, Lammersfeld C, Gupta D. Methylmalonic acid and homocysteine as indicators of vitamin B_{12} deficiency in cancer. PLoS One. 2016;11(1):e0147843.

[26] Serra MC, Kancherla V, Khakharia A, Allen LL, Phillips LS, Rhee MK, *et al.* Longterm metformin treatment and risk of peripheral neuropathy in older Veterans. Diabetes research and clinical practice. 2020;170:108486.

[27] Adams J, Clark J, Ireland J, Kesson C, Watson W. Malabsorption of vitamin B ₁₂ and intrinsic factor secretion during biguanide therapy. Diabetologia. 1983;24(1):16-8.

[28] Akinlade K, Agbebaku S, Rahamon S, Balogun W. Vitamin B₁₂ levels in patients with type 2 diabetes mellitus on metformin. Annals of Ibadan postgraduate medicine. 2015;13(2):79-83.

[29] Cho NH, Colagiuri S, Distiller L, Dong B, Dunning T, Gadsby R, *et al.* International Diabetes Federation: Global guideline for managing older people with type 2 diabetes. Brussels, Belgium: International Diabetes Federation, 2013.

[30] Irons BK, Minze MG. Drug treatment of type 2 diabetes mellitus in patients for whom metformin is contraindicated [Corrigendum]. Diabetes, Metabolic Syndrome and Obesity: Targets and Therapy. 2017;10:457-8.

تحديد انتشارنقص فيتامين \mathbf{B}_{12} في مرضى السكري (النوع الثاني) اللذين يعالجون بالعقار مين

ته لار محمد رقيب حسام الدين ١، د. رنان قرداغ بولص ١، د نوشيروان صادق محمد ٦

الملخص

خلفية الدراسة: يعتبر مرض السكري من النوع الثاني مشكلة صحية عامة شائعة في عملية التمثيل الغذائي. يزيد العلاج المستمر بالميتفورمين من مخاطر نقص فيتامين B_{12} وعواقبه الطبية على مرضى السكري من النوع الثاني.

اهداف الدراسة: للكشف عن انتشار نقص فيتامين B_{12} في الدم في مرضى السكري من النوع الثاني الذين تم علاجهم بالميتفور مين أو بدونه.

المرضى والطرائق: اشتملت الدراسة على ٢٠٠ حالة (١٠٠ مريض و ١٠٠ مجموعة ضابطة) استوفت المعايير الأساسية للدراسة. تم إجراء استبيان كامل وقياس لمستوى فيتامين B_{12} في الدم. يُعرَّف نقص فيتامين P_{13} بأنه P_{13} جزء من الغرام مل في مصل الدم.

النتائج: تم التعرف على نقص فيتامين B_{12} في مصل الدم في 8.1٪ من المرضى (العدد = 8.1) ، بينما لم يكن لمستويات HbA1c أي تأثير على مستوى فيتامين B_{12} في المصل للمرضى المعالجين بالميتفورمين بجرعة اغم بوم ، أظهر فرقًا كبيرًا مع هؤلاء المرضى الذين ليس لديهم تاريخ من استخدام الميتفورمين.

الاستنتاجات: يرتبط المستوى المنخفض من فيتامين B_{12} في مصل الدم بأستخدام دواء الميتفورمين لفترات اطول وجرعة اعلى.

الكلمات المفتاحية: مرض السكري نمط-٢، ميتفورمين عوز فيتامين ب١٢ في المصل

البريد الالكتروني: talarnaqshbandi@yahoo.com

تاریخ استلام البحث: ۷ نیسان ۲۰۲۲

تاريخ قبول البحث: ١٠ آيار ٢٠٢٢

٢٠١ المجلس الكردستاني الاعلى للاختصاصات الطبية – اربيل - العراق تقسم علم الامراض- كلية الطب - جامعة هةولير الطبية – اربيل - العراق