

# 

**Citation:** Yazdani M, Rouse MN, Steffenson BJ, Bajgain P, Patpour M, Johansson E, et al. (2023) Developing adapted wheat lines with broadspectrum resistance to stem rust: Introgression of *Sr59* through backcrossing and selections based on genotyping-by-sequencing data. PLoS ONE 18(10): e0292724. https://doi.org/10.1371/journal. pone.0292724

Editor: Pramod Prasad, ICAR - Indian Institute of Wheat and Barley Research, INDIA

Received: July 6, 2023

Accepted: September 26, 2023

Published: October 12, 2023

**Peer Review History:** PLOS recognizes the benefits of transparency in the peer review process; therefore, we enable the publication of all of the content of peer review and author responses alongside final, published articles. The editorial history of this article is available here: https://doi.org/10.1371/journal.pone.0292724

**Copyright:** This is an open access article, free of all copyright, and may be freely reproduced, distributed, transmitted, modified, built upon, or otherwise used by anyone for any lawful purpose. The work is made available under the <u>Creative</u> Commons CC0 public domain dedication.

**Data Availability Statement:** All relevant data are within the paper.

RESEARCH ARTICLE

Developing adapted wheat lines with broadspectrum resistance to stem rust: Introgression of *Sr59* through backcrossing and selections based on genotyping-bysequencing data

Mahboobeh Yazdani<sup>1</sup>, Matthew N. Rouse<sup>2,3</sup>, Brian J. Steffenson<sup>3</sup>, Prabin Bajgain<sup>4</sup>, Mehran Patpour<sup>5</sup>, Eva Johansson<sup>1</sup>, Mahbubjon Rahmatov<sup>1</sup>\*

1 Department of Plant Breeding, Swedish University of Agricultural Sciences, Alnarp, Sweden, 2 United States Department of Agriculture, Agricultural Research Service, Cereal Disease Laboratory, St. Paul, MN, United States of America, 3 Department of Plant Pathology, University of Minnesota, St. Paul, MN, United States of America, 4 Department of Agronomy and Plant Genetics, University of Minnesota, St. Paul, MN, United States of America, 5 Department of Agroecology, Aarhus University, Slagelse, Denmark

\* Mahbubjon.Rahmatov@slu.se

# Abstract

Control of stem rust, caused by Puccinia graminis f.sp. tritici, a highly destructive fungal disease of wheat, faces continuous challenges from emergence of new virulent races across wheat-growing continents. Using combinations of broad-spectrum resistance genes could impart durable stem rust resistance. This study attempted transfer of Sr59 resistance gene from line TA5094 (developed through CSph1bM-induced T2DS-2RL Robertsonian translocation conferring broad-spectrum resistance). Poor agronomic performance of line TA5094 necessitates Sr59 transfer to adapted genetic backgrounds and utility evaluations for wheat improvement. Based on combined stem rust seedling and molecular analyses, 2070 BC<sub>1</sub>F<sub>1</sub> and 1230 BC<sub>2</sub>F<sub>1</sub> plants were derived from backcrossing BAJ#1, KACHU#1, and REEDL-ING#1 with TA5094. Genotyping-by-sequencing (GBS) results revealed the physical positions of 15,116 SNPs on chromosome 2R. The adapted genotypes used for backcrossing were found not to possess broad-spectrum resistance to selected stem rust races, whereas Sr59-containing line TA5094 showed resistance to all races tested. Stem rust seedling assays combined with kompetitive allele-specific PCR (KASP) marker analysis successfully selected and generated the BC<sub>2</sub>F<sub>2</sub> population, which contained the Sr59 gene, as confirmed by GBS. Early-generation data from backcrossing suggested deviations from the 3:1 segregation, suggesting that multiple genes may contribute to Sr59 resistance reactions. Using GBS marker data (40,584 SNPs in wheat chromosomes) to transfer the recurrent parent background to later-generation populations resulted in average genome recovery of 71.2% in BAJ#1\*2/TA5094, 69.8% in KACHU#1\*2/TA5094, and 70.5% in REEDLING#1\*2/ TA5094 populations. GBS data verified stable Sr59 introgression in BC<sub>2</sub>F<sub>2</sub> populations, as evidenced by presence of the Ph1 locus and absence of the 50,936,209 bp deletion in CSph1bM. Combining phenotypic selections, stem rust seedling assays, KASP markers,

**Funding:** For this research financial support obtained from the Swedish Research Council Vetenskapsrådet and FORMAS. There was no involvement of the funding agencies in the study's design, the collection and analysis of data, the decision to publish, or the preparation of the manuscript.

**Competing interests:** There are no competing interests among the author.

and GBS data substantially accelerated transfer of broad-spectrum resistance into adapted genotypes. Thus, this study demonstrated that the *Sr59* resistance gene can be introduced into elite genetic backgrounds to mitigate stem rust-related yield losses.

## Introduction

Wheat (Triticum aestivum L.) is an important source of calories and protein in the daily human diet world-wide [1]. Due to the current rapid growth in the global population, a 60% increase in wheat production will be necessary in order to maintain its current share of the human diet by 2050 [2]. Wheat yield will need to be increased by at least 2% each year to meet this demand, a target that is currently not being attained [3]. The major constraints to achieving the necessary yield increase are biotic and abiotic stresses that impair crop performance, with rust diseases in particular having the potential to cause yield losses in severe outbreaks. Among these diseases, stem rust (caused by the fungus *Puccinia graminis* f. sp. *tritici* (*Pgt*)) is a major threat to wheat production across many regions of the world, because it is capable of causing severe yield loss [4]. Although fungicide application can effectively manage stem rust, it is associated with drawbacks such as high costs, significant environmental impact, and negative effects on human health [5]. Hence, genetic resistance is the most economical and environmentally sustainable control measure to protect wheat yields from the threat of stem rust. The frequent emergence of new Pgt races is a major challenge to success in breeding resistance to this pathogen in wheat. An example of this is emergence of the Ug99 race group, which is capable of overcoming all known and extensively deployed stem rust (Sr) resistance genes, including Sr24, Sr31, Sr36, and SrTmp. This constant adaptation of the pathogen has increased concerns about global epidemics [6, 7].

Other widely virulent *Pgt* races, such as TRTTF, TKTTF, TTRTF, TTKST, PRCTM, and TTKTT, have been found to possess additional virulence combinations, including virulence to Sr22+Sr24, Sr24+Sr31, Sr13b+Sr35+Sr37, and Sr24+Sr31+SrTmp genes [8–10]. The emergence of these novel races and their spread into Europe is alarming, since stem rust disease has largely been absent for nearly 60 years [11–13]. Moreover, a high proportion of cultivars grown in Europe are susceptible to these emerging races, e.g., ~80% of wheat cultivars currently grown in the United Kingdom are susceptible to race TKTTF [11], while resistance genes such as Sr24, Sr31, and Sr38, present in German wheat cultivars are limited in their effectiveness against these novel races of Pgt [14]. Of the currently known and described wheat Sr genes, 35 out of 73 derive from the primary gene pool of wheat and the majority of these do not confer broad-spectrum resistance [4]. Until recently, the Sr31 resistance gene was considered highly effective in conferring broad-spectrum resistance against all Pgt races, and was introduced into many wheat cultivars over the past 30 years [7].

Rye (*Secale cereale* L., 2n = 14), belonging to the tertiary gene pool of wheat, is an important source of genes that can be used for increasing bread wheat resistance to both abiotic and biotic stresses [15]. For instance, *Sr27*, *Sr31*, *Sr1RS*<sup>Amigo</sup>, *SrSatu*, *Sr50*, and *Sr59* are important stem rust resistance genes that have been introduced into wheat from rye, and several of these genes have been proven to confer broad-spectrum resistance [16–19]. However, introgression of genes from wild relatives into wheat relies on meiotic recombination, which is complicated between rye and bread wheat. Hexaploid bread wheat (*Triticum aestivum* L., 2n = 6x = 42, AABBDD) was derived from *T. urartu* (2n = 2x = 14, AA), *Aegilops sp.* (2n = 2x = 14, BB), and *Ae. tauschii* (2n = 2x = 14, DD) through spontaneous interspecific crosses. Allohexaploid wheat behaves as a diploid during meiosis [20], due to the presence of *pairing homoeologous* 

(*Ph*) loci that strictly control pairing homology during meiosis. Two major *Ph* loci (*Ph1* and *Ph2*, residing on chromosome 5BL and 3DS, respectively) control homoeologous recombination in wheat [20, 21]. Deletion of the *Ph1* locus (*ph1b* in hexaploid and *ph1c* in tetraploid wheat) results in homoeologous recombination [22, 23]. As a result, a Chinese Spring line mutated at the *ph1b* locus (CSph1bM) has been used effectively to induce recombination between wheat and alien chromosomes [24]. Many broad-spectrum resistance genes have been transferred using CSph1bM, including *Sr32* from *Ae. speltoides* [24], *Sr39* from *Ae. speltoides* [25], *Sr47* from *Ae. speltoides* [26], *Sr53* from *Ae. geniculata* [27], *Sr43* from *Thinopyrum ponticum* [28], *Sr47* from *Ae. speltoides* [26], *Sr53* from *Ae. geniculata* [27], *Sr59* from *S. cereale* [16], and *Yr83* from *S. cereale* [29]. Line CSph1bM has also been used to transfer genes other than those for wheat resistance, e.g., end-use quality has been improved by recombining the *Sec-1* (secalin) allele on the 1RS chromosome arm in wheat lines [30].

A large number of wheat-rye introgression lines were developed in the 1980s-2000s by the late Professor Arnulf Merker at the Swedish University of Agricultural Sciences [31, 32]. Some of these lines were used in field and greenhouse screenings to identify the line 'SLU238' [2R (2D) wheat-rye disomic substitution], which was found to confer broad-spectrum resistance to all *Pgt* races tested [33]. TA5094, a line derived from 'SLU238', has since been shown to possess a T2DS-2RL Robertsonian translocation with a stem rust resistance gene designated *Sr59* [16]. Due to the lack of acceptable agronomic performance in TA5094 based on the CSph1bM background, there is an urgent need to transfer this gene to a more suitable genetic background and evaluate its potential use in wheat resistance breeding. This paper describes transfer and subsequent evaluation of *Sr59* to agronomically suitable genetic background derived lines through: 1) marker-assisted backcross breeding; 2) stem rust seedling assessment; 3) background selection; and 4) physical mapping of the *Sr59* resistance gene on chromosome 2RL.

# Materials and method

#### Plant materials and stem rust seedling evaluations in parental lines

TA5094 was derived from a cross between CSph1bM and line SLU238 [a 2R (2D) wheat-rye disomic substitution], and has been defined as a T2DS·2RL translocation containing the *Sr59* resistance gene [16]. In the present study, three spring bread wheat cultivars (BAJ#1, KACHU#1, and REEDLING#1), kindly provided by Dr. Ravi Singh (International Maize and Wheat Improvement Center (CIMMYT), El Batan, Mexico), were used as recurrent parents and crossed with TA5094. The resulting progeny were evaluated by seedling tests for stem rust reaction, molecular marker analysis, kompetitive allele specific PCR [KASP] markers, and genotyping by sequencing [GBS], with the four lines TA5094, CSph1bM, SLU238, and Chinese Spring (CSA) used as controls. The selected parental lines and controls were initially tested with the *Pgt* races TTTTF (isolate 01MN84A-1-2), TTTTF (isolate RU118b/16), QTHJC (C25; isolate 1541), TPMKC (C53; isolate 1373), RKQQC (C35; isolate 1312), RCRSC (isolate 77ND82A), TTRTF (isolate IT14a/16), TKTTF (isolate 13ETH60), TKTTF (isolate IQ115a/14 and isolate SE27121), TTKTT (isolate 14KEN58-1), TTKSK (isolate 04KEN156/04), TTKST (isolate 06KEN19v3), TTTSK (isolate 07KEN24-4), JRCQC (08ETH03-1), TRTTF (isolate 06YEM34-1), and LTBDC (Australian *Pgt* race 98–1,2,3,5,6).

# Population development, stem rust seedling evaluations, and molecular marker analysis

The F<sub>1</sub> plants obtained from crosses between line TA5094 and the recurrent parents (BAJ#1, KACHU#1, and REEDLING#1) were backcrossed to each of the corresponding recurrent

parents, generating  $BC_1F_1$  seeds. A total of 2,070  $BC_1F_1$  plants were assessed for their seedling responses to Pgt race TTTTF (isolate 01MN84A-1-2), in trials at the USDA-ARS Cereal Disease Laboratory and University of Minnesota using a previously described stem rust seedling assay [34, 35]. For each recurrent parent, 94 resistant BC<sub>1</sub>F<sub>1</sub> plants were selected (i.e., in total 282 plants) and analyzed for the presence of Sr59 by use of three KASP markers: KASP\_2RL\_c25837C1, KASP\_2RL\_c21825C1, and KASP\_2RL\_c20194C2 [16]. Based on the results of KASP marker analysis, BC1F1 plants with Sr59 were selected and used for backcrossing to produce  $BC_2F_1$  plants. The backcross generated 1,230  $BC_2F_1$  plants, which were assessed against Pgt race TTTTF. Resistant plants were selected and tested for the presence of Sr59 with the three KASP markers. Plants carrying Sr59 were selfed to produce the BC<sub>2</sub>F<sub>2</sub> generation, which resulted in a total of 846 families (from all recurrent parents). These families were again evaluated against Pgt race TTTTF and resistant plants were selected and checked with the three KASP markers. The BC<sub>2</sub>F<sub>2</sub> generation was also evaluated using race TTKSK, and the pattern of segregation was analyzed. From the  $BC_2F_2$ , additional generations ( $BC_2F_3$ ,  $BC_2F_4$ , and  $BC_2F_5$ ) were created through selfing, 20 plants from each generation were selected based on the seedling response to race TTTTF, and presence of Sr59 was validated by KASP markers. In addition,  $10-15 \text{ BC}_2\text{F}_4$  and  $\text{BC}_2\text{F}_5$  plants from each family were tested for their seedling response to races TTKSK, TTTSK, and TRTTF. The BC<sub>2</sub>F<sub>5</sub> families were also assessed against races TPMKC, QTHJC, RKQQC, and RCRSC. The segregation pattern data were assessed using chi-square ( $\chi^2$ ) analysis.

#### Genotyping and data analysis

The population was genotyped using GBS as described previously [36]. Tissue sampling and DNA extraction were carried as described previously [37]. Approximately 10 cm of young leaf tissue from each of the donor parents (TA5094 and CSph1bM), recurrent parents, and a total of 128 selected  $BC_2F_2$  plants (from all three recurrent parents) were collected in a 96-well tissue collection plate. Genomic DNA was isolated using the Qiagen BioSprint 96 instrument and the associated Qiagen BioSprint DNA Plant kit (https://www.qiagen.com/us/products/ discovery-and-translational-research/dna-rna-purification/dna-purification/genomic-dna/ biosprint-96-dna-plant-kit/#orderinginformation). DNA sequencing libraries were prepared and sequenced at the University of Minnesota Genomics Center. In brief, the isolated DNA was quantified with PicoGreen for GBS genotyping and normalized to 20 ng/µL. The GBS libraries were prepared in 96-plex using two restriction enzymes: a rare cutter PstI (5'-CTGCAG-3') and a frequent cutter *MspI* (5'-CCGG-3') with a common reverse adapter ligated [36, 38]. Libraries were sequenced on Illumina HiSeq2500 (Illumina, San Diego, CA, USA). Sequences obtained in the FASTQ files were passed through a quality filter of Q > 30and then de-multiplexed to obtain reads for each individual. Thereafter, the GBS reads were aligned to the International Wheat Genome Sequencing Consortium (IWGSC) Reference Sequence v1.0 (RefSeq v1.0) assembly and Rye Genome Sequencing Consortium Reference Sequence, using the Burrow-Wheelers Alignment tool (BWA) v0.7.4 [39]. Marker discovery, i.e., identification of SNPs, was accomplished using Samtools+Bcftools [40]. SNPs with minor allele frequency (MAF) <5% and more than 20% missing data were removed. After processing, 40,584 SNP markers for wheat and 15,116 SNP markers for chromosome 2R were retained for further analyses. Allele frequencies and genetic relationship between donor and recurrent parental lines were calculated using TASSEL v5.2.65 [41]. Principal component analysis (PCA) was performed using the function 'prcomp' in R 4.0.2. MapChart 2.2 (https://www.wur.nl/en/ show/mapchart.htm) was used to draw physical maps.

#### Selection of plants for recovery of recurrent parents

Progeny lines were selected based on their phenotypic and genomic similarity to the recurrent parents and used in the next backcross generation. The phenotypic parameters of each backcross generation ( $BC_1F_1$  and  $BC_2F_1$ ) were evaluated in the greenhouse, to determine whether the plants were similar to the recurring parents based on their height, tillering, heading date, flowering, spike characteristics (with or without awns), seed fertility, and maturity day. Background selection for alleles similar to those of the recurrent parents was then performed on the  $BC_2F_2$  generation, using GBS markers distributed across all 42 wheat and the 2R rye chromosomes. Next, individual plants from each generation ( $BC_2F_3$  to  $BC_2F_6$ ) were carefully selected based on highest phenotypic and genotypic similarities to the recurrent parents, ensuring consistent inheritance of desired traits across generations.

 $BC_2F_7$  and  $BC_2F_8$  lines resistant to races TTTTF and TTKSK were sown on the field of Lantmännen Research Station in Svalöv (55.925621°N, 13.096742°E) for phenotyping evaluations. In one replicate field evaluation, these lines were sown in small plots to assess phenotypic traits compared with the recurrent parents. Data were collected on characteristics such as number of days to 50% flowering and maturity, plant height, tillering, lodging, susceptibility to diseases (e.g., rusts, powdery mildew, septoria, FHB, etc.), and grain color.

#### Results

#### Stem rust seedling response in the parental lines

Seventeen *Pgt* races were used to evaluate the seedling response of parental lines to stem rust. The results revealed that SLU238 and TA5094 were broadly resistant, exhibiting infection types (ITs) of; 1 to 1+2- to all races in this experiment (Table 1). The recurrent parents (BAJ#1, KACHU#1, and REEDLING#1) were found to be susceptible to several of the *Pgt* races and exhibited ITs of 3+4 to races TTTTF (USA and Russia), TTKTT, TTRTF, TTKSK, TTTSK, and TRTTF (Table 1). For races RKQQC, RCRSC, TKTTF (Sweden, Iraq, Ethiopia), LTBDC (Australian *Pgt* race 98–1,2,3,5,6), QTHJC, and TPMKC, recurrent parents had ITs ranging from 0 to 11+ (Table 1). CSph1bM and CSA were highly susceptible to all 17 *Pgt* races tested, indicating that no resistance genes were present in these two lines (Table 1). Based on the virulence profile of the different *Pgt* races, REEDLING#1, BAJ#1, and KACHU#1 were postulated to carry resistance genes *Sr11* and *Sr38* (Table 1).

#### Stem rust seedling evaluations and marker-assisted backcrossing

Evaluation of the BC<sub>1</sub>F<sub>1</sub> and BC<sub>2</sub>F<sub>1</sub> populations using race TTTTF suggested presence of a major resistance gene following crossbreeding with BAJ#1 (Table 2). The P-values for all other BC<sub>1</sub>F<sub>1</sub> and BC<sub>2</sub>F<sub>1</sub> populations resulting from these crosses were <0.05, indicating a segregation pattern deviating from the expected 1:1 ratio. Such deviation suggests potential segregation distortion or the involvement of more than one major gene in resistance. However, the segregation ratio was close to 3:1 (P>0.05) for the BC<sub>2</sub>F<sub>2</sub> populations from the backcrosses to BAJ#1 and REEDLING#1 (Table 2), indicating a single dominant major resistance gene. To verify presence of *Sr59* in plants that were selected for further generations, a number of resistant plants from each of the BC<sub>1</sub>F<sub>1</sub>, BC<sub>2</sub>F<sub>1</sub>, and BC<sub>2</sub>F<sub>2</sub> populations were selected and genotyped with three KASP markers (Table 2). Plants found to contain the gene were transplanted for backcrossing and selfing (Table 2). The BC<sub>2</sub>F<sub>2</sub> populations were also phenotyped with race TTKSK, which resulted in a significant deviation from the expected 3:1 segregation ratio (P<0.01). Instead, the segregation ratio was closer to 14:2 (P>0.05), suggesting presence of a major gene plus one or more additional genes co-acting with the major gene. The BC<sub>2</sub>F<sub>4</sub> and

Parental line										~									
	TTTF USA	TTRTF Italy	TTTF Russia	TKTTF + <i>Sr25</i> Iraq	TTTTF TKTTF TTKTT Russia +5r25 Rwanda Iraq	QTHJC USA	TPMKC USA	RKQQC USA	RKQQC RCRSC USA USA	TKTTF Sweden	TKTTF Ethiopia	TTKSK Kenya	TTTSK Kenya	TTKST Kenya	JRCQC Ethiopia	TRTTF Yemen		LTBDC Gene Australia postulation	Spike phenotype
CSph1bM	4	4	4	4	4	4	3+	4	4	4	4	4	4	4	4	4	4	None	Awnless
CSA	4	4	4	4	4	4	3+	4	4	4	4	4	4	4	4	4	4	None	Awnless
SLU238	1+2-	;1	11+	11+	;1	-11-	11 +	11+	;11-	11+	11+	;1-	;1-	;1-	11+	;11+	11 +	Sr59	Awnless
TA5094	1+2-	;1	11+	1+	;1	11-	11+	11+	11+	11+	11+	;1-	;1-	;1-	11+	;11+	11 +	Sr59	Awnless
BAJ#1	4	4	4	;1-	4	;0	11 +	;0	11-	;1-	11+	4	4	4	N.A.	4	22-	Sr11+Sr38	Awn
KACHU#1	4	4	4	;1-	3+	11+	-11	;0	;1-	;1-	;1-	4	4	4	N.A.	4	11 +	Sr11+Sr38	Awn
REEDLING#1	4	4	4	;1-	4	;	-11-	;0	;1-	;1-	11+	4	4	4	N.A.	4	11+	Sr11+Sr38	Awn
N.A.–Not available. Infection types observed based on 0–4	able. Infé	sction tyl	pes obser	rved base		cale [35].	Plants wit	th infectic	in types; 0	) to 22- w	ere consid	ered resis	tant, whi	le plants	with infec	tion type	s 3–4 were	scale [35]. Plants with infection types, 0 to 22- were considered resistant, while plants with infection types 3-4 were considered	

https://doi.org/10.1371/journal.pone.0292724.t001 susceptible.

PLOS ONE

Cross	Generation	Pgt rac Resistant	e TTTTF Susceptible	χ2	P-value	No. of plants for KASP analysis	No. of transplanted plants	Selected plants for GBS	Expected phenotypes for selection
BAJ#1*1/TA5094	BC <sub>1</sub> F <sub>1</sub>	265	195	10.65	0.001	94	40	-	Awn and short height*
BAJ#1*2/TA5094	BC <sub>2</sub> F <sub>1</sub>	135	155	1.37	0.24	94	40	-	Awn and short height
BAJ#1*2/TA5094	BC <sub>2</sub> F <sub>2</sub>	180	66	0.65	>0.1	40	32	32	Awn and short height
KACHU#1*1/ TA5094	BC <sub>1</sub> F <sub>1</sub>	380	310	7.1	0.007	94	40	-	Awn and short height
KACHU#1*2/ TA5094	BC <sub>2</sub> F <sub>1</sub>	235	195	4.35	0.036	94	40	-	Awn and short height
KACHU#1*2/ TA5094	BC <sub>2</sub> F <sub>2</sub>	215	35	24.2	< 0.001	40	30	30	Awn and short height
REEDLING#1*1/ TA5094	BC <sub>1</sub> F <sub>1</sub>	520	400	15.65	< 0.001	94	40	-	Awn and short height
REEDLING#1*2/ TA5094	BC <sub>2</sub> F <sub>1</sub>	278	232	4.14	0.041	94	40	-	Awn and short height
REEDLING#1*2/ TA5094	BC <sub>2</sub> F <sub>2</sub>	432	127	2.32	>0.1	80	66	66	Awn and short height

Table 2. Crossing, backcrossing, and selection procedures with Pgt race TTTTF, KASP markers, and phenotyping selection in BC<sub>1</sub>F<sub>1</sub> and BC<sub>2</sub>F<sub>1</sub> populations.

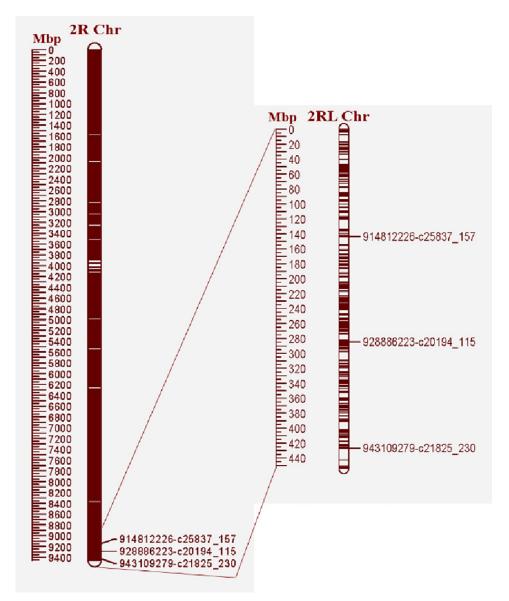
\*Selection based on height ranging from 95 to 100 cm. Infection types observed based on 0-4 scale [35]. KASP markers were used to validate the presence of Sr59 [16].

https://doi.org/10.1371/journal.pone.0292724.t002

 $BC_2F_5$  populations, obtained through assessments against race TTTTF and subjecting selected resistant plants to KASP genotyping, showed a similar high level of resistance (IT; 1- to; 11+) against races TTTSK, TTKST, and TRTTF as seen in their resistant parental lines (Table 1), indicating successful transfer of *Sr59* to the later generations. The  $BC_2F_5$  families also displayed similar responses (IT; 01- to; 11+) as SLU238 and TA5094 when evaluated against races TPMKC, QTHJC, RKQQC, and RCRSC.

#### GBS genotyping and physical location of Sr59 on the 2R chromosome

Through alignment of raw GBS reads against the rye line 'Lo7' (International Rye Genome Sequencing Consortium (IRGSC)) reference genome), followed by filtering to remove SNPs with missing values  $\leq$  20% and minor allele frequency (MAF)  $\geq$  5%, the physical positions of the 15,116 SNPs obtained were mapped to chromosome 2R at 347,694 bp to 945,773,747 bp (Fig 1). In Fig 2B, the physical positions of the 15,116 SNPs from GBS (rye alleles) are shown in red color, whereas blue color indicates the presence of wheat alleles when mapping the BC<sub>2</sub>F<sub>2</sub> populations. The physical positions of three KASP markers (c20194\_115, c25837\_157, and c21825\_230) and the GBS results showed that Sr59 was located in the 2RL segment (Fig 1). The three KASP markers were also used to track the Sr59 introgression into the recurrent parent's background through the crossing scheme utilized in the present study. BLASTN searches of the three KASP markers against IRGSC positioned the Sr59 resistance gene between 914,812,226 bp and 943,109,279 bp on chromosome 2RL (Fig 1). Presence of 2RL was also clearly verified in lines SLU238, SLU239, and TA5094, as demonstrated by the red color in Fig 2B, whereas 2D (wheat) was verified in BAJ#1, KACHU#1, REEDLING#1, CSA, CSph1bM, and susceptible lines (6-BAJ-S, 23-KACHU-S, 33-Reed-S, 35-Reed-S, and 45-Reed-S), as demonstrated by the blue color in Fig 2B. A strong association was observed between presence of the rye/wheat alleles determined by the GBS dataset and resistance (red color)/susceptibility (green color) reactions to race TTTTF and TTKSK (Fig 2A and 2C). Most of the  $BC_2F_3$  lines showed homozygosity (100% red color) for resistance to the TTTTF race, although some lines segregated (40% red and 60% green; Fig 2A). The reaction to race TTKSK was



**Fig 1. Location of the** *Sr59* **resistance gene on rye chromosome 2R, determined using GBS reads aligned to the rye line 'Lo7'.** Dark red denotes presence of physical SNPs, while white denotes absence of SNPs throughout the 2R chromosome. The trio of SNPs on 2RL correspond to the three KASP markers identified previously.

tested in the  $BC_2F_3$  lines, where the homozygous lines showed IT; 1 (100% red color), while the segregating lines showed; 1 to 3+4 (varying percentages of green and red color) (Fig 2C). The  $BC_2F_3$  lines are shown as 100% green color for both races (TTTTF and TTKSK) in Fig 2A and 2C. PCA analysis based on the results of the GBS data (15,116 SNPs on chromosome 2R) clustered the genotypes evaluated into five distinct clusters: A) SLU238, SLU239, and TA5094; B) The  $BC_2F_2$  population consists of recurrent parents harboring the 2RL chromosome proximate to SLU238 and TA5094; C)  $BC_2F_2$  population derived from recurrent parents carrying the 2RL chromosome; D) Recurrent parents (BAJ #1, KACHU #1, and REEDLING #1) and the susceptible  $BC_2F_2$  population without 2RL; and E) CSph1bM and CSA (Fig 3).

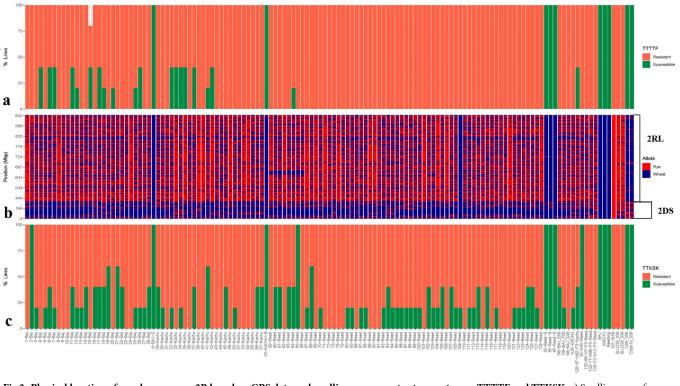


Fig 2. Physical location of rye chromosome 2R based on GBS data and seedling responses to stem rust races TTTTF and TTKSK. a) Seedling assay for race TTTTF in the  $BC_2F_3$  population, where red denotes resistance and green susceptibility; b) physical positions of the 15,116 SNPs from GBS reads in the  $BC_2F_2$  population, where red denotes the rye allele and dark blue the wheat allele; c) seedling assay for race TTKSK in the  $BC_2F_3$  population, where red denotes resistance and green susceptibility; b) physical positions of the  $BC_2F_3$  population, where red denotes resistance and green susceptibility; b) explicitly assay for race TTKSK in the  $BC_2F_3$  population, where red denotes resistance and green susceptibility.

https://doi.org/10.1371/journal.pone.0292724.g002

## Recovery of the recurrent parent (background selection)

To select lines that resembled their recurrent parents as much as possible (with the exception of the addition of *Sr59*), a total of 40,584 SNPs across all 21 chromosomes were used to identify the most suitable lines in the BC<sub>2</sub>F<sub>2</sub> population. Based on polymorphic SNPs, whole-wheat genome PCA identified five distinct clusters: 1) CSph1bM and CSA; 2) SLU238 and TA5094; 3) BC<sub>2</sub>F<sub>2</sub> BAJ#1 population; 4) BC<sub>2</sub>F<sub>2</sub> KACHU#1 population; and 5) BC<sub>2</sub>F<sub>2</sub> REEDLING#1 population (Fig 4). The PCA results showed that most of the BC<sub>2</sub>F<sub>2</sub> of a recurrent parent clustered at the same plot, indicating genomic recovery of the recurrent parent genome. As shown in Table 3, percentage genome recovery for the recurrent parents ranged from 66% to 75% across the three BC<sub>2</sub>F<sub>2</sub> populations. The plants with the highest recurrent parent genome recovery and carrying *Sr59* were selected to generate homozygous lines through selfing.

#### Phenotypic selection in greenhouse and field conditions

Besides using SNPs to produce lines resembling recurrent parental lines, selection was carried out in greenhouse and field evaluations with plant height and awns/awnless spikes being key phenotypic characters considered during crossing and backcrossing, as these characters differed between SLU238 and TA5094 compared with the recurrent parents, BAJ#1, KACHU#1, and REEDLING#1 (Table 2). Thus, 40 BC<sub>1</sub>F<sub>1</sub> plants with maximum phenotypic similarity to the recurrent parents were used for developing the BC<sub>2</sub>F<sub>1</sub> population. In BC<sub>2</sub>F<sub>2</sub> to BC<sub>2</sub>F<sub>6</sub> populations, plants were selected based on four characteristics: plant height, awns/awnless, days to maturity, and seed fertility. BC<sub>2</sub>F<sub>7</sub> lines showing a homozygous resistance reaction to *Pgt* race

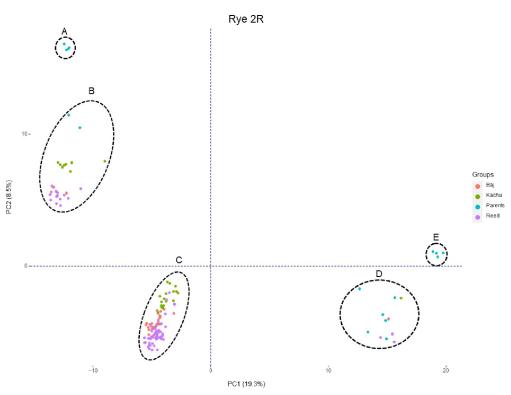
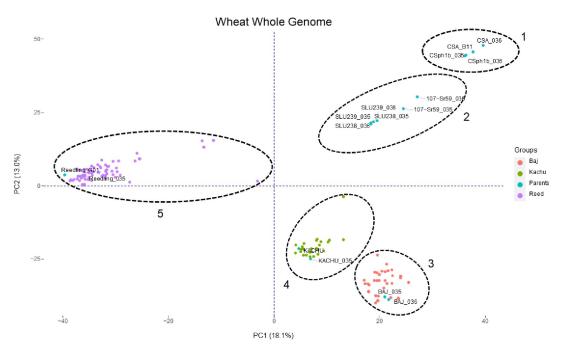


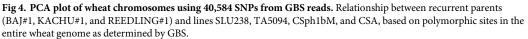
Fig 3. PCA plot of rye chromosome 2R using 15,116 SNPs from GBS reads. A) Resistant parental lines (SLU238, SLU239, and TA5094) with chromosome 2R; B)  $BC_2F_2$  population comprising recurrent parents carrying chromosome 2RL close to SLU238 and TA5094; C)  $BC_2F_2$  population derived from recurrent parents carrying the chromosome 2RL segment; D) recurrent parents (BAJ #1, KACHU #1, and REEDLING #1) and the susceptible  $BC_2F_2$  population without chromosome 2RL; E) lines CSph1bM and CSA.

TTTTF and positive KASP marker data were sown in the field in 2020. The following phenotypic parameters were considered when selecting single plants in the field in 2020: plant stand, tillering, plant height, awns/awnless spikes, lodging, days to maturity, and seed fertility. Following the phenotypic analysis described above,  $BC_2F_8$  populations were sown in the greenhouse and selfed to produce another generation, and  $BC_2F_9$  populations were planted in the field in spring 2021 to select plants whose phenotypic similarity to the recurrent parents was greatest. The three KASP markers (c20194\_115, c25837\_157, and c21825\_230) were used again to verify presence of the *Sr59* resistance gene in the individual  $BC_2F_7$  to  $BC_2F_9$  plants.

#### Ph1 allele status

A BLAST search against the IWGSC reference sequence v1.0 resulted in 2,050 GBS SNPs annotated in the range 16,637–712,890,017 bp on chromosome 5B (Fig 5). Furthermore, a deletion breakpoint of 50,936,209 bp (51 Mb), located from 396,630,846 bp to 447,567,055 bp, was detected in line CSph1bM, indicating the position of the *Ph1* locus on the 5B chromosome (Fig 5). The GBS data also revealed presence of the *Ph1b* deletion in TA5094 and two BC<sub>2</sub>F<sub>2</sub> populations (31-Kachu and 34-Kachu), whereas it was not detected in the other BC<sub>2</sub>F<sub>2</sub> populations, SLU238, CSA, or the recurrent parents. These results show that most of the BC<sub>2</sub>F<sub>2</sub> populations carry the *Ph1* allele, and that the status of 2DS.2RL (and thus the introgression of *Sr59* into the wheat genetic background of the recurrent parents) is stable.





### Discussion

In this study, the *Sr59* stem rust resistance gene was transferred, using TA5094 as a donor of rye chromatin, into three elite wheat lines, through marker-assisted backcrossing selection and stem rust seedling screening ( $BC_1F_1$  to  $BC_2F_5$ ). Seedling screening and KASP marker analysis allowed us to trace presence/absence of *Sr59* from the parental lines in all progeny through all generations. The use of high-throughput genomic tools, such as GBS, facilitated the application of a strong selection pressure that increased the probability of recovering the elite recurrent parent background genome, while at the same time preserving the translocation fragment 2DS.2RL containing *Sr59*. The GBS background selection accurately identified both the translocated 2DS.2RL and the deletion region on 5BL (*ph1b* deletion). *Sr59* contributed stable resistance, as demonstrated by seedling screening against multiple *Pgt* races and KASP marker analysis across all populations developed.

Thus our novel GBS- and marker-assisted method was able to eliminate the *ph1b* deletion while transferring *Sr59* into the genetic background of three widely adapted wheat cultivars (BAJ#1, KACHU#1, and REEDLING#1) from CIMMYT through backcrossing, and can ultimately produce wheat lines suitable for breeders. Initially, the *Sr59* resistance gene was selected

Table 3. Recurrent parent genome recovery in the BC<sub>2</sub>F<sub>2</sub> generation using 40,584 genome-wide SNPs.

Cross	Generation	Ge	enome recovered	1	Genome expected
		Minimum	Maximum	Average	
BAJ#1*2/TA5094	BC <sub>2</sub> F <sub>2</sub>	66.00%	74.60%	71.20%	87.50%
KACHU#1*2/TA5094	BC <sub>2</sub> F <sub>2</sub>	63.40%	74.20%	69.80%	87.50%
REEDLING#1*2/TA5094	BC <sub>2</sub> F <sub>2</sub>	66.2%	73.40%	70.50%	87.50%

https://doi.org/10.1371/journal.pone.0292724.t003

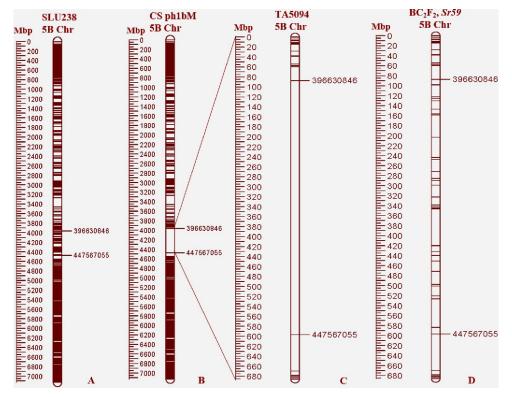


Fig 5. Status of the *Ph1* allele (*Ph1* deletion), determined using GBS reads aligned to the IWGSC wheat reference sequence v1.0. A) Line SLU238 depicting presence of the *Ph1* allele (SNPs) in chromosome 5B; B) deletion breakpoint in CSph1bM spans 50,936,209 bp, ranging from 396,630,846 bp to 447,567,055 bp; C) presence of the *Ph1b* deletion in TA5094 as revealed by GBS data; D)  $BC_2F_2$  populations demonstrating stable presence of the *Ph1* allele.

based on the stem rust seedling response and marker-assisted backcrossing selection. Previous studies have shown that two backcrossing generations can recover approximately 87.5% of the recurrent parent genome [41]. Use of a large backcrossing population is common practice to introgress resistance genes from an alien genome into an elite background [25]. Aside from marker-assisted backcrossing, we used GBS genotyping to select plants with the greatest amount of the recurrent parent genome. Average recurrent parent genome recovery of 71.2%, 69.8%, and 70.5% was observed in the  $BC_2F_2$  populations (Table 3). This fairly low recovery might be because of a less-than-optimal representation of 2DL in the GBS dataset, due to the fact that we started off with a 2DS.2RL translocation in the donor parent (Table 3). In GBS genotyping, the A and B genomes are reported to have the highest number of SNPs, while the D genome has the lowest number [42]. Evolutionary history and gene flow may be the reason for the poor D genome representation [43]. In previous studies, GBS has been found to be an inexpensive and robust approach for genotyping crop genomes, as it enables discovery of a high number of genome-wide markers, often SNPs [38]. Several studies have demonstrated that GBS detects small introgressions in wheat and barley [44, 45]. In the present, we study aligned GBS reads and located the physical positions of SNPs in wheat and 2R rye chromosomes based on the reference genome RefSeq v1.0 and the International Rye Genome Sequencing Consortium. In this alignment, GBS demonstrated the physical positions of 40,584 SNPs across the wheat genome and 15,116 SNPs for the 2R chromosome. Through this highthroughput genotyping procedure, it was possible to detect both translocation lines and nontranslocation lines in the BC<sub>2</sub>F<sub>2</sub> populations.

We also used PCA to visualize the grouping of lines based on their genetic relationship, i.e., based on the differences in 2RL segments transferred to the  $BC_2F_2$  progeny (Fig 3). Basically, the susceptible BC<sub>2</sub>F<sub>2</sub> plants and parental lines without chromosome 2R (i.e., CSph1bM, BAJ#1, KACHU#1, REEDLING#1) clustered with a positive PCA1 (Fig 3). Likewise, 24 BC<sub>2</sub>F<sub>2</sub> resistant plants grouped closely to the lines TA5094 and SLU238, indicating presence of the whole 2RL chromosome segment (Fig 3). Additionally, a total of 28 BC<sub>2</sub>F<sub>2</sub> resistant plants clustered differently, indicating that these lines most likely resemble each other as regards their genomic composition, for both wheat and rye genome segments (Fig 3). Some factors, such as chromosomal segment rearrangements, segmental duplications, and differences in recombination frequencies caused by genomic structural variations, may explain the marker orders observed in this short segment. The introgression of rye chromosomes into wheat genomes can result in structural changes and rearrangements, as the heterochromatin DNA of rye chromosomes can interfere with chromosome synapsis [2, 46]. There may have been chromosome rearrangements in the  $BC_2F_2$  population that resulted in a shorter 2RL segment than in the other 24 BC<sub>2</sub>F<sub>2</sub> lines. This study showed that the Sr59 resistance gene in the 2RL chromosome segment is stable for normal transmission through the male gamete, preventing segregation distortion in cultivar development. No segregation distortion was observed in any of the three populations evaluated, either for race TTTTF or for race TTKSK. However, previous studies have shown that segregation distortion is a common feature when alien chromosomes are introgressed in the wheat genome [25]. Development of chromosome-specific SNP markers covering target chromosomes and facilitating homologous recombination on chromosomes containing resistance genes can assist in tracking rye resistance genes within wheat more effectively by minimizing chromosome transfer and reducing the likelihood of linkage to undesirable alleles. Line SLU238 wheat-rye disomic substitution carrying 2R (2D) chromosome exhibits effective resistance to several virulent races of stem rust and has been used to develop 2DS.2RL wheat-rye translocation lines [16]. Substitution lines serve as bridging materials in the development of wheat-alien translocation lines [25]. By incorporating distinct alien chromosome segments with desired traits through chromosome translocations, linkage drag can be reduced [25, 28].

For the three KASP markers (c20194\_115, c25837\_157, and c21825\_230), BLASTN was used and their positions were mapped at 914,812,229 bp to 943,109,279 (28 Mb), as physically mapped in a previous study [16]. Based on the GBS reads, we observed a deletion spanning from 396,630,846 Mb to 447,567,055 Mb on chromosome 5B in TA5094 and two BC<sub>2</sub>F<sub>2</sub> plants (31-Kachu and 34-Kachu), indicating deletion of the CSph1bM allele. A deletion on the 5B chromosome was not detected in the other  $BC_2F_2$  plants, all carrying the *Ph1* allele, preventing true homology in pairing. New *ph1b* deletion-specific markers based on 90K SNPs have been developed to accurately identify the *ph1b* deletion region [47]. Successful cross-over between the wheat chromosome and its wild relatives is challenging, which is why CSph1bM mutants are recommended for inducing meiotic homoeologous recombination [23]. Several resistance genes, such as Sr32, Sr47, Sr39, Sr59, and Yr83 have been successfully transferred using CSph1bM mutants [16, 24, 25, 29]. This approach provides an effective means of introducing beneficial traits from wild relatives for wheat improvement. The Sr11 and Sr38 resistance genes were postulated to be present in three recurrent parents from CIMMYT (Table 1). The Sr11 and Sr38 resistance genes have previously been reported to be widely prevalent in wheat cultivars worldwide [48, 49], and the recurrent parents may carry both genes. Due to the limited agronomic performance of the CSph1bM mutant and the elimination of the ph1b allele in line TA5094, it is necessary to transfer Sr59 into adapted cultivars. Here, we successfully transferred Sr59 from TA5094 to the genetic background of the three cultivars BAJ#1, KACHU#1, and REEDLING#1. The progeny showed proven resistance to TTTTF (USA), TKTTF

(Ethiopia), QTHJC, TPMKC, RKQQC, RCRSC, TTKST, TTKSK, TTTSK, TRTTF, and LTBDC (Australian *Pgt* race 98–1,2,3,5,6). Following backcrossing, morphological and agronomic characteristics with the greatest similarity to the recurrent parents were considered. Other resistance genes such as *SrTA1662*, *Yr15*, and *Sr39* have been transferred in previous work using backcrossing to recover the recurrent parent phenotype [25, 50, 51]. In conclusion, *Sr59* offers broad-spectrum resistance to stem rust races, making it a valuable gene for wheat improvement, while the reliability of KASP markers for *Sr59* makes them suitable for marker-assisted selection of stem rust resistance in wheat breeding. These findings can facilitate further production of stem rust-resistant wheat cultivars, developed with *Sr59* resistance in their elite background, which can act as additional assets for improving wheat yields and preventing stem rust losses.

# Acknowledgments

We thank the University of Minnesota Genomics Center for its genotyping services and the University of Minnesota Supercomputing Institute for providing computational resources. We also acknowledge Lantmännen for hosting the field trial at their Research Station in Svalöv.

# **Author Contributions**

Conceptualization: Matthew N. Rouse, Mahbubjon Rahmatov.

Data curation: Prabin Bajgain, Eva Johansson, Mahbubjon Rahmatov.

Formal analysis: Prabin Bajgain, Mahbubjon Rahmatov.

Funding acquisition: Eva Johansson, Mahbubjon Rahmatov.

Investigation: Mahboobeh Yazdani.

Methodology: Mahboobeh Yazdani, Mehran Patpour.

Resources: Mahboobeh Yazdani, Brian J. Steffenson, Mehran Patpour.

Supervision: Matthew N. Rouse, Brian J. Steffenson, Mahbubjon Rahmatov.

Validation: Matthew N. Rouse, Brian J. Steffenson, Prabin Bajgain, Eva Johansson, Mahbubjon Rahmatov.

Visualization: Matthew N. Rouse, Eva Johansson.

Writing - original draft: Mahbubjon Rahmatov.

Writing – review & editing: Mahboobeh Yazdani, Matthew N. Rouse, Brian J. Steffenson, Prabin Bajgain, Mehran Patpour, Eva Johansson, Mahbubjon Rahmatov.

#### References

- Shewry PR, Hey SJ. The contribution of wheat to human diet and health. Food Energy Secur. 2015; 4 (3):178–202. https://doi.org/10.1002/fes3.64 WOS:000367088200002. PMID: 27610232
- Appels R, Eversole K, Stein N, Feuillet C, Keller B, Rogers J, et al. Shifting the limits in wheat research and breeding using a fully annotated reference genome. Science. 2018; 361(6403):eaar7191. https:// doi.org/10.1126/science.aar7191 PMID: 30115783
- **3.** Cassman KG, Grassini P. A global perspective on sustainable intensification research. Nat Sustain. 2020; 3(4):262–8. https://doi.org/10.1038/s41893-020-0507-8 WOS:000526392900005.
- 4. Singh RP, Hodson DP, Jin Y, Lagudah ES, Ayliffe MA, Bhavani S, et al. Emergence and Spread of New Races of Wheat Stem Rust Fungus: Continued Threat to Food Security and Prospects of Genetic

Control. Phytopathology. 2015; 105(7):872–84. https://doi.org/10.1094/PHYTO-01-15-0030-FI WOS:000360927100004. PMID: 26120730

- Oliver RP. A reassessment of the risk of rust fungi developing resistance to fungicides. Pest Manag Sci. 2014; 70(11):1641–5. https://doi.org/10.1002/ps.3767 WOS:000342850800001. PMID: 24616024
- Patpour M, Hovmoller MS, Justesen AF, Newcomb M, Olivera P, Jin Y, et al. Emergence of Virulence to SrTmp in the Ug99 Race Group of Wheat Stem Rust, Puccinia graminis f. sp tritici, in Africa. Plant Dis. 2016; 100(2):522–. https://doi.org/10.1094/Pdis-06-15-0668-Pdn WOS:000370305300054.
- Pretorius ZA, Singh RP, Wagoire WW, Payne TS. Detection of Virulence to Wheat Stem Rust Resistance Gene Sr31 in Puccinia graminis. f. sp. tritici in Uganda. Plant Dis. 2000; 84(2):203. <u>https://doi.org/10.1094/PDIS.2000.84.2.203B PMID: 30841334</u>.
- Olivera P, Newcomb M, Szabo LJ, Rouse M, Johnson J, Gale S, et al. Phenotypic and Genotypic Characterization of Race TKTTF of *Puccinia graminis* f. sp *tritici* that Caused a Wheat Stem Rust Epidemic in Southern Ethiopia in 2013–14. Phytopathology. 2015; 105(7):917–28. <u>https://doi.org/10.1094/Phyto-11-14-0302-Fi</u> WOS:000360927100008. PMID: 25775107
- Olivera PD, Sikharulidze Z, Dumbadze R, Szabo LJ, Newcomb M, Natsarishvili K, et al. Presence of a Sexual Population of *Puccinia graminis* f. sp. *tritici* in Georgia Provides a Hotspot for Genotypic and Phenotypic Diversity. Phytopathology. 2019; 109(12):2152–60. <u>https://doi.org/10.1094/Phyto-06-19-0186-R WOS:000502011800017. PMID: 31339468</u>
- Hovmøller MS, Patpour M., Rodriguez-Algaba J., Thach T., Justesen A.F., and Hansen J.G. GRRC report of yellow and stem rust genotyping and race analyses 2020. Aarhus University, Flakkebjerg, DK-4200 Slagelse, Denmark. https://agro.au.dk/fileadmin/www.grcc.au.dk/International\_Services/ Pathotype\_YR\_results/GRRC\_annual\_report\_2020.pdf, 2021.
- Lewis CM, Persoons A, Bebber DP, Kigathi RN, Maintz J, Findlay K, et al. Potential for re-emergence of wheat stem rust in the United Kingdom. Commun Biol. 2018; 1. ARTN 13 <u>https://doi.org/10.1038/</u> s42003-018-0013-y WOS:000461126500013. PMID: 30271900
- Firpo PDO, Newcomb M, Flath K, Sommerfeldt-Impe N, Szabo LJ, Carter M, et al. Characterization of *Puccinia graminis* f. sp *tritici* isolates derived from an unusual wheat stem rust outbreak in Germany in 2013. Plant Pathol. 2017; 66(8):1258–66. https://doi.org/10.1111/ppa.12674 WOS:000410746600005.
- Bhattacharya S. Deadly new wheat disease threatens Europe's crops. Nature. 2017; 542(7640):145-+. https://doi.org/10.1038/nature.2017.21424 WOS:000393737500005. PMID: 28179687
- Flath K, Miedaner T, Olivera PD, Rouse MN, Jin Y. Genes for wheat stem rust resistance postulated in German cultivars and their efficacy in seedling and adult-plant field tests. Plant Breeding. 2018; 137 (3):301–12. https://doi.org/10.1111/pbr.12591 WOS:000434231800007.
- Johansson E, Henriksson T, Prieto-Linde ML, Andersson S, Ashraf R, Rahmatov M. Diverse Wheat-Alien Introgression Lines as a Basis for Durable Resistance and Quality Characteristics in Bread Wheat. Frontiers in Plant Science. 2020; 11. ARTN 1067 https://doi.org/10.3389/fpls.2020.01067 WOS:000560098900001. PMID: 32765555
- Rahmatov M, Rouse MN, Nirmala J, Danilova T, Friebe B, Steffenson BJ, et al. A new 2DS.2RL Robertsonian translocation transfers stem rust resistance gene *Sr59* into wheat. Theor Appl Genet. 2016; 129 (7):1383–92. Epub 2016/03/31. https://doi.org/10.1007/s00122-016-2710-6 PMID: 27025509.
- The TT, Gupta RB, Dyck PL, Appels R, Hohmann U, Mcintosh RA. Characterization of Stem Rust Resistant Derivatives of Wheat Cultivar Amigo. Euphytica. 1991; 58(3):245–52. https://doi.org/10.1007/ Bf00025256 WOS:A1991HZ63400007.
- Marais GF, Marais AS. The Derivation of Compensating Translocations Involving Homoeologous Group-3 Chromosomes of Wheat and Rye. Euphytica. 1994; 79(1–2):75–80. <u>https://doi.org/10.1007/</u> Bf00023578 WOS:A1994PZ62500010.
- Mago R, Zhang P, Vautrin S, Simkova H, Bansal U, Luo MC, et al. The wheat *Sr50* gene reveals rich diversity at a cereal disease resistance locus. Nat Plants. 2015; 1(12). Artn 15186 <u>https://doi.org/10. 1038/Nplants.2015.186</u> WOS:000365704700005. PMID: 27251721
- Riley R, Chapman V. Genetic Control of the Cytologically Diploid Behaviour of Hexaploid Wheat. Nature. 1958; 182(4637):713–5. https://doi.org/10.1038/182713a0 WOS:A1958ZQ50000023.
- Mellosampayo T. Genetic Regulation of Meiotic Chromosome Pairing by Chromosome-3d of *Triticum-*Aestivum. Nature-New Biol. 1971; 230(9):22–+. WOS:A19711753500015.
- 22. Giorgi B, Barbera F. Increase of homoeologous pairing in hybrids between a ph mutant of *T. turgidum* L. var. *durum* and two tetraploid species of Aegilops: *Aegilops kotschyi* and *Ae. cylindrica*. Cereal Res Commun. 1981; 9(205–2).
- Sears ER. An induced mutant with homoeologous pairing in wheat. Can J Genet Cytol. 1977; 19:585– 93.

- Mago R, Verlin D, Zhang P, Bansal U, Bariana H, Jin Y, et al. Development of wheat-Aegilops speltoides recombinants and simple PCR-based markers for Sr32 and a new stem rust resistance gene on the 2S#1 chromosome. Theor Appl Genet. 2013; 126(12):2943–55. Epub 2013/08/31. https://doi.org/ 10.1007/s00122-013-2184-8 PMID: 23989672.
- Niu Z, Klindworth DL, Friesen TL, Chao S, Jin Y, Cai X, et al. Targeted introgression of a wheat stem rust resistance gene by DNA marker-assisted chromosome engineering. Genetics. 2011; 187(4):1011– 21. Epub 2011/01/19. https://doi.org/10.1534/genetics.110.123588 PMID: 21242535; PubMed Central PMCID: PMC3070511.
- Klindworth DL, Niu Z, Chao S, Friesen TL, Jin Y, Faris JD, et al. Introgression and characterization of a goatgrass gene for a high level of resistance to Ug99 stem rust in tetraploid wheat. G3 (Bethesda). 2012; 2(6):665–73. Epub 2012/06/13. https://doi.org/10.1534/g3.112.002386 PMID: 22690376; PubMed Central PMCID: PMC3362296.
- Liu W, Rouse M, Friebe B, Jin Y, Gill B, Pumphrey MO. Discovery and molecular mapping of a new gene conferring resistance to stem rust, *Sr53*, derived from *Aegilops geniculata* and characterization of spontaneous translocation stocks with reduced alien chromatin. Chromosome Res. 2011; 19(5):669– 82. Epub 2011/07/06. https://doi.org/10.1007/s10577-011-9226-3 PMID: 21728140.
- Niu Z, Klindworth DL, Yu G, T LF, Chao S, Jin Y, et al. Development and characterization of wheat lines carrying stem rust resistance gene *Sr43* derived from *Thinopyrum ponticum*. Theor Appl Genet. 2014; 127(4):969–80. Epub 2014/02/08. https://doi.org/10.1007/s00122-014-2272-4 PMID: 24504553.
- Li J, Dundas I, Dong C, Li G, Trethowan R, Yang Z, et al. Identification and characterization of a new stripe rust resistance gene *Yr83* on rye chromosome 6R in wheat. Theor Appl Genet. 2020; 133 (4):1095–107. Epub 2020/01/20. https://doi.org/10.1007/s00122-020-03534-y PMID: 31955232.
- Lukaszewski AJ. Manipulation of the 1RS.1BL translocation in wheat by induced homoeologous recombination. Crop Sci. 2000; 40(1):216–25. <u>https://doi.org/10.2135/cropsci2000.401216x</u> WOS:000085505300035.
- Merker A. The Rye Genome in Wheat Breeding. Hereditas. 1984; 100(2):183–91. https://doi.org/10. 1111/j.1601-5223.1984.tb00118.x WOS:A1984SV71000040.
- 32. Forsstrom PO, Merker A. Sources of wheat powdery mildew resistance from wheat-rye and wheat-Leymus hybrids. Hereditas. 2001; 134(2):115–9. https://doi.org/10.1111/j.1601-5223.2001.00115.x WOS:000172203900003. PMID: 11732846
- Rahmatov M, Rouse MN, Steffenson BJ, Andersson SC, Wanyera R, Pretorius ZA, et al. Sources of Stem Rust Resistance in Wheat-Alien Introgression Lines. Plant Dis. 2016; 100(6):1101–9. <u>https://doi.org/10.1094/PDIS-12-15-1448-RE WOS:000375634200009. PMID: 30682285</u>
- Rouse MN, Wanyera R, Njau P, Jin Y. Sources of Resistance to Stem Rust Race Ug99 in Spring Wheat Germplasm. Plant Dis. 2011; 95(6):762–6. https://doi.org/10.1094/PDIS-12-10-0940 WOS:000290879700020. PMID: 30731910
- Stakman EC, Stewart D.M., and Loegering W.Q. Identification of physiologic races of *Puccinia graminis* var. *tritici*. United States Department of Agriculture, Agricultural Research Service, Beltsville, MD E-617. 1962.
- Elshire RJ, Glaubitz JC, Sun Q, Poland JA, Kawamoto K, Buckler ES, et al. A robust, simple genotyping-by-sequencing (GBS) approach for high diversity species. PloS one. 2011; 6(5):e19379. https://doi. org/10.1371/journal.pone.0019379 PMID: 21573248
- Ashraf R, Johansson E, Vallenback P, Steffenson BJ, Bajgain P, Rahmatov M. Identification of a Small Translocation from 6R Possessing Stripe Rust Resistance to Wheat. Plant Dis. 2023; 107(3):720–9. https://doi.org/10.1094/PDIS-07-22-1666-RE WOS:000951786700001. PMID: 35900348
- Poland JA, Brown PJ, Sorrells ME, Jannink J-L. Development of high-density genetic maps for barley and wheat using a novel two-enzyme genotyping-by-sequencing approach. PloS one. 2012; 7(2): e32253. https://doi.org/10.1371/journal.pone.0032253 PMID: 22389690
- Li H, Durbin R. Fast and accurate short read alignment with Burrows–Wheeler transform. bioinformatics. 2009; 25(14):1754–60. https://doi.org/10.1093/bioinformatics/btp324 PMID: 19451168
- 40. Li H. A statistical framework for SNP calling, mutation discovery, association mapping and population genetical parameter estimation from sequencing data. Bioinformatics. 2011; 27(21):2987–93. <u>https:// doi.org/10.1093/bioinformatics/btr509 PMID: 21903627</u>
- Bradbury PJ, Zhang Z, Kroon DE, Casstevens TM, Ramdoss Y, Buckler ES. TASSEL: software for association mapping of complex traits in diverse samples. Bioinformatics. 2007; 23(19):2633–5. <u>https:// doi.org/10.1093/bioinformatics/btm308 PMID: 17586829</u>
- Bajgain P, Rouse MN, Anderson JA. Comparing Genotyping-by-Sequencing and Single Nucleotide Polymorphism Chip Genotyping for Quantitative Trait Loci Mapping in Wheat. Crop Sci. 2016; 56 (1):232–48. https://doi.org/10.2135/cropsci2015.06.0389 WOS:000368266100024.

- 43. Przewieslik-Allen AM, Wilkinson PA, Burridge AJ, Winfield MO, Dai XY, Beaumont M, et al. The role of gene flow and chromosomal instability in shaping the bread wheat genome. Nat Plants. 2021;7(2). https://doi.org/10.1038/s41477-020-00845-2 WOS:000613614100001. PMID: 33526912
- 44. Tiwari VK, Wang S, Sehgal S, Vrána J, Friebe B, Kubaláková M, et al. SNP discovery for mapping alien introgressions in wheat. BMC genomics. 2014; 15(1):1–11. <u>https://doi.org/10.1186/1471-2164-15-273</u> PMID: 24716476
- Keilwagen J, Lehnert H, Berner T, Beier S, Scholz U, Himmelbach A, et al. Detecting Large Chromosomal Modifications Using Short Read Data From Genotyping-by-Sequencing. Frontiers in Plant Science. 2019; 10(1133). https://doi.org/10.3389/fpls.2019.01133 PMID: 31608087
- 46. Thomas JB, Kaltsikes PJ. A possible effect of heterochromatin on chromosome pairing. Proc Natl Acad Sci U S A. 1974; 71(7):2787–90. <u>https://doi.org/10.1073/pnas.71.7.2787</u> PMID: <u>4527611</u>; PubMed Central PMCID: PMC388556.
- Gyawali Y, Zhang W, Chao S, Xu S, Cai X. Delimitation of wheat ph1b deletion and development of ph1b-specific DNA markers. Theoretical and Applied Genetics. 2019; 132(1):195–204. <u>https://doi.org/ 10.1007/s00122-018-3207-2 PMID: 30343385</u>
- 48. Bajgain P, Rouse MN, Bulli P, Bhavani S, Gordon T, Wanyera R, et al. Association mapping of North American spring wheat breeding germplasm reveals loci conferring resistance to Ug99 and other African stem rust races. BMC Plant Biol. 2015; 15:249. Epub 20151014. https://doi.org/10.1186/s12870-015-0628-9 PMID: 26467989; PubMed Central PMCID: PMC4606553.
- 49. Helguera M, Khan IA, Kolmer J, Lijavetzky D, Zhong-qi L, Dubcovsky J. PCR assays for the *Lr37-Yr17-Sr38* cluster of rust resistance genes and their use to develop isogenic hard red spring wheat lines. Crop Sci. 2003; 43(5):1839–47. https://doi.org/10.2135/cropsci2003.1839 WOS:000185174300036.
- Randhawa HS, Mutti JS, Kidwell K, Morris CF, Chen X, Gill KS. Rapid and targeted introgression of genes into popular wheat cultivars using marker-assisted background selection. PloS ONE. 2009; 4(6): e5752. https://doi.org/10.1371/journal.pone.0005752 PMID: 19484121
- Olson EL, Rouse MN, Pumphrey MO, Bowden RL, Gill BS, Poland JA. Simultaneous transfer, introgression, and genomic localization of genes for resistance to stem rust race TTKSK (Ug99) from *Aegilops tauschii* to wheat. Theoretical and Applied Genetics. 2013; 126(5):1179–88.