University of Puget Sound Sound Ideas

Summer Research

Summer 2023

#### Continuum Model of Faceted Ice Crystal Growth in Cirrus Clouds in 1 Dimension

Ella Slattery

Follow this and additional works at: https://soundideas.pugetsound.edu/summer\_research

Part of the Dynamic Systems Commons, Non-linear Dynamics Commons, and the Partial Differential Equations Commons

#### **Recommended Citation**

Slattery, Ella, "Continuum Model of Faceted Ice Crystal Growth in Cirrus Clouds in 1 Dimension" (2023). *Summer Research*. 464. https://soundideas.pugetsound.edu/summer\_research/464

This Article is brought to you for free and open access by Sound Ideas. It has been accepted for inclusion in Summer Research by an authorized administrator of Sound Ideas. For more information, please contact soundideas@pugetsound.edu.



# **Continuum Model of Faceted Ice Crystal Growth in Cirrus Clouds in 1 Dimension**

## Introduction

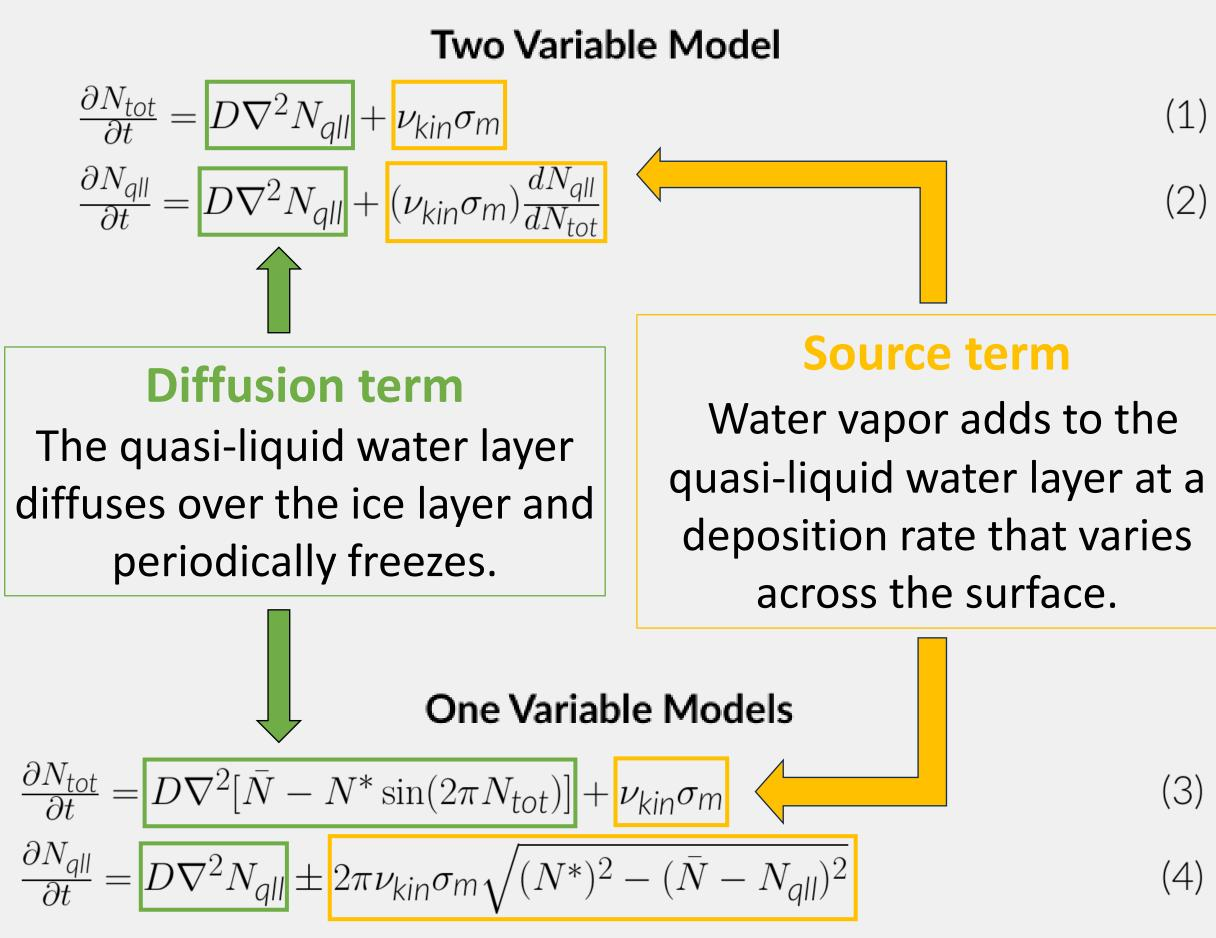
**Cirrus clouds** begin forming at 20,000 ft above sea level. Ice crystal growth in these clouds is not dendritic, like snowflakes, but rather stable faceted growth.



**Figure 1.** Cirrus clouds over Mount Rainier (left) and the Puget Sound (right).

- Ice crystals which form cirrus clouds reflect solar and infrared radiation from the sun.
- Roughening forms across ice crystal facets which affects cirrus cloud reflectivity [1].
- A mathematical model exhibiting stable faceted growth of these crystals may also exhibit roughening.
- Minimizing numerical instabilities in one dimension can allow for more efficient two-dimensional simulations.

# **Partial Differential Equation Models**



Ella Slattery, Jake Price, Steven Neshyba

University of Puget Sound Department of Mathematics

# **Developing a Single Variable Model**

- (1)(2)
- (3)
- (4)

Equations (1) and (2) suggest that one variable models of this system can be developed if we consider the relationship between the quasi-liquid water layer and total thicknesses:

 $N_{gll}(N_{tot}) = \bar{N} - N^* \sin(2\pi N_{tot})$ 

- One variable models were developed and are described by Equations (3) and (4).
- Equation (4) cannot accurately simulate any stable growth until the location of sign changes in the square root term are determined.

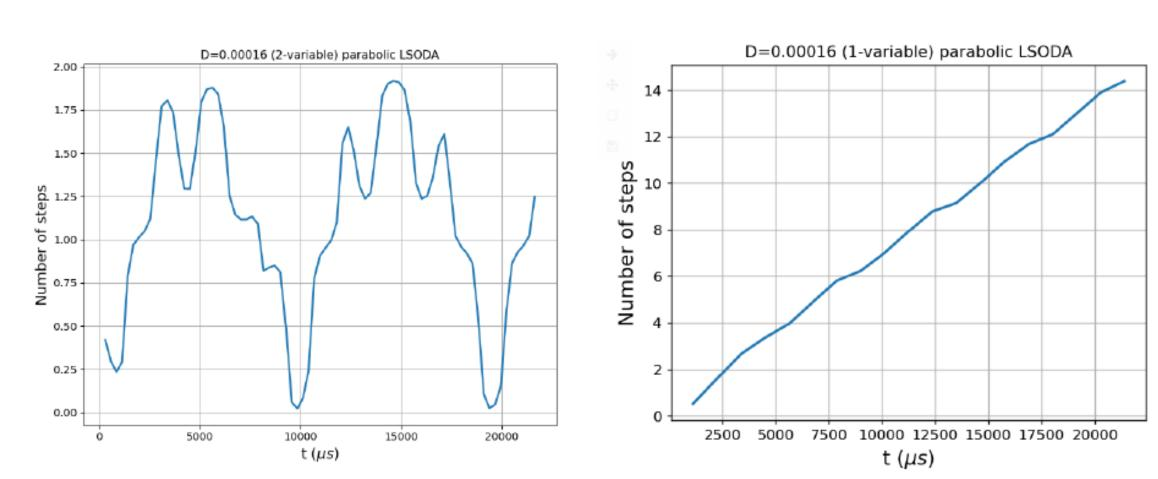


Figure 2. The number of steps achieved over time for the two variable model (left), Equations (1) and (2), and the one variable model (right), Equation (3).

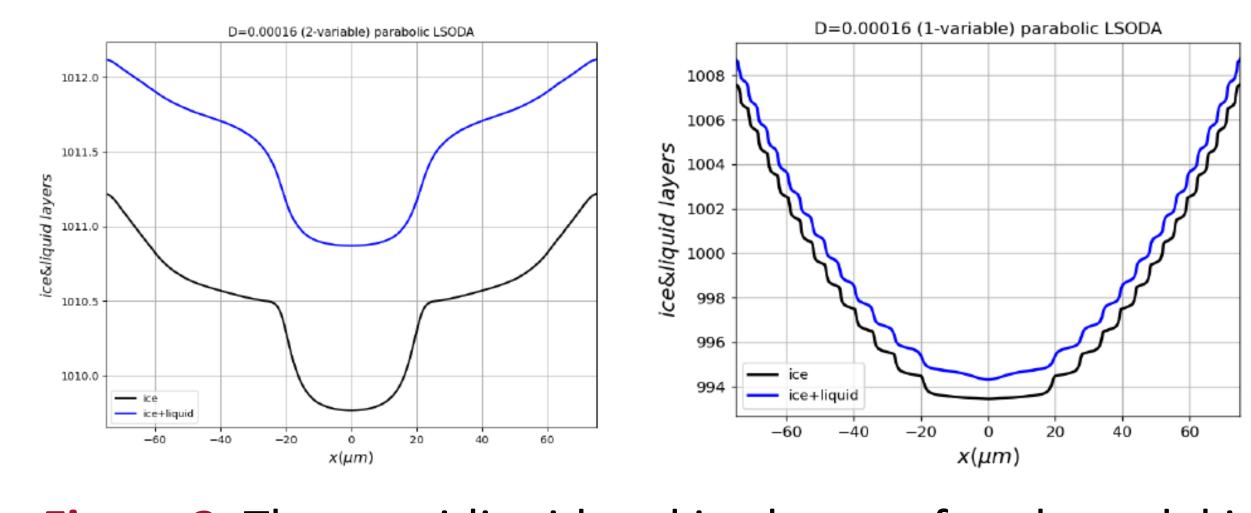


Figure 3. The quasi-liquid and ice layers of each model in Figure 2 respectively at the final timestep: the total thickness of the layers (blue) and the thickness of the quasi-liquid water layer (black).

# Acknowledgements

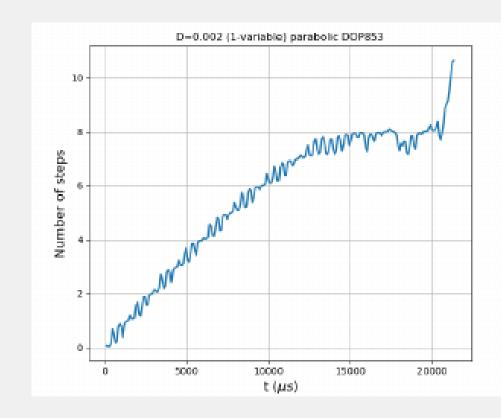
I would like to thank the Clare Boothe Luce grant for funding my research.

[1] Neshyba, S., Adams, J.; Reed, K.; Rowe, P. M.; and Gladich, I. A quasi-liquid mediated continuum model of faceted ice dynamics, Journal of Geophysical Research: Atmospheres **2016**, 121 (23). 14,035–14,055. doi:10.1002/2016JD025458.

## **Fourier Transform**

 $\mathcal{F}[f(x,t)] = \int_0^{2\pi} f(x)e^{-ikx}dx$ 

The transform of the one variable model represented by Equation (3) resulted in a squared derivative, which cannot be transformed for our purposes. This prompted a **shift to the model described by** Equation (4).



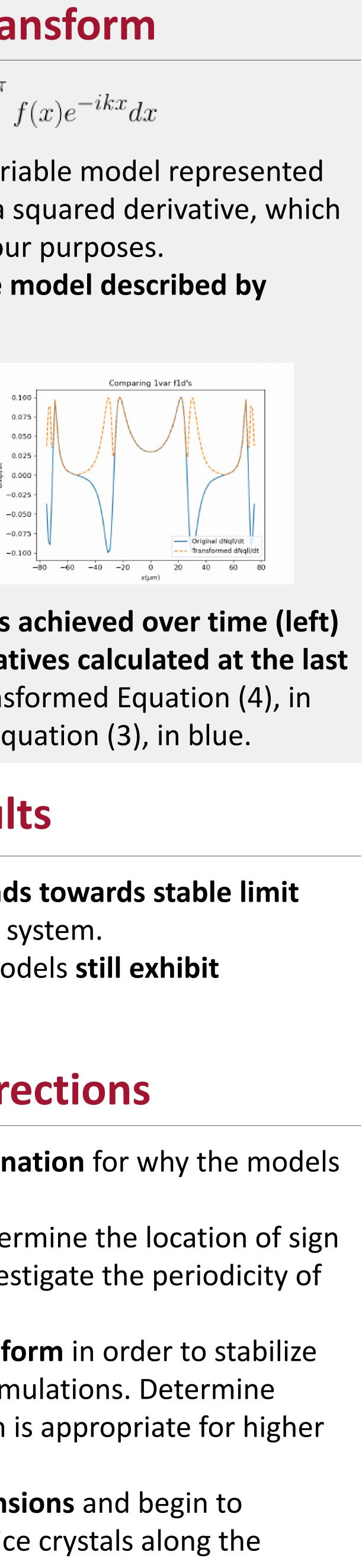


Figure 4. The number of steps achieved over time (left) for Equation (3) and the **derivatives calculated at the last timestep (right)** by the transformed Equation (4), in orange, compared to Equation (3), in blue.

# Results

- The two variable system tends towards stable limit cycles over the one variable system.
- The two and one variable models still exhibit numerical instabilities.

# **Future Directions**

- **Develop a theoretical explanation** for why the models are not identical.
- Establish a condition to determine the location of sign changes in Equation (4). Investigate the periodicity of related functions.
- Continue work on the transform in order to stabilize the model and run longer simulations. Determine whether a Fourier transform is appropriate for higher dimensional models.
- Apply the model to 2 dimensions and begin to describe roughening of the ice crystals along the prismatic facet.