PHILOSOPHICAL TRANSACTIONS A

royalsocietypublishing.org/journal/rsta

Opinion piece





Cite this article: Eglinton TI *et al.* 2023 Making the case for an International Decade of Radiocarbon. *Phil. Trans. R. Soc. A* **381**: 20230081.

https://doi.org/10.1098/rsta.2023.0081

Received: 19 April 2023 Accepted: 8 August 2023

One contribution of 10 to a Theo Murphy meeting issue 'Radiocarbon in the Anthropocene'.

Subject Areas:

biogeochemistry, ecosystems, oceanography, environmental chemistry

Keywords:

radiocarbon (¹⁴C), carbon cycle, climate change, Anthropocene, fossil fuels, bomb ¹⁴C

Author for correspondence:

Timothy I. Eglinton e-mail: timothy.eglinton@erdw.ethz.ch

Making the case for an International Decade of Radiocarbon

Timothy I. Eglinton¹, Heather D. Graven³,
Peter A. Raymond⁴, Susan E. Trumbore⁵,
Lihini Aluwihare⁶, Edouard Bard⁷, Sourish Basu^{8,9},
Pierre Friedlingstein¹⁰, Samuel Hammer¹¹,
Joanna Lester³, Jonathan Sanderman¹²,
Edward A. G. Schuur¹³, Carlos A. Sierra⁵,
Hans-Arno Synal², Jocelyn C. Turnbull^{14,15} and
Lukas Wacker²

¹Department of Earth Sciences, and ²Department of Physics, ETH Zurich, Zurich, Switzerland

³Department of Physics, Imperial College London, London, UK

⁴School of the Environment, Yale University, New Haven, CT, USA

⁵Department of Biogeochemical Processes, Max Planck Institute for Biogeochemistry, Jena, Germany

⁶Geosciences Research Division, Scripps Institution of Oceanography, University of California, San Diego, La Jolla, CA, USA ⁷CEREGE, Aix-Marseille University, CNRS, IRD, INRAE, Collège de France, Aix-en-Provence, France

⁸Global Modeling and Assimilation Office, NASA Goddard Space Flight Center, Greenbelt, MD, USA

⁹Earth System Science Interdisciplinary Center, University of Maryland, College Park, MD, USA

¹⁰College of Engineering, Mathematics, and Physical Sciences, University of Exeter, Exeter, UK

¹¹Institut für Umweltphysik, Heidelberg University, Heidelberg, Germany

¹²Woodwell Climate Research Center, Falmouth, MA, USA

© 2023 The Authors. Published by the Royal Society under the terms of the Creative Commons Attribution License http://creativecommons.org/licenses/by/4.0/, which permits unrestricted use, provided the original author and source are credited.

royalsocietypublishing.org/journal/rsta *Phil. Trans. R. Soc. A* **381**: 20230081

(D) TIE, 0000-0001-5060-2155; EB, 0000-0002-7237-8622; EAGS, 0000-0002-1096-2436; CAS, 0000-0003-0009-4169

Radiocarbon (¹⁴C) is a critical tool for understanding the global carbon cycle. During the Anthropocene, two new processes influenced ¹⁴C in atmospheric, land and ocean carbon reservoirs. First, ¹⁴C-free carbon derived from fossil fuel burning has diluted ¹⁴C, at rates that have accelerated with time. Second, 'bomb' ¹⁴C produced by atmospheric nuclear weapon tests in the mid-twentieth century provided a global isotope tracer that is used to constrain rates of air–sea gas exchange, carbon turnover, large-scale atmospheric and ocean transport, and other key C cycle processes. As we write, the ¹⁴C/¹²C ratio of atmospheric CO₂ is dropping below pre-industrial levels, and the rate of decline in the future will depend on global fossil fuel use and net exchange of bomb ¹⁴C between the atmosphere, ocean and land. This milestone coincides with a rapid increase in ¹⁴C measurement capacity worldwide. Leveraging future ¹⁴C measurements to understand processes and test models requires coordinated international effort—a 'decade of radiocarbon' with multiple goals: (i) filling observational gaps using archives, (ii) building and sustaining observation networks to increase measurement density across carbon reservoirs, (iii) developing databases, synthesis and modelling tools and (iv) establishing metrics for identifying and verifying changes in carbon sources and sinks.

This article is part of the Theo Murphy meeting issue 'Radiocarbon in the Anthropocene'.

1. Importance of radiocarbon in studying the global C cycle

¹⁴C, the radioactive isotope of carbon (half-life *ca* 5700 years), produced naturally in the atmosphere by cosmic rays and rapidly incorporated into CO₂, undergoes radioactive decay as it is distributed between the land, ocean and atmospheric reservoirs. Tracing this distribution provides insights into carbon cycle processes that occur on a range of timescales [1,–3]. On multi-century to millennial timescales associated with deep ocean circulation, sediment burial or soil formation, radioactive decay of ¹⁴C provides a measure of how long carbon has been isolated from exchange with the atmosphere (e.g. [4,5]). Past changes in atmospheric ¹⁴C production, and distribution of ¹⁴C among ocean and land C reservoirs are recorded in the atmospheric record preserved in tree rings (e.g. [6,–8]) and marine archives [9]. Such variations have provided the basis for extensive application of ¹⁴C as a dating tool, and in paleoclimate and paleoenvironmental reconstructions [10]. Recent human alteration of ¹⁴C has provided additional ways to trace C cycling on timescales of years to decades.

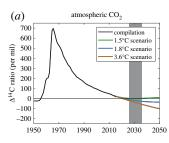
The burning of carbon in fossil fuels that was fixed millions of years ago and thus has no remaining 14 C dilutes the isotopic ratio of 14 C/ 12 C in atmospheric CO₂. Suess [11] first measured this decline and used it to link an observed rise in CO₂ with the burning of fossil fuels. As fossil fuel emissions have increased since the industrial revolution, so has this 'Suess effect' (figure 1).

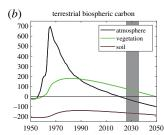
Variations in atmospheric 14 C due to natural and fossil effects were dwarfed by the production of 14 C during atmospheric nuclear weapons testing in the 1950s and early 1960s (figure 1). This 'bomb' 14 C, most of which was produced in a few large nuclear tests just before the Partial Nuclear Test Ban treaty went into effect in 1963, nearly doubled atmospheric 14 C/ 12 C in the Northern Hemisphere in a few years, producing a global isotope tracer that has since propagated into ocean and land C reservoirs.

Over the decades since 1963, the 14 C/ 12 C of the atmosphere declined as bomb 14 C mixed into terrestrial and oceanic carbon reservoirs, and by ongoing dilution by fossil C that is playing an increasingly important role. The level of 14 C/ 12 C in atmospheric CO₂ has now dropped back to its preindustrial level [16]. This decreasing trend will persist if fossil fuel emissions continue,

¹⁴Rafter Radiocarbon Laboratory, GNS Science, Lower Hutt, New Zealand

¹⁵CIRES, University of Colorado at Boulder, Boulder, CO, USA





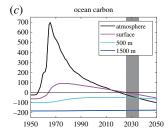


Figure 1. Radiocarbon in the Anthropocene. (a) Measured Δ^{14} C (14 C/C) in atmospheric CO $_2$ between 1950 and 2015 from a compilation [12] together with future projections for the global mean Δ^{14} C in three scenarios with different greenhouse gas emissions trajectories and different global average temperatures in 2100 (1.5°C: SSP1–1.9, 1.8°C: SSP1–2.6 and 3.6°C: SSP3–7.0; [3]). The compilation combines various data sources and is representative of tropical regions [12]. Data are reported with typical normalization and correction [13]. (b) Simulated global mean Δ^{14} C in terrestrial vegetation and soil carbon and (c) simulated global mean Δ^{14} C in ocean carbon at the surface and at 500 m and 1500 m depths from the CESM2 model's historical and SSP3–7.0 experiments of the Large Ensemble (member 1001.001) following CMIP6 protocols [14,15]. Also plotted in (b) and (c) is the Δ^{14} C in atmospheric CO $_2$ from the compilation and the SSP3–7.0 scenario. In (b) areas poleward of 60° are excluded. The grey vertical bars indicate the proposed International Decade of Radiocarbon.

but it will cease if fossil fuel emissions are curtailed ([3,17]; figure 1). We are now in a new era in which gradients are reversed: $^{14}\text{C}/^{12}\text{C}$ of atmospheric CO₂ becomes lower than that in the surface ocean and land biosphere [16,17]. This important juncture highlights the unique sensitivity of ^{14}C to changes in the balance of processes modulating Earth's carbon cycle, and also highlights the value of time-series observations of important reservoirs to track trajectories of future change.

Despite longstanding recognition of the diagnostic power of ¹⁴C as both a tracer and in-built 'clock' for understanding carbon cycle processes and carbon cycle change, its potential is far from fully realized. This is largely due to the logistical challenges and costs that have traditionally been associated with preparing and analysing samples for ¹⁴C content. As a consequence, ¹⁴C measurements have been applied sparingly, largely in support of other analyses. Especially during the early decades following the 1960s, radiocarbon laboratories used decay-counting methods that required large (greater than 1 g C) samples and the global capacity was of the order of hundreds of samples per year in a given laboratory. The advent of accelerator mass spectrometry (AMS) in the 1980s greatly alleviated sample size requirements, but initially few instruments were in operation. Moreover, ¹⁴C measurements have largely been contained within specific disciplines or within expert groups, resulting in a lack of freely accessible datasets and modelling tools. Although ¹⁴C is recommended to be included in international observation programmes (https://gcos.wmo.int/en/essential-climate-variables/; [18]) as well as in earth system modelling [19,20], only one model incorporating ¹⁴C in both land and ocean components has reported output in the latest version of the carbon-climate model intercomparison effort CMIP6 (CESM2, https://esgf-node.llnl.gov/projects/cmip6/; [14,21]). There has also been a perception in some research communities that the utility of ¹⁴C has diminished as atmospheric 14 C/ 12 C has dropped over the decades since the bomb tests. These considerations have resulted in limited usage of radiocarbon by the carbon cycle community despite the potential it holds for understanding key processes. In particular, ¹⁴C can provide vital constraints for processes that influence C cycling on decadal to centennial timescales that are needed to understand current and future anthropogenic carbon uptake and storage, including deliberate carbon removal activities (e.g. [22]).

2. Current opportunities

Downloaded from https://royalsocietypublishing.org/ on 22 November 2023

Recent years have seen dramatic advances in ¹⁴C measurement speed, versatility and sensitivity; a trend that will likely continue. Moreover, the advent of compact, lower-cost AMS systems [23], including those with CO₂-accepting ion sources [24], has resulted in a rapid increase in

royalsocietypublishing.org/journal/rsta Phil. Trans. R. Soc. A 381: 2023008:

the number of AMS instruments installed in different laboratories worldwide and an associated increase in global capacity that is likely now well in excess of $100\,000^{14}$ C measurements per year. This change allows for contemplation of 14 C measurement programmes that would have been unthinkable a few decades ago in terms of scope, sample type and size. For the study of specific processes, the increased sensitivity of AMS has even allowed for new applications of 14 C as a deliberately added low-level tracer (e.g. [25]).

Concomitant with these instrumental advances is the implementation of ¹⁴C into new modelling tools, including next-generation earth system models of the global carbon cycle [14] and atmospheric inverse models for regional GHG source identification [26]. New methods are now available for offline simulation of ¹⁴C from the numerical output of carbon-climate models [27]. Furthermore, new databases have been initiated and are being actively updated to compile previously disparate observations (e.g. [28–30]).

Given these developments, we see many powerful ¹⁴C applications that could start or expand with more coordinated action to observe, compile and interpret ¹⁴C data. Specific initiatives include: (i) verification/attribution of changes in fossil fuel emissions of CO2, CH4 and aerosol carbon. For example, measurements of ${}^{14}C/{}^{12}C$ have enabled the evaluation of officially reported fossil fuel CO₂ emissions [12,26] including local fossil-derived enhancements in CO₂ [30-32], while ¹⁴C in aerosol smoke helps identify the age of burned C [34] or the fossil fraction of anthropogenic aerosol sources [35]; (ii) elucidation of processes and timescales involved in carbon storage by tracing bomb ¹⁴C incorporation over time. Mitigation strategies for sequestering C, for example through land management, must also assess how long C will remain in storage [36,37]; (iii) detection and attribution of C loss from reservoirs most vulnerable to change. These include release of older C from thawing permafrost [38,39] or changing ventilation of various parts of the global ocean [40,41]; (iv) testing of the basic understanding built into carbon cycle models at a range of scales, either through use of models to predict 14C values for comparison with observations or to infer transit time and age distributions within carbon pools (e.g., soils); (v) application of deliberate tracer approaches to determine reaction rates or follow the partitioning of carbon over many months and years. For example, an experiment with ¹⁴C enrichment in a whole forest provided strong evidence that C in forest soils is more derived from roots than from surface litter [42].

3. The need for a 'Decade of Radiocarbon'

Maximizing the benefits of the changing radiocarbon tracer, especially given the current switch in gradients between atmosphere, ocean and land, will require a coordinated observational and modelling effort over a sustained period: an 'International Decade of Radiocarbon'. Similar to the International Polar Years in 1882–1883, 1932–1933, 1957–1958 and 2007–2008 (next planned for 2032–2033), this would involve a comprehensive global census to quantify the present and past distributions of ¹⁴C across Earth's dynamic carbon pools over the past decades that can guide sampling into the future (box 1). We propose a decade-long programme rather than only 1 or 2 years since some of the activities will need more time to implement or require multiple stages. Along with new observations, a concerted effort to compile existing and emerging data, and to develop and share teaching and modelling tools, will be essential to expand the use and utility of ¹⁴C in carbon cycle studies. This initiative requires cooperation among scientists, funders and other parties across many countries, particularly those which are underrepresented with respect to existing observations.

In some cases, radiocarbon analyses could be added to ongoing efforts to characterize C stocks and fluxes. However, this 'add-on' approach is how ¹⁴C measurements have been made in the past, and has led to the current uneven patchwork of measurements that can be difficult to synthesize. Global measurements of ¹⁴C/¹²C in atmospheric CO₂, critical to applications across a variety of fields, have been largely maintained by individual researchers [26,46–49] via insecure and intermittent funding. Samples are sometimes stored for long periods before analysis, introducing latency global atmospheric records. Spatial coverage has been sparse and

royalsocietypublishing.org/journal/rsta *Phil. Trans. R. Soc. A* **381**: 20230081

Box 1. A decade of radiocarbon—specific needs.

Measurements

- Geographical expansion of records of radiocarbon in air in under-sampled areas including over the Southern Ocean and the tropics and in continental and urban areas for verification of changes in fossil fuel emissions at local/regional scales.
- Identification, measurement and preservation of archived samples and natural archives (e.g. soils, sediments, speleothems, corals, tree rings, waters) that can strategically add to tracing bomb ¹⁴C through carbon pools over the last decades.
- New measurements to document ongoing changes in ¹⁴C in C reservoirs, particularly those involving losses of older, yet vulnerable carbon pools to climate change (e.g. via increased decomposition of rapidly warming high latitude soils).
- Development of new ¹⁴C tracer labelling experiments to determine carbon uptake rates and turnover times.

Synthesis

- Data discovery to recover and make historical data accessible.
- Expansion of existing and creation of new databases that collate older data and provide repositories for new data (with key metadata) for specific carbon reservoirs, including the atmosphere, soils, ocean waters and sediments in a coordinated fashion.
- Generation of data products for use as common benchmarks for models.
- Linkage to data quality and intercomparison efforts such as the Greenhouse Gas Measurement Techniques [43] and Radiocarbon intercomparisons (e.g. [44]) to ensure ongoing data quality improvements.
- Inter-laboratory comparison of ¹⁴C measurements on the same samples in order to validate data, establish across-laboratory calibrations, and facilitate data homogenization and dissemination [44,45].

Modelling

- Development of best practice recommendations and common tools for ¹⁴C modelling in various realms, including off-line simulations based on existing carbon cycle models.
- Development of tools and approaches for integrating radiocarbon processes in carbon cycle models and evaluation against observations.
- Engagement with the Earth System Modelling community and other communities to promote use of ¹⁴C observations into model developments for process understanding and evaluation.

sporadic, particularly for key sites in the tropics and the Southern Hemisphere. Huge efforts went into surveying ¹⁴C in the oceans during coordinated ocean sampling campaigns like GEOSECS, WOCE and GLODAP [50] and into ongoing repeat transects in GO-SHIP. However, measurements of ¹⁴C in oceanic dissolved inorganic carbon are no longer a level-1 priority and presently only one or two cruises per year are sampled for ¹⁴C measurements, despite their continued value for assessing ocean ventilation and circulation [51]. Measurements of ¹⁴C/¹²C in soils are often only available for one point in time even though repeated measurements can provide much stronger constraints on carbon turnover [52], and they are overwhelmingly concentrated in temperate forest biomes. Radiocarbon measurements of C fluxes—for example respiration from soils or plants—also provide direct constraints on how fast C transits complex systems [53] but are even sparser.

royalsocietypublishing.org/journal/rsta Phil. Trans. R. Soc. A 381: 20230081

Given both the burgeoning global capacity to measure ¹⁴C and number of researchers who use this important tool, as well as the urgency to make the most of inadvertent global tracer experiments resulting from fossil fuel use and bomb testing, we find it time to bring the geophysical and biogeochemical communities together to forge an International Decade of Radiocarbon measurement, integration and modelling. It would be a great shame if we miss the opportunity to harness the power of ¹⁴C as a tool to understand our changing carbon cycle, verify changes in fossil emissions, and evaluate the efficacy of nature-based carbon removal practices currently being developed [54].

To realize the vision of the International Decade of Radiocarbon beginning in the late 2020s we have started to promote discussions at relevant international conferences including the Radiocarbon in the Anthropocene meeting at Whittlebury Park, UK (May 2022), and at the 24th Radiocarbon conference in Zurich, Switzerland (September 2022). The purpose of this Opinion Piece is to further highlight this initiative and to catalyse future discussions, coordination and planning activities.

Data accessibility. CMIP6 output is available at https://esgf-node.llnl.gov/search/cmip6/.

Declaration of Al use. We have not used AI-assisted technologies in creating this article.

Authors' contributions. T.I.E.: conceptualization, methodology, writing—original draft, writing—review and editing; H.D.G.: conceptualization, methodology, writing—original draft, writing—review and editing; P.A.R.: conceptualization, methodology, writing—original draft, writing—review and editing; S.E.T.: conceptualization, methodology, writing—original draft, writing—review and editing; L.A.: conceptualization; E.B.: conceptualization, writing—original draft; S.B.: conceptualization, writing—original draft; P.F.: conceptualization, writing—original draft; S.H.: conceptualization, writing—original draft; J.L.: conceptualization; J.S.: conceptualization, writing—original draft; E.A.G.S.: conceptualization, writing—original draft; H.-A.S.: conceptualization; J.C.T.: conceptualization, writing—original draft; L.W.: conceptualization, writing—original draft.

All authors gave final approval for publication and agreed to be held accountable for the work performed therein.

Conflict of interest declaration. We declare we have no competing interests.

Funding. We received no funding for this study.

Acknowledgements. This contribution stemmed from discussions during and following a Royal Society-sponsored meeting on *Radiocarbon in the Anthropocene* (16–17 May 2022) that was convened in order to bring experts in carbon cycle and global change science together with radiocarbon specialists with the goal of assessing the current state of knowledge of carbon cycle processes from a radiocarbon perspective, to highlight key information gaps, and discussing future potential directions and radiocarbon-based initiatives to further understand and predict regional and global scale responses of the carbon cycle to CO₂ (and CH₄) emissions and to develop and assess the success of GHG mitigation strategies. We thank all participants at the meeting, the Royal Society for financial and logistical support, and ETH Zurich for additional financial support. We acknowledge the World Climate Research Programme, which, through its Working Group on Coupled Modelling, coordinated and promoted CMIP6. We thank the climate modelling groups for producing and making available their model output, the Earth System Grid Federation (ESGF) for archiving the data and providing access, and the multiple funding agencies who support CMIP6 and ESGF. CMIP6 output is available at https://esgf-node.llnl.gov/search/cmip6/.

References

- 1. Levin I, Hesshaimer V. 2000 Radiocarbon a unique tracer of global carbon cycle dynamics. *Radiocarbon* **42**, 69–80. (doi:10.1017/S0033822200053066)
- 2. Schuur EAG, Druffel ERM, Trumbore SE. 2016 Radiocarbon and climate change mechanisms, applications and laboratory Techniques. Berlin, Germany: Springer.
- 3. Graven HD, Keeling RF, Rogelj J. 2020 Changes to carbon isotopes in atmospheric CO₂ over the industrial era and into the future. *Glob. Biogeochem. Cycles* **34**, e2019GB006170. (doi:10.1029/2019GB006170)
- Broecker WS, Peng T-H. 1982 Tracers in the sea, vol. 690. Palisades, NY: Lamont-Doherty Geological Observatory, Columbia University.

royalsocietypublishing.org/journal/rsta

Phil. Trans. R. Soc. A 381: 2023008

- 5. Torn MS *et al.* 1997 Mineral control on soil organic carbon storage and turnover. *Nature* **389**, 170–173. (doi:10.1038/38260)
- 6. Miyake F, Nagaya K, Masuda K, Nakamura T. 2012 A signature of cosmic-ray increase in ad 774–775 from tree rings in Japan. *Nature* **486**, 240–242. (doi:10.1038/nature11123)
- 7. Hua Q et al. 2022 Atmospheric radiocarbon for the period 1950–2019. Radiocarbon 64, 723–745. (doi:10.1017/RDC.2021.95)
- 8. Reimer P et al. 2020 The IntCal20 Northern Hemisphere radiocarbon age calibration curve (0–55 cal kBP). Radiocarbon 62, 725–757. (doi:10.1017/RDC.2020.41)
- 9. Heaton TJ *et al.* 2020 Marine20 the marine radiocarbon age calibration curve (0–55 000 cal BP). *Radiocarbon* **62**, 821–863. (doi:10.1017/RDC.2020.68)
- Heaton TJ, Bard E, Bronk Ramsey C, Butzin M, Köhler P, Muscheler R, Reimer PJ, Wacker L. 2021 Radiocarbon: a key tracer for studying the Earth's dynamo, climate system, carbon cycle and Sun. Science 374, eabd7096. (doi:10.1126/science.abd7096)
- 11. Suess HE. 1955 Radiocarbon concentration in modern wood. *Science* **122**, 415–417. (doi:10.1126/science.122.3166.415.b)
- 12. Graven HD *et al.* 2018 Assessing fossil fuel CO₂ emissions in California using atmospheric observations and models. *Environ. Res. Lett.* **13**, 065007. (doi:10.1088/1748-9326/aabd43)
- 13. Stuiver M, Polach HA. 1977 Reporting of ¹⁴C data. *Radiocarbon* **19**, 355–363. (doi:10.1017/S0033822200003672)
- 14. Danabasoglu G et al. 2020 The community earth system model version 2 (CESM2). J. Adv. Model. Earth Syst. 12, e2019MS001916. (doi:10.1029/2019ms001916)
- 15. Rodgers KB *et al.* 2021 Ubiquity of human-induced changes in climate variability. *Earth Syst. Dynam.* **12**, 1393–1411. (http://dx.doi.org/10.5194/esd-12-1393-2021)
- 16. Graven HD, Keeling R, Xu X. 2022 Radiocarbon dating: going back in time. *Nature* **607**, 449–449. (doi:10.1038/d41586-022-01954-y)
- 17. Graven HD. 2015 Impact of fossil fuel emissions on atmospheric radiocarbon and various applications of radiocarbon over this century. *Proc. Natl Acad. Sci. USA* **112**, 9542–9545. (doi:10.1073/pnas.1504467112)
- 18. Ciais P *et al.* 2014 Current systematic carbon-cycle observations and the need for implementing a policy-relevant carbon observing system. *Biogeosciences* **11**, 3547–3602. (doi:10.5194/bg-11-3547-2014)
- 19. Jones CD *et al.* 2016 C4MIP the coupled climate carbon cycle model intercomparison project: experimental protocol for CMIP6. *Geosci. Model Dev.* **9**, 2853–2880. (doi:10.5194/gmd-9-2853-2016)
- Orr JC et al. 2017 Biogeochemical protocols and diagnostics for the CMIP6 Ocean Model Intercomparison Project (OMIP). Geosci. Model Dev. 10, 2169–2199. (doi:10.5194/gmd-10-2169-2017)
- 21. Frischknecht T, Ekici A, Joos F. 2022 Radiocarbon in the land and ocean components of the Community Earth System Model. *Glob. Biogeochem. Cycles* **36**, e2021GB007042. (doi:10.1029/2021GB007042)
- 22. Beerling DJ *et al.* 2018 Farming with crops and rocks to address global climate, food and soil security. *Nat. Plants* **4**, 138–147. (doi:10.1038/s41477-018-0108-y)
- 23. Synal HA, Wacker L. 2010 AMS measurement technique after 30 years: possibilities and limitations of low energy systems. *Nucl. Instrum. Methods B* **268**, 701–707. (doi:10.1016/j.nimb.2009.10.009)
- 24. Wacker L, Fahrni SM, Hajdas I, Molnar M, Synal HA, Szidat S, Zhang YL. 2013 A versatile gas interface for routine radiocarbon analysis with a gas ion source. *Nucl. Instrum. Methods B* **294**, 315–319. (doi:10.1016/j.nimb.2012.02.009)
- 25. Pack MA, Heintz MB, Reeburgh WS, Trumbore SE, Valentine DL, Xu X, Druffel ERM. 2011 A method for measuring methane oxidation rates using lowlevels of ¹⁴C-labeled methane and accelerator mass spectrometry. *Limnol. Oceanogr. Methods* 9, 245–260. (doi:10.4319/lom.2011.9.245)
- 26. Basu S, Lehman SJ, Miller JB, Andrews AE, Sweeney C, Gurney KR, Xu X, Southon J, Tans PP. 2020 Estimating US fossil fuel CO₂ emissions from measurements of ¹⁴C in atmospheric CO₂. *Proc. Natl Acad. Sci. USA* **117**, 13 300–13 307. (doi:10.1073/pnas.1919032117)
- 27. Metzler H, Zhu Q, Riley WJ, Hoyt AM, Müller M, Sierra CA. 2020 Mathematical reconstruction of land carbon models from their numerical output: computing soil

- radiocarbon from ¹²C dynamics. *J. Adv. Model. Earth Syst.* **12**, e2019MS001776. (doi:10.1029/2019MS001776)
- 28. Lawrence CR *et al.* 2020 An open-source database for the synthesis of soil radiocarbon data: International Soil Radiocarbon Database (ISRaD) version 1.0. *Earth Syst. Sci. Data* **12**, 61–76. (doi:10.5194/essd-12-61-2020)
- 29. Olsen A et al. 2019 GLODAPv2.2019 an update of GLODAPv2. Earth Syst. Sci. Data 11, 1437–1461. (doi:10.5194/essd-11-1437-2019)
- 30. Van der Voort TS *et al.* 2021 MOSAIC (Modern Ocean Sediment Archive and Inventory of Carbon): a (radio)carbon-centric database for seafloor surficial sediments. *Earth Syst. Sci. Data* **13**, 2135–2146. (doi:10.5194/essd-13-2135-2021)
- 31. Miller JB, Lehman SJ, Verhulst KR, Miller CE, Duren RM, Yadav V, Newman S, Sloop CD. 2020 Large and seasonally varying biospheric CO₂ fluxes in the Los Angeles megacity revealed by atmospheric radiocarbon. *Proc. Natl Acad. Sci. USA* 117, 26681–26687. (doi:10.1073/pnas.2005253117)
- 32. Zhou W *et al.* 2020 Fossil fuel CO₂ traced by radiocarbon in fifteen Chinese cities. *Sci. Total Environ.* 729, 138639. (doi:10.1016/j.scitotenv.2020.138639)
- 33. Turnbull JC *et al.* 2019 Synthesis of urban CO₂ emission estimates from multiple methods from the Indianapolis Flux Project (INFLUX). *Environ. Sci. Technol.* **53**, 287–295. (doi:10.1021/acs.est.8b05552)
- 34. Wiggins EB *et al.* 2018 Smoke radiocarbon measurements from Indonesian fires provide evidence for burning of millennia-aged peat. *Proc. Natl Acad. Sci. USA* **115**, 12419–12424. (doi:10.1073/pnas.1806003115)
- Szidat S, Jenk TM, Synal H-A, Kalberer M, Wacker L, Hajdas I, Kasper-Giebl A, Baltensperger U. 2006 Contributions of fossil fuel, biomass-burning, and biogenic emissions to carbonaceous aerosols in Zurich as traced by ¹⁴C. *J. Geophys. Res.* 111, D07206. (doi:10.1029/2005JD006590)
- 36. Stoner SW, Hoyt AM, Trumbore SE, Sierra CA, Schrumpf M, Doetterl S, Baisden WT, Schipper LA. 2021 Soil organic matter turnover rates increase to match increased inputs in grazed grasslands. *Biogeochemistry* **156**, 145–160. (doi:10.1007/s10533-021-00838-z)
- 37. Crow S, Sierra CA. 2022 The climate benefit of sequestration for warming mitigation. *Biogeochemistry* **161**, 71–84. (doi:10.1007/s10533-022-00981-1)

Downloaded from https://royalsocietypublishing.org/ on 22 November 2023

- 38. Schuur EAG, Vogel JG, Crummer KG, Lee H, Sickman JO, Osterkamp TE. 2009 The effect of permafrost thaw on old carbon release and net carbon exchange from tundra. *Nature* **459**, 556–559. (doi:10.1038/nature08031)
- 39. Köhler P, Knorr G, Bard E. 2014 Permafrost thawing as source of abrupt carbon release at the onset of the Bølling/Allerød. *Nat. Commun.* 5, 1–10. (doi:10.1038/ncomms6520)
- 40. Burke A, Robinson LF. 2012 The Southern Ocean's role in carbon exchange during the last deglaciation. *Science* **335**, 557–561. (doi:10.1126/science.1208163)
- 41. Skinner LC, Bard E. 2022 Radiocarbon as a dating tool and tracer in palaeoceanography. *Rev. Geophys.* **60**, e2020RG000720. (doi:10.1029/2020RG000720)
- 42. Heckman KA, Swanston CW, Torn MS, Hanson PJ, Nave LE, Porras RC, Mishra U, Bill M. 2021 Soil organic matter is principally root derived in an Ultisol under oak forest. *Geoderma* 403, 115385. (doi:10.1016/j.geoderma.2021.115385)
- 43. Crotwell AM, Lee H, Steinbacher M. 2020 20th WMO/IAEA Meeting on Carbon Dioxide, Other Greenhouse Gases and Related Measurement Techniques (GGMT-2019), World Meteorological Organization GAW Report No. 255.
- 44. Scott EM, Naysmith P, Cook GT. 2018 Why do we need ¹⁴C inter-comparisons?: the Glasgow-14C inter-comparison series, a reflection over 30 years. *Quat. Geochronol.* **43**, 72–82. (doi:10.1016/j.quageo.2017.08.001)
- 45. Wacker L *et al.* 2020 Findings from an in-depth annual tree ring radiocarbon intercomparison. *Radiocarbon* **62**, 873–882. (doi:10.1017/RDC.2020.49)
- 46. Turnbull JC, Mikaloff Fletcher SE, Ansell I, Brailsford GW, Moss RC, Norris MW, Steinkamp K. 2017 Sixty years of radiocarbon dioxide measurements at Wellington, New Zealand: 1954–2014. *Atmos. Chem. Phys.* 17, 14771–14784. (doi:10.5194/acp-17-14771-2017)
- 47. Levin I *et al.* 2010 Observations and modelling of the global distribution and long-term trend of atmospheric ¹⁴CO₂. *Tellus B: Chem. Phys. Meteorol.* **62**, 26–46. (doi:10.1111/j.1600-0889.2009.00446.x)
- 48. Levin I, Hammer S, Kromer B, Preunkert S, Weller R, Worthy D. 2022 Radiocarbon in global tropospheric carbon dioxide. *Radiocarbon* **64**, 781–791. (doi:10.1017/RDC.2021.102)

- 49. Graven HD, Guilderson TP, Keeling RF. 2012 Observations of radiocarbon in CO₂ at seven global sampling sites in the Scripps flask network: analysis of spatial gradients and seasonal cycles. *J. Geophys. Res.* **117**, D02303. (doi:10.1029/2011JD016535)
- 50. McNichol A, Key R, Guilderson T. 2022 Global ocean radiocarbon programs. *Radiocarbon* **64**, 675–687. (doi:10.1017/RDC.2022.17)
- 51. Pookkandy B, Graven HD, Martin A. 2023 Contemporary oceanic radiocarbon response to ocean circulation changes. *Clim. Dyn.* **61**, 3223–3235. (doi:10.1007/s00382-023-06737-3)
- 52. Trumbore SE, Chadwick OA, Amundson R. 1996 Rapid Exchange Between Soil Carbon and Atmospheric Carbon Dioxide Driven by Temperature. *Science* 272, 393–396. (doi:10.1126/science.272.5260.393)
- 53. Trumbore SE. 2006 Carbon respired by terrestrial ecosystems recent progress and challenges. *Glob. Change Biol.* **12**, 141–153. (doi:10.1111/j.1365-2486.2006.01067.x)
- 54. Griscom BW *et al.* 2017 Natural climate solutions. *Proc. Natl Acad. Sci. USA* **114**, 11 645–11 650. (doi:10.1073/pnas.1710465114)