

TAILORED RESTORATION RESPONSE: PREDICTIONS AND GUIDELINES FOR WETLAND RENEWAL

RESEARCH ARTICLE

Accounting for seedling performance from nursery to outplanting when reforesting degraded tropical peatlands

Mark E. Harrison^{1,2,3}, Pau Brugues Sintes⁴, Kitso Kusin⁵, Daniel R. Katoppo⁶, Nicholas C. Marchant⁷, Helen C. Morrogh-Bernard¹, Darmae Nasir⁵, Bernat Ripoll Capilla⁴, Salahudin⁶, Laura Suppan¹, F. J. Frank van Veen¹, Stuart W. Smith^{8,9}

Reforestation is promoted to address the dual global climate and biodiversity crises. This is particularly relevant for carbon-rich, biodiverse tropical peatlands, for which active reforestation typically involves two post-germination stages: nursery rearing of seedlings, then outplanting. Yet, linkages between these stages and cumulative seedling performance are rarely quantified during tropical peatland reforestation. By monitoring tree seedling survival and growth, we investigate factors influencing seedling performance (species identity, seedling source, treatments, and climate), whether nursery performance predicts outplanting performance, and calculate cumulative survival (nursery plus outplanting) in Sebangau National Park, Indonesian Borneo. Standardized survival at 2 years was higher in the nursery (mean 67% across 40 species) than outplanting (44% across 24 species). For nursery and outplanting, species identity was the main source of variation in survival and height growth. Seedling source, treatments, site condition, and precipitation had no significant impact on survival but did influence growth in some cases. Nursery survival did not predict outplanting survival, but nursery height did predict outplanting height. Across species, around a quarter of seedlings survived from nursery to outplanting over 4 years. Cumulative survival represents a more realistic basis for assessing the genetic and other resource costs of tropical peatland reforestation. Our two-phase approach identified outplanting as the greater bottleneck to cumulative seedling survivability. We argue that the nursery stage may be used to harden seedlings for degraded peatland conditions by selecting more relevant treatments (e.g. flooding) and screening for resilience to common disturbances (e.g. fire) to enhance outplanted, and thus cumulative, seedling survival.

Key words: field planting, Indonesia, relative growth rate, Southeast Asia, survival, tropical peat-swamp forest

Implications for Practice

- Tree planting projects in tropical peatlands should account for seedling survival across the nursery and outplanting phases to provide a truer assessment of their costs.
- Because outplanting represented the largest seedling survival bottleneck, the potential may exist to improve cumulative survival through nursery interventions designed to improve outplanting performance, such as hardening to flooding or screening for fire resilience.
- As seedling survival and growth were unrelated across species, practitioners should consider these species performance metrics separately when selecting species to suit project needs.
- Despite the higher cost, the use of organic baskets made from sedge grass in outplanting may be preferred by practitioners, as these did not diminish seedling performance, but reduced plastic consumption and provide alternative local incomes.

Author contributions: MEH, DN, FJFvV, SWS conceived the paper; MEH, PBS, KK, DRK, NCM, HCM-B, DN, BRC, S contributed data; MEH, PBS, DRK, LS, SWS checked data quality; SWS conducted statistical analyses and created data visualizations; BRC created Figure 1; MEH, SWS drafted the paper, which was reviewed by all authors.

- ¹Centre for Ecology and Conservation, Faculty of Environment, Science and Economy, University of Exeter, Penryn, U.K.
- ²School of Geography, Geology and the Environment, University of Leicester, Leicester, U.K.
- ³Address correspondence to M. E. Harrison, email m.e.harrison@exeter.ac.uk
- ⁴Borneo Nature Foundation International, Penryn, Cornwall, U.K. ⁵University of Palangka Raya, Palangka Raya, Central Kalimantan, Indonesia
- ⁶Yayasan Borneo Nature Indonesia, Palangka Raya, Central Kalimantan, Indonesia ⁷University of Oxford, Oxford, U.K.
- ⁸Asian School for the Environment and Earth Observatory of Singapore, Nanyang Technological University, Singapore
- ⁹Ecological Sciences Department, James Hutton Institute, Craigiebuckler, Aberdeen, U.K.

© 2023 The Authors. Restoration Ecology published by Wiley Periodicals LLC on behalf of Society for Ecological Restoration.

This is an open access article under the terms of the Creative Commons Attribution License, which permits use, distribution and reproduction in any medium, provided the original work is properly cited. doi: 10.1111/rec.13984

- Supporting information at:
- http://onlinelibrary.wiley.com/doi/10.1111/rec.13984/suppinfo

Introduction

The global climate and biodiversity crises have generated unprecedented international scientific and political focus on ecosystem restoration (Griscom et al. 2017; Pörtner et al. 2021). This has resulted in international and national commitments toward ecosystem restoration (UNEP 2010; UN 2015), culminating in 2021–2030 being designated the UN Decade on Ecosystem Restoration (UNEP & FAO 2020). Globally, ambitious goals have been set to plant billions or trillions of trees (Holl & Brancalion 2020). This requiresng vast tree seedling/ wildling stocks, which are commonly sourced from wild populations, creating over-exploitation risks (Pedrini et al. 2020). Consequently, it is important to understand the survivability of seeds and seedlings/wildlings harvested from forests for reforestation planting, as a measure of its genetic resource cost.

Tropical peatlands are important in relation to restoration commitments: they store vast amounts of carbon that cause high emissions upon degradation (Page & Baird 2016), house rich biodiversity (Posa et al. 2011; Husson et al. 2018), are of public health relevance (Koplitz et al. 2016; Harrison et al. 2020), and provide livelihood options and other benefits to local communities (Dommain et al. 2016). Whereas tropical peatlands in Africa and South America remain generally less altered (Roucoux et al. 2017; Dargie et al. 2019), those in Southeast Asia have experienced widespread degradation and loss (Miettinen et al. 2016). Numerous reforestation projects have thus been initiated in the region over the last three decades (Dohong et al. 2018; Smith et al. 2022). Tropical peatland reforestation includes both supporting "passive" natural regeneration and "active" tree planting, is considered important for reducing fire risk and conserving biodiversity, and presents local livelihood opportunities (Graham et al. 2017; Dohong et al. 2018; Yuwati et al. 2021).

Many tropical tree species' seeds are recalcitrant, so cannot be dried and stored (Corlett 2009; Li & Pritchard 2009), and no known tropical peatland tree species display seed dormancy (Graham et al. 2017). Unless seed/wildlings can be sown or transplanted directly from nearby forest (e.g. Saito et al. 2010; Maimunah et al. 2014), active reforestation typically involves two postgermination phases: nursery rearing of seedlings and subsequent outplanting. Selecting optimum species and approaches is important at both stages to maximize revegetation success, with numerous factors likely influencing seedling performance (e.g. species, fertilization, shading: Graham et al. 2017; Wibisono & Dohong 2017; Smith et al. 2022). In a recent meta-analysis, outplanting treatments produced weak effects on tropical peatland seedling survival and growth compared to species identity (Smith et al. 2022), yet it is unclear whether treatments are more important at the younger nurserv stage.

Numerous studies have documented tropical peatland seed species performance under both nursery conditions (e.g. Ismail & Shamsudin 2003; Graham 2013*a*; Banjarbaru Forestry Research Unit et al. 2014) and upon outplanting (see recent review in Smith et al. 2022). While tropical peatland revegetation guidelines do consider both stages (Graham et al. 2017; Wibisono & Dohong 2017), few published quantitative studies consider how these stages are linked across the "seedling lifetime" (though see Graham et al. 2013 and Turjaman et al. 2011 for specific tests involving two species). This information gap is important, given findings from tropical peatlands (Turjaman et al. 2011; Graham et al. 2013) and other ecosystems (South et al. 2001; Pardos et al. 2003; Puértolas et al. 2009) that high nursery seedling performance does not necessarily equate to high outplanting performance, the main effects of each stage may not be additive and nursery treatment choices may influence outplanted seedling performance. For tropical peatland reforestation, this limits the ability to predict the number of seedlings and length of time required, and allocate the financial and other resources necessary, to achieve planting targets.

We investigate the linkages between nursery and outplanted tropical peatland tree seedling performance to:

- (1) Quantify sources of performance variation in nursery and outplanting, specifically asking:
 - (a) Which factor(s) are associated with the greatest performance variation (survival and growth) in the nursery (species, seedling source, treatment) and upon outplanting (species, site conditions, treatments)?
 - (b) Are survival and growth rates related across species?
- (2) Determine whether nursery seedling performance predicts outplanting performance.
- (3) Calculate cumulative seedling survival from nursery to outplanting, to obtain a truer estimate of the number of seedlings required to meet reforestation targets.

Methods

Study Site

Data were collected from the Natural Laboratory of Peat-swamp Forest special research zone in Sebangau National Park, Central Kalimantan, Indonesia (Fig. 1). This is an ombrogenous, nonmasting peat-swamp forest, with peat depth ranging from 1 m in riverine areas to ≥10 m in the dome center (Page et al. 1999). At least 215 tree and 92 non-tree flora occur here, plus a diverse fauna (Husson et al. 2018), including important seed dispersers (e.g. Pongo pygmaeus wurmbii: Tarszisz et al. 2018). See Page et al. (1999) and Husson et al. (2018) for detailed descriptions of habitat characteristics and biodiversity. The mean annual rainfall is 2,978 mm, with mean daily temperature ranges of 22.0-28.5°C (Harrison et al. 2016). Water pH in the forest and nearby Sebangau River range from around 3.4 to 4.3 and 3.2 to 4.8, respectively (Thornton et al. 2018), and mean humidity (in dry months) in the area ranges from 54.9 to 73.6% (Ishikura et al. 2017).

The forest experienced selective logging over an approximately 40-year period by timber concessions until 1997 and illegal hand-loggers until 2004, following which only low-level, sporadic small-pole exploitation occurred. Past illegal logging was associated with the creation of numerous small canals, causing peat drainage, subsidence, and heightened dry season fire risk (Wösten et al. 2008). Consequently, the riverine forest has been lost since the 1950s, with sporadic fires and frequent

Restoration Ecology

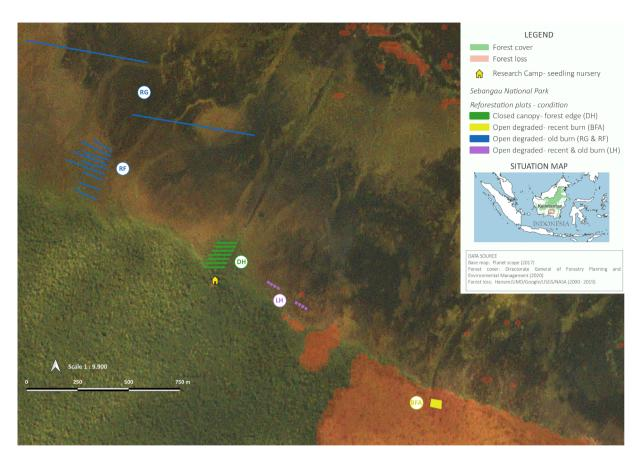


Figure 1. Map showing seedling nursery and outplanting locations in the border area of Sebangau National Park, and (inset) location of this in Kalimantan, Indonesia. The blackish area on this map to the north east of the forest edge up to the Sebangau River (visible in the top-right corner) has experienced various burns and is dominated by low-growing sedge swamp with small shrubs. The pink areas of forest loss indicated result from fires in 2006 (smaller patch) and 2015 (larger patch including outplanting site). Outplanting dataset abbreviations: RG = RG-2009; RF = RF-2012 and RF-2013 (distinct transects used in each of these trials); DH = DH-2014; LH = LH-2016; BFA = BFA-2016. Coordinates for these outplanting locations are provided in Table S1.3.

flooding occurring, and the area is now dominated by lowgrowing sedge swamps with small shrubs (Page et al. 1999; Morrogh-Bernard 2011). Since the designation of Sebangau National Park and locally-led patrols stopped illegal logging in 2004, canal blocking and forest patrols have helped restore swamp hydrology and reduce fire risk, allowing some forest and wildlife recovery (Husson et al. 2015; Harrison et al. 2021; Setyawati et al. 2021). Harsh environmental conditions (fire, flooding, dense sedge growth) in heavily degraded areas have, however, slowed natural regeneration (Graham & Page 2011; Graham 2013*b*; Setyawati et al. 2021). Tree planting has thus been trialed to accelerate reforestation (Morrogh-Bernard 2011; Graham 2013*b*; Ottay et al. 2021).

Nursery

A seedling nursery was constructed in October 2005 $(2^{\circ}19'00.46''S, 113^{\circ}54'28.23''E;$ Fig. S1.1), positioned within the forest to replicate forest light, humidity, and rainfall (described in detail by Graham et al. 2007). In September 2010, the nursery was moved gradually to a semi-open area near the forest edge $(2^{\circ}18'58.56''S, 113^{\circ}54'29.40''E;$ Fig. S1.2), to

replicate better the environmental conditions that seedlings experience upon outplanting and to allow nursery expansion. At different times, the nursery consisted of either individual netted tables or was entirely netted with fine, black netting, providing permeable roofing to reduce insect herbivore damage, give 50% shade and natural rainfall exposure.

Seeds and wildlings were sourced from adjacent relatively undisturbed forests (Fig. 1). Seeds were collected from the ground, with damaged seeds discarded, and germinated in peat trays. Soil pH, nitrogen, and phosphorus concentrations of peat used were comparable to those from adjacent forests (Table S1.1). Seedlings typically germinated after 15–30 days, depending on the species. Upon reaching 0.5-1 cm height, seeds were transferred to plastic, peat-filled polybags and given a unique numbered tag to facilitate monitoring. During dry periods, seedlings were watered with local rainwater and, when necessary, water was pumped up from the peat. Seedlings were generally grouped into species cohorts on entry into the nursery. Weeds were removed regularly by hand, taking care not to disturb seedling roots. Fertilizer was added for some seedling batches (typically 6-9 g of Dekastar Plus: 13% N, 13% P₂O₅, and 13% K₂O, plus micro-elements B, Cu, Mn, Mo, and Zn).

As details on the quantity, frequency and application method were not typically recorded, fertilizer use is categorized as non-fertilized (30 cohorts), fertilized (16 cohorts), or unknown (51 cohorts). No chemical or biological pest control agents were used.

Nursery data were collected between December 2009 and February 2014 for 40 native tropical peat-swamp forest species from 29 genera (Table S1.2). Monitoring involved recording whether a seeding was alive and measuring the height from the main stem base to the top of the highest leaf/branch. Seedlings were considered dead when all leaves were lost and the stem wood was dry; and ready for outplanting when a sufficient height was reached based on expected flood conditions at the planting site (initial outplanting height: mean 45 ± SD 24 cm; median 40 cm), with the caveat that stems and leaves appeared healthy (no withering).

Outplanting

Outplanting occurred under six distinct small-scale trials implemented between 2009 and 2016, to address applied questions relevant to the reforestation team's current knowledge (gaps) and goals. This produced a combination of species mixes (total 24 species; mean 7, range 2-11 species per trial), use of seedlings versus wildlings, treatments, and site conditions across trials. For details of planting trials and their environmental conditions see Table \$1.3. Most outplantings occurred along a 1- to 2-km-wide strip of deforested and (recent/old) burned sedge swamp between the forest edge and Sebangau River, though some also occurred near the forest edge and as supplementary planting within the relatively undisturbed forest (Fig. 1). All species used were native to tropical peat-swamp forests in the region. Outplanted seedlings were sourced mainly from our seedling nursery, but there was no continuous monitoring of tagged nursery seedlings for outplanting. No root pruning was conducted.

Seedlings were transported to outplanting locations in their plastic polybags, which were removed upon planting, taking care to minimize root disturbance. Seedlings were typically planted immediately following transport to outplanting sites. Two trials included planting in weaved organic baskets (referred to by the local name "*bakul*" herein), typically measuring 20 cm in height and 15 cm in diameter (Table S1.3). These were made by local women's cooperative groups from sustainably sourced "*purun*" sedge (*Lepironia articulata* Domin.), to increase benefits to community members that are less commonly engaged in restoration projects and reduce plastic waste from polybags. Bakuls were not removed before outplanting.

Climate: Precipitation

To investigate potential climate impacts, we used PERSIANN-CDR daily precipitation data for our location, which is generated from the PERSIANN algorithm using GridSat-B1 infrared data at a spatial resolution of 0.25° (Sorooshian et al. 2014; Ashouri et al. 2015). Using this, we calculated total precipitation for seedlings up to 2 years to match the standardized survival and growth calculations.

Data Processing and Analysis

Species Identification. Species identification follows Husson et al. (2018), with nomenclature following the Angiosperm Phylogeny Group (2016) and Taxonomic Name Resolution Service (Boyle et al. 2013). Species were classed as pioneers based on the list in Wibisono & Dohong (2017, table 7) and if not listed were considered non-pioneers.

Seedling Cohorts: Year, Project, Seedling Source, Treatments, and Site Conditions. To calculate survival rates and ensure consistency in analyses, individually monitored seedling data were grouped by seedling cohorts. For nursery studies, cohorts were defined as groups of the same species, seedling source (seedling or wildling), and treatment (fertilized, nonfertilized, or unknown) entering the nursery in a given month. For outplanting trials, seedling cohorts were defined as the same species, site condition ("open old burn," burned before 1999; "open recent burnt," burned in either 2006 or 2015; "forest edge" near the forest-sedge boundary; or "relatively undisturbed forest," for which there was no historical evidence of fire), treatment (control, bakul, roof, bakul plus roof, or-in cases where no bakuls or roofs were used and there was thus no control group-no treatment), and plot or transect (see Table \$1.3 for full details). Seedling cohorts were used to calculate survival through time and averaged for growth measurements. In total, the nursery dataset consisted of 97, and outplanting 156, seedling cohorts.

Seedling Survival and Growth. To derive comparative survival and height growth measures across nursery studies of different monitoring durations we adopted a line-fitting approach (details below) using time-series monitoring data (Smith et al. 2022). Total nursery monitoring duration averaged 318 days (median 310, range 225–509 days), whereas outplanting monitoring averaged 1,570 days (median 1,802, range 638–1,810 days). To bridge these differences, we standardized survival and height growth at 2 years (730 days), but these were compared to final survival and height, and other derived measurements (below). Our main survival and growth measures analyzed were:

(1) Survival at 2 years: Predicted using linear, exponential, power-law, asymptotic, and logistic models of mortality (inverse of survival) as a function of time. Models were run separately for nursery and outplanted cohorts. The best model fits were selected based on the lowest Akaike Information Criteria score and models with $r^2 < 0.5$ were removed, as these represented the lowest fifth percentile. Based on the best model, survival was estimated at 2 years. Line-fitting could not predict cohorts with 0% mortality that did not change throughout monitoring, thus these were manually included as 100% survival if monitoring extended beyond 2 years. Using a similar line-fitting approach, we predicted half-life, duration of time until 50% mortality, and final survival for

each nursery and outplanting seedling cohort. Predicted survival at 2 years, half-life and final survival for both stages were all strongly correlated (Fig. S1.3). For simplicity, hereafter survival at 2 years is referred to as "survival."

- (2) *Height at 2 years*: Calculated following the above method, but with seedling height fitted as a function of time. Heights recorded in the nursery ranged from 1 to 150 cm (mean $20 \pm \text{SD}$ 13; median 16 cm) and for outplanting from 3 to 290 cm (61 ± 32 ; 55 cm). Negatively predicted heights at 2 years and heights exceeding 10 m were removed. The predicted height at 2 years and final height in both stages were strongly correlated (Fig. S1.3). Predicted height at 2 years is hereafter referred to as "height."
- (3) Relative growth rates (RGR): Calculated using a similar linefitting approach. RGR as a linear form is seedling height per time unit, divided by the initial height of the monitoring time interval. For non-linear model types, we used RGR calculation adjustments derived by Paine et al. (2012). Like height, RGR was determined at a standard time of 2 years. RGR and height at 2 years were poorly correlated, especially for outplanting (Fig. S1.3H), and, thus, we ran separate analyses for these. RGR was expressed as cm cm⁻¹ day⁻¹.
- (4) Cumulative survival: Calculated sequentially at a species level, first using the predicted mean survival at 2 years in the nursery and then, of those surviving individuals, the predicted outplanting survival at 2 years, thus providing cumulative estimates over 4 years.

Statistical Analysis. To analyze survival, height, and RGR we applied a meta-analytical approach using multilevel linear models

with covariates through the "rma" function in the R package "metafor" (Viechtbauer 2010). We viewed our outplanting trials as separate studies, thus meta-analyses allowed us to account for heterogeneity across trials, and, by extension, meta-analysis was applied to the nursery study to standardize analytical approaches. For meta-analyses, survival, height, and RGR were weighted by sample size; e.g. for seedling cohort survival, sample variance was calculated as the proportion of individuals surviving minus the proportion dying, divided by the total number of individuals planted (Viechtbauer 2010). For height and RGR, we used mean raw differences between variables, including standard deviation across seedling measurements (Viechtbauer 2010). Model tests and confidence intervals were computed using the Hartung-Knapp-Sidik-Jonkman method (Pappalardo et al. 2020). Analyses were split into nursery and outplanting, and three metrics (survival, height, and RGR), totaling six models.

In multilevel linear nursery models, covariates were species identity, seedling origin, fertilization, and total precipitation. In outplanting models, covariates were species identity, site condition, site treatment, and total precipitation. In the outplanting survival model, the original planting height was included as an additional covariate, but this was not included in height and RGR models as the original height is integrated into these predictions (see above). All multilevel linear models assumed normal data distribution, yet survival should be bounded between 0 and 100% (Douma & Weedon 2019). Following survival analysis, three nursery and three outplanting species deviated by 0 and 100%, yet most predicted species-level survivals followed observed species-level averages (Fig. S1.4). Furthermore, we carried out additional tree-level generalized linear models assuming binomial distribution (Supporting Information S2). The

Table 1. Summary of five top and poorest survivors in the nursery and outplanting identified from species contrasts of survival modeling. Shown for each species are mean survival at 2 years, final survival, and number of significant (p < 0.05) contrasts. Nursery species model contrasts included 36 species and outplanting species contrasts included 23 species. All errors are presented as ± 1 SD. Local and family names for each species are provided in Table S1.2.

Reforestation stage	Performance	Species	Survival (%) at 2 years	Final survival (%)	Significant survival contrasts
Nursery	Top survivors	Calophyllum hosei	84 ± 11	94 ± 3	7
		Memecylon sp. 1	95 ± 8	76 ± 40	6
		Shorea balangeran	92 ± 3	92 ± 3	6
		Diospyros areolata (bantamensis)	88 ± 6	91 ± 4	6
		Lophopetalum cf. rigidum	83 ± 9	91 ± 8	6
	Poor survivors	Sandoricum beccarianum	0	0	21
		<i>Syzygium</i> sp. 6 cf. <i>myrtifolium</i> (<i>campanulatum</i>)	2	41	20
		Syzygium sp. 15	19 ± 18	27 ± 35	20
		Melaleuca cajuputi	27 ± 32	45 ± 26	15
		Combretocarpus rotundatus	34 ± 39	37 ± 33	14
Outplanting	Top survivors	Lophopetalum cf. rigidum	89 ± 13	79 ± 20	5
		Elaeocarpus acmocarpus	83 ± 1	82 ± 2	5
		<i>Syzygium</i> sp. 6 cf. <i>myrtifolium</i> (<i>campanulatum</i>)	83 ± 11	62 ± 10	5
		Shorea balangeran	50 ± 20	42 ± 20	5
		Calophyllum sclerophyllum	49 ± 39	34 ± 40	5
	Poor survivors	Palaquium leiocarpum	9 ± 9	4 ± 9	23
		Palaquium pseudorostratum	13 ± 14	6 ± 12	23
		Horsfieldia crassifolia	21 ± 25	11 ± 17	23
		Licania splendens	23 ± 12	10 ± 7	23
		Calophyllum hosei	31 ± 34	20 ± 29	23

advantage of binomial models was avoiding erroneous predictions of survival outside the natural bounds of 0 and 100%, but the disadvantage was the inability to standardize the time interval of analysis due to highly heterogeneous tree census intervals. The major findings of the multilevel linear models and generalized linear models were similar (see Supporting Information S2) and, given the advantages and disadvantages associated with both approaches, we have opted to be consistent in the type of statistical approach used across survival, height, and RGR analyses.

To further investigate species differences in our multilevel linear models, we generated species contrasts by releveling the dataset and running multiple models with different species as the initial comparator (Viechtbauer 2010). The ability of nursery species seedling performance to predict outplanting performance was determined using linear models averaging survival, height, and RGR across other factors (e.g. treatments, site conditions, etc.) per species.

All analyses were performed in R v4.2.0 (R Core Team 2022), using the packages "tidyverse" (Wickham et al. 2019)

and "readxl" (Wickham & Bryan 2022) for data processing. Model diagnostics such as residual versus fitted values, publication bias using funnel plots, and sensitivity analysis of study-site outliers were checked using "metafor" (Viechtbauer 2010). GLMM residuals and diagnostics were checked using the "DHARMa" package (Hartig 2020).

Results

A total of 5,311 nursery seedlings were monitored, representing 21,478 data points from 40 species, with 2–757 individuals per species; whereas across outplanting, a total of 5,517 seedlings were monitored, yielding 87,485 data points from 24 species, with 2–1,176 seedlings per species (Table S1.2). In total, survival, height, or RGR measurements were shared across the two stages for 21 species. However, the inability of line fitting to predict survival, height, and RGR in all cases, for instance due to stochastic changes through time, means the number of species in specific analyses varied.

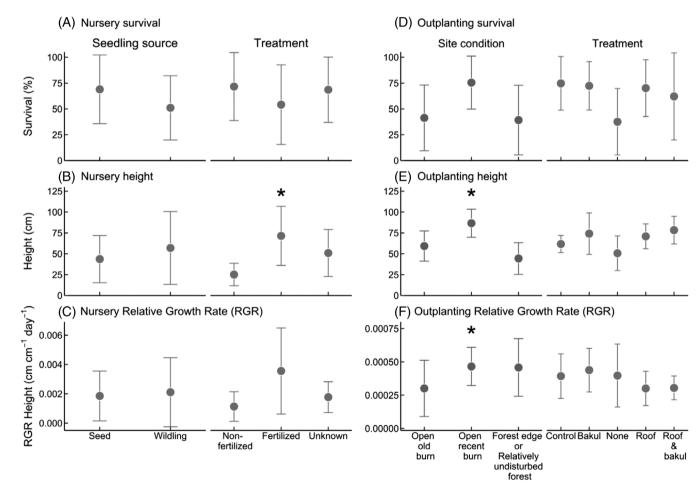


Figure 2. Tree seedling survival and growth averages in relation to seedling source and treatments in the nursery, and outplanting site condition and treatment. Nursery (A) survival and (B) height at 2 years and (C) relative growth rate are averaged across seedling source (seed vs. wildling) and treatment (fertilized, non-fertilized, or unknown). Outplanting seedling performance is averaged across site condition (forest edge or relatively undisturbed forest, open recent burned or open old burn) and treatments (roofed and weaved rattan bakset [*bakul*], roof only, bakul only, none, and control). Asterisks above nursery treatment represent significant differences to non-fertilized controls (Table S1.5) and for outplanting site conditions represents significant difference to open old burn (Table S1.6). Each bar represents averages across species for the factor and error bars are ± 1 SD.

Sources of Variation in Seedling Performance in Nursery and Field

Seedling survival averaged 67% (confidence interval [CI] 60-74%) in the nursery and 44% (38-49%) for outplanting. For the species shared across both stages, nursery survival was still higher (mean 70%; outplanting 44%). In both stages, there were significant species differences in survival (Tables \$1.2, \$1.4, & \$1.5). The bestperforming nursery species in terms of survival were Calophyllum hosei, Memecylon sp.1, and Shorea balangeran (means \geq 89% at 2 years) (Table 1). For outplanting, all species outperformed five poor survivors, namely Palaquium leiocarpum, Palaquium pseudorostratum, Horsfieldia crassifolia, Licania splendens, and C. hosei (means ≤33% at 2 years); nevertheless, we list topperforming species with highest survival in Table 1. While the mean survival of pioneer species was lower than for nonpioneers in the nursery and higher on outplanting, these differences were not significant (Table \$1.4). Nurserv and outplanted seedling survival were not significantly influenced by any other factors. There were no significant differences in survival due to nursery seedling source, original planting height and site conditions for outplantings, and treatments or precipitation for both stages (Tables S1.4 & S1.5; Fig. 2). Survival and height were not significantly correlated across species in the nursery ($r_s = 0.09$, degrees of freedom [df] = 30, p = 0.606) or in outplantings ($r_s = 0.38$, df = 17, p = 0.109).

Nursery (mean 45; CI 38-51 cm) and outplanting (55; 51-59 cm) seedling heights were similar. There were significant species height differences in both stages (Tables \$1.2, S1.4, & S1.5). Across all trials, the fasting growing nursery species were Memecylon sp. 2 and Combretocarpus rotunda*tus* (means >0.005 cm cm⁻¹ day⁻¹); and upon outplanting were C. hosei and Nephelium lappaceum (>0.0007 cm cm⁻¹ day⁻¹). Seedling height and RGR were significantly influenced by some factors other than species identity. In the nursery, fertilization increased seedling height by almost 185%, from an average 25 cm without to 71 cm with fertilizers (Fig. 2B). Although unknown fertilized seedlings were taller, these were not significantly different from controls, suggesting this group contained a mixture of fertilized and unfertilized seedlings (Table S1.4; Fig. 2B). RGR was higher for fertilized compared to non-fertilized seedlings, but this was not significant (Table S1.5; Fig. 2C). Nursery wildlings did not significantly differ in heights or RGR compared to seedlings reared from seeds (Table S1.5). Outplanting treatments of bakuls, roofs and their combination did not significantly influence seedling height or RGR (Table S1.6).

Site conditions significantly affected outplanted seedling height and RGR (Table S1.6; Fig. 2). Seedlings outplanted in open recent burn were 46% taller than in open old burn conditions and showed higher RGR, though there were no differences in height or RGR between relatively undisturbed forest and open old burn conditions (Fig. 2E). Nursery seedling height showed a declining trend (p = 0.05) with higher precipitation (Table S1.5; Fig. S1.4), with lower heights experiencing above 8,700 mm precipitation over 2 years. Similarly, nursery RGR was lower with higher precipitation, but not significantly (Table S1.5; Fig. S1.4). Outplanted

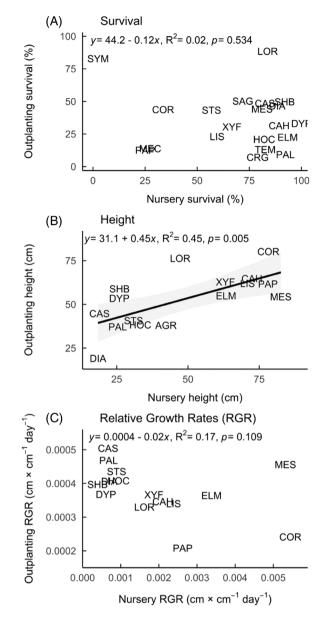


Figure 3. Nursery seedling performance used to predict outplanted seedling (A) survival, (B) height, and (C) relative growth rates (RGR) for 21 tropical peat-swamp forest species from Sebangau National Park, Indonesia. Species abbreviations: AGR, Aglaia rubiginosa; CAH, Calophyllum hosei; CAS, Calophyllum sclerophyllum; COR, Combretocarpus rotundatus; CRG, Cratoxylon glaucum; DIA, Diospyros areolata (bantamensis); DYP, Dyera polyphylla (lowii); ELM, Elaeocarpus mastersii; HOC, Horsfieldia crassifolia; LIS, Licania splendens; LOR, Lophopetalum cf. rigidum; MEC, Melaleuca cajuputi; MES, Memecylon sp. 2 (local name: milas); PAL, Palaquium leiocarpum; PAP, Palaquium pseudorostratum; SAG, Santiria cf. griffithi; SHB, Shorea balangeran; STS, Stemonurus cf. scorpiodes; SYM, Syzygium sp. 6 cf. myrtifolium (campanulatum); TEM, Ternstroemia magnifica; and XYF, Xylopia fusca. Only significant linear model line of best for is shown with 95% error margins.

seedling height and RGR showed no significant relationship with precipitation (Table S1.6; Fig. S1.4.). However, we note that outplanting occurred during drier conditions than in the

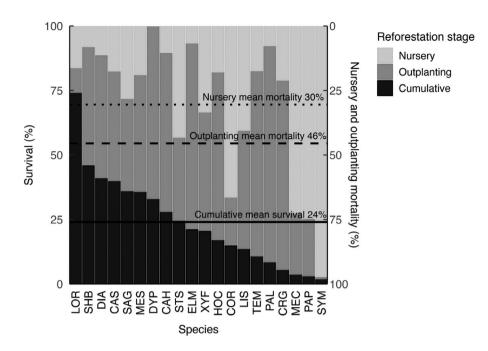


Figure 4. Cumulative seedling survival from rearing in the nursery to outplanting in degraded peatlands for 20 tropical peat-swamp forest species from Sebangau National Park, Indonesia. Bars represent sequential survival from nursery to outplanting, each for a standard 2-year period calculated separately for each stage (see Methods). Species abbreviations follow those in Figure 3.

nursery and outplanting did not occur during exceptionally wet periods (highest total precipitation, 6,500 mm; Fig. S1.5).

Does Species Seedling Nursery Performance Predict Outplanting Performance?

Following species model contrasts, 14 top surviving species were shared across the two stages, out of 19 species. Only outplanted seedling height was predicted by nursery height, and not survival or RGR (Fig. 3). Species survival from our nursery was not significantly correlated with the frequency of species use in tropical peatland outplanting projects in Central Kalimantan identified by Smith et al. (2022) (Fig. S1.6).

Cumulative Survival from Nursery to Outplanting

Mean cumulative seedling survival from nursery to outplanting was $24 \pm SD$ 18% (median 21%) (Fig. 4). In other words, if rearing 1,000 seedlings, we would expect on average 240 to survive after 4 years (2 years each in nursery and outplanting). For most species, nursery survival rates were higher than outplanting (Fig. 4). Lophopetalum cf. rigidum was the only species exceeding 50% cumulative survival, surviving well in both the nursery and outplanting (Fig. 4).

Discussion

Our study represents a rare, detailed analysis of tree seedling survival and growth across the two common active reforestation stages: nursery and outplanting. This addresses a growing need to understand how nursery seedling quality influences outplanting success in tropical ecosystems (Grossnickle & MacDonald 2018) and especially in tropical peatlands, for which studies of cumulative seedling performance are rare (though see Turjaman et al. 2011; Graham et al. 2013). In so doing, we identify sources of variation in seedling performance, including in relation to both species and treatments (Q1a); relationships between survival and growth rates across species (Q1b), and between nursery and outplanting (Q2). Such information is important to help practitioners consider how cumulative seedling performance under differing nursery and outplanting conditions may interact to influence a project's ability to meet its reforestation targets, and the genetic and other resources that may be required to meet these targets (Q3).

We found that the most consistent source of variation in seedling performance in both stages was species identity, which was indeed the only significant source of variation for survival. We also observed no significant difference in survival between pioneer and non-pioneer species in both stages. Together, these findings illustrate the importance of species selection and point toward the challenge of effectively screening diverse tropical peatland tree flora for reforestation (Smith et al. 2022). This is complicated further by our observation that nursery seedling survival and growth did not consistently predict outplanting performance, except for height. Thus, it may be impossible to screen for nursery traits as a predictor of outplanting performance, especially as others have found generally weak traits relationships from seedlings to mature trees (Cornelissen et al. 2003). This implies that species selection may need to be considered separately for survival and growth, depending on a planting project's targets. Furthermore, the observation that species survival from our nursery was not significantly correlated with the frequency of species use in tropical peatland outplanting projects in Central Kalimantan identified by Smith et al. (2022), indicates that factors other than nursery survival govern outplanting species selection.

Available nutrients in tropical peat soils are usually low (Page et al. 1999; Yule & Gomez 2009) and, unsurprisingly, despite the potentially higher phosphorus levels in commercially sourced peat used in the nursery, we detected a large positive influence of fertilizer application on nursery seedling growth. Similar growth responses have been reported in other nursery studies, though effects vary greatly between species (Yuwati et al. 2015; Mawazin 2017). Nursery seedling height and RGR did not differ for wildlings compared to seedlings reared from seed.

Site condition did not significantly influence outplanted seedling survival across our datasets, but seedlings planted in recently burnt open sites were taller with a higher RGR than those in open degraded and relatively undisturbed forests, possibly owing to (short-term) provision of nutrients from ash (Agus et al. 2020). While the use of bakuls, roofs, and their combination did lead to greater height across all species, the absolute height increase was marginal and there were no significant influences on RGR or survival. Overall, this indicates a limited impact of bakul use on seedling performance. Furthermore, despite the higher cost, bakuls have the advantage of potential provision of alternative income benefits (e.g. USD 800 income across two groups involving 19 local women, from producing 3,000 bakul for Borneo Nature Foundation-related planting in 2019: BNF, unpublished data), plus avoiding the plastic waste costs associated with polybags (Haase et al. 2021).

Our tests revealed no influence of precipitation on survival in either stage and inconsistent growth responses. There was a negative trend for precipitation and seedling height but not RGR in the nursery, and for outplanted seedlings there was no significant influence of precipitation on either variable. This may be because outplanting typically occurred in relatively drier periods than those experienced in the nursery and that nursery (but not outplanted) seedlings were watered during dry periods.

We found that seedling survival across species was substantially higher in the nursery compared to outplanting, and only a mean of 24% of seedlings would be expected to survive 4 years from nursery to the field. On this basis, obtaining and allocating genetic and financial resources totaling around four times an intended cumulative target would be required to meet that target. This is particularly important for planning sustainable seedling sourcing involving wild harvesting and where target species may be (locally) rare (e.g. Nephelium lappaceum is relatively rare at our site; Harrison et al. 2010). While this may be less problematic for seeds in tropical peatlands than other forest systems, owing to the former's lack of seed bank (Graham & Page 2018), it may create a larger issue for wildlings by limiting the ecosystem's ability to replace these. Given the billions to trillions of trees aimed to be planted worldwide (Holl & Brancalion 2020), and ambitious aims to restore tropical peatlands in countries such as Indonesia (BRGM 2018), this is of both global and national policy relevance. It also highlights the relatively limited usefulness of (tropical peatland) revegetation projects employing solely the nursery seedling stock or a number of seedlings planted as their restoration target, or using these as sole indicators of success (as discussed in Fleischman et al. 2020; Di Sacco et al. 2021).

Our analyses across nursery and outplanting offer an approach to leverage interventions to maximize cumulative survival for tropical peatland reforestation. Seedling survival was much lower in outplanting than in the nursery, thus perhaps generating opportunity to target interventions and screening in the nursery to positively influence outplanting survival. Similar to other forestry sectors, hardening is used in tropical peatlands to acclimatize nursey seedlings to, e.g., higher light and reduced watering before planting (Dommain et al. 2016; Graham et al. 2017). Given our weak nursery and outplanting treatment results, and those identified in Smith et al.'s (2022) wider systematic review, we propose such hardening should be tailored more specifically toward conditions common in degraded peatlands; e.g. flooding seedlings. While tropical peatland nursery studies have investigated tree species flooding tolerance (Santosa et al. 2014; Tata et al. 2022), to our knowledge these do not outplant survivors versus unflooded control seedlings to determine whether nursery flooding treatments influence outplanted seedling survival. Other relevant treatments may include mycorrhiza inoculation to avoid/reduce fertilizer use (Turjaman et al. 2011; Graham et al. 2013), full leaf scorching to stimulate post-fire resprouting and identify species' fire regeneration adaptations (Hadi et al. 2019), and seedling flammability (Rahman et al. 2023). Research to address these questions using rigorous controlled experimental designs could thus be highly beneficial to revegetation efforts in tropical peatlands and more widely.

Our study exhibits some limitations that would be beneficial to address in the future. First, as detailed in the Methods, we did not track performance for individually identified seedlings from nursery to field, thus preventing direct assessment of interactions between nursery and field conditions and treatments. Second, as also noted by Smith et al. (2022), we had no data on "natural" seedling survival and growth rates in intact peatswamp forests as a reference for comparison to nursery and outplanting performance. Finally, we did not monitor seedling germination, which may also vary within and between species in tropical peatlands (Graham et al. 2007; Tarszisz et al. 2018), potentially further influencing the genetic and financial resources required to reach active revegetation targets. Future studies could also benefit from incorporating data on seed sizes and numbers produced as additional resource cost parameters and extending the monitoring period.

In summary, we illustrate the value of combining seedling performance data from the two key post-germination stages typical of replanting projects—nursery and outplanting—to understand the sources of variation in performance, potential survival bottlenecks and intervention points, and estimate cumulative seedling survival and growth. Based on this, we highlight the need to: (1) screen more species for planting in tropical peatland reforestation, especially for traits enhancing resilience to degraded peat conditions (e.g. flooding tolerance, resprouting post-fire, mycorrhizal colonization); (2) trial interventions in nurseries with the aim of improving outplanting performance (e.g. hardening to flooding); and (3) generate alternative incomes through developing nursery-outplanting cycles that enhance or have no detrimental impact on outplanting performance (e.g. bakuls in our study). We encourage wetland reforestation, in particular tropical peatland revegetation, projects to account for cumulative survival across the nursery and outplanting in their analyses to provide truer estimates of the genetic and financial cost of wetland reforestation.

Acknowledgments

We thank the Indonesian Ministry of Research and Technology, Sebangau National Park, and the Center for the International Cooperation in Sustainable Management of Tropical Peatlands (UPT LLG CIMTROP-UPR) for permissions and support. L. Graham contributed toward Table S1.1 and Figure S1.1 and, together with Ebenezer and Andri Thomas, established the original seedling nursery and associated site protocols, which served as a foundation for our nursery studies. We thank the late S. Limin and Y. Jagau, plus I. Kulu, Hendri, Santiano, Y. Ermiasi, J. B. Ottay, and A. Ferisa for field coordination assistance; S. Husson, L. D'Arcy, and S. Page for support; and P. Y. Teo and N. E. Binte Rahman for help processing monitoring data. W. Giesen provided input regarding species identification updates and J. Catto aided in sourcing precipitation data. Funding was provided by: The Orangutan Project, Arcus Foundation, Darwin Initiative, Save the Orangutan, Orangutan Land Trust, U.S. Fish and Wildlife Service Great Apes Conservation Fund, Ocean Parks Conservation Foundation Hong Kong, European Outdoor Conservation Association, Rufford Small Grants For Nature, Taronga Zoo, European Association of Zoos and Aquaria, Fundacion Bioparc and UKRI through the Global Challenges Research Fund (GCRF) grant number NE/T010401/1. S.W.S. was funded by the Singaporean Ministry of Education Academic Research Fund (MOE2018-T2-2-156). The full datasets supporting this study are deposited in the UK CEH Environmental Information Data Centre (Harrison et al. 2023). No novel code was used to generate these findings, and the code used is freely available as part of packages or existing published sources referenced in the text.

LITERATURE CITED

- Agus C, Ilfana ZR, Azmi FF, Rachmanadi D, Widiyatno, Wulandari D, Santosa PB, Harun MK, Yuwati TW, Lestari T (2020) The effect of tropical peat land-use changes on plant diversity and soil properties. International Journal of Environmental Science and Technology 17:1703–1712. https://doi.org/10.1007/s13762-019-02579-x
- Angiosperm Phylogeny Group (2016) An update of the angiosperm phylogeny group classification for the orders and families of flowering plants: APG IV. Botanical Journal of the Linnean Society 181:1–20. https://doi.org/ 10.1111/boj.12385
- Ashouri H, Hsu K-L, Sorooshian S, Braithwaite DK, Knapp KR, Cecil LD, Nelson BR, Prat OP (2015) PERSIANN-CDR: daily precipitation climate data record from multisatellite observations for hydrological and climate studies. Bulletin of the American Meteorological Society 96:69– 83. https://doi.org/10.1175/BAMS-D-13-00068.1

- Banjarbaru Forestry Research Unit, FORDA, Graham LB (2014) Tropical peat swamp forest silviculture in Central Kalimantan. Kalimantan Forests and Climate Partnership, Palangka Raya, Indonesia
- Boyle B, Hopkins N, Lu Z, Raygoza Garay JA, Mozzherin D, Rees T, et al. (2013) The taxonomic name resolution service: an online tool for automated standardization of plant names. BMC Bioinformatics 14:16. https://doi.org/10.1186/1471-2105-14-16
- BRG (2018) Mengawali restorasi gambut Indonesia [Beginning restoration of Indonesia's peatlands]. Badan Restorasi Gambut, Jakarta, Indonesia
- Corlett RT (2009) The ecology of tropical East Asia. Oxford University Press, Oxford
- Cornelissen JHC, Cerabolini B, Castro-Díez P, Villar-Salvador P, Montserrat-Martí G, Puyravaud JP, Maestro M, Werger MJA, Aerts R (2003) Functional traits of woody plants: correspondence of species rankings between field adults and laboratory-grown seedlings? Journal of Vegetation Science 14:311–322. https://doi.org/10.1111/j.1654-1103.2003.tb02157.x
- Dargie GC, Lawson IT, Rayden TJ, Miles L, Mitchard ETA, Page SE, Bocko YE, Ifo SA, Lewis SL (2019) Congo basin peatlands: threats and conservation priorities. Mitigation and Adaptation Strategies for Global Change 24: 669–686. https://doi.org/10.1007/s11027-017-9774-8
- Di Sacco A, Hardwick KA, Blakesley D, Brancalion PHS, Breman E, Cecilio Rebola L, et al. (2021) Ten golden rules for reforestation to optimize carbon sequestration, biodiversity recovery and livelihood benefits. Global Change Biology 27:1328–1348. https://doi.org/10.1111/gcb.15498
- Dohong A, Abdul Aziz A, Dargusch P (2018) A review of techniques for effective tropical peatland restoration. Wetlands 38:275–292. https://doi.org/ 10.1007/s13157-018-1017-6
- Dommain R, Dittrich I, Giesen W, Joosten H, Rais D, Silvius M, Wibisono I (2016) Ecosystem services, degradation and restoration of peat swamps in the southeast Asian tropics. Pages 255–290. In: Bonn A, Allott T, Evans M, Stoneman R, Joosten H (eds) Peatland restoration and ecosystem services: science, policy and practice. Cambridge University Press, Cambridge. https://doi.org/10.1017/CBO9781139177788.015
- Douma JC, Weedon JT (2019) Analysing continuous proportions in ecology and evolution: a practical introduction to beta and Dirichlet regression. Methods in Ecology and Evolution 10:1412–1430. https://doi.org/10. 1111/2041-210X.13234
- Fleischman F, Basant S, Chhatre A, Coleman EA, Fischer HW, Gupta D, et al. (2020) Pitfalls of tree planting show why we need people-centered natural climate solutions. Bioscience 70:947–950. https://doi.org/10.1093/biosci/biaa094
- Graham LLB (2013*a*) A literature review of the ecology and silviculture of tropical peat swamp forest tree species found naturally occurring in Central Kalimantan. Kalimantan Forests and Climate Partnership, Palangka Raya, Indonesia
- Graham LLB (2013*b*) Restoration from within: an interdisciplinary methodology for tropical peat swamp forest restoration in Indonesia. PhD dissertation. University of Leicester, Leicester
- Graham LLB, D'Arcy L, Page SE, Eser E, Limin S (2007) Understanding the growth strategies of tropical peat swamp forest tree species: establishing potential restoration tools. In: Rieley JO, Banks CJ, Radjagukguk B (eds) Carbon-climate-human interaction on tropical peatland. Proceedings of the International Symposium and Workshop on Tropical Peatland. EU Carbopeat and Restorpeat Partnership, Gadjah Mada University, Indonesia and University of Leicester, U.K.
- Graham LLB, Giesen W, Page SE (2017) A common-sense approach to tropical peat swamp forest restoration in Southeast Asia. Restoration Ecology 25: 312–321. https://doi.org/10.1111/rec.12465
- Graham LLB, Page SE (2011) Artificial bird perches for the regeneration of degraded tropical peat swamp forest: a restoration tool with limited potential. Restoration Ecology 20:631–637. https://doi.org/10.1111/j.1526-100X.2011.00805.x
- Graham LLB, Page SE (2018) A limited seed bank in both natural and degraded tropical peat swamp forest: the implications for restoration. Mires and Peat 22:1–13. https://doi.org/10.19189/MaP.2017.OMB.302
- Graham LLB, Turjaman M, Page SE (2013) Shorea balangeran and Dyera polyphylla (syn. Dyera lowii) as tropical peat swamp forest restoration

transplant species: effects of mycorrhizae and level of disturbance. Wetlands Ecology and Management 21:307–321. https://doi.org/10.1007/ s11273-013-9302-x

- Griscom BW, Adams J, Ellis PW, Houghton RA, Lomax G, Miteva DA, et al. (2017) Natural climate solutions. Proceedings of the National Academy of Sciences of the United States of America 114:11645–11650. https:// doi.org/10.1073/pnas.1710465114
- Grossnickle SC, MacDonald JE (2018) Seedling quality: history, application, and plant attributes. Forests 9:283. https://doi.org/10.3390/f9050283
- Haase DL, Bouzza K, Emerton L, Friday JB, Lieberg B, Aldrete A, Davis AS (2021) The high cost of the low-cost polybag system: a review of nursery seedling production systems. Land 10:826. https://doi.org/10.3390/ land10080826
- Hadi EEW, Sofyan A, Bastoni (2019) Fagraea fagrans roxb., potential species for peatland revegetation in South Sumatera. Pages 19–27. In: The Proceeding of the International Symposium on Bioremediation, Biomaterial, Revegetation, and Conservation 2018, Bogor, Indonesia
- Harrison ME, Brugues Sintes P, Kusin K, Katoppo DR, Marchant NC, Morrogh-Bernard HC, Nasir D, Ripoll Capilla B, Salahudin, Smith SW (2023). Seedling survival and growth in nursery and outplanting in Sebangau National Park, Central Kalimantan, Indonesia, 2009-2016. NERC EDS Environmental Information Data Centre. https://doi.org/10.5285/23e48f2b-cdd9-49bf-8048-f17771d72d9b
- Harrison ME, Husson SJ, Zweifel N, D'Arcy LJ, Morrogh-Bernard HC, Cheyne SM, van Noordwijk MA, van Schaik CP. (2010) The fruiting phenology of peat-swamp forest tree species at Sabangau and Tuanan, Central Kalimantan, Indonesia. Report for the Kalimantan Forests and Climate Partnership, Palangka Raya, Indonesia
- Harrison ME, Nasir D, Healy W, Kulu IP, Husson SJ, Santiano, Purwanto A, Iwan, Page SE, van Veen F, Imron MA (2021) The importance of monitoring research in assessing impacts of anthropogenic activities on tropical peatland biodiversity: examples from Central Kalimantan, Indonesia. Pages 44–50. In: Peatlands and peat—source of ecosystem services. Abstract book: Oral presentations. Proceedings of the 16th International Peatland Congress. International Peatland Society, Tallinn, Estonia
- Harrison ME, Wijedasa LS, Cole LES, Cheyne SM, Choiruzzad SAB, Chua L, et al. (2020) Tropical peatlands and their conservation are important in the context of COVID-19 and potential future (zoonotic) disease pandemics. PeerJ 8:e10283. https://doi.org/10.7717/peerj.10283
- Harrison ME, Zweifel N, Husson SJ, Cheyne SM, D'Arcy LJ, Harsanto FA, et al. (2016) Disparity in onset timing and frequency of new flowering and fruiting events in two Bornean peat-swamp forests. Biotropica 48:188–197. https://doi.org/10.1111/btp.12265
- Hartig F (2020) DHARMa: residual diagnostics for hierarchical (multi-level/mixed) regression models. Version 0.3.3.0. https://CRAN.R-project.org/ package=DHARMa
- Holl KD, Brancalion PHS (2020) Tree planting is not a simple solution. Science 368:580–581. https://doi.org/10.1126/science.aba8232
- Husson SJ, Limin SH, Adul, Boyd NS, Brousseau JJ, Collier S, et al. (2018) Biodiversity of the Sabangau tropical peat-swamp forest, Indonesian Borneo. Mires and Peat 22:1–50. https://doi.org/10.19189/MaP.2018.OMB.352
- Husson SJ, Morrogh-Bernard H, Santiano, Purwanto A, Harsanto FA, Mclardy C, D'Arcy LJ (2015) Bornean orangutans in the Sabangau peatswamp forest. Pages 200–207. In: Lanjouw A, Rainer H, White A (eds) State of the apes: industrial agriculture and ape conservation. The Arcus Foundation, New York
- Ishikura K, Yamada H, Toma Y, Takakai F, Morishita T, Darung U, Limin A, Limin SH, Hatano R (2017) Effect of groundwater level fluctuation on soil respiration rate of tropical peatland in Central Kalimantan, Indonesia. Soil Science and Plant Nutrition 63:1–13. https://doi.org/10.1080/00380768.2016.1244652
- Ismail P, Shamsudin I (2003) Raising planting materials of peat swamp forest species. Journal of Tropical Forest Science 15:237–240. https://www. jstor.org/stable/23616341
- Koplitz SN, Mickley LJ, Marlier ME, Buonocore JJ, Kim PS, Liu T, et al. (2016) Public health impacts of the severe haze in equatorial Asia in September-

October 2015: demonstration of a new framework for informing fire management strategies to reduce downwind smoke exposure. Environmental Research Letters 11:094023. https://doi.org/10.1088/1748-9326/11/9/094023

- Li D-Z, Pritchard HW (2009) The science and economics of ex situ plant conservation. Trends in Plant Science 14:614–621. https://doi.org/10.1016/j. tplants.2009.09.005
- Maimunah S, Adrian, Amin AM (2014) Uji ketahanan tumbuh beberapa jenis pohon endemik rawa gambut dengan pendekatan teknik aerial seeding pada lahan gambut terdegradasi [Growth resistance test of several endemic peat swamp tree species using aerial seeding techniques on degraded peatlands]. Pages 484–491. In: Prehaten D, Syahbudin A, Andiyani RD (eds) Prosiding Seminar Nasional Silvikultur II "Pembaruan Silvikultur untuk Mendukung Pemulihan Fungsi Hutan Menuju Ekonomi Hijau" [Proceedings of the Second National Silviculture Seminar "Silviculture Reform to Support the Restoration of Forest Functions Towards a Green Economy"]. Universitas Gadjah Mada, Yogyakarta, Indonesia
- Mawazin (2017) Pengaruh media dan dosis pupuk majemuk terhadap pertumbuhan bibit ramin di persemaian permanen Sukomoro, Sumatra Selatan [Effect of media and dose of compound fertilizer on the growth of ramin seedlings in the Sukomoro permanent nursery, South Sumatra]. Prosiding Seminar Nasional Masyarakat Biodiversitas Indonesia 3:390–395
- Miettinen J, Shi C, Liew SC (2016) Land cover distribution in the peatlands of peninsular Malaysia, Sumatra and Borneo in 2015 with changes since 1990. Global Ecology and Conservation 6:67–78. https://doi.org/10. 1016/j.gecco.2016.02.004
- Morrogh-Bernard H (2011) A case study to restore the damaged peatlands of Sabangau to their natural hydrological state. The Orangutan Tropical Peatland Project, Palangka Raya, Indonesia
- Ottay JB, Harrison ME, Nasir D, Ermiasi Y, Brugues Sintes P, Kusin K, et al. (2021) Tropical peatland biodiversity conservation and revegetation: towards 1 million trees replanted in Sebangau National Park, Indonesian Borneo In: Peatlands and peat—source of ecosystem services. Abstract book: poster presentations. Proceedings of the 16th International Peatland Congress. International Peat Society, Tallinn, Estonia
- Page SE, Baird AJ (2016) Peatlands and global change: response and resilience. Annual Review of Environment and Resources 41:35–57. https://doi.org/ 10.1146/annurev-environ-110615-085520
- Page SE, Rieley JO, Shotyk ØW, Weiss D (1999) Interdependence of peat and vegetation in a tropical peat swamp forest. Philosophical Transactions of the Royal Society of London B 354:1885–1897. https://doi.org/10.1098/rstb.1999.0529
- Paine CET, Marthews TR, Vogt DR, Purves D, Rees M, Hector A, Turnbull LA (2012) How to fit nonlinear plant growth models and calculate growth rates: an update for ecologists. Methods in Ecology and Evolution 3:245–256. https://doi.org/10.1111/j.2041-210X.2011.00155.x
- Pappalardo P, Ogle K, Hamman EA, Bence JR, Hungate BA, Osenberg CW (2020) Comparing traditional and bayesian approaches to ecological meta-analysis. Methods in Ecology and Evolution 11:1286–1295. https:// doi.org/10.1111/2041-210X.13445
- Pardos M, Royo A, Gil L, Pardos JA (2003) Effect of nursery location and outplanting date on field performance of pinus halepensis and quercus ilex seedlings. Forestry: An International Journal of Forest Research 76:67– 81. https://doi.org/10.1093/forestry/76.1.67
- Pedrini S, Gibson-Roy P, Trivedi C, Gálvez-Ramírez C, Hardwick K, Shaw N, Frischie S, Laverack G, Dixon K (2020) Collection and production of native seeds for ecological restoration. Restoration Ecology 28:S228– S238. https://doi.org/10.1111/rec.13190
- Pörtner HO, Scholes RJ, Agard J, Archer E, Arneth A, Bai X, et al. (2021) IPBES-IPCC co-sponsored workshop report on biodiversity and climate change. IPBES and IPCC
- Posa MRC, Wijedasa LS, Corlett RT (2011) Biodiversity and conservation of tropical peat swamp forests. Bioscience 61:49–57. https://doi.org/10. 1525/bio.2011.61.1.10
- Puértolas J, Benito LF, Peñuelas JL (2009) Effects of nursery shading on seedling quality and post-planting performance in two mediterranean species with contrasting shade tolerance. New Forests 38:295–308. https://doi.org/10. 1007/s11056-009-9148-5

- R Core Team (2022). R: A language and environment for statistical computing. R Foundation for Statistical Computing. Vienna, Austria. https://www.Rproject.org/
- Rahman NEB, Smith SW, Lam WN, Chong KY, Chua MSE, Teo PY, et al. (2023) Leaf decomposition and flammability are largely decoupled across species in a tropical swamp forest despite sharing some predictive leaf functional traits. New Phytologist 238:598–611. https://doi.org/10.1111/nph. 18742
- Roucoux KH, Lawson IT, Baker TR, Del Castillo Torres D, Draper FC, Lähteenoja O, et al. (2017) Threats to intact tropical peatlands and opportunities for their conservation. Conservation Biology 31:1283–1292. https:// doi.org/10.1111/cobi.12925
- Saito H, Gaman S, Erosa P, Turjaman M, Limin SH, Tamai Y, Shibuya M (2010) A comparison of site preparation by weeding prior to the direct sowing of *Shorea balangeran* for the reforestation of degraded peat swamp lands in Central Kalimantan, Indonesia. Pages 157–165. Proceeding of 2nd International Workshop on Wild Fire and Carbon Management in Peat-Forest in Indonesia, Palangka Raya, Indonesia
- Santosa PB, Yuwati TW, Rachmanadi D, Rusmana, Graham LLB (2014) Response of peat swamp forest species seedlings to flooding. Pages 36– 44. In: Banjarbaru Forestry Research Unit, FORDA, Graham LLB (eds) Tropical peat swamp forest silviculture in Central Kalimantan. Kalimantan Forests and Climate Partnership, Palangka Raya, Indonesia
- Setyawati T, Julianti N, Pratiwi, Mulyanto B, Subiakto A (2021) Indicator for peat natural recovery in Sebangau National Park in Central Kalimantan, Indonesia. IOP Conference Series: Earth and Environmental Science 914: 012034. https://doi.org/10.1088/1755-1315/914/1/012034
- Smith SW, Rahman NEB, Harrison ME, Shiodera S, Giesen W, Lampela M, et al. (2022) Tree species that 'live slow, die older' enhance tropical peat swamp reforestation: evidence from a systematic review. Journal of Applied Ecology 59:1950–1966. https://doi.org/10.1111/1365-2664.14232
- Sorooshian S, Hsu K, Braithwaite D, Ashouri H, NOAA CDR Program (2014) NOAA Climate Data Record (CDR) of Precipitation Estimation from Remotely Sensed Information using Artificial Neural Networks (PERSIANN-CDR), Version 1 Revision 1. NOAA National Centers for Environmental Information
- South DB, Rose RW, Mcnabb KL (2001) Nursery and site preparation interaction research in the United States. New Forests 22:43–58. https://doi.org/10. 1023/A:1012079014625
- Tarszisz E, Tomlinson S, Harrison ME, Morrogh-Bernard HC, Munn AJ (2018) Gardeners of the forest: effects of seed handling and ingestion by orangutans on germination success of peat forest plants. Biological Journal of the Linnaean Society 123:125–134. https://doi.org/10.1093/biolinnean/blx133
- Tata HL, Nuroniah HS, Ahsania DA, Anggunira H, Hidayati SN, Pratama M, Istomo I, Chimner RA, van Noordwijk M, Kolka R (2022) Flooding tolerance of four tropical peatland tree species in a nursery trial. PLoS One 17: e0262375. https://doi.org/10.1371/journal.pone.0262375
- Thornton SA, Dudin, Page SE, Upton C, Harrison ME (2018) Peatland fish of Sebangau, Borneo: diversity, monitoring and conservation. Mires and Peat 22:1–25. https://doi.org/10.19189/MaP.2017.OMB.313
- Turjaman M, Santoso E, Susanto A, Gaman S, Limin SH, Tamai Y, Osaki M, Tawaraya K (2011) Ectomycorrhizal fungi promote growth of *Shorea balangeran* in degraded peat swamp forests. Wetlands Ecology and Management 19:331–339. https://doi.org/10.1007/s11273-011-9219-1

UN (2015) Paris Agreement. United Nations, Paris, France

UNEP (2010) Decision adopted by the Conference of the Parties to the Convention on Biological Diversity at its tenth meeting. X/2. The Strategic Plan For Biodiversity 2011–2020 And The Aichi Biodiversity Targets. United Nations Environment Programme, Nagoya, Japan

- UNEP, FAO (2020) The United Nations decade on ecosystem restoration. United Nations Environment Programme, and Food and Agriculture Organization of the United Nations
- Viechtbauer W (2010) Conducting meta-analysis in R with the metafor package. Journal of Statistical Software 36:1–48. https://doi.org/10.18637/jss.v036.i03
- Wibisono ITC, Dohong A. (2017) Technical guideance for peatleand revegetation. Badan Restorasi Gambut, Jakarta, Indonesia
- Wickham H, Averick M, Bryan J, Chang W, Mcgowan L, François R, et al. (2019) Welcome to the tidyverse. Journal of Open Source Software 4: 1686. https://doi.org/10.21105/joss.01686
- Wickham H, Bryan J (2022). readxl: Read excel files. https://readxl.tidyverse.org, https://github.com/tidyverse/readxl
- Wösten JHM, Clymans E, Page SE, Rieley JO, Limin SH (2008) Peat-water interrelationships in a tropical peatland ecosystem in Southeast Asia. Catena 73:212–224. https://doi.org/10.1016/j.catena.2007.07.010
- Yule CM, Gomez LN (2009) Leaf litter decomposition in a tropical peat swamp forest in Peninsular Malaysia. Wetlands Ecology and Management 17:231– 241. https://doi.org/10.1007/s11273-008-9103-9
- Yuwati TW, Rachmanadi D, Pratiwi, Turjaman M, Indrajaya Y, Nugroho HYSH, et al. (2021) Restoration of degraded tropical peatland in Indonesia: a review. Land 10:1170. https://doi.org/10.3390/land10111170
- Yuwati TW, Rachmanadi D, Santoso P (2015) Response of tropical peat swamp forest tree species seedlings to macro nutrients. Journal of Wetlands Environmental Management 3:63–71. https://doi.org/10.20527/jwem.v3i2.12

Supporting Information

The following information may be found in the online version of this article:

Table S1.1. pH and chemical composition of peat from the Sebangau study site compared to illustrative peat ordered from Jakarta and used in the nursery ("Nursery peat"). Table S1.4. Descriptive statistics and results of unpaired *t*-test comparing differences in seedling survival between pioneer and non-pioneer species in both nursery and outplanting.

 Table S1.5. Statistical output for three models for nursery seedling survival and height at 2 years, and relative growth rate (RGR).

Table S1.6. Statistical output for three models for outplanting seedling survival and height at 2 years, and relative growth rate (RGR).

Figure S1.1. Exterior (a) and interior (b) images of the original seedling nursery used in this study, prior to 2010. Photos by Laura Graham.

Figure S1.2. Images of the "new" seedling nursery used in this study from 2010 onwards, showing (a) subsection of nursery table layout and (b) seedlings pictured from inside table netting.

Figure S1.3. Correlations between survival and height growth measures for peatswamp forest seedlings in the nursery and field planting.

Figure S1.4. Fitted vs. predicted survival for nursery and outplanting multilevel linear models as part of a meta-analysis of tree seedling survival.

Figure S1.5. Relationships between total precipitation and nursery and outplanting survival, height and relative growth rate (RGR).

Figure S1.6. Relationship between species performance in our nursery and number of outplanting studies recorded by Smith et al. (2022) as using the species in Central Kalimantan province, Indonesian.

Table S1.2. List of tree species used, number of seedlings monitored and performance metrics for both nursery and outplanting.

 Table S1.3. Details of outplanting monitoring datasets included in this study.

 Data S2. Supporting Information.

Table S2.1. Statistical output from three models analyzing tree seedling survival using binomial error distributions in the nursery at 1 year, and outplanting at 1 and 2 years. **Table S2.2.** Statistical significance of individual terms used in models analyzing tree seedling survival using binomial error distributions in the nursery at 1 year, outplanting at 1 year and outplanting at 2 years.

Guest Coordinating Editor: Emma Asbridge

Received: 27 July, 2022; First decision: 14 September, 2022; Revised: 4 July, 2023; Accepted: 4 July, 2023