

Southeast Europe Journal of Soft Computing



Available online: http://scjournal.ius.edu.ba

Power Distribution Management System revisited: Single-thread vs. Multithread Performance

Alma Husagic-Selman

aselman@ius.edu.ba, International University of Sarajevo

Article Info

Article history: Received 17 Jul.2015 Received in revised form 17Aug. 2015

Keywords: Power Distribution Management System, multi processor, multithread processing, Real-time, scheduling, closed loop, smart grid

Abstract

Power Distribution Management System (PDMS) uses very sophisticated algorithms to deliver reliable and efficient functioning of power distribution networks (PDN). PDNs are represented using very large sparse matrices, whose processing is computationally very demanding. Dividing large PDNs into smaller sub-networks results in smaller sparse matrices, and further processing each sub-network in parallel significantly improves the performance of PDMS. Using multithreading to further process each sub-network however degrades PDMS performance. Single-thread processing of sub-network sparse matrices gives much better performance results, mainly due to the structure of these matrices (indefinite and very sparse) and synchronization overhead involved in multi-thread operations. In this paper an overview of PDMS system is presented, and its performance given single-thread and multiple threads is compared. The results have shown that for some applications, single-threaded implementation in multi-process parallel environment gives better performance than multithreaded implementation.

1. INTRODUCTION

Modern power distribution networks are huge and complex, and they require well designed tools for reliable system supervision and control, and fast data processing [1]. As the networks grow, their computational time also grows, but system requirements demand the computational time to decrease. To achieve that, software modifications and improvements of network analysis and management tools are essential.

Most of the electric utilities in PDNs around the world have installed numerous SCADA (Supervisory Control and Data Acquisition) systems on their substations and feedersand in combination withPDMS, they ease the process of real-time data acquisition, system management and control [2]. These systems contain the state estimator and load flow programs and are used to pre-process data and execute some calculations whose results are used in subsequent data analysis [1].

Nevertheless, many implementations of network applications are still based on sequentially working programs. This was fine in the present years, as most of the computers only have a single CPU, which executed parallel processes taking advantage of time multiplexing of the operation system.

With the emergence of multi-core processors, the processing power of computational devices has increased tremendously. Today, computers with several CPU-cores are in common use, and in modern computer clusters, the number of CPU cores can be significantly larger [1]. As result, parallel processing is becoming a trend in applications that require intensive computations.

Even with increased processing capabilities of multicore CPUs, it is very challenging to improve computational performance of PDN systems. Main reason for this is difficulty in adapting existing system algorithms to parallel computing features of the devices. Often, complete system application might need to be carefully redesigned to fully utilize the hardware architecture [3].

In the past, many different publications addressed parallel execution issues of network applications, considering system architecture, software and hardware.

Authors in [4-8] show multiple agent technology and some other architectural issues related to power system applications. Multi-agent technologies have found applications in many distributed systems such as distributed problem solving, distributed information fusion, and distributed scientific computing [5, 9].

[10-15] discussed the software to be used for PDN problems. Software package OpenMP makes the parallelizing of software much easier. This package allows defining parts of the software to be executed in parallel. It helps parallelize the software application code. Using only compiler directives can speed up the execution significantly [10-14]. OpenMP uses threads for the execution of sub-processes. The organization of them is handled in the OpenMP package itself, using standards of the operation system. With OpenCL, another package exists, which also uses the internal cache of modern computers for fast calculations [16].

Important discussion topic in last two decades is hardware architecture and its impact on computational speedup. SIMD (single instructions multiple data) architecture allows loading of the processor's register in an optimized manner, resulting in execution of several instructions at the same time. [15, 17-18]. SIMD execution can be implemented on both, multi-core CPU (suing SSE and AVX instructions) and GPU (Graphic Processing Unit) processors.

Multi-thread processing is designed to maximize the utilization of multi-core or multiple processor devices [15-17, 21, 22]. Applications that involve sparse matrices, use multithreading to boost computational performance of the algorithms involved [21, 22]. In systems with shared memory, computational performance deteriorates as the number of processing elements is increased [27, 28].

This paper presents a review of already implemented real-life PDMS, and compares its performance given multiple threads and a single. In this system, large PDN is divided into sub-networks, and each sub-network is passed to a distinguished processor core, for further processing either via single or multiple threads. The computation times are presented and discussed at the end of paper.

2. DESCRIPTION OF THE PDMS

Power control centre is used to monitor and control PDN. It consists of multiple entities, such as SCADA, GIS, database, user interface and PDMS.

SCADA module receives real time measurements from all monitored substations via one of many possible types of communication links. These measurements, which are in raw form, are passed to PDMS for further processing. After the data is processed SCADA receives the actions to be taken from PDMS.

GIS (Geographical Information System) captures, stores, manipulates and manages all types of geographical data. This module sends map data of PDN to the PDMS, to get the map coloring the information returned from the system. The mapped with exact location is then forwarded to the personnel in charge.

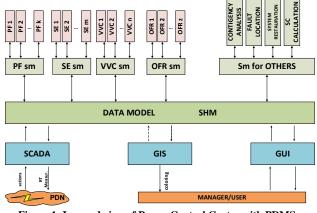


Figure 1: Layered view of Power Control Center with PDMS modules

PDMS (Power Distribution Management System) is a set of tools used to supervise and controlpower distribution network. It is essential part of Power Control Centre, as it performs the estimation, control, optimization, fault detection and restoration of distribution network. The most important functionalities of PDMS are:

- 1. **Supervisory control and data acquisition (SCADA):** provides interface to the real -time data [29]-[33].
- 2. **Distribution System State Estimation (DSSE)**: estimates the power flow using actual measurements from the technical process. This is the most important part of PDMS [34]-[48].
- 3. **Distribution System Power Flow (DSPF)**: based on the known load profile, this block computes power flow for research and simulation [49]-[60].
- 4. Voltage-VAr Control (VVC): controls and changes controllable network equipment (LTC transformers, capacitors, distributed generators, etc.) in order to optimize network state. In other words, it optimizes power flow by changing some control parameters of the network [61]-[79].
- 5. **Short Circuit Calculation (SCC)**: detects faulty areas of the network. This is used as an input to the Fault Location and Service Restoration application suite [80]-[84].

- 32 A. Husagic-Selman/ Southeast Europe Journal of Soft Computing Vol.4 No.2 September2015 (30-37)
- 6. Fault Location and ServiceRestoration: this application suite is used to isolate fault within the network and restores the power supply for non-faulty areas [85]-[89]
- 7. **Optimal Feeder Network Reconfiguration (OFR)**: optimizes network by reconfiguring its topology, especially in the case of feeder overload. Switching procedure transfer loads from one feeder to other and in that way reconfigure the network [90]-[95]. This is very important application for distribution networks. It is responsible for setting switch states in such manner that network operates in safe and economically optimal manner.
- 8. **Graphical User Interface**: Data is visualized using single-line diagrams presented in very usable Graphical User Interface [96]-[103].

3. NETWORK SUB-DIVISION AND PROCESS SCHEDULING IN PDMS

Power distribution networks are expressed as sparse matrices, and processing large sparse matrices is computationally very demanding process. The larger the network, the larger the matrix, and more time is needed for its computation. With network of up to 1,000,000 nodes, it is hardly impossible to calculate the complete network in one step. Luckily the structural features of a typical distribution network allow its splitting into smaller sized independent sub-networks (Figure 2) [1].

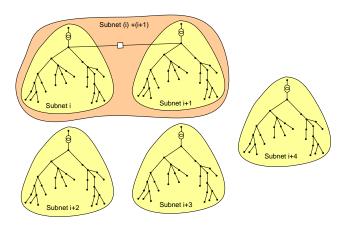


Figure 2: Larger distribution network divided into multiple subnetworks [1]

Dividing the problem into independent sub-problems simplifies and accelerates computations, as the solution of the complete network is now split to a combination of solutions of many smaller sub-networks. This reduces the memory consumption and also enables parallel processing of sub-networks. Each sub-network can now be fed into a separate processor core, or even separate computers.

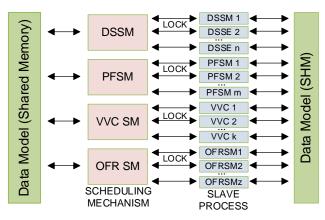


Figure 3: Processing of sub-networks in PDMS

The whole concept functions in the following way: PDMS system receives the network data from SCADA. The network gets divided into smaller sub-networks, and sub-networks get passed to respective queue in PDMS modules (DSSE, PF, VVC, OFR, etc.)(Figure 3).

Each module has its own scheduling mechanism (scheduler), with a number of allocated slave processes. The number of processes per scheduler depends on hardware configuration. Scheduler maintains the queue of sub-networks, and it functions on the basis of First-Come-First-Serve (FCFS) mechanism. The role of the scheduler is to ensure that each sub-network from the queue gets to processing as soon as at least one process is free. As soon as the slave process receives the sub-network, the scheduler locks that network and no configuration change can be done until its processing is complete. Figure 4 demonstrates how scheduling mechanism dispatches the sub-networks to slave processes. Whenever the calculation of a sub-network is completed, freed slave process gets assigned next sub-network from the queue.

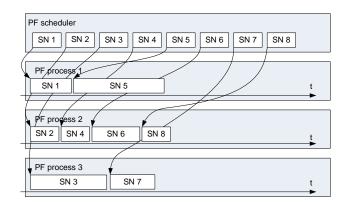


Figure 4:Scheduling process of PF scheduler runs on thebasis of FCFS[1]

In the case that the system allows triggering of events, the triggered sub-network will have its priority increased, and it would get to processing as soon as one slave process is freed. This is demonstrated in Figure 5.

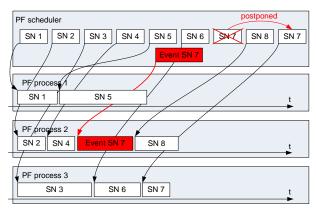


Figure 5: Scheduling with sub-network's increased priority [1]

Because of sub-network independence, there is no need for synchronization between different slave processes. Synchronization is only needed for scheduler-slave communication and for the case the sub-network gets further divided after its computations has started. If new sub-networks processes, it's very probable that they will finish computation before the original larger sub-network. Upon finishing, obsolete sub-network would overwrite results from smaller sub-networks. The scheduler solves this problem by postponing the calculation start of the new subnetworks for several seconds. This small delay is acceptable, as any other solution would complicate scheduler design and introduce other synchronization problems (additional communication between master-slave processes) and consequent delays.

4. PDMS COMPUTATIONAL MODULES SOFTWARE DESIGN APPROACH

In multi-core environments, avoiding idle processor cores during the computation is one of the key performance aspects. Increased level of parallelism should be good for the system, as parallelism increases the processor's utilization and boosts overall system's performance. The largest limitation in such systems is the memory: the ratio of peak memory bandwidth to peak floating-point performance (byte : flop ratio) is decreasing as core counts increase [27]. In other words, larger the number of cores in the system, smaller the memory bandwidth per core.

In PDN, data obtained from SCADA is in form of large matrices that are irregular, indefinite and very sparse. They are the sparsest matrices encountered in real life applications. Due to the matrix sparsity, memory access patterns are irregular and utilization of caches suffers from low spatial and temporal locality [28]. These systems in general have large number of cache misses and their performance is therefore bounded by main memory speed.

Sparse matrix calculations are iterative – they involve repetition of a single operation on row/column sets of distinguished data. This makes them convenient for parallelism using multithreading. With parallelism added, sparse matrix computation gets divided among multiple threads. For example, if one thread starts computing first row of the matrix, and the other fifth, the system will require the data of the first and fifth row to be pre-fetched to the cache memory. Since it is not possible to cache all data for both threads, and because of the low spatial locality of data, large number of cache misses would occur, and performance of the system would be bad.

PDMS system presented in previous section already implements parallelism by having different sub-networks run on multiple slave processes, with each process being executed on separate core. Adding additional parallelism by further dividing sub-network computation and assigning these independent computation tasks to multiple threads would only cause performance degradation. This is because each thread would request its share in processor cycle and cache memory. Ultimately the threads would be stalling the processor while waiting for data due to inevitable cache miss (thread spin).

It is important to note that, aside from the PDMS application, computer system has other application running via multiple threads at the same time, all of them expect their share in memory and processor cycle. Further increase in the level of parallelism would inevitably cause performance stall.

Single processor cores achieve peak performance if they execute straight serial codes without conditional branches [28]. When designing computational system that will run on multi-core processors, it would be recommended to consider this fact. As sparse matrix computations involve iterations (conditional branches), the peak performance cannot be achieved with current algorithms, some cache misses will always occur due to matrix structure, but executing the computations serially on individual cores would definitely make the performance improvements. This is proven in following section, where the comparison of single-threaded and multithreaded performance is presented.

5. RESULTS

Parallel processing of a single sub-network was tested using a single thread and multiple threads. Test network was three-phase non-symmetrically balanced, and it consisted of 620 different sub-networks. Network equipment units are summarized in Table 1.

The hardware used during the testing had the following features:

- Processor: 2x Intel Xenon
- Total number of processor cores: $2 \times 4 = 8$ cores

To test the timing, Win32 API timing functions are used directly in code. Minimal logging is used and no compiler optimization was done on code.

Table 1: Number of equipment units in test network

Type of Equipment	No. of equipment units
Nodes	1.227.600
Transformers	75.020
Lines	1.205.280
Loads	639.840
Capacitors	66.960
Generators	620
Disconnectors	949.840
Ground Disconnectors	342.240
Breakers	359.600
Load Break Switches	1.236.280
Measurements	1.010.600
Voltage Controllers	5.580

Table 2: Comparison results for running of multiple DSSE singlethreaded processes

Test / Number of processes	1[s]	2[s]	4[s]	8[s]	8+[s]
Periodical run all sub-nets	2791,5	1691	1138	933	830
Average per Sub-Net	4,50	2,73	1,84	1,51	1,34

Table 2 presents measurement results in seconds. Periodical run is measured when all of the sub-networks are calculated in one run, and average time per subnetwork is the average execution time of individual subnetworks. Figure 6 and 7 show the plotted results respectively. Figure 8 shows the performance of BLAS under the same conditions. It can be seen that the presented model outperforms the BLAS by the factor of 20.

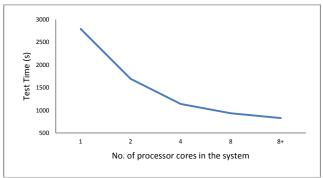


Figure 6: Periodical run of all sub-nets

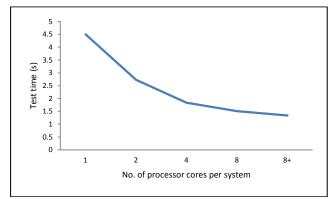
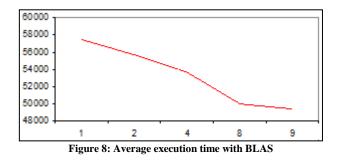


Figure 7: Average time per sub-network



When multithreading is used, the performance is dreadfully decreased. Table 3 presents measurement results for the same network with four threads per processor core. It is obvious that, in real-time environment where significant number of applications tries to access shared memory simultaneously, the shared memory is becoming performance bottle-neck. Performance comparison of single thread and 4-thread systems is shown in Figure 9.

Table 3: Comparison results for running of multiple DSSE multithreaded processes on 8-core workstation

Test / Number of threads per application	2[s]	4[s]	8[s]
Periodical run all sub-nets	2418,27	3759,33	4854,42
Average per Sub-Net	4,30	6,13	8.62

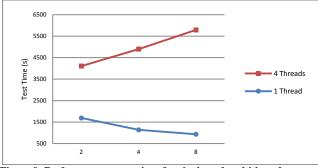


Figure 9: Performance comparison for single and multithread execution

Further performance improvement can be achieved by assigning processes to exactly specific cores and avoiding operating system load balancing. Even in this case, multithreading in setup as specified in this work would not be good option.

5. CONCLUSION

Power distribution networks require well designed tools that maximize hardware utilization in order to provide responsive, robust and reliable functioning of the network. In this paper we gave an overview how such system is implemented in the real world. We also presented the performance of such system in different processing setup.

As the real power distribution networks are large, their processing takes long time. PDN features allow it to be divided into smaller, independent sub-networks, whose processing can be done in parallel on today's common multi-core processors. Processing of each sub-network, however should be done using a single thread, because multi-thread processing within a single core degrades the performance of such system. With the trends of growing number of cores, heterogeneous processor core architecture, and newest GPU/CPU integration, the presented results can be used as a basis for further research in this field.

REFERENCES

- I. Dzafic, H. T. Neisius, "Quasi-Parallel Network Applications in Real-Time Distribution Management System", International Journal of Innovative Computing and Applications archive, Volume 4 Issue 1, March 2012, Pages 3-11.
- [2] D. Shirmohammadi, W. H. E. Liu, K. C. Lau, H. W. Hong, "Distribution automation system with real-time analysis tools," in Computer Applications in Power, IEEE, vol.9, no.2, pp.31-35, Apr 1996, DOI: 10.1109/67.491517.
- [3] T. Cui, F. Franchetti, Power System Probabilistic and Security Analysis on Commodity High Performance Computing Systems, Doctoral Dissertation, Carnegie Mellon University Pittsburgh, PA, USA, 2013. ISBN: 978-1-303-65751-1.
- [4] J.W. Evans, "Energy management system survey of architectures", Computer Applications in Power, IEEE
- [5] B. Zhang, C. Zhao, W. Wu, "A Multi-Agent based distributed computing platform for new generation of EMS", Power Systems Conference and Exposition, 2009. PSCE '09. IEEE/PES
- [6] D. Stephen, J. McArthur, E.M. Davidson, V.M. Catterson, "Multi-Agent systems for power engineering applications—part I", *IEEE Trans. Power Syst.*, vol. 22, no. 4, pp. 1743-1752, Nov. 2007.
- [7] M. M. Nordman and M. Lehtonen, "An agent concept for managing electrical distribution networks", *IEEE Trans. Power Del.*, vol. 20, no. 2, pp. 696–703, Apr. 2005.
- [8] A. M. K. Cheng, "Real-Time Systems: Scheduling, Analysis, and Verification", (ISBN: 978-0-471-18406-5), (John Wiley & Sons, 2002.)
- [9] T. Drashansky, E. N. Houstis, N. Ramakrishnan, J. R. Rice, "Networked agents for scientific computing," Communications of the ACM, vol. 42, NO. 3, March 1999, pp. 48-53.
- [10] E. Ayguade, N. Copty, "The Design of OpenMP Tasks", IEEE Transactions on Parallel and Distributed Systems, Volume: 20, pp. 404-418
- [11] O. Hernandez, R.C. Nanjegowd, B. Chapman.; V. Bui, R. Kufrin, "Open Source Software Support for the OpenMP Runtime API for Profiling", *International Conference on Parallel Processing* Workshops, 2009. ICPPW '09, 2009, pp. 130 137

- [12] A. Basumallik, S.-J. Min, R. Eigenmann, "Programming Distributed Memory Sytems Using OpenMP", Parallel and Distributed Processing Symposium, 2007, IEEE International, 2007, pp. 1 – 8
- [13] L. Dagum, R. Menon, "OpenMP: an industry standard API for shared-memory programming", *Computational Science & Engineering, IEEE*, Vol: 5, 1998, pp. 46 – 55
- [14] D.Clark, "OpenMP: a parallel standard for the masses. Concurrency", *IEEE*, Volume: 6, 1998, pp.10-12
- [15] L. Han,H.Y. Qian, "Parallelized Network Coding with SIMD Instruction Sets", International Symposium on Computer Science and Computational Technology, 2008. pp. 364 – 369
- [16] J. Breitbart, C.Fohry, "An effective programming model for data parallel computations at the Cell Broadband Engine", *IEEE International Symposium on Parallel & Distributed Processing*, 2010, pp.: 1-8
- [17] Y.F.Fung, T.K.Ho,W.L.Cheung, M.F.Ercan, "Parallel solution for railway power network simulation", *Processing Conference on Communications, Computers and signal*, 2001, Page(s): 413 - 416 vol.2
- [18] F. Franchetti, S.Kral, J.Lorenz, C.W.Ueberhuber, "Efficient Utilization of SIMD", *Extensions.Proceedings of the IEEE* Volume: 93, 2005, pp. 409-425
- [19] N.Fujimoto, "Faster matrix-vector multiplication on GeForce 8800GTX", IEEE International Symposium on Parallel and Distributed Processing, 2008. pp. 1-8
- [20] R.M.Hugues, S.G. Petiton, "Sparse Matrix Formats Evaluation and Optimization on a GPU", 12th IEEE International Conference on High Performance Computing and Communications (HPCC), 2010, pp. 122 – 129
- [21] N. Garcia, "Parallel power flow solutions using a bi-conjugate gradient algorithm and a Newton method: A GPU-based approach", Power and Energy Society General Meeting, 2010 IEEE pp. 1 – 4
- [22] J. Qiang, A. Bose, "Parallel solution of large sparse matrix equations and parallel power flow", *IEEE Transactions on Power System*, Vol. 10, No. 3, August 1995, pp. 1343-1349
- [23] M. E. Baran, A.W. Kelley "State Estimation for Real-time Monitoring of Distribution Systems", *IEEE Transactions on Power Systems*, Vol. 9, No. 3, pp. 1601-1607, 1994.
 [24] I. Roytelman, B.K. Wee, R.L. Lugtu "Volt/VAr Control
- [24] I. Roytelman, B.K. Wee, R.L. Lugtu "Volt/VAr Control Algorithmfor Modern Distribution Management System", IEEE TransactionsonPowerSystems, Vol. 10, No. 3, pp. 1454-1460,1995.
- [25] I. Roytelman, Senior Member, IEEE; V. Landenberger, "Real-time Distribution System Analysis - Integral Part of DMS", in: Power Systems Conference and Exposition, 2009. PSCE '09. IEEE/PES
- [26] M. Shahidehpour, Y. Wang, "Communication and Control in Electric Power Systems: Applications of Parallel and Distributed Processing", (ISBN: 0471453250), Wiley-IEEE Press (June 19, 2003)
- [27] A. Buluc, S. Williams, L. Oliker and J. Demmel "Reduced-Bandwidth Multithreaded Algorithms for Sparse Matrix-Vector Multiplication", IPDPS '11 Proceedings of the 2011 IEEE International Parallel & Distributed Processing Symposium, Washington DC, USA 201. Pp 721-733
- [28] I. Simcek, "Performance Aspects of Sparse Matrix-Vector Multiplication", ActaPolytechnica, Vol. 46, No. 3/2006, pp. 3-8, ISSN 1210-2709.
- [29] M.M. Ahmed and W.L. Soo, "Supervisory control and data acquisition system (scada) based customized remote terminal unit (RTU) for distribution automation system", In Power and Energy Conference, 2008. PECon 2008. IEEE 2nd International, pages 1655–1660, Dec 2008.
- [30] I. Dzafic, F. L. Alvarado, M. Glavic, and S. Tesnjak, "A component based approach to power system applications development", 14th Power Systems Computation Conference, PSCC, Jun. 2002, pp. 33:1:1–33:1:7.
- [31] M.E. Baran, Jinxiang Zhu, and A.W. Kelley, "Meter placement for real-time monitoring of distribution feeders. Power Systems", IEEE Transactions on, 11(1):332–337, Feb 1996.
- [32] E.-K. Chan and H. Ebenhoh, "The implementation and evolution of a scada system for a large distribution network", IEEE Transactions on Power Systems, 7(1):320–326, Feb 1992.
- [33] M.G. Damavandi, V. Krishnamurthy, and J.R. Marti, "Robust meter placement for state estimation in active distribution systems", IEEE Transactions on Smart Grid, 6(4):1972–1982, July 2015.

- [34] I. Dzafic, M. Gilles, R.A. Jabr, B.C. Pal, and S. Henselmeyer, "Real time estimation of loads in radial and unsymmetrical threephase distribution networks", IEEE Transactions on Power Systems, 28(4):4839–4848, Nov 2013.
- [35] I. Dzafic, Huseinagic, I., and Henselmeyer, S., "Real Time Distribution System State Estimation Based On Interior Point Method", Southeast Europe Journal of Soft Computing, vol. 3, no. 1, 2014.
- [36] M.E. Baran and A.W. Kelley, "State estimation for real-time monitoring of distribution systems", IEEE Transactions on Power Systems, 9(3):1601–1609, Aug 1994.
- [37] I. Dzafic, S. Henselmeyer, and H.-T. Neisius, "Real-time distribution system state estimation", In IPEC, 2010 Conference Proceedings, pages 22–27, Oct 2010.
- [38] I. Dzafic, S. Henselmeyer, and H.-T. Neisius, "High performance state estimation for smart grid distribution network operation", In Innovative Smart Grid Technologies (ISGT), 2011 IEEE PES, pages 1–6, Jan 2011.
- [39] A. Gomez-Exposito, C. Gomez-Quiles, and I. Dzafic, "State estimation in two time scales for smart distribution systems", IEEE Transactions on Smart Grid, 6(1):421–430, Jan 2015.
- [40] A. Gomez-Exposito, C. Gomez-Quiles, and I. Dzafic, "State estimation in two time scales for smart distribution systems", In Power Energy Society General Meeting, 2015 IEEE, pages 1–1, July 2015.
- [41] E. Manitsas, R. Singh, B.C. Pal, and G. Strbac, "Distribution system state estimation using an artificial neural network approach for pseudo measurement modeling", IEEE Transactions on Power Systems, 27(4):1888–1896, Nov 2012.
- [42] M. Pau, P.A. Pegoraro, and S. Sulis, "Performance of three-phase wls distribution system state estimation approaches", In Applied Measurements for Power Systems (AMPS), 2015 IEEE International Workshop on, pages 138–143, Sept 2015.
- [43] G. Pieri, M. Asprou, and E. Kyriakides, "Load pseudomeasurements in distribution system state estimation", In PowerTech, 2015 IEEE Eindhoven, pages 1–6, June 2015.
- [44] D. Shen and H. Liang, "Research on distribution system state estimation with photovoltaic generation", In TENCON 2013 - 2013 IEEE Region 10 Conference (31194), pages 1–5, Oct 2013.
- [45] I. Dzafic, "Method and device for producing a state signal", US Patent App. 13/879452, 2010
- [46] K. Vasudevan, C.S.R. Atla, and K. Balaraman, "Improved state estimation by optimal placement of measurement devices in distribution system with ders", In Power and Advanced Control Engineering (ICPACE), 2015 International Conference on, pages 253–257, Aug 2015.
- [47] I. Dzafic, D. Ablakovic, S. Henselmeyer, "Real-time three-phase state estimation for radial distribution networks", Power and Energy Society General Meeting, 2012 IEEE, p.p. 1-6
 [48] H. Wang and N.N. Schulz, "A revised branch current-based
- [48] H. Wang and N.N. Schulz, "A revised branch current-based distribution system state estimation algorithm and meter placement impact", IEEE Transactions on Power Systems, 19(1):207–213, Feb 2004.
- [49] I. Dzafic, T. Donlagic, and S. Henselmeyer, "Fortescue transformations for three-phase power flow analysis in distribution networks", In Power and Energy Society General Meeting, 2012 IEEE, pages 1–7, July 2012.
- [50] I. Dzafic, S. Henselmeyer, and T. Donlagic, "Asymmetrical distribution power flow algorithm in fortescue coordinates", In Power and Energy Society General Meeting, 2012 IEEE, pages 1–8, July 2012.
- [51] I. Dzafic, R.A. Jabr, and H.-T. Neisius, "Transformer modeling for threephase distribution network analysis", IEEE Transactions on Power Systems, 30(5):2604–2611, Sept 2015.
- [52] H.-T. Neisius and I. Dzafic, "Three-phase transformer modeling using symmetrical components", In Innovative Smart Grid Technologies (ISGT), 2011 IEEE PES, pages 1–6, Jan 2011.
- [53] I. Dzafic, H. Neisius, and S. Henselmeyer, "Three phase current iteration power flow method using Fortescue transformations", In Innovative Smart Grid Technologies (ISGT Europe), 2012 3rd IEEE PES International Conference and Exhibition on, pages 1–6, Oct 2012.
- [54] I. Dzafic and H.-T. Neisius, "Real-time power flow algorithm for shared memory multiprocessors for european distribution network

types", In IPEC, 2010 Conference Proceedings, pages 152–158, Oct 2010.

- [55] I. Dzafic and H.-T. Neisius, "Generic three-phase power flow methods using symmetrical components for symmetrical and unsymmetrical power system networks", In Innovative Smart Grid Technologies (ISGT), 2011 IEEE PES, pages 1–6, Jan 2011.
- [56] I. Dzafic, B. Pal, M. Gilles, and S. Henselmeyer, "Generalized π fortescue equivalent admittance", In PES General Meeting Conference Exposition, 2014 IEEE, pages 1–1, July 2014.
- [57] I. Dzafic, H.-T. Neisius, M. Gilles, S. Henselmeyer, and V. Landerberger, "Three-phase power flow in distribution networks using Fortescue transformation", IEEE Transactions on Power Systems, 28(2):1027–1034, May 2013.
- [58] U. Leeton, D. Uthitsunthorn, U. Kwannetr, N. Sinsuphun, and T. Kulworawanichpong, "Power loss minimization using optimal power flow based on particle swarm optimization", In Electrical Engineering/Electronics Computer Telecommunications and Information Technology (ECTI-CON), 2010 International Conference on, pages 440–444, May 2010.
- [59] I. Dzafic, H.T. Neisius, P Mohapatra, "High performance power flow algorithm for symmetrical distribution networks with unbalanced loading", International Journal of Computer Applications in Technology 43 (2), 179-187
- [60] I. Dzafic, P. Mohapatra, and H.-T. Neisius, "Modeling of automatic local controllers in three phase load flow calculation", In Innovative Smart Grid Technologies (ISGT), 2011 IEEE PES, pages 1–5, Jan 2011.
- [61] R.A. Jabr and I. Dzafic, "A compensation-based conic opf for weakly meshed networks", IEEE Transactions on Power Systems, PP(99):1–2, 2015, early access
- [62] M. Farrokhi, M. Fotuhi-Firuzabad, and S. Heidari, "A novel voltage and var control model in distribution networks considering high penetration of renewable energy sources", In Electrical Engineering (ICEE), 2015 23rd Iranian Conference on, pages 1709–1714, May 2015.
- [63] N.Markushevich, "The benefits and challenges of the Integrated Volt/Var Optimization in the smart grid environment", Power and Energy Society General Meeting, 2011, pp.1-8
 [64] R.-H. Liang and Y.-S. Wang, "Fuzzy-based reactive power and
- [64] R.-H. Liang and Y.-S. Wang, "Fuzzy-based reactive power and voltage control in a distribution system," Power Delivery, IEEE Transactions on, vol. 18, no. 2, pp. 610–618, April 2003.
- [65] Z. Hu, X. Wang, H. Chen, and G. Taylor, "Volt/var control in distribution systems using a time-interval based approach," Generation, Transmission and Distribution, IEE Proceedings-, vol. 150, no. 5, pp. 548–554, Sept 2003.
- [66] I. Roytelman, B. Wee, and R. Lugtu, "Volt/var control algorithm for modern distribution management system," IEEE Transactions on Power Systems, vol. 10, no. 3, pp. 1454–1460, Aug 1995.
- [67] B. de Souza and A. de Almeida, "Multiobjective optimization and fuzzy logic applied to planning of the volt/var problem in distributions systems," IEEE Transactions on Power Systems, vol. 25, no. 3, pp. 1274–1281, Aug 2010.
- [68] S. Auchariyamet and S. Sirisumrannukul, "Optimal dispatch of ultc and capacitors for volt/var control in distribution system with harmonic consideration by particle swarm approach," in Sustainable Power Generation and Supply, 2009. SUPERGEN '09. International Conference on, April 2009, pp. 1–7.
- [69] F. Viawan and D. Karlsson, "Combined local and remote voltage and reactive power control in the presence of induction machine distributed generation," Power Systems, IEEE Transactions on, vol. 22, no. 4, pp. 2003–2012, Nov 2007.
- [70] R.A. Jabr, I. Dzafic, and B.C. Pal., "Robust optimization of storage investment on transmission networks", IEEE Transactions on Power Systems, 30(1):531–539, Jan 2015.
- [71] W. Xu-qiang, L. Guang-yi, Z. Yuan, Y. Zhan-Yong, and F. Shixiong, "An integrated volt-var control method in distribution network based on distributed generation" in Renewable Power Generation Conference (RPG 2013), 2nd IET, Sept 2013, pp. 1–4.
- [72] B.Zhang, B. A.Y.S. Lam, A.D. Domínguez-García, and D. Tse, "An Optimal and Distributed Method for Voltage Regulation in Power Distribution Systems," IEEE Transactions on Power Systems, vol. 30, no. 4, pp. 1714–1726, 2015.

- [73] M. Elkhatib, R. El-Shatshat, and M. Salama, "Novel coordinated voltage control for smart distribution networks with DG," IEEE Transactions on Smart Grid, vol. 2, no. 4, pp. 598–605, Dec 2011.
- [74] S. Aida, T. Ito, Y. Mori, S. Iwamoto, S. Sakaeda, and Y. Onoue., "Voltage control by using pv power factor, var controllers and transformer tap for large scale photovoltaic penetration", In Smart Grid Technologies - Asia (ISGT ASIA), 2015 IEEE Innovative, pages 1–6, Nov 2015.
- [75] A. K. Barnes, V. Martinelli, and J. Simonelli, "A local voltage regulator that improves energy savings under advanced volt-var control", In T D Conference and Exposition, 2014 IEEE PES, pages 1–5, April 2014.
- [76] I. Dzafic, R.A. Jabr, E. Halilovic, and B.C. Pal., "A sensitivity approach to model local voltage controllers in distribution networks", IEEE Transactions on Power Systems, 29(3):1419– 1428, May 2014.
- [77] R.A. Jabr and I. Dzafic, "Sensitivity-based discrete coordinatedescent for volt/var control in distribution networks", IEEE Transactions on Power Systems, 1–9, 2016, early access
- [78] N. Lecek, I. Dzafic, and M. Music, "Operationally constrained, closed loop voltage var control for smart distribution grids", In EUROCON, 2013 IEEE, pages 1344–1351, July 2013.
- [79] I. Roytelman and V. Landenberger, "Real-time distribution system analysis - integral part of dms", In Power Systems Conference and Exposition, 2009. PSCE '09. IEEE/PES, pages 1–6, March 2009.
- [80] S. R. Huang, Y. L. Kuo, B. N. Chen, K. C. Lu, and M. C. Huang, "A short circuit current study for the power supply system of taiwan railway", Power Delivery, IEEE Transactions on, 16(4):492–497, Oct 2001.
- [81] R. A. Jabr and I. Dzafic, "A Fortescue approach for real-time short circuit computation in multiphase distribution networks", IEEE Transactions on Power Systems, 30(6):3276–3285, Nov 2015.
- [82] B. Liu and Y. Zhang, "Short circuit current forecast of large scale power grid based on improving bp artificial neural network combined with genetic algorithm", In Electric Utility Deregulation and Restructuring and Power Technologies, 2008. DRPT 2008. Third International Conference on, pages 1164–1168, April 2008.
- [83] D.R. Neeser, "Short-circuit current ratings of equipment", In Industrial Commercial Power Systems Technical Conf (ICPS), 2013 IEEE/IAS 49th, pages 1–4, April 2013.
- [84] H. Wu, L. Yuan, L. Sun, and X. Li, "Modeling of current limiting circuit breakers for the calculation of short-circuit current", Power Delivery, IEEE Transactions on, 30(2):652–656, April 2015.
- [85] I. Dzafic and P. Mohapatra, "Impedance based fault location for weakly meshed distribution networks", In Innovative Smart Grid Technologies (ISGT), 2011 IEEE PES, pages 1–6, Jan 2011.
- [86] I. Dzafic, P. Mohapatra, and H.-T. Neisius, "Composite fault location for distribution management systems", In IPEC, 2010 Conference Proceedings, pages 795–800, Oct 2010.
- [87] I. Dzafic, I. Muhic, M. Music, I. Rustempasic, and N. Lecek, "Fault location in distribution network using cumulative approach", In EUROCON, 2013 IEEE, pages 1352–1356, July 2013.
- [88] C.A. Protopapas, K.P. Psaltiras, and A.V. Machias, "An expert system for substation fault diagnosis and alarm processing", Power Delivery, IEEE Transactions on, 6(2):648–655, Apr 1991.

- [89] I. Dzafic, "Method and device for capturing a fault in an electrical supply grid", US Patent 8274294, 2012
- [90] Y.-T. Hsiao and C.-Y. Chien, "Multiobjective optimal feeder reconfiguration", Generation, Transmission and Distribution, IEE Proceedings-, 148(4):333–336, Jul 2001.
- [91] N. Rugthaicharoencheep and S. Sirisumrannukul, "Optimal feeder reconfiguration with distributed generators in distribution system by fuzzy multiobjective and tabu search", In Sustainable Power Generation and Supply, 2009. SUPERGEN '09. International Conference on, pages 1–7, April 2009.
- [92] I. Dzafic, "Energy distribution network", US Patent App. 14/356660, 2011
- [93] W.-C. Wu and M.-S. Tsai, "Application of enhanced integer coded particle swarm optimization for distribution system feeder reconfiguration", IEEE Transactions on Power Systems, 26(3):1591–1599, Aug 2011.
- [94] Q. Peng and S.H. Low, "Optimal branch exchange for feeder reconfiguration in distribution networks", In Decision and Control (CDC), 2013 IEEE 52nd Annual Conference on, pages 2960–2965, Dec 2013.
- [95] P. Ravibabu, K. Venkatesh, and C. Sudheer Kumar. "Implementation of genetic algorithm for optimal network reconfiguration in distribution systems for load balancing", In Computational Technologies in Electrical and Electronics Engineering, 2008. SIBIRCON 2008. IEEE Region 8 International Conference on, pages 124–128, July 2008.
- [96] I. Dzafic, "An object-oriented graphical framework for power system analysis", In Power Engineering, Energy and Electrical Drives, 2007. POWERENG 2007. International Conference on, pages 255–264, April 2007.
- [97] J. Yang and Max D. Anderson, "Powergraf: an educational software package for power systems analysis and design", IEEE Transactions on Power Systems, 13(4):1205–1210, Nov 1998.
- [98] I. Dzafic, M. Glavic, and S. Tesnjak, "An object-oriented graphical package for power system simulation and analysis", In Electrotechnical Conference, 2004. MELECON 2004. Proceedings of the 12th IEEE Mediterranean, volume 3, pages 835–839 Vol.3, May 2004.
- [99] I. Dzafic, I. Huseinagic, M. Music, and E. Halilovic, "Software package for power system analysis", In Energy Conference (ENERGYCON), 2014 IEEE International, pages 610–615, May 2014.
- [100]I. Dzafic, J. Sofo, E. Halilovic, N. Lecek, and M. Music, "Objectoriented database and user interface design", In EUROCON, 2013 IEEE, pages 558–563, July 2013.
- [101]D. C. Yu, Dennis G. Flinn, and R.A. Krieger, "Facilitating engineering analysis via a graphical database", IEEE Transactions on Power Systems, 10(1):370–375, Feb 1995.
- [102]I. Dzafic, "An Object-Oriented Graphical Modelling for Power System Analysis", International Journal of Modelling and Simulation 29 (1), 71-78
- [103]I. Dzafic, M. Glavic, F.L. Alvarado, "Power System Simulator", 1.0